

2024-25 EDMONTON OILERS MEDIA GUIDE

EDMONTON OILERS MEDIA GUIDE 2024

Staff Listing	1	IN THE SYSTEM		OILERS VS OPPONENTS	
Daryl A. Katz	3	Beau Akey	. 58	Anaheim Ducks	92
Jeff Jackson	3	Carl Berglund	. 59	Boston Bruins	
Stan Bowman	4	Josh Brown	. 60	Buffalo Sabres	96
Keith Gretzky	4	Drake Caggiula	. 61	Calgary Flames	97
Bill Scott	5	Connor Carrick		Carolina Hurricanes	
Rick Pracey	5	Connor Clattenburg	. 63	Chicago Blackhawks	102
Bob Green	6	Nathan Day	. 64	Colorado Avalanche	104
Kris Knoblauch	6	Colin Delia	. 65	Columbus Blue Jackets	105
Paul Coffey	7	Cam Dineen	. 66	Dallas Stars	106
Glen Gulutzan	7	Ben Gleason	. 67	Detroit Red Wings	110
Mark Stuart	8	Jayden Grubbe	. 68	Florida Panthers	112
Dustin Schwartz	8	James Hamblin	. 69	Los Angeles Kings	114
David Pelletier	9	Noel Hoefenmayer	. 70	Minnesota Wild	116
Noah Segall	9	Roby Järventie	. 71	Montreal Canadiens	118
Erik Elenz	9	Philip Kemp	. 72	Nashville Predators	120
		William Nicholl	. 73	New Jersey Devils	122
Depth Chart Numerical	10	Sam O'Reilly	.74	New York Islanders	124
Depth Chart Alphabetical	11	Lane Pederson	. 75	New York Rangers	126
		Matvey Petrov	. 76	Ottawa Senators	128
THE ROSTER		Noah Philp	. 77	Philadelphia Flyers	130
Viktor Arvidsson	13	Olivier Rodrigue	. 78	Pittsburgh Penguins	132
Evan Bouchard	15	Matthew Savoie	. 79	San Jose Sharks	134
Connor Brown	17	James Stefan	. 80	Seattle Kraken	136
Travis Dermott	19	Brady Stonehouse	. 81	St. Louis Blues	138
Leon Draisaitl	21	Connor Ungar	. 82	Tampa Bay Lightning	140
Mattias Ekholm	23	Dalyn Wakely	. 83	Toronto Maple Leafs	142
Ty Emberson	25	Max Wanner	. 84	Utah Hockey Club	144
Adam Henrique	27	Cameron Wright	. 85	Vancouver Canucks	145
Zach Hyman	29			Vegas Golden Knights	147
Mattias Janmark	31	All-Time Numerical Roster	. 86	Washington Capitals	149
Evander Kane	33			Winnipeg Jets	151
Brett Kulak	35				
Connor McDavid	37			Yearly Affiliates	153
Ryan Nugent-Hopkins	39				
Darnell Nurse	41			Bakersfield Condors	154
Corey Perry	43				
Calvin Pickard	45			Fort Wayne Komets	155
Vasily Podkolzin	47				
Derek Ryan	49			Media Information	156
Jeff Skinner	51				
Ctuart Ckinner	52				

Troy Stecher...... 55

EDMONTON OILERS 2024-25

HOCKEY STAFF LISTING

MANAGEMENT

Owner/ Governor	. Daryl A. Katz
CEO, President of Hockey Operations & Alternate Governor	. Jeff Jackson
Vice President of Hockey Operations & General Manager	. Stan Bowman
Chief Executive Officer, OEG & Alternate Governor	. Jurgen Schreiber
President & Chief Revenue Officer, OEG	. Stew MacDonald
President & Chief Operating Officer, Rogers Place & ICE District	. Stuart Ballantyne
Executive Vice President, OEG Finance	. Jason Quilley
Executive Vice President, OEG Communications & Gaming	. Tim Shipton
Assistant General Manager, GM Bakersfield Condors	. Keith Gretzky
Assistant General Manager, Hockey Operations	. Bill Scott
Director of Amateur Scouting	. Rick Pracey
Sr. Director, Data & Analytics	. Michael Parkatti
Sr. Director, Player Development	. Kalle Larsson

COACHING STAFF

Head CoachKris k	Knoblauch
Assistant Coach	Coffey
Assistant CoachGlen G	Gulutzan
Assistant Coach Mark	Stuart
Goaltending Coach	n Schwartz
Skating Coach David	Pelletier
Video CoachNoah	Segall
Video/Analytics Coaching Coordinator Erik E	lenz

HOCKEY COMMUNICATIONS AND TEAM SERVICES

Director, Hockey Communications	Jamie Cartmell
Director, Hockey Operations & Team Services	Kaite Doyle
Manager, Hockey Communications	Andrew Peard

TEAM SUPPORT STAFF

Head Athletic Therapist	.T.D. Forss
Head Equipment Manager	. Jeff Lang
Assistant Athletic Therapist	. Chris Davie
Assistant Athletic Therapist	. Donovan Orr
Assistant Equipment Manager	. Brad Harrison
Assistant Equipment Manager	. Shane Olmsted
Physical Therapist	. Ryan Williams
Massage Therapist	. Stephen Lines
Chiropractor	. Jeff Cubos
Head Strength and Conditioning Coach	. Chad Drummond
Assistant Strength and Conditioning Coach	. Joel Jackson
Mental Performance Coach	. George Mumford

ADDITIONAL MEDICAL STAFF

Physicians: Dr. Dhiren Naidu (Medical Director), Dr. Jeff Robinson, Dr. Mike Wagner, Dr. Adam Keough; Dr. Ed Berdusco, Dentists: Dr. Nathan Kern, Dr. Trevor Ushko; Dr. Marc Coulombe, Optometrist: Dr. Brent Saik; Neuropsychologist: Dr. Martin Mrazik

HOCKEY OPERATIONS STAFF

Chief Amateur Scout	. Bob Green
Director, Amateur European Scouting	. Milan Tichy
Amateur Scout	. Jim Crosson
Amateur Scout	. Scott Harlow
Amateur Scout	. John Hill
Amateur Scout	. Joakim Holm
Amateur Scout	. Mitch Holmberg
Amateur Scout	. Aaron Nagy
Amateur Scout	. Christian Vermette
Pro Scout	. Chris Cichocki
Pro Scout	. Zack Kassian
Pro Scout	. Warren Rychel
Pro Scout	. Dani Rylan-Kearney
Head of Goalie Scouting & Development Coach	. Jeff Salajko
Manager, Player Acquisition & Development (Europe)	. Tobias Salmelainen
Player Development Consultant	. Duncan Keith
Player Development Coach	. Andreas Karlsson
Mental Performance & Player Development Coach	. Vincent Malts
Manager, Hockey Analysis	. Justin Mahé
Coordinator, Hockey Operations	. Shaun Mahé
Lead Solutions Architect	. David Evanochko
Director of Hockey Strategy	. Dominik Zrim

ARYL A. KATZ

OWNER AND GOVERNOR



Born and raised in Edmonton, Darvl Katz grew up a passionate Oilers fan. He has a deep connection with the team's rich history and is focused on creating the foundation for a winning tradition and bringing the Stanley Cup back to the City of Champions.

Daryl began building what is now OEG Inc. in 2008. Today, with more than 1,600 full and part time staff, OEG

Sports & Entertainment houses Katz Group's growing sports & entertainment businesses and operates Rogers Place, one of the leading sports and entertainment venues in North America. Rogers Place was designed and built in a landmark collaboration between Katz Group and the City of Edmonton.

Away from the ice, Daryl has committed significant time, energy and capital to make his vision for a revitalized downtown Edmonton a reality. ICE District is an ambitious multi-billion dollar project that is transforming the heart of our downtown into a vibrant, walkable and sustainable sports and entertainment district, with a host of new commercial, residential and public amenities. With Rogers Place, and the surrounding ICE District development well underway, we're seeing an exciting rebirth of Edmonton's urban core.

Daryl was born and raised in Edmonton, and graduated from the University of Alberta's Faculty of Law in 1985. Daryl and his wife Renee are proud parents of Harrison and Chloe, co-founders of the Hockey Helps Kids charitable initiative. He also serves on the National Hockey League Board of Governors.

JEFF JACKSON

CEO. PRESIDENT OF HOCKEY OPERATIONS & ALTERNATE GOVERNOR



Jeff is in his second season with the Oilers after being named CEO, Hockey Operations on August 3, 2023. Bringing immense and diverse experience to his role, he oversees all aspects of OEG's NHL, AHL and WHL hockey operations.

Prior to joining the Oilers, Jeff most recently represented some of hockey's most recognizable names including Connor McDavid and Auston Matthews

as part of Wasserman Hockey, a division of Wasserman Media Group. His representation experience dates back to 2010 when he started his own firm before joining Orr Hockey Group LLP in 2011 which was acquired by Wasserman in 2018.

Jeff's professional pursuits followed his own NHL playing career that saw him suit up for the Toronto Maple Leafs, New York Rangers, Quebec Nordiques and Chicago Blackhawks over eight seasons (1984-91) and 263 games (38-48-86).

When his time on the ice ended, Jeff attended law school at Western University in London, Ontario, obtaining his law degree in 1996. He then practiced corporate and entertainment law for eight years with Heenan Blaikie in Toronto.

In 2006, Jeff joined the Toronto Maple Leafs front office and over the next four years served as the team's Assistant GM and Director of Hockey Operations while simultaneously acting as the GM and Governor of the AHL's Toronto Marlies.

Jeff currently resides in Burlington, Ontario with his wife Lara and four children Savanna, Liam, Owen and Luke.

STAN BOWMAN

VICE PRESIDENT OF HOCKEY OPERATIONS & GENERAL MANAGER



His first season as Oilers President of Hockey Operations and General Manager, Stan Bowman, 51, began his tenure with the club on July 24, 2024 when he was named the 11th GM in franchise history.

Bowman, a native of Montreal, QC, joined the Oilers after serving as General Manager of the Chicago Blackhawks for parts of 13 seasons (2009-21) helping

the organization capture three Stanley Cups (2010, 2013, 2015), one Presidents Trophy (2013), three division championships (2010, 2013, 2017), two regular season conference titles (2013, 2017) and reaching 100 regular season points in six seasons.

Over his time as General Manager with the Blackhawks, his team's compiled a record of 493-315-110 while adding another 71 postseason wins in 120 playoff contests. His 493 regular season wins during that span were the sixth most amongst all NHL teams.

Prior to taking over as General Manager of the Blackhawks in 2009, Bowman served in several different roles within the organization, including Assistant General Manager (2007-09), Director of Hockey Operations (2003-07) and Special Assistant to the General Manager (2000-03).

Internationally, Bowman served as General Manager for Team North America at the 2016 World Cup of Hockey where the team, consisting of players aged 23-and-under from Canada and the United States, finished with a record of 2-1-0 for a fifth-place finish at the tournament.

Prior to his career as an NHL executive, Bowman attended the University of Notre Dame where he graduated with degrees in finance and computer applications in 1995.

Bowman and his wife Suzanne have three children. He is the son of Hall of Fame coach and 14-time Stanley Cup champion Scotty Bowman.

KEITH GRETZKY

ASSISTANT GENERAL MANAGER, GM BAKERSFIELD CONDORS



Keith Gretzky, 57, enters his ninth season with the Oilers as Assistant General Manager and his 24th year as a hockey operations executive in the NHL. Hired by the Oilers on July 2, 2016, after spending five years with the Boston Bruins, Gretzky serves as the GM of the team's American Hockey League (AHL) affiliate, the Bakersfield Condors.

The native of Brantford, ON also served

as interim GM for the Oilers from January 23, 2019 through the end of the 2018-19 regular season, leading all hockey operations for that time.

Prior to his move to Edmonton, Keith was an amateur scout with the Boston Bruins for two seasons before being promoted to Director of Amateur Scouting in 2013-14, holding the position through 2015-16. Before serving in Boston, Keith worked with the Phoenix/Arizona Coyotes for 10 seasons. Firstly, as an amateur scout from 2001 through 2007 and then as Director of Amateur Scouting through 2011

As a player, Gretzky was selected in the third round, 56th overall, by the Buffalo Sabres in the 1985 NHL Draft. Following his junior career in the Ontario Hockey League, he played six pro seasons in the AHL, IHL ECHL, and in Europe. He retired as a player after the 1992-93 season and spent five seasons (1995-2000) coaching in Bakersfield (WCHL) and Asheville (UHL).

Gretzky has two children, daughter Kayla and son Dillon.

BILL SCOT

ASSISTANT GENERAL MANAGER, HOCKEY OPERATIONS



Bill Scott, 44, enters his 15th season with the Oilers and his 11th year serving as the club's Assistant General Manager, Hockey Operations.

The native of Unionville, Ontario was promoted to the Oilers on April 21, 2014, after serving as General Manager of the Oklahoma City Barons from 2010 to 2014. During his time in Oklahoma City, he played a key role in the Barons

reaching the Calder Cup playoffs in all four of his seasons as General Manager.

Scott works closely with Oilers President of Hockey Operations and General Manager Stan Bowman, serves as Governor for the Oilers American Hockey League affiliate, the Bakersfield Condors and manages the relationship with the Oilers ECHL affiliate, the Fort Wayne Komets.

As a member of the Oilers Hockey Management team, Bill's responsibilities include player and staff contract negotiations, scheduling, salary arbitration, salary cap management and all day-to-day administrative duties. He is also the club's liaison to the NHL regarding matters pertaining to the Collective Bargaining Agreement.

Scott has also served as the Director of Hockey Operations with the American Hockey League for four seasons. His duties included creation of league schedule, assisting in determining player fines and suspensions, supervising regular season and playoff games, and interpreting by-laws as well as the Collective Bargaining Agreement for member teams. Prior to that he served three seasons as the Manager of Hockey Operations for the ECHL.

A graduate of Michigan State University with a bachelor's degree in business management, Bill worked for the men's hockey team which went to the NCAA Frozen Four Tournament in 2001.

Bill and his wife Amy have two children, Ava and Will.

RICK PRACEY

DIRECTOR, AMATEUR SCOUTING



Rick Pracey, 53, enters his second season with the Oilers after being named Director of Amateur Scouting on August 22, 2023 and brings over two decades of scouting experience to the Oilers after most recently serving as an amateur scout with the Philadelphia Flvers from 2014 to 2023.

Prior to his time with the Flyers, the Hamilton, Ontario native spent 13 years

with the Colorado Avalanche including six seasons (2008 -2014) as Director of Amateur Scouting.

During his time with Colorado, Pracey oversaw Avalanche NHL Draft classes highlighted by the selections of Nathan MacKinnon, Matt Duchene, Gabriel Landeskog, Ryan O'Reilly and Tyson Barrie.

As a player, Pracey spent five seasons as a goaltender at Wilfrid Laurier University and the University of Windsor before a stint in the UHL in 1997-98. Following his playing days, he spent one season as a goaltender coach with the OHL's Windsor Spitfires in 2000 and moved into an amateur scouting role with Colorado in 2001.

BOB GREEN

CHIEF AMATEUR SCOUT



Bob Green, 63, is in his 12th season with the Oilers, after joining the team's scouting staff in 2013.

As Chief Amateur Scout, he works closely with the Director of Amateur Scouting, Rick Pracey to prepare for the NHL Draft, as well as identifying and recruiting NCAA, CHL and European free agent players.

Prior to joining the Edmonton Oilers in 2014, Green served as the General Manager of the Edmonton Oil Kings of the Western Hockey League (WHL) for six seasons and was honoured as the WHL's Executive of the Year in 2011-12 and 2012-13; in both seasons, Green guided the Oil Kings to the

WHL finals. In 2011-12 the Oil Kings posted the best record in the WHL with a mark of 50-15-3-4 for 107 points, capturing the Scotty Munro Memorial Trophy. The Oil Kings went on to capture the Ed Chynoweth Cup, marking their first WHL championship in modern franchise history, as well as earning a trip to the Memorial Cup.

Green has also spent time throughout his career serving as the Assistant General Manager and Director of Player Personnel for the Medicine Hat Tigers, where he oversaw the Tigers scouting program and WHL Bantam Draft for seven seasons after starting with Medicine Hat in 1993.

KRIS KNOBLAUCH

HEAD COACH



Kris Knoblauch, 46, enters his second season, and first full season, as Head Coach after being named the 18th head coach in Edmonton Oilers history on November 13, 2023.

In his first season, he compiled a 46-18-5 record, including an impressive 27-5-3 mark on home ice, both of which records lead the NHL in that span. Additionally, he led the Oilers to their

eighth Stanley Cup Final appearance in franchise history and their first since 2006.

In January 2024, Knoblauch became the first head coach in NHL history to record two winning streaks of at least eight games before the 25-game mark of their coaching career and also helped guide the Oilers to a 16-game win streak, tied with the 2016-17 Columbus Blue Jackets for the second longest win streak in NHL history, from December 21, 2023 to January 27, 2024.

With that 16-game win streak, Knoblauch established the NHL's longest winning streak of a head coach in their first season and with the Oilers victory over Calgary on January 20, also led Edmonton to a new record for the longest winning streak by a Canadian team in NHL history eclipsing the mark of the 1967-68 Montreal Canadiens which had stood at 12 games. The victory over the Flames also set a franchise mark for consecutive road wins with nine surpassing the 1986-87 Oilers squad that had won eight straight away from home.

Prior to being appointed head coach of the Oilers, he had previously been at the helm of the Hartford Wolf Pack, the AHL

affiliate of the New York Rangers since the 2019-20 season. Compiling a record of 119-90-32 during his four-plus seasons behind the bench, he guided Hartford to the third round of the Calder Cup playoffs last season.

Before his time in Hartford, the Imperial, Saskatchewan native spent four-plus seasons in the OHL with the Erie Otters. After assuming head coaching duties for the team during the 2012-13 season, Knoblauch led the Otters to an unprecedented CHL record, four-consecutive 50-win seasons. Following their appearance in OHL finals in 2014-15 and his OHL Coach of the Year award in 2015-16, the Otters claimed the league title in 2017.

From Erie, Knoblauch joined the coaching staff of the Philadelphia Flyers where he served as an assistant coach during the 2017-18 and 2018-19 campaigns. In July of 2019, he was named the 7th head coach in Hartford Wolf Pack history.

Beginning his coaching career in 2006-07, Knoblauch joined the Prince Albert Raiders serving as an assistant coach before joining the Kootenay Ice in 2007-08. Eventually taking over as head coach for two seasons beginning in 2010-11, the Knoblauch-led Ice claimed a WHL championship in his first season at the helm.

As a player, Knoblauch made 213 WHL appearances over five seasons with the Red Deer Rebels, Edmonton/Kootenay Ice and Lethbridge Hurricanes from 1995-96 through 1998-99. Following his junior career and before moving behind the bench, he suited-up for five seasons at the University of Alberta and one season with the Central Hockey League's Austin Ice Bats.

PAUL COFFEY

ASSISTANT COACH



Paul Coffey enters his second season and first full season as an assistant coach with the team after being named to the position on November 12, 2023. He previously served as Special Advisor to ownership and hockey operations since 2022, working closely with Daryl Katz and the Oilers hockey operations leadership to support the strategic direction of the hockey club.

Working with the Oilers defence core, Coffey helped Evan Bouchard (82 points) and Mattias Ekholm (45 points) achieve career highs in point production during the 2023-24 regular season, with Bouchard finishing with the fourth most points amongst all NHL defencemen. The Oilers also went on to allow the sixth fewest goals against in the league for the duration of the regular season following his hiring.

Coffey is regarded as one of the greatest players in NHL history, winning three Stanley Cup titles with the Oilers in 1984, 1985 and 1987, as well as one with the Pittsburgh Penguins in 1991, in addition to three James Norris Memorial Trophy awards as the NHL's top defenceman.

He ranks second all-time among blueliners in career goals (396), assists (1,135) and points (1,531) during the regular season, and first in goals (59), assists (137) and points (196) during the Stanley Cup Playoffs. Coffey also holds the NHL record for most goals by a defenceman in a single season with 48 in 1985-86.

Internationally, the Toronto native captured three Canada Cup gold medals in 1984, 1987 and 1991.

Over his 673-game career he recorded 26 goals and 67 assists for 93 points along with 722 PIM and a plus/minus of +43. In 26 postseason games he added another goal and three assists as well as 23 PIM. Following the conclusion of his NHL career in 2017, he played one season in Europe for Alder Mannheim in Germany.

Coffey was inducted into the Hockey Hall of Fame in 2004 in his first year of eligibility, and the Oilers raised his number 7 jersey to the rafters on October 18, 2005. He was named an enshrined member of the Oilers Hall of Fame upon its creation in September 2022.

GLEN GULUTZAN

ASSISTANT COACH



Glen Gulutzan, 53, returns for his seventh season with the Oilers as an Assistant Coach.

Since his arrival in Edmonton, the Oilers have had the league's best power play percentage at 27.4 percent dating back to the 2018-19 season. In addition, Glen's work with the power play unit resulted in a historic and record-setting accomplishment during the 2022-

23 season by leading the NHL with a 32.4 percent execution rate with the man advantage – the highest single-season performance since the NHL began tracking the stat in 1977.

Prior to joining Edmonton, Gulutzan spent two seasons as head coach of the NHL's Calgary Flames. Reaching the playoffs in 2016-17, Glen accumulated a record of 82-68-14 in 164 games as Calgary's bench boss.

Before his time in Calgary, Gulutzan was an assistant coach with the Vancouver Canucks in 2013-14 and served as the

head coach of the Dallas Stars from 2011-2013. Gulutzan also coached the American Hockey League's (AHL) Texas Stars from 2009-2011 and led the Stars to the Calder Cup final in 2009-10. He also coached the ECHL's Las Vegas Wranglers for six seasons, receiving ECHL Coach of the Year honours in 2005-06.

The Hudson Bay, Saskatchewan native played seven seasons of professional hockey in the West Coast Hockey League (WCHL) for the Fresno Falcons as a player/assistant coach, winning a league championship in 2002. He also spent two seasons in Sweden (1994-96), with Tranas AIF and IK Vita Hasten, and one season playing for Vassan Sport in Finland.

Gulutzan played junior hockey for the Western Hockey League's (WHL) Moose Jaw Warriors, Brandon Wheat Kings and Saskatoon Blades from 1987-1992 and two seasons with the University of Saskatchewan Huskies.

Glen and his wife Nicole have four children and reside in Calgary during the offseason.

MARK STUART

ASSISTANT COACH



Mark Stuart, 40, is in his third season with the Oilers after joining the coaching staff ahead of the 2022-23 season. Prior to his time in Edmonton, he was an assistant coach at Colorado College for the 2021-22 season and also spent one year as an assistant at the University of Vermont.

In mid-November of the 2023-24 season, he took over coaching the

Oilers penalty kill and guided the unit to the seventh best PK% (81.7%) from then until the end of the regular season. During the 2024 postseason, the Oilers penalty kill unit gave up just four goals on 70 chances against for a 94.3 PK% - the highest ever for any team to advance past the second round of the Stanley Cup Playoffs.

A veteran of 673 NHL games with Boston, Atlanta and Winnipeg, the Rochester, MN native was a first-round selection (21st overall) of the Boston Bruins in the 2003 NHL Draft.

Stuart spent parts of six seasons and 283 games with Boston before being traded to Atlanta in 2011. Following the club's move to Winnipeg later that year, the rugged defenceman played another six seasons and 390 games for the Jets through 2016-17.

Over his 673-game career he recorded 26 goals and 67 assists for 93 points along with 722 PIM and a plus/minus of +43. In 26 postseason games he added another goal and three assists as well as 23 PIM. Following the conclusion of his NHL career in 2017, he played one season in Europe for Alder Mannheim in Germany.

He returned to North America for the 2018-19 season and a support position with Winnipeg's AHL affiliate, Manitoba Moose. After taking 2020 to complete his degree, he began his coaching career at Vermont.

Mark and his wife Christina have three children and reside in Edmonton.

DUSTIN SCHWARTZ

GOALTENDING COACH



Dustin Schwartz, 45, is in his 11th year with the Oilers as the club's Goaltending Coach.

Prior to joining the Oilers, Schwartz spent four seasons as a goaltending consultant with the Western Hockey League's (WHL) Edmonton Oil Kings. During his tenure, he helped the Oil Kings collect two WHL Championships as well as a Memorial Cup in 2014.

Over the past two seasons, his work with Stuart Skinner has seen the young netminder carve out 65 wins over 105 starts while maintaining 2.68 goals-against average, .910 save-percentage and three shutouts. Skinner's 65 wins are the sixth most amongst all goaltenders in that span, while his 36 wins last season were tied for third most amongst all goaltenders for the 2023-24 regular season.

Previously, Schwartz has served as the goaltending coach for Team Canada in its gold medal performance at the 2013 Ivan Hlinka tournament. His previous work at multiple U20 and U18 Hockey Canada Program of Excellence camps has assisted in the development of many of Canada's young goaltenders.

As a player, Schwartz spent four seasons in the WHL with the Medicine Hat Tigers and the Red Deer Rebels before attending the University of Alberta and playing five seasons for the Golden Bears. He won a CIS University Cup in 2005.

Schwartz and his wife Leah have two boys, Zach, who was drafted by the Red Deer Rebels this past Spring, and Brody.

AVID PELLETIER

SKATING COACH



David Pelletier, 49, is in his 11th season with the Edmonton Oilers as the club's Skating Coach. Pelletier works closely with the club's hockey operations department to assist players at all levels of the Oilers organization with their skating.

Pelletier is a three-time Canadian Champion, World Champion, Grand-Prix Final Champion and Olympic Gold

Medalist in figure skating. His 2002 Olympic Gold medal marked Canada's first Olympic Gold in pair's figure skating in 42 years.

The Sayabec, Quebec native has been inducted into the Skate Canada Hall of Fame, the Canadian Olympic Hall of Fame, the Canadian Sports Hall of Fame and was a recipient of the Lou Marsh Trophy in 2001, awarded to outstanding Canadian athletes.

Since retiring from professional figure skating, Pelletier has worked as a power skating coach with several professional and junior athletes as well as members of the Canadian National Women's hockey team.

Pelletier has one son, Jesse.

NOAH SEGALL



Noah Segall, 34, enters his third season with the Oilers in 2024-25 and his second as the team's Video Coach. He originally joined the organization as a Video Coordinator in 2022-23 from the American Hockey League's Bakersfield Condors where he served in the same capacity for two seasons.

Prior to his time Bakersfield, he also served as a video coordinator with the

AHL's Charlotte Checkers during the 2019-20 season.

Previously, Noah worked at the collegiate level with Rensselaer Polytechnic Institute (RPI), the University of Wisconsin, the

University of Vermont, and Canisius College. On the international level, he served as video coach for the 2015 U18 Russian Women's National Team which won a bronze medal at the 2015 World Championships and the 2018 Swedish U20 World Junior Championship team which won a silver medal.

A 2014 graduate of the University of Massachusetts-Amherst, Segall began his career working with San Jose's AHL affiliate Worcester while in school.

Noah and his wife Amy reside in Edmonton.

ERIK ELENZ **VIDEO & ANALYTICS COACHING COORDINATOR**



Oilers after joining the club in July 2024. Prior to coming to Edmonton, Erik was the video coach for the Seattle Kraken's American Hockey League (AHL) affiliate, the Coachella Valley Firebirds, for two

Erik enters his first season with the

seasons. In those two seasons, the team appeared in back-to-back Calder Cup Finals after amassing a combined regular season record of 94-32-11-7.

Before joining the Firebirds staff, Erik attended the University of Vermont where he graduated from the Grossman School of Business with a minor in Sports Management. During his time at the University, he worked for the Men's Hockey program managing their video and analytics for four seasons.

The Chicago, IL product gained international hockey experience following his graduation from University after serving as the Video Coach for the German National Team at the 2022 IIHF World Championships in Finland.

EDMONTON OILERS

2024-25 TRAINING CAMP DEPTH CHART - NUMERICAL


NO.	GOALTENDER	С	НТ	WT	HOMETOWN	2022-23 TEAM GP	V	V-L-0) G	AA	MIN	SV%	ACQUIRED	BORN	AGE
30	Pickard, Calvin	L	6'1"	210		Edmonton 23		2-7-1			1,296	.909	FA 7/17/2022	Apr. 15, 1992	32
32	Ungar, Connor	L	6'0"	205		Brock U. (USport) 26		0-6-0			1,561	.932	FA 3/18/2024	Jan. 12, 2002	22
35	Rodrigue, Olivier	L	6'1"	160		Bakersfield (AHL) 37		-12-5			2,178	.916	R3 P62 2018	Jul. 6, 2000	24
60	Delia, Colin	L	6'2"	208		Manitoba (AHL) 32		-19-1			1,808	.872	7/1/2024	Jun. 20, 1994	30
74	Skinner, Stuart	L	6'4"	205		Edmonton 59		-16-5			3,361	.905	R3 P78 2017	Nov. 1, 1998	25
	,				,						,			,	
NO.	DEFENCE	НТ	Γ \	NT SH	HOMETOWN	2022-23 TEAM	GP	G	Α	Р	PIM	+/-	ACQUIRED	BORN	AGE
2	Bouchard, Evan	6'3	3" 1	95 R	Oakville, ON	Edmonton	82	18	64	82	32	34	R1 P10 2018	Oct. 20, 1999	24
6	Gleason, Ben	6'1	l" 1	90 L	Ortonville, MI	Bakersfield (AHL)	62	10	22	32	32	8	FA 7/1/2023	Mar. 25, 1998	26
14	Ekholm, Mattias	6'4	4" 2	15 L	Borlange, Swede	n Edmonton	79	11	34	45	47	44	Via NSH 2/28/23	May 24, 1990	34
24	Dermott, Travis	6'0)" 2	.02 L	Newmarket, ON	Arizona	50	2	5	7	26	-14	FA 9/17/2024	Dec. 22, 1996	28
25	Nurse, Darnell	6'4	4" 2	20 L	Hamilton, ON	Edmonton	81	10	22	32	79	3	R1 P7 2013	Feb. 4, 1995	29
27	Kulak, Brett	6'1	l" 1	95 L	Edmonton, AB	Edmonton	82	3	13	16	30	-	Via MTL 3/21/22	Jan. 6, 1994	30
44	Brown, Josh	6'5	5" 2	20 R	London, ON	Arizona	51	3	7	10	75	2	FA 7/1/2024	Jan. 21, 1994	30
49	Emberson, Ty	6'2	2" 1	93 R	Eau Claire, WI	San Jose	30	1	9	10	6	-4	Via SJS 8/19/24	May 23, 2000	24
51	Stecher, Troy	5'1	10" 1	84 R	Richmond, BC	Arizona/Edmonton	54	. 1	6	7	32	9	Via ARI 3/6/24	Apr. 7, 1994	30
58	Carrick, Connor	5'1	10" 1	98 R	Orland Park, IL	Coachella (AHL)	70	9	25	34	66	12	FA 7/1/2024	Apr. 13, 1994	30
76	Kemp, Phil	6'3	3" 2	.03 R	Greenwich, CT	Bakersfield (AHL)	64	2	13	15	54	13	R7 P208 2017	Feb. 12, 1999	25
81	Hoefenmayer, Noel	6'1	1" 2	10 L	North York, ON	Bakersfield (AHL)	47	7	11	18	64	6	FA 7/1/2023	Jan. 6, 1999	25
85	Dineen, Cam	5'1	11" 1	90 L	Toms River, NJ	Bakersfield (AHL)	58	5	20	25	18	-2	Via ARI 3/1/23	Jun. 19, 1998	26
88	Wanner, Max	6'3	3" 1	85 R	Estevan, SK	Bakersfield (AHL)	68	7	10	17	37	13	R7 P212 2021	Mar. 12, 2003	21
NO.	FORWARD	НТ	Γ ν	NT SH	HOMETOWN	2022-23 TEAM	GP	G	Α	Р	PIM	+/-	ACQUIRED	BORN	AGE
8	Caggiula, Drake	5'1	10" 1	75 L	Pickering ON	Bakersfield (AHL)	43	13	24	37	31	-1	FA 7/1/2023	Jun. 20, 1994	30
10	Ryan, Derek	5'1	10" 1	85 R	Spokane, WA	Edmonton	70	5	7	12	12	-3	FA 7/28/2021	Dec. 29, 1986	37
13	Janmark, Mattias	6'1	l" 2	05 L	Stockholm, SWE	Edmonton	71	4	8	12	46	-	FA 7/17/2022	Dec. 8, 1992	31
18	Hyman, Zach	6'1	l" 2	12 R	Toronto, ON	Edmonton	80	54	23	77	48	36	FA 7/28/2021	Jun. 9, 1992	32
19	Henrique, Adam	6'0)" 1	95 L	Brantford, ON	Anaheim/Edmonton	82	24	27	51	37	9	Via TBL 3/6/24	Feb. 6, 1990	34
22	Savoie, Matt	5'1	10" 1	79 R	St. Albert, AB	MJaw/Wenatchee (WH	_) 34	30	41	71	2	11	Via BUF 7/5/24	Jan. 1, 2004	20
26	Pederson, Lane	6'0)" 1	92 R	Saskatoon, SK	Bakersfield	66	22	30	52	40	8	FA 7/1/2023	Aug. 4, 1997	27
28	Brown, Connor	6'0)" 1	85 R	Etobicoke, ON	Edmonton	71	4	8	12	10	-8	FA 7/1/2023	Jan. 14, 1994	30
29	Draisaitl, Leon	6'2	2" 2	.08 L	Cologne, GER	Edmonton	81	41	65	106	76	26	R1 P3 2014	Oct. 27, 1995	28
33	Arvidsson, Viktor	5'1	10" 1	85 R	Skelleftea, SWE	Los Angeles	18	6	9	15	14	4	FA 7/1/2024	Apr. 8, 1993	31
38	Wright, Cam	6'1	l" 1	94 R	Newmarket, ON	Bakersfield (AHL)	48	12	9	21	30	9	BAK 6/17/2024	Aug. 11, 1998	26
42	Grubbe, Jayden	6'3	3" 2	00 R	Calgary, AB	Bakersfield (AHL)	67	8	6	14	53	2	Via NYR 5/31/23	Jan. 12, 2003	21
43	Petrov, Matvey	6'2	2" 1	81 R	Moscow, RUS	Bakersfield (AHL)	53	9	5	14	34	-	R6 P180 2021	Mar. 12, 2003	21
47	Berglund, Carl	6'3	3" 1	87 L	Hammarö, Swede	en Fort Wayne (ECHL)	51	12	30	42	26	4	FA 3/2/2023	Jan. 16, 2000	24
48	Philp, Noah	6'3	3" 1	98 R	Canmore, AB	DNP	-	-	-	-	-	-	FA 7/1/2024	Aug. 31, 1998	26
52	Hamblin, James	5'9	7" 1	75 L	Edmonton, AB	Edmonton	31	2	1	3	0	3	FA 3/3/2022	Apr. 27, 1999	25
53	Skinner, Jeff	5'1	11" 2	00 L	Toronto, ON	Buffalo	74	24	22	46	34	-2	FA 7/1/2024	May 16, 1992	32
61	Järventie, Roby	6'3	3" 2	09 L	Tampere, FIN	Belleville (AHL)	22		11	20	22	1	Via OTT 7/15/24	Aug. 8, 2002	22
70	Stefan, James	6'0		85 R	Laguna Beach, C			50	51	101	51	47	FA 3/21/2024	Aug. 9, 2003	21
90	Perry, Corey	6'3		08 R	Peterborough, Of			12	10	22	46	-6	FA 1/22/2024	May 16, 1985	39
91	Kane, Evander	6'2		10 L	Vancouver, BC	Edmonton		24	20	44	85	-4	FA 1/29/22	Aug. 2, 1991	33
92	Podkolzin, Vasily	6'1		90 L	Moscow, RUS	Abbotsford		15	13	28	15	-	Via VAN 8/18/24	Jun. 24, 2001	23
93	Nugent-Hopkins, Ryan			95 L	Burnaby, BC	Edmonton		18	49	67	36	10	R1 P1 2011	Apr. 12, 1993	31
97	McDavid, Connor	6'1		95 L	Richmond Hill, O				100	132	30	35	R1 P1 2015	Jan. 13, 1997	27
-	, ==::::::	-		_			. •	-					==	-,,	

EDMONTON OILERS

2024-25 TRAINING CAMP DEPTH CHART - ALPHABETICAL

CONTENDED		· · ·		14/7	_	HOMETOWN	0000 00 TEAM	0.0			^ .	~~		C) /0/	ACCUUDED	DODN	405
	NO.	С	HT 6'2"	W1		HOMETOWN		GP		W-L-		GAA	MIN	SV%	ACQUIRED	BORN	AGE
Delia, Colin	30	_ <u>L</u>	6'1"	208		Cucamonga, CA	· · ·	32 23		1-19- 12-7-		3.55 2.45	1,808	.872	7/1/2024 FA 7/17/2022	Jun. 20, 1994	30
Pickard, Calvin Rodrigue, Olivier	35	L L	6'1"	160		Moncton, NB Chicoutimi, QC		37		7-12- 7-12-		2.43	1,296 2,178	.916	R3 P62 2018	Apr. 15, 1992 Jul. 6, 2000	24
Skinner, Stuart	74	L	6'4"	20!		Edmonton, AB	· · · ·	59		3-12- 3-16-		2.73	3,361	.905	R3 P78 2017	Nov. 1, 1998	25
Ungar, Connor	32		6'0"	20		Calgary, AB		26		20-6-		2.02	1,561	.932	FA 3/18/2024	Jan. 12, 2002	
Origar, Corinor	32	L	0 0	20.	J	Calgary, Ab	brock o. (osport)	20	-	20-0-	.0 ,	2.13	1,301	.732	FA 3/10/2024	Jan. 12, 2002	22
DEFENCE		NO.	НТ	WT	SH	HOMETOWN	2022-23 TEAM		GP	G	Α	Р	PIM	+/-	ACQUIRED	BORN	AGE
Bouchard, Evan		2	6'3"	195	R	Oakville, ON	Edmonton			18	64	82	32	34	R1 P10 2018	Oct. 20, 1999	24
Brown, Josh		<u>-</u> 44	6'5"	220	R	London, ON	Arizona		51	3	7	10	75	2	FA 7/1/2024	Jan. 21, 1994	30
Carrick, Connor		58	5'10"	198	R	Orland Park, IL	Coachella (AHL)		70	9	25	34	66	12	FA 7/1/2024	Apr. 13, 1994	30
Dermott, Travis		24	6'0"	202	L	Newmarket, ON	Arizona		50	2	5	7	26	-14	FA 9/17/2024	Dec. 22, 1996	28
Dineen, Cam		85	5'11"	190	L	Toms River, NJ	Bakersfield (AHL)		58	5	20	25	18	-2	Via ARI 3/1/23	Jun. 19, 1998	26
Ekholm, Mattias		14	6'4"	215	L	Borlange, SWE	Edmonton			11	34	45	47	44	Via NSH 2/28/23	May 24, 1990	34
Emberson, Ty		49	6'2"	193	R	Eau Claire, WI	San Jose		30	1	9	10	6	-4	Via SJS 8/19/24	May 23, 2000	24
Gleason, Ben		6	6'1"	190	L	Ortonville, MI	Bakersfield (AHL)		62	10	22	32	32	8	FA 7/1/2023	Mar. 25, 1998	26
Hoefenmayer, Noel	8	81	6'1"	210	L	North York, ON	Bakersfield (AHL)		47	7	11	18	64	6	FA 7/1/2023	Jan. 6, 1999	25
Kemp, Phil		76	6'3"	203	R	Greenwich, CT	Bakersfield (AHL)		64	2	13	15	54	13	R7 P208 2017	Feb. 12, 1999	25
Kulak, Brett		27	6'1"	195	L	Edmonton, AB	Edmonton		82	3	13	16	30	-	Via MTL 3/21/22	Jan. 6, 1994	30
Nurse, Darnell		25	6'4"	220	L	Hamilton, ON	Edmonton		81	10	22	32	79	3	R1 P7 2013	Feb. 4, 1995	29
Stecher, Troy		51	5'10"	184	R	Richmond, BC	Arizona/Edmonton		54	1	6	7	32	9	Via ARI 3/6/24	Apr. 7, 1994	30
Wanner, Max		88	6'3"	185	R	Estevan, SK	Bakersfield (AHL)		68	7	10	17	37	13	R7 P212 2021	Mar. 12, 2003	21
•						,										,	
FORWARD	ı	NO.	HT	WT	SH	HOMETOWN	2022-23 TEAM		GP	G	Α	Р	PIM	+/-	ACQUIRED	BORN	AGE
Arvidsson, Viktor	;	33	5'10 "	185	R	Skelleftea, SWE	Los Angeles		18	6	9	15	14	4	FA 7/1/2024	Apr. 8, 1993	31
Berglund, Carl	4	47	6'3"	187	L	Hammarö, SWE	Fort Wayne (ECHL)		51	12	30	42	26	4	FA 3/2/2023	Jan. 16, 2000	24
Brown, Connor	2	28	6'0"	185	R	Etobicoke, ON	Edmonton		71	4	8	12	10	-8	FA 7/1/2023	Jan. 14, 1994	30
Caggiula, Drake	8	8	5'10"	175	L	Pickering ON	Bakersfield (AHL)		43	13	24	37	31	-1	FA 7/1/2023	Jun. 20, 1994	30
Draisaitl, Leon	2	29	6'2"	208	L	Cologne, GER	Edmonton		81	41	65	106	76	26	R1 P3 2014	Oct. 27, 1995	28
Grubbe, Jayden		42	6'3"	200	R	Calgary, AB	Bakersfield (AHL)		67	8	6	14	53	2	Via NYR 5/31/23	Jan. 12, 2003	21
Hamblin, James	į	52	5'9"	175	L	Edmonton, AB	Edmonton		31	2	1	3	0	3	FA 3/3/2022	Apr. 27, 1999	25
Henrique, Adam	•	19	6'0"	195	L	Brantford, ON	Anaheim/Edmonton		82	24	27	51	37	9	Via TBL 3/6/2024	Feb. 6, 1990	34
Hyman, Zach		18	6'1"	212	R	Toronto, ON	Edmonton		80	54	23	77	48	36	FA 7/28/2021	Jun. 9, 1992	32
Janmark, Mattias		13	6'1"	205	L	Stockholm, SWE	Edmonton		71	4	8	12	46	-	FA 7/17/2022	Dec. 8, 1992	31
Järventie, Roby	(61	6'3"	209	L	Tampere, FIN	Belleville (AHL)		22	9	11	20	22	1	Via OTT 7/15/24	Aug. 8, 2002	22
Kane, Evander	(91	6'2"	210	L	Vancouver, BC	Edmonton		77	24	20	44	85	-4	FA 1/29/2022	Aug. 2, 1991	33
McDavid, Connor	(97	6'1"	195	L	Richmond Hill, ON	Edmonton		76	32	100	132	30	35	R1 P1 2015	Jan. 13, 1997	27
Nugent-Hopkins, Rya	an ^c	93	6'0"	195	L	Burnaby, BC	Edmonton		80	18	49	67	36	10	R1 P1 2011	Apr. 12, 1993	31
Pederson, Lane	2	26	6'0"	192	R	Saskatoon, SK	Bakersfield		66	22	30	52	40	8	FA 7/1/2023	Aug. 4, 1997	27
Perry, Corey	(90	6'3"	208	R	Peterborough, ON	Chicago/Edmonton		54	12	10	22	46	-6	FA 1/22/2024	May 16, 1985	39
Petrov, Matvey		43	6'2"	181	R	Moscow, RUS	Bakersfield (AHL)		53	9	5	14	34	-	R6 P180 2021	Mar. 12, 2003	21
Philp, Noah		48	6'3"	198	R	Canmore, AB	DNP		-	-	-	-	-	-	FA 7/1/2024	Aug. 31, 1998	26
Podkolzin, Vasily	(92	6'1"	190	L	Moscow, RUS	Abbotsford		44	15	13	28	15	-	Via VAN 8/18/24	Jun. 24, 2001	23
Ryan, Derek		10	5'10"	185	R	Spokane, WA	Edmonton		70	5	7	12	12	-3	FA 7/28/2021	Dec. 29, 1986	37
Savoie, Matt	- 2	22	5'10"	179	R	St. Albert, AB	MJaw/Wenatchee (WH	IL)	34	30	41	71	2	11	Via BUF 7/5/2024	Jan. 1, 2004	20
Skinner, Jeff	į	53	5'11"	200	L	Toronto, ON	Buffalo		74	24	22	46	34	-2	FA 7/1/2024	May 16, 1992	32
Stefan, James		70	6'0"	185	R	Laguna Beach, CA	Portland (WHL)		67	50	51	101	51	47	FA 3/21/2024	Aug. 9, 2003	21
Wright, Cam	;	38	6'1"	194	R	Newmarket, ON	Bakersfield (AHL)		48	12	9	21	30	9	BAK 6/17/2024	Aug. 11, 1998	26





POSITION: F SHOOTS: R HEIGHT: 5'10" WEIGHT: 185 lbs

DOB: April 8, 1993 BIRTHPLACE: Skelleftea, SWE

BECAME AN OILER: Signed as a free agent on July 1, 2024

CONTRACT STATUS: Signed through 2025-26

NHL INFO: Nashville's 4th round selection, 112th overall, in the 2014 NHL Draft

PLAYER BIOGRAPHY

2023-24 HIGHLIGHTS

His 9th full NHL season, 3rd with Los Angeles... Skated in 18 games beginning in February collecting 6 goals and 9 assists... Logged 16:41 TOI per game... 4 of his appearances were multi-point efforts including Apr. 11 vs. CGY (2G) when he potted his 31st career game-winner. **PLAYOFFS:** Dressed in all 5 of the Kings' postseason games versus Edmonton recording a team-high 3 assists... Added a team-best 7 takeaways, 12 hits and 5 blocked shots while averaging 18:15 TOI per game.

CAREER HIGHLIGHTS

2021-24: Played 3 seasons with the Los Angeles Kings after being acquired from Nashville on July 1, 2021... Dressed for 161 regular season games recording 52 goals and 71 assists for 123 points along with 60 penalty minutes and a plus/minus of +1... His best season as a King came in 2022-23 when he skated in 77 games with 26 goals and a career-best 33 assists for 59 points... Notched career-highs in power play goals (10) and points (25)... Ranked 3rd among forwards in goals, 4th in assists and points while averaging 17:06 TOI per game... Over his 3 seasons in LA, only Anze Kopitar and Adrian Kempe had more goals, assists and points... Picked up his 300th point Nov. 16/2022 at EDM (3A)... Played his 500th game Feb. 11/2023 vs. PIT... **PLAYOFFS:** Through 11 playoff appearances with the Kings, he tallied one goal and 9 assists... In 2022-23 versus the Oilers, he notched 7 points over 6 games including 6 assists.

2014-21: Originally drafted by Nashville in 2014 (4th round, 112th overall)... Played 385 games over of 6 full seasons as well as his 6-game debut as a rookie in 2015... Potted 127 goals and 112 assists along with 172 penalty minutes with a plus/minus of +45... Hit his career-high in points (61) twice in 2016-17 and 2017-18... His 34 goals in 2018-19 stands as a career-best... Led or was tied for team lead in goals among Nashville forwards 3-straight years from 2016-17 thru 2018-19 and ranked in the top 3 for points... Made his NHL debut on Mar. 21/2015 vs. BUF... Scored his 1st goal the next season vs. CAR on Oct. 8 – also his 1st game -winner... Played his 100th game on Jan. 5/17 at TBL (1A)... Notched his 100th point Dec. 16/2017... Scored his 100th goal Mar. 29/2019 at PIT (1G)... Recorded his 200th point Nov. 21/2019 vs. VAN (1A)... Collected his 100th assist Jan. 24/2021 at DAL (2A). **PLAYOFFS:** Skated in 61 postseason games for Nashville collecting 12 goals and 15 assists... Played a career-high 22 games (3G, 10A) in 2016-17 and made his 1st appearance in the Stanley Cup Final... Scored a career-high 5 goals in 2017-18... Averaged 17:14 TOI per game.

VIKTOR ARVIDSSON 33

SHOOTOUTS/ PENALTY SHOTS

,	2023	2/	CAD	CAREER					
	2023	0-24	CAR						
	G	Α	%	G	Α	%			
Shootouts	0	0	-	2	9	22.2			
Penalty Shots	0	0	-	1	2	50.0			

NHL FIRSTS

FIRSTS	DATE	GAME	
First GP:	3/5/2015	NSH 6 vs	BUF 2
First Assist:	12/10/2015	NSH 5 vs	CHI 1

First Goal: 10/8/2015 NSH 2 vs CAR 1 First Goal details: Vs. Cam Ward at 17:01 of period 1

MOSTS	MOST RECENTLY
פוכטויין	MOSI KECENILI

CATEGORIES	MOST	DATE	TEAM	GF		0PP	GΑ	DETAILS
Goals	3 (4x)	3/4/2022	LAK	4	at	CBJ	3	OT, 3G
Assists	3 (4x)	4/13/2023	LAK	5	at	ANA	3	3A
Points	4 (2x)	1/1/2022	LAK	6	٧S	PHI	3	2G, 2A
Shots on goal	9 (2x)	1/29/2022	LAK	3	at	PHI	4	2G
Penalty minutes	15	11/28/2015	NSH	1	VS	BUF	4	
Hat tricks	4	3/4/2022	LAK	4	at	CBJ	3	OT, 3G
Multi-point game	es 81	4/18/2024	IAK	5	VS	CHI	4	2G. 1A

MOST RECENTLY STREAKS

LONGEST PERSONAL

12:52 TOI

1A

1G


STREAKS START TO END **DETAILS** 3 (8x) Goals 3/20/2023 to 3/26/2023 5G, 2A **Assists** 5 4/12/2022 to 4/21/2022 6A 4/12/2022 to 4/21/2022 Points 5 (9x) 6A

CAREER HIGHS (ONE SEASON)

OAILER HIGHS (OHE	JLAJUII)	
CATEGORY	CAREER HIGH	SEASON
Games played	80	2016-17
Goals	34	2018-19
Assists	33	2022-23
Points	61 (2x)	2016-17, 2017-18
Penalty minutes	36	2017-18
Plus-minus	+20	2017-18
Power play goals	10	2022-23
Power play points	25	2022-23
Shorthanded goals	5	2016-17
Shorthanded points	7	2016-17
Game-winning goals	7	2018-19
Overtime goals	1 (3x)	2016-17, 2017-18, 2021-22
Shots on net	247	2017-18
Hits	30	2017-18
Blocked shots	52	2017-18
Takeaways	41	2018-19
Faceoffs	67	2022-23
Faceoff wins	27	2022-23

VIKTOR ARVIDSSON STATISTICS

CAREER S	TATISTICS		REG	JLAR SE	ASON				PLA	YOFFS				
SEASON	TEAM	LEAGUE	GP	G	Α	PTS	PIM	+/-	GP	G	Α	PTS	PIM	+/-
2014-15	NASHVILLE	NHL	6	0	0	0	0	-	-	-	-	-	-	-
2015-16	NASHVILLE	NHL	56	8	8	16	35	-8	14	1	1	2	8	-3
2016-17	NASHVILLE	NHL	80	31	30	61	28	16	22	3	10	13	19	3
2017-18	NASHVILLE	NHL	78	29	32	61	36	20	13	5	4	9	6	-1
2018-19	NASHVILLE	NHL	58	34	14	48	26	12	6	0	0	0	2	-2
2019-20	NASHVILLE	NHL	57	15	13	28	26	-4	4	3	0	3	2	-
2020-21	NASHVILLE	NHL	50	10	15	25	21	9	2	0	0	0	2	-1
2021-22	LOS ANGELES	NHL	66	20	29	49	22	1	-	-	-	-	-	-
2022-23	LOS ANGELES	NHL	77	26	33	59	24	-4	6	1	6	7	2	-2
2023-24	LOS ANGELES	NHL	18	6	9	15	14	4	5	0	3	3	0	-1
	NHL TOTALS		546	179	183	362	232	46	72	13	24	37	41	-7





POSITION: D SHOOTS: R HEIGHT: 6'3" WEIGHT: 195 lbs

DOB: October 20, 1999 BIRTHPLACE: Oakville, ON

BECAME AN OILER: Edmonton's 1st round selection, 10th overall, in the 2018 NHL Draft CONTRACT STATUS: Signed through 2024-25

PLAYER BIOGRAPHY

2023-24 HIGHLIGHTS

His 5th NHL season... Skated in 81 games and led Oilers d-men with career-highs in goals (18), power-play goals (8), assists (64), points (82), power-play points (35)... 2nd Oiler d-man in team history with 60+ assists and 80+ points and 24th d-man in NHL history to have 80+ points... Finished 4th among all NHL d-men in points, 2nd in power-play goals (8) and 3rd in power-play points (35)... Set Oilers record for game-winning goals by d-man (7)... Also enjoyed career-highs in multi-point games (23), 3-point games (7), plus/minus (+34) and TOI (22:59) while recording 71 hits, 105 blocked shots and 59 takeaways... Hit the 100-point mark of his career Nov. 9 at SJS (1A)... Had 3 points for the 2nd time on the season Nov. 15 vs. SEA (3A) and began a career-best 13-game point streak (5G, 13A) - also the 2nd longest by a defenceman in Oilers history... Played his 200th game Nov. 18 at TBL... Tallied his 25th career multi-point game Dec. 6 vs. CAR (2A)... Recorded his 30th assist for a 3rd consecutive season Jan. 6 vs. OTT (3A) as well as his 4th 3-point game... Became just the 2nd Oiler d-man in franchise history to reach 40 points in 40 games or less Jan. 13 at MTL (1G) - his 2nd career OT winner and 4th GWG of the year... Reached the 100-assist mark on his career with a pair of helpers Feb. 13 vs. DET (1G, 2A) - also his 5th 3-point outing on the year... Hit a career-best 44 points with an assist in ANA on Feb. 9... Scored his career-best 13th goal with an OT power-play winner at DAL on Feb. 17 - his 2nd OTG of the season and 5th GWG... Registered his 40th assist Feb. 24 vs. CGY (1A)... Scored his 15th goal, 6th GWG, Feb. 26 vs. LAK... Became the 3rd d-man in Oilers history to hit 60 points Mar. 5 at BOS (2A)... Started a 7-game assist streak Mar. 10 thru Mar. 24 (12A)... Became 2nd Oiler d-man in franchise history to reach 50 assists in a season Mar. 19 vs. MTL (1A)... Achieved the 6th best point total ever by an Oiler d-man on Mar. 24 with 3 assists at OTT - his 4th game of the season with 3+ assists... Set the 5th-highest assist mark by a d-man with his 62nd helper Apr. 5 vs. COL (2A)... Scored his 7th game-winner of the season Apr. 6 at CGY (1G) - new Oiler record for d-men... Hit 80 points Apr. 15 vs. SJS (1G, 1A) - 1st Oilers d-man to do so since Coffey ('85-'86). PLAYOFFS: Skated in 25 games setting an NHL record for assists by a defenceman (26) along with 6 goals including 3 game-winners... Led all d-men in playoff points (32) as well as power play points (14) which also ranked 3rd among all players in both categories... Led Oilers d-men with 25:01 TOI per game... Had 9 multi-point games including a 4-assist effort in R1, G1 vs. LAK... Scored his 1st career postseason OTG in R2, G3 at VAN.

CAREER HIGHLIGHTS

2022-23: Played all 82 regular season games for the first time in his 4 seasons as a pro... Among Oilers d-men he ranked 3rd in goals (8), 1st in assists (32) and 2nd in points (40), 1st in powerplay points (13)... His assists and powerplay points were careerhighs as were his hits (95) which ranked 5th and takeaways (69, 1st)... His 77 blocked shots were 5th among defenders and his 18:31 average TOI was 4th... Tallied his 1st point of the season and his 2nd career shorthanded point on Oct. 20 vs. CAR (1A)... Recorded his 1st multi-point game of the year on Oct. 27 at CHI (2A)... Registered a career-high 6 hits on Nov. 5 vs. DAL... Posted his 2nd career multi-goal game at NYR on Nov. 26 (2G) and potted his 3rd goal of the season in consecutive games vs. FLA on Nov. 28 (1G) as well as a season-high 7 shots in the midst of a 4-game point streak Nov. 26 through Dec. 1 (3G, 2A)... Enjoyed back-to-back multi-assist games on Jan. 9 at LAK (2A) and Jan. 11 at ANA (2A)... Collected his 4th multi-assist game of the season on Feb. 12 at MTL (2A)... Had 3 assists for the 1st time in his career on Mar. 4 at WPG (3A)... Enjoyed his 5th multi-assist game on Mar. 11 at TOR (2A)... Notched his career-high 8th power play point on Mar. 16 vs. DAL (2A)... Played a season-high 26:01 on Mar. 20 vs. SJS (1A)... Posted his career-best 32nd assist and tallied his 10th multi-point game on Apr. 8 at SJS (2A)... Scored the 1st overtime goal of his career on Apr. 11 at COL (1G)... Finished the regular season on a 3-game point steak from Apr. 8 to Apr. 13 (2G, 2A). PLAYOFFS: Led all NHL d-men with 17 points over 12 games (4G, 13A), 15 of which came on the powerplay setting a new Oilers record... Matched a career-best 3-point outing on Apr. 23 at LAK (1G, 2A)... Became the 2nd Oiler (Coffey) to collect 10 points in a playoff series (4G, 6A vs. LAK)... Notched points in 10 of 12 games including an 8-game streak to start playoffs (3G, 11A)... Averaged 23:00 TOI per game with a playoff-high 31:12 on May 14 vs VGK... Signed a 2-year extension on Aug. 24, 2023.

EVAN BOUCHARD 2

SHOOTOUTS/PENALTY SHOTS

	2023-24			CAR		
	G	Α	%	G	Α	%
Shootouts	0	0	-	0	0	-
Penalty Shots	0	0	-	0	0	-

NHL & OILER FIRSTS

LIKOIO	DATE	GAME				
First GP:	10/6/2018	EDM 2	at	NJD	5	13:57 TOI
First Assist:	2/2/2021	EDM 4	VS.	OTT	1	1A
First Goal:	10/25/2018	EDM 4	VS.	WSH	1	1G

First Goal details: vs. Braden Holtby at 16:28 of period 1

MOST RECENTLY

CATEGORIES	MOST	DATE	TEAM GF		OPP GA	DETAILS
Goals	2 (4x)	2/17/2024	EDM 4	at	DAL 3	2G, OT
Assists	3 (5x)	3/24/2024	EDM 3	at	OTT 5	3A
Points	3 (9x)	3/24/2024	EDM 3	at	OTT 5	3A
Shots on goal	8 (2x)	3/16/2024	EDM 2	VS	COL 3	1A
Penalty minutes	4 (5x)	4/5/2024	EDM 6	VS	COL 2	2A
Hat tricks	0	-		-		-
Multi-Point Gam	es 44	4/15/2024	EDM 9	at	SJS 2	1G. 1A

STREAKS **MOST RECENTLY**

LONGEST PERSONAL


STREAKS		START	TO	END	DETAILS
Goals	2 (5x)	1/13/2024	To	1/16/2014	2G, 1A
Assists	7	3/10/2024	To	3/24/2024	12A
Points	13	11/15/2023	To	12/14/2023	5G, 15A

CAREER HIGHS (ONE SEASON)

CATEGORY	CAREER HIGH	SEASON
Games played	82	2022-23
Goals	18	2023-24
Assists	64	2023-24
Points	82	2023-24
Penalty minutes	32	2023-24
Plus-minus	+34	2023-24
Power play goals	8	2023-24
Power play points	35	2022-23
Shorthanded goals	-	
Shorthanded points	1 (2x)	21-22, 22-23
Game-winning goals	7	2023-24
Overtime goals	2	2023-24
Shots on net	220	2023-24
Hits	95	2022-23
Blocked shots	112	2021-22
Takeaways	66	2022-23
Faceoffs	-	
Faceoff wins	-	

EVAN BOUCHARD STATISTICS

CAREER S	STATISTICS		REGU	JLAR SE	ASON				PLA	YOFFS	6			
SEASON	TEAM	LEAGUE	GP	G	Α	PTS	PIM	+/-	GP	G	Α	PTS	PIM	+/-
2015-19	London	OHL	223	54	147	201	142	96	39	8	27	35	20	6
2018-19	EDMONTON	NHL	7	1	0	1	2	-5	-	-	-	-	-	-
2018-19	Bakersfield	AHL	-	-	-	-	-	-	8	3	5	8	6	3
2018-19	EDMONTON	NHL	7	1	0	0	1	-2	-	-	-	-	-	-
2019-20	Bakersfield	AHL	54	7	29	36	42	-10	-	-	-	-	-	-
2020-21	EDMONTON	NHL	14	2	3	5	2	0	-	-	-	-	-	-
2021-22	EDMONTON	NHL	81	12	31	43	28	10	16	3	6	9	4	-4
2022-23	EDMONTON	NHL	82	8	32	40	28	6	12	4	13	17	4	-4
2023-24	EDMONTON	NHL	81	18	64	82	32	34	25	6	26	32	22	14
	NHL TOTALS		265	41	130	171	92	43	53	13	45	58	30	6
	AHL TOTALS		54	7	29	36	42	-10	8	3	5	8	6	3



POSITION: F SHOOTS: R HEIGHT: 6'0" WEIGHT: 180 lbs

DOB: January 14, 1994 BIRTHPLACE: Toronto, ON

BECAME AN OILER: Signed as free agent on July 1, 2023

CONTRACT STATUS: Signed through 2024-25

NHL INFO: Toronto's 6th round selection, 156th overall, in 2012 NHL Draft

PLAYER BIOGRAPHY

2023-24 HIGHLIGHTS

His 8th NHL season and 1st with Edmonton... Skated in 71 games totaling 4 goals and 8 assists for 12 points along with 32 hits, 24 blocked shots and 46 takeaways... Averaged 12:48 TOI per game while also seeing 124:53 in shorthanded TOI... Made his Oilers debut Oct. 11 at VAN... Recorded his 1st point Nov. 26 vs. ANA (1A)... Played his 500th game Mar. 5 at BOS... Scored his 1st goal as an Oiler Mar. 13 vs. WSH (1)... Added his 1st multi-point game Mar. 21 vs. BUF (1G, 1A)... Netted his 3rd goal of the year Mar. 26 at WPG (1G)... Tallied his 10th point Apr. 1 at STL (1A)... Popped his 4th goal Apr. 6 at CGY (1G)... Logged a season-high 19:02 TOI Apr. 18 at COL. **PLAYOFFS:** Dressed in 19 games recording 2 goals and 4 assists... Averaged 11:55 TOI per game and added 34:27 on the penalty kill... Scored his 1st postseason goal as an Oiler in Game 2 of Western Conference Final at DAL... Added his 2nd of the playoffs while shorthanded in Game 5 of SCF vs. FLA... 3rd player in NHL history with back-to-back SCF games with a shorthanded point.

CAREER HIGHLIGHTS

2022-23: Traded by Ottawa to Washington on July 13, 2022 in exchange for a 2024 second-round draft selection... Made his Capitals debut on Oct. 12 vs. BOS... Played 3 more games before suffering a season-ending injury.

2021-22: Skated in 64 games during his 3rd year with Ottawa and 6th full NHL season... Finished the year with 10 goals and 29 assists for 39 points and 10 minutes in penalties... Ranked T-7th in goals, 3rd in assists and 5th in points among forwards... Led forwards for a 3rd year in a row with 20:03 TOI and 168:29 total shorthanded TOI... Added 14 hits, 37 blocked shots and a team-leading 51 takeaways... Recorded his 100th career assist on Oct. 17 vs Dal (3A) – his 3rd career 3-assist game... Notched points in 3-straight games from Nov. 6 to Nov. 24 (2G, 1A)... Played his 400th NHL game on Dec. 7 vs. NYI (1A)... Tallied his 4th career 3-assist game Dec. 14 at FLA... Registered his 200th point on Feb. 13 at WSH (1G, 1A)... Recorded points in 4 straight games Mar. 8 to Mar 14 (2G, 2A).

2020-21: His 5th campaign as a pro and second with Ottawa... Appeared in all 56 games for the Sens during the NHL reduced-schedule season... Registered a career-best 21 goals and 14 assists for 35 points and 12 penalty minutes... Ranked 1st in goals among forwards as well as shorthanded goals (5), 6th in assists and T-2nd in points... Led all forwards for a 2nd consecutive season in TOI per game (18:15) and total shorthanded time 163:40... Had a 3-game assist streak from Jan. 16 to Jan. 21 (3A)... Scored the game-winner Feb. 4 at MTL (1G)... Notched his 1st multi-point game of the year on Feb 15 at TOR (1G, 1A)... Set a Senators record with goals in 8-straight games from Mar. 25 to Apr. 12 (8G, 1A)... Potted his 1st of a career-high 5 shorthanded goals on Mar. 25 at TOR (1G)... Added a multi-goal game at CGY on Apr. 19 (2G) – including his 3rd shorthanded marker... Had another 3-game goal run from May 3 to May 8 (3G, 3A) and tallied his 5th career game with 3 or more points at WPG (1G, 2A) on May 8... Wrapped the season with his 5th shorthanded goal vs. TOR on May 12.

2019-20: Traded to Ottawa prior to his 4th NHL season on July 1, 2019... Skated in all 71 Senators regular season games before league stoppage due to pandemic... Scored 16 goals and added 27 assists for a career-best 43 points... Ranked 4th in goals, 1st in assists and 2nd in points among Ottawa forwards while logging team-highs in average TOI per game (20:07) and 185:07 in total shorthanded TOI... Made his Ottawa debut at TOR on Oct. 2 (1A) and also tallied his 100th career point... Enjoyed a 6-game point streak from Oct. 21 through Nov. 4 (2G, 5A) which included his 1st goal for the Sens on Oct. 27 vs. SJS (1G, 1A) – also his 20th career multi-point effort... Notched his 2nd multi-assist game on Nov. 13 at NJD (2A)... Started a 3-game multi-point streak on Jan 14 vs CHI (1G, 1A)... Played his 300th NHL game on Jan. 16 vs. VGK (1G, 1A)... Scored his 1st game-winner as a Senator on Jan. 18 vs. CGY (1G, 1A)... Had his 1st 2-goal outing on Feb. 24 at CBJ.

CONNOR BROWN 28

SHOOTOUTS/PENALTY SHOTS

	2023	3-24	CAREER			
	G	Α	%	G	Α	%
Shootouts	0	0	-	0	1	0.0
Penalty Shots	0	0	-	0	1	0.0

OILER FIRSTS

FIRSTS	DATE	GAME			
First GP:	10/11/2023	EDM 1	at	VAN 8	3
First Assist:	11/26/2023	EDM 8	VS	ANA 2	2 1A
First Goal:	3/10/2024	EDM 7	VS	WSH 2	2 1G

First Goal details: vs. Darcy Kuemper at 11:00 of period 3

NHL FIRSTS

Hat tricks

FIRSTS	DATE	GAME					
First GP:	3/17/2016	TOR	1	VS	FLA	4	15:40 TOI
First Assist:	3/21/2016	TOR	5	VS	CGY	2	1A
First Goal:	3/24/2016	TOR	6	VS	ANA	5	1G, 1A
First Goal details:	vs. Frederic	k Ande	erse	en at	15:37	of p	period 3

MOSTS MOST RECENTLY TEAM GF CATEGORIES MOST DATE OPP GA DETAILS 2 (4x) 4/19/2021 OTT 4 at CGY 1 Goals 3 (4x) 12/14/2021 OTT 8 at FLA 2 **Assists**

4 11/16/2016 TOR 6 vs FLA 1 Points 2G, 2A Shots on goal 6 (3x) 3/5/2022 OTT 5 at ARI 8 Penalty minutes 4 (2x) 1/27/2020 OTT 3 at NJD 4 1A

Multi-point games 38 3/18/2022 OTT 3 vs PHI 1 2A **STREAKS MOST RECENTLY**

LONGEST PERSONAL

STREAKS START TO END **DETAILS** Goals 8 3/25/2021 to 4/12/2021 8G 4 (2X) **Assists** 1/14/2020 to 1/27/2020 3G, 4A Points 9 3/25/2021 to 4/14/2021 8G, 1A

CAREER HIGHS (ONE SEASON)

CATEGORY	CAREER HIGH	SEASON
Games played	82 (3x)	16-17, 17-18, 18-19,
Goals	21	2020-21
Assists	29	2021-22
Points	43	2019-20
Penalty minutes	24	2019-20
Plus-minus	11	2018-19
Power play goals	3	2019-20
Power play points	9	2021-22
Shorthanded goals	5	2020-21
Shorthanded points	5	2020-21
Game-winning goals	4	2016-17
Overtime goals	-	
Shots on net	173	2019-20
Hits	50	2016-17
Blocked shots	46	2016-17
Takeaways	56	2020-21
Faceoffs	152	2017-18
Faceoff wins	59	2017-18

CONNOR BROWN STATISTICS

PTS 18 13	PIM 8 8	+/- 1 -8
		1 _0
13	8	_Q
		-0
-	-	-
1	0	Ε
3	0	Ε
1	2	2
-	-	-
-	-	-
-	-	-
-	-	-
6	6	4
11 6	8 8	6 4
	1 - - - - 6 11	3 0 1 2 6 6 11 8

3A





TRAVIS DERMOTT

POSITION: D SHOOTS: L HEIGHT: 6'0" WEIGHT: 202 lbs
DOB: December 22, 1996 BIRTHPLACE: Newmarket, ON

BECAME AN OILER: Signed as free agent on October 8, 2024

CONTRACT STATUS: Signed through 2024-25

NHL INFO: Toronto's 2nd round selection, 34th overall, in the 2015 NHL Draft

PLAYER BIOGRAPHY

2023-24 HIGHLIGHTS

His 7th NHL season, 1st with Arizona... Signed with the Coyotes on July 11, 2023... Appeared in 50 games recording 2 goals and 5 assists along with 26 penalty minutes... Chipped in with 50 hits, 64 blocked shots, 6 takeaways... Averaged 17:17 TOI per game (3rd highest TOI average of his career) with a season-high 23:02 in his Arizona debut Oct. 13 at NJD... Skated in his 300th game Dec. 29 at ANA... Scored his 1st as a Coyote Jan. 18 at VAN (1G).

CAREER HIGHLIGHTS

2022-23: His 6th NHL season... Injured during training camp and remained out of the line-up until December... Skated in 11 games recording his lone goal on the season Jan. 10 at PIT (1G)... Placed on injured reserve for the remainder of the season in late January.

2021-22: Began his 5th NHL season with Toronto... Tallied 1 goal and 4 assists over 43 games along with 14 penalty minutes... Traded to Vancouver on March 20, 2022... Played 18 games for the Canucks (1-1-2)... Made his Vancouver debut Mar. 23 at COL... Recorded his 1st Canuck goal Apr. 19 vs. OTT (1G) and added his 1st assist the next game Apr. 21 at MIN (1A)... Logged a season-high 22:09 TOI at ARI on Apr. 7.

2020-21: His 4th NHL season and 4th with Toronto... Skated in 51 games accumulating 2 goals and 4 assists with 19 penalty minutes... Added 44 hits, 35 blocked shots and logged an average of 13:13 TOI per game... Played his 200th game Apr. 24 at WPG. **PLAYOFFS:** Dressed in 3 games in Toronto's 1st round match up versus Montreal... Averaged 16:15 TOI per game.

2019-20: Dressed in 56 games for Toronto in his 3rd NHL season matching his career-high 4 goals while adding 7 assists for 11 points... Ranked 4th among Toronto defenders with 76 hits, 23 takeaways (2nd) and 58 blocked shots (6th)... Potted his 1st career game-winner Nov. 27 at DET (1G)... Averaged a career-high 17:19 TOI per game with a season-high 25:21 at LAK on Mar. 5 – added another 64:35 in shorthanded TOI... Had a multi-assist outing Feb. 29 vs. VAN (2A). PLAYOFFS: Dressed in 5 postseason games versus Columbus collecting 1 assist while averaging a career-high 18:45 TOI... Ranked 2nd among defenders with 7 hits while adding 6 blocked shots.

2018-19: Played in a career-high 64 games during his 2nd NHL season with Toronto... Scored 4 goals and added a career-best 13 assists along with 22 penalty minutes and a plus minus of -5... His 17 points ranked 4th among Maple Leaf defenders... Also ranked 2nd in hits (100), 5th in blocked shots (57) and 3rd in takeaways (26)... Saw an average of 17:18 TOI per game with a season-high 23:06 on Nov. 24 vs. PHI... Also logged 67:23 shorthanded TOI - 4th among defenders... Tallied a multi-point game Feb. 2 (1G, 1A)... Skated in his 100th game on Apr. 2 vs. CAR. **PLAYOFFS:** Collected 3 points over 7 playoff games (1G, 2A) while averaging 15:27 TOI per game... Added 12 hits, 4 blocked shots and 2 takeaways.

2017-18: His 1st NHL season... Began the year with Toronto Marlies (AHL) and played 28 games (2-16-18) before being recalled by the Leafs... Made his NHL debut Jan. 6 vs. VAN and tallied his 1st point (1A) along with 16:37 of ice time... Tallied his 1st goal and multi-point game Jan. 31 vs. NYI... Saw action in 37 games (1-12-13) with 8 penalty minutes and a career-best +16... Added 48 hits, 36 blocked shots and 9 takeaways. PLAYOFFS: Made his postseason debut Apr. 12 at BOS... Scored his 1st goal Apr. 25 in R1, G7 at BOS (1G)... Averaged 13:32 TOI per game... Added 11 hits and 4 blocked shots.

TRAVIS DERMOTT 24

SHOOTOUTS/PENALTY SHOTS

	2023	CAR	CAREER				
	G	Α	%	G	Α	%	
Shootouts	0	0	-	0	1	0.0	
Penalty Shots	0	0	-	0	0	-	

NHL FIRSTS

FIRSTS	DATE	GAME					
First GP:	1/6/2018	TOR	3	VS	VAN	2	1A
First Assist:	1/6/2018	TOR	3	VS	VAN	2	1A
First Goal:	1/31/2018	TOR	5	VS.	NYI	0	1G, 1A
First Goal details:	Vs. Thomas	Greiss	at	18:5	9 of pe	eriod 2	2

MOSTS MOST RECENTLY

CATEGORIES	MOST	DATE	TEAM	GF		0PP	GA	DETAILS
Goals	1	1/18/2014	ARI	1	at	VAN	2	1G
Assists	2 (2x)	2/29/2020	TOR	4	٧S	VAN	2	2A
Points	2 (4x)	2/29/2020	TOR	4	٧S	VAN	2	2A
Shots on goal	5 (2x)	12/6/2018	TOR	4	٧S	DET	5	
Penalty minutes	10	12/21/2019	TOR	4	at	DET	1	
Hat tricks	-							
Multi-point game	es 4	2/29/2020	TOR	4	VS	VAN	2	2A

STREAKS **MOST RECENTLY**

LONGEST PERSONAL


STREAKS		START	TO	END	DETAILS
Goals	-				
Assists	2 (5x)	1/3/2019	to	1/5/2019	2A
Points	2 (10x)	2/10/2024	to	2/12/2024	1G. 1A

CAREER HIGHS (ONE SEASON)

OAKEEK HIGHS (OHE S	LASON	
CATEGORY	CAREER HIGH	SEASON
Games played	64	2018-19
Goals	4 (2x)	18-19, 19-20
Assists	13	2018-19
Points	17	2018-19
Penalty minutes	37	2019-20
Plus-minus	16	2017-18
Power play goals	-	
Power play points	-	
Shorthanded goals	-	
Shorthanded points	-	
Game-winning goals	1 (2x)	19-20, 21-22
Overtime goals	-	
Shots on net	98	2018-19
Hits	100	2018-19
Blocked shots	64	2023-24
Takeaways	26	2018-19
Faceoffs	-	
Faceoff wins	-	

TRAVIS DERMOTT STATISTICS

CAREER S	TATISTICS		REGU	JLAR SE	ASON				PLAY	'OFFS				
SEASON	TEAM	LEAGUE	GP	G	Α	PTS	PIM	+/-	GP	G	Α	PTS	PIM	+/-
2015-16	Toronto	AHL	0	0	0	0	0	-	1	0	0	0	0	-1
2016-17	Toronto	AHL	59	5	19	24	60	9	11	1	4	5	2	3
2017-18	Toronto	AHL	28	2	16	18	34	15	14	1	3	4	18	3
2017-18	TORONTO	NHL	37	1	12	13	8	16	7	1	0	1	2	-2
2018-19	TORONTO	NHL	64	4	13	17	22	-5	7	1	2	3	2	-
2019-20	TORONTO	NHL	56	4	7	11	37	14	5	0	1	1	4	-2
2020-21	TORONTO	NHL	51	2	4	6	19	-1	3	0	0	0	0	-1
2021-22	TORONTO	NHL	43	1	4	5	14	4	-	-	-	-	-	-
2021-22	VANCOUVER	NHL	17	1	1	2	0	5	-	-	-	-	-	-
2022-23	VANCOUVER	NHL	11	1	0	1	2	-4	-	-	-	-	-	-
2022-23	Abbotsford	AHL	1	0	0	0	0	2	-	-	-	-	-	-
2023-24	ARIZONA	NHL	50	2	5	7	26	-14	-	-	-	-	-	-
	NHL TOTALS		329	16	46	62	128	15	22	2	3	5	8	-5
	AHL TOTALS		88	7	35	42	94	26	26	2	7	9	20	5





LEON DRAISAITL

POSITION: F SHOOTS: L HEIGHT: 6'2" WEIGHT: 208 lbs

DOB: October 27, 1995 BIRTHPLACE: Cologne, GER

BECAME AN OILER: Edmonton's 1st round selection, 3rd overall, in the 2014 NHL Draft CONTRACT STATUS: Signed through 2032-33

PLAYER BIOGRAPHY

2023-24 HIGHLIGHTS

His 10th NHL season... Skated in 81 games recording 41 goals and 65 assists for 106 points... Ranked 2nd among Oilers forwards in goals, assists and points... Led team in power-play goals (21) which ranked 2nd in the NHL... His 5th 100-point season and 5th 40goal campaign... Scored the 1st goal of season Oct. 11 at VAN, his 126th PPG, tying him for 1st all-time among Oilers (Ryan Smyth)... Potted a pair of PPG's at NSH 10/17 setting new Oilers record as well as his 23rd 4-point game... Tallied 4+ points for a 24th time Nov. 13 vs. NYI moving into 6th among all-time Oilers in 4-point games... Scored his 130th powerplay goal Nov. 24 at WSH (2G, 1A)... Netted his 10th goal and 1st game-winner (55th of career) Nov. 30 at WPG (1G)... Scored goals in 4-straight Dec. 28 through Jan. 2 (4G, 3A)... Recorded his 8th consecutive 20-goal season Jan. 13 at MTL (1G, 1A)... Had 4+ points for the 25th time in his career Jan. 18 vs. SEA (1G, 3A)... Reached the 800-point plateau Jan. 27 vs. NSH (1G, 2A)... Moved to 3rd all-time in franchise history with his 284th power-play point Feb. 23 vs. MIN (1G, 1A)... Buried his 60th career game-winner Mar. 5 at BOS (2G)... Played his 700th game Mar. 9 at BUF - notched his 50th assist - his 6th consecutive season with 50 + assists... Popped his 61st game-winner Mar. 19 vs. MTL (1G) - tied for 3rd with Gretzky among all-time Oilers - also started a 5-game goal streak through Mar. 26 at WPG... Enjoyed his 6th 3-assist outing of the season and 30th of his career on Mar. 28 vs. LAK (3A)... Became the 5th Oiler ever to collect 500 assists Apr. 5 vs. COL (2A) - Also became 1 of 5 Oilers ever to reach 100 points 5 times... Scored his 145th powerplay goal Apr. 6 at CGY (1G) - 3rd Oiler ever (Gretzky, Kurri) to record 40+ goals in 5 different seasons. PLAYOFFS: Played all 25 playoff games recording 10 goals and 21 assists... Ranked 3rd in points among all NHL players, T-3rd in goals and assists... Started postseason with 13-game point streak with 9 of those game multi-point outings... Versus LAK (5 GP, 5-5-10, 20:16, +2)... Potted the game-winner in Games 1 and 3... Became the fastest player in NHL history to score 20 road goals (26 GP), 4th fastest to 80 playoff points (51 GP), 4th fastest to 50 assists... Versus VAN (7 GP, 3-11-14, 21:44, E)... 7th career 4-point game in Game 2 (1G, 3A)... 100th playoff point in Game 6 (3rd fastest ever - 60 GP)... Versus DAL (6 GP, 2-2-4, 21:58, E)... 40th playoff goal in Game 1 (7th player ever to 40 goals in 62 games or fewer)... 10th goal of playoffs in Game 4 (5th active player with 10 goals in consecutive playoff years)... Versus FLA (7 GP, 0-3-3, 21:22, -2).

CAREER HIGHLIGHTS

2022-23: Played 80 games in his 9th NHL season... Posted career-highs in points (128) and assists (76) as well as multi-point games (37) while also collecting his 3rd career 50- goal season (52)... Ranked 2nd among all NHL'ers in points, 4th in goals and 3rd in assists... Set an Oilers-high and led league with 32 power play goals... 62 of his points came on the powerplay which ranked 2nd in the NHL... Matched his career-high with 11 game-winners... Ranked 1st among Oilers in faceoffs (1,470) and wins (807), as well as T-2nd in blocked shots among forwards (40) and 2nd in takeaways (77) with a career-high 66 hits... Scored team's 1st goal of the season Oct. 12 vs. VAN (1G, 2A)... Passed Mark Messier into 6th all-time among Oilers with his 44th game-winner Oct. 20 vs. CAR (1G, 1A)... Tallied his 200th power-play point (assist) vs. PIT on Oct. 24 (1G, 2A)... Scored the game-winner Oct. 27 on his birthday at CHI (1G, 2A)... Collected 5 points including his 20th game with 3 or more assists on Nov. 1 vs. NSH (1G, 4A)... Enjoyed an 11-game point streak from Oct. 24 through Nov. 12 (7G, 13A) including a 5-game scoring run (3rd of his career) from Nov. 1 to Nov. 8 (5G, 5A)... Passed Ryan Smyth into 5th spot with his 46th game-winner Nov. 8 at TBL (1G)... Scored his 100th career powerplay goal on Nov. 21 at NJD (1G)... Potted 3-consecutive game-winners Nov. 26 at NYR (1G), Nov. 28 vs. FLA (1G) and Nov. 30 at CHI (2G, 3A)... Tallied his 20th game with 4+ points Dec. 3 vs. MTL (1G, 3A)... Potted his 50th game winner Dec. 7 vs. ARI (1G, 1A)... Notched 5 points for the 2nd time on the season Dec. 13 at NSH (2G, 3A)... Season-high 28:43 TOI on Dec. 15 vs. STL (1A)Passed Paul Coffey into 6th all-time among Oilers with his 670th point on 12/17 vs. ANA (2A)... Collected his 400th assist on Jan. 5 vs. NYI (1G, 1A)... Played his 600th game on Jan. 13 game at SJS (1G, 2A)... Notched his 50th multi-goal game Jan. 14 at VGK (2G)... Attended his 4th NHL All-Star Game on Feb. 4th...

LEON DRAISAITL 29

SHOOTOUTS/PENALTY SHOTS

CAREER 2023-24 % % G G Α Α **SHOOTOUTS** 50.0 2 10 30 33.3 1 100.0 PENALTY SHOTS 0 0 1 1

NHL & OILER FIRSTS

GAME FIRSTS DATE

First GP: 10/9/2014 EDM 2 vs. CGY 5 14:47 TOI 7 First Assist: 10/15/2014 EDM 4 at ARI 1A. GM4 First Goal: 10/24/2014 EDM 6 vs. CAR 3 1G, GM8 First Goal details: vs. Anton Khudobin @ 12:55 of period 3

MOSTS MOST RE

CATEGORIES MOST DATE **TEAM GF OPP GA DETAILS** Goals 3/2/2020 EDM 8 at NAS 3 4 4G, 1A **Assists** 1/31/2021 EDM 8 vs OTT 5 6A 1/31/2021 vs OTT 5 6A **Points** EDM 8 6 1/25/2022 1G, OT EDM 3 at VAN 2 Shots on goal 11 12/31/23 EDM 7 1G, 2A Penalty minutes 12 at ANA 2 Career Hat tricks 8 4/1/2023 EDM 6 vs ANA 0 3G Multi-Point Games 239 4/15/2024 EDM 9 vs SJS 2 2A

ALL TIME OILER RANKINGS

719 Games 9th 347 Goals 5th 503 **Assists** 5th **Points** 850 6th Game Winning Goals 61 4th Overtime Goals 13 2nd Powerplay Goals 146 1st Powerplay Points 296 3rd Multi-Goal Games 57 5th **Multi-Point Games** 239 6th

STREAKS MOST RECENTLY

LONGEST PERSONAL


STREAKS START TO **END DETAILS** 7 2/12/2023 T0 2/25/2023 7G, 3A Goals **Assists** 8 (2x) 3/16/2023 TO 3/30/2023 3G, 14A **Points** 14 2/13/2019 TO 3/11/2019 9G, 13A

CAREER HIGHS (ONE SEASON)

CATEGORY	CAREER HIGH	SEASON
Games played	82	16-17, 18-19
Goals	55	2021-22
Assists	76	2022-23
Points	128	2022-23
Penalty minutes	76	2023-24
Plus-minus	29	2020-21
Multi-point games	37	2022-23
Power play goals	32	2022-23
Power play points	62	2022-23
Shorthanded goals	3 (2x)	17-18, 18-19
Shorthanded points	4	2017-18
Game-winning goals	11 (2x)	21-22, 22-23
Overtime goals	3 (2x)	16-17, 18-19
Shots on net	278	2018-19
Hits	66	2022-23
Blocked shots	40	2022-23
Takeaways	82	2023-24
Faceoffs	1,661	2021-22
Faceoff wins	887	2021-22

LEON DRAISAITL STATISTICS

CAREER S	TATISTICS		REG	ULAR SE	ASON				PLA'	YOFFS	,			
SEASON	TEAM	LEAGUE	GP	G	Α	PTS	PIM	+/-	GP	G	Α	PTS	PIM	+/-
2012-15	Pr. Albert/Kel.	WHL	160	78	138	216	71	43	28	11	26	37	16	15
2014-15	EDMONTON	NHL	37	2	7	9	4	-17	-	-	-	-	-	-
2015-16	EDMONTON	NHL	72	19	32	51	20	-2	-	-	-	-	-	-
2015-16	Bakersfield	AHL	6	1	1	2	4	-5	-	-	-	-	-	-
2016-17	EDMONTON	NHL	82	29	48	77	20	7	13	6	10	16	19	8
2017-18	EDMONTON	NHL	78	25	45	70	30	-7	-	-	-	-	-	-
2018-19	EDMONTON	NHL	82	50	55	105	52	2	-	-	-	-	-	-
2019-20	EDMONTON	NHL	71	43	67	110	18	-7	4	3	3	6	0	1
2020-21	EDMONTON	NHL	56	31	53	84	22	29	4	2	3	5	2	-2
2021-22	EDMONTON	NHL	80	55	55	110	40	22	16	7	25	32	6	4
2022-23	EDMONTON	NHL	80	52	76	128	24	7	12	13	5	18	10	-1
2023-24	EDMONTON	NHL	81	41	65	106	76	26	25	10	21	31	14	-
	NHL TOTALS		719	347	503	850	306	55	74	41	67	108	51	10



MATTIAS EKHOLM

POSITION: D SHOOTS: L HEIGHT: 6'4" WEIGHT: 215 lbs

DOB: May 24, 1990 BIRTHPLACE: Borlange, Sweden

BECAME AN OILER: Acquired from Nashville on Feb. 28, 2023 in exchange for Tyson Barrie and Reid Schaefer and picks

CONTRACT STATUS: Signed through 2025-26

NHL INFO: Nashville's 4th round selection, 102nd overall, in the 2009 NHL Draft

PLAYER BIOGRAPHY

2023-24 HIGHLIGHTS

His 2nd season with Edmonton, 1st full campaign as an Oiler and 11th in the NHL... Played 79 games setting a career-high in goals (11) along with his 2nd highest assist total (34) for career-best point total (45)... Led entire team in plus/minus (+44 - career high), ranked 3rd among Oilers d-men in goals, 2nd in assist and points... Ranked 2nd in hits (136 - career-high) and takeaways (40), 3rd in TOI per game (21:03), 5th in blocked shots (93)... Also set career-high in shots (177) and tied his career-best in game-winning goals (3)... Played his 750th NHL game Nov. 6 at VAN (1G) - his 1st power play goal as an Oiler, 10th of his career and 1st PPG since 2018-19... Tallied points in 3-consecutive games Nov. 4 to Nov 9 (1G, 2A)... Potted his 1st shorthanded goal as an Oiler, 4th of his career and 1st since 2015 on Nov. 22 at CAR (1G)... Scored his 2nd PPG on Nov. 26 vs. ANA (1G)... Tallied his 1st game-winner as an Oiler on Dec. 6 vs. CAR (1G)... Had his 1st multi-point outing of the year Dec. 21 at NJD (2A)... Notched his 300th career point Jan. 16 vs. TOR (1A)... Picked up his 20th point of the season Feb. 17 at DAL (1A) - his 9th consecutive season with 20+ points... Played his 800th game Mar. 7 at CBJ... Had a goal and an assist Mar. 10 at PIT for his 50th career multi-point game... Recorded 3 points in a game for the 4th time in his career along with his 3rd career multi-goal game Mar. 21 vs. BUF (2G, 1A)... Equaled his 2nd best point output (35) Mar. 26 at WPG (1A) - also his 2nd best assist mark to date (28)... Was +5 for the second time in his career Mar. 30 vs ANA (1G, 2A)... Tied his personal best in goals with his 10th of the season Apr. 5 vs. COL (1G, 1A)... Scored his career-best 11th goal and tied his all-time high in points (44) Apr. 10 vs. VGK (1G) - also his 3rd game-winner of the season... Set a new career-high in points (45) with an assist Apr. 17 at ARI - his 250th career helper. PLAYOFFS: Skated in all 25 postseason games tallying 5 goals and 5 assists for 10 points.... Set career-highs in games played and goals... Averaged 21:57 TOI per game and led d-men with 68:49 total shorthanded TOI... Ranked 2nd in blocked shots (47) and takeaways (11)... Became 2nd d-man in Oilers history to score a goal in 3-consecutive games (R2 versus VAN).

CAREER HIGHLIGHTS

2022-23: His 12th year as a pro and 10th full season with Nashville... Played 57 games for the Preds before being traded to Edmonton on Feb. 28 for Tyson Barrie, Reid Schaefer and an exchange of draft picks... While with Nashville: 57 games, 5-13-18, 24 PIM... Had career-high 8 hits at EDM on Nov. 1... Picked-up his 200th assist on Dec. 2 at NYI (1A)... Played his 700th game Jan. 6 at WSH... Made his Edmonton debut Mar. 1 vs. TOR and notched his 1st point as an Oiler (1A)... Scored his 1st Oilers goal at TOR (1G) on Mar. 11... Posted 3 assists for the 3rd time in his career along with his 1st powerplay point with the club at SEA (3A) on Mar. 18... Collected a pair of goals for the 2nd time in his career on Mar. 20 vs. SJS (2G)... Saw a season-high 24:58 TOI at ARI on Mar. 27... Registered his 5th multi-point game of season (3rd with EDM) on Apr. 1 vs. ANA (2A)... Was a career-best +6 on Apr. 8 at SJS (1A) – also Oilers-high on the season... Finished regular season with 3-game point streak from Apr. 8 to Apr. 13 (1G, 2A) including his 10th assist as an Oiler (23rd of season) along with 9 goals (4 with EDM)... Ranked 2nd in TOI per game (20:47), 3rd in total shorthanded TOI (195:43), blocked shots (104) and takeaways (29) and 5th in hits (91). PLAYOFFS: Played all 12 games in his first postseason with Edmonton... Averaged 21:53 TOI per game while recording 1 goal and 6 assists... Made his Oiler debut on Apr. 17 vs. LAK... Had a 4-game point streak including 6 assists (R1 GM3 to R2 GM1)... Scored his 1st goal on May 10 vs. VGK (1G)... Added 30 hits, 10 blocked shots and 7 takeaways.

MATTIAS EKHOLM 14

SHOOTOUTS/ PENALTY SHOTS

	2023	CAREER				
	G	Α	%	G	Α	%
Shootouts	0	0	-	0	1	0.0
Penalty Shots	0	0	-	0	0	-

OILER FIRSTS							
FIRSTS	DATE	GAME					
First GP:	3/1/2023	EDM	5	VS	TOR	2	
First Assist:	3/1/2023	EDM	5	VS	TOR	2	1A
First Goal:	3/11/2013	EDM	5	at	TOR	7	1G
First Goal details:	vs Matt Murray at 3:27 of period 1						

NHL FIRSTS

MILLINGIS							
FIRSTS	DATE	GAME					
First GP:	10/13/2011	NSH	2	VS	PHX	2	11:30 TOI
First Assist:	10/26/2013	NSH	1	VS	STL	6	1A
First Goal:	1/7/2014	NSH	3	VS	SJS	2	1G
First Goal details:	Vs. Antti Niemi at 7:16 of period 2						

MOSTS MOST RECENTLY

CATEGORIES	MOST	DATE	TEAM	GF		OPP	GA	DETAILS
Goals	2 (3x)	3/21/2024	EDM	8	٧S	BUF	3	2G, 1A
Assists	3 (3x)	3/18/2023	EDM	6	at	SEA	4	3A
Points	3 (4x)	3/21/2024	EDM	8	٧S	BUF	3	2G, 1A
Shots on goal	8 (2x)	2/4/2021	NSH	6	at	FLA	5	1A
Penalty minutes	12	12/27/2019	NSH	2	VS	PIT	5	1A
Hat tricks	-							
Multi-point game	es 57	4/5/2024	EDM	6	VS	COL	2	1G, 1A

MOST RECENTLY STREAKS

LONGEST PERSONAL


STREAKS		START	TO	END	DETAILS
Goals	4	11/14/2017	To	11/20/2017	4G, 2A
Assists	5 (3x)	3/24/2024	To	4/1/2024	2G, 6A
Points	5 (3x)	3/24/2024	To	4/1/2024	2G, 6A

CAREER HIGHS (ONE SEASON)

CATEGORY	CAREER HIGH	SEASON
Games played	82 (2x)	15-16, 16-17
Goals	11	2023-24
Assists	36	2018-19
Points	45	2023-24
Penalty minutes	52	2014-15
Plus-minus	+44	2023-24
Power play goals	5	2017-18
Power play points	13	2017-18
Shorthanded goals	1 (4x)	15-16, 17-18, 19-20, 23-24
Shorthanded points	2 (3x)	15-16, 18-19, 19-20
Game-winning goals	3 (3x)	15-16, 18-19, 23-24
Overtime goals	1 (3x)	14-15, 15-16, 18-19
Shots on net	177	2023-24
Hits	136	2023-24
Blocked shots	117	2017-18
Takeaways	51	2019-20
Faceoffs	1	2017-18
Faceoff wins	-	=

MATTIAS EKHOLM STATISTICS

CAREER S	STATISTICS		REGU	JLAR SE	ASON				PLA	OFFS	•			
SEASON	TEAM	LEAGUE	GP	G	Α	PTS	PIM	+/-	GP	G	Α	PTS	PIM	+/-
2011-12	NASHVILLE	NHL	2	0	0	0	0	-1	-	-	-	-	-	-
2012-13	NASHVILLE	NHL	1	0	0	0	0	-1	-	-	-	-	-	-
2013-14	NASHVILLE	NHL	62	1	8	9	10	-8	-	-	-	-	-	-
2014-15	NASHVILLE	NHL	80	7	11	18	52	12	6	1	-	1	2	4
2015-16	NASHVILLE	NHL	82	8	27	35	44	14	14	3	4	7	4	2
2016-17	NASHVILLE	NHL	82	3	20	23	34	4	22	1	10	11	38	6
2017-18	NASHVILLE	NHL	81	10	24	34	46	25	13	1	7	8	12	4
2018-19	NASHVILLE	NHL	80	8	36	44	47	27	6	0	2	2	12	-2
2019-20	NASHVILLE	NHL	68	8	25	33	32	-1	4	0	1	1	0	-2
2020-21	NASHVILLE	NHL	48	6	17	23	14	19	6	0	3	3	6	2
2021-22	NASHVILLE	NHL	76	6	25	31	44	14	4	0	2	2	0	-2
2022-23	NASHVILLE	NHL	57	5	13	18	24	Е	-	-	-	-	-	-
2022-23	EDMONTON	NHL	21	4	10	14	4	28	12	1	6	7	8	Ε
2023-24	EDMONTON	NHL	79	11	34	45	47	44	25	5	5	10	6	9
	NHL TOTALS		819	77	250	327	398	176	112	12	40	52	88	21
	EDMONTON TOTALS	S	100	15	44	59	51	72	37	6	11	17	14	9





DOB: May 23, 2000

BECAME AN OILER: Via trade with San Jose in exchange for Cody Ceci and 3rd round selection in 2025 NHL Draft

BIRTHPLACE: Eau Claire, WI

CONTRACT STATUS: Signed through 2025-26

NHL INFO: Arizona's 3rd round selection, 73rd overall in the 2018 NHL Draft

PLAYER BIOGRAPHY

2023-24 HIGHLIGHTS

His 1st NHL season... Claimed off waivers from NYR by SJS on Sept. 30... Skated in 30 games for San Jose recording 1 goal and 9 assists along with 6 penalty minutes and a plus/minus of -4... Averaged 18:33 TOI per game and logged 33:09 TOI on the penalty kill... Ranked 4th in hits among d-men (94) despite playing only 30 games... Made his NHL debut Oct. 21 at NSH... Recorded his 1st NHL point Oct. 29 at WSH (1A)... Scored his 1st goal Nov. 25 vs. VAN (1G)... Tallied a season-high 8 hits Dec. 1 at NJD... Saw a season-high 24:21 TOI Dec. 31 at COL... Enjoyed 3-game point streak from Jan. 2 to Jan. 6 (3A).

CAREER HIGHLIGHTS

2022-23: Dressed in 69 games for Hartford Wolfpack (AHL) recording 7 goals and 20 assists along with 27 penalty minutes and a plus/minus of +17... Ranked 2nd in goals, assists and points among Hartford d-men... Named the PHPA AHL East's Best Defensive Defenceman... Added another 2 goals and 3 assists over 9 playoff appearances.

2021-22: His 1st full AHL campaign with Tucson... Played 69 games accumulating 4 goals and 7 assists as well as 11 penalty minutes... Traded to New York Rangers on July 13, 2022.

2020-21: Played 5 games for AHL's Tucson Roadrunners following his NCAA season... Made his pro debut Apr. 17 at Henderson... Scored his 1st AHL goal May 8 at Texas... Dressed for 1 playoff game May 18 at San Jose.

2018-21: Played for the US Nation U18 squad... Selected by Arizonia Coyotes in the 3rd round, 73rd overall in the 2018 Draft... Played 3 seasons at the University of Wisconsin... Played 101 games collecting 9 goals and 25 assists as well as 69 penalty minutes... Ranked in top five freshman blue-liners in scoring in the Big Ten in 2018-19... Named team captain as a junior in 2020-21.



SHOOTOUTS/PENALTY SHOTS

	2023-24			CAREER			
	G	Α	%	G	Α	%	
Shootouts	0	0	-	0	0	-	
Penalty Shots	0	0	-	0	0	-	

NHL FIRSTS

FIK515	DATE	GAME					
First GP:	10/21/2023	SJS	1	at	NSH	5	6:35 TOI
First Assist:	10/29/2023	SJS	1	at	WSH	3	1A
First Goal:	11/25/2023	SJS	4	VS	VAN	3	1G
First Goal details:	Vs. Casey De	Smith	n at	9:58	of per	iod	1

MOSTS MOST RECENTLY

CATEGORIES	MOST	DATE	TEAM	GF		0PP	GΑ	DETAILS
Goals	1	11/25/2023	SJS	4	VS	VAN	3	1G
Assists	1	2/24/2024	SJS	2	VS	NSH	4	1A
Points	1	2/24/2024	SJS	2	VS	NSH	4	1A
Shots on goal	4	1/1612024	SJS	1	VS	TOR	4	1A
Penalty minutes	2	2/24/2024	SJS	2	VS	NSH	4	1A
Hat tricks	-							
Multi-point game	s -							


STRFAKS	MOST RECENTLY

LUNGEST PER	SUNAL				
STREAKS		START	TO	END	DETAILS
Goals	-				
Assists	3	1/2/2024	to	1/6/2024	3A
Points	3	1/2/2024	to	1/6/2024	3A

CAREER HIGHS (ONE	SEASON)		
CATEGORY	CAREER HIGH	SEASON	
Games played	30	2023-24	
Goals	1	2023-24	
Assists	9	2023-24	
Points	10	2023-24	
Penalty minutes	6	2023-24	
Plus-minus	-4	2023-24	
Power play goals	-		
Power play points	1	2023-24	
Shorthanded goals	-		
Shorthanded points	-		
Game-winning goals	-		
Overtime goals	-		
Shots on net	31	2023-24	
Hits	94	2023-24	
Blocked shots	46	2023-24	
Takeaways	7	2023-24	
Faceoffs	-		
Faceoff wins	-		

TY EMBERSON STATISTICS

CAREER S	STATISTICS		REGU	JLAR SE	ASON				PLA	YOFFS				
SEASON	TEAM	LEAGUE	GP	G	Α	PTS	PIM	+/-	GP	G	Α	PTS	PIM	+/-
2018-21	Wisconsin	NCAA	101	9	25	34	69	11	-	-	-	-	-	-
2020-21	Tucson	AHL	5	1	0	1	0	-1	1	0	0	0	0	-
2021-22	Tucson	AHL	58	4	7	11	17	-25	-	-	-	-	-	-
2022-23	Hartford	AHL	69	7	20	27	27	17	9	2	3	5	0	9
2023-24	SAN JOSE	NHL	30	1	9	10	6	-4	-	-	-	-	-	-
	NHL TOTALS		30	1	9	10	6	-4	-	-	-	-	-	-
	AHL TOTALS		132	12	27	39	44	-9	10	2	3	5	0	9





DOB: February 6, 1990 BIRTHPLACE: Brantford, ON

 ${\color{red} \textbf{BECAME AN OILER:}}$ Via trade with Tampa Bay on March 6, 2024 in exchange for conditional selection in 2026 Draft

CONTRACT STATUS: Signed through 2025-26

NHL INFO: New Jersey's 3rd round selection, 82nd overall, in the 2008 NHL Draft

PLAYER BIOGRAPHY

2023-24 HIGHLIGHTS

Began his 7th season with Anaheim and skated in 60 games tallying 18 goals and 24 assists for 42 points before being traded to Edmonton on Mar. 6... Ranked 2nd in goals and 3rd in points among Ducks forwards as well as 2nd in shorthanded TOI (162:16) and 1st in faceoffs (911) and wins (482) at time of trade... Made his Oilers debut Mar. 7 at CBJ... Recorded his 1st point Mar. 13 vs. WSH (1A)... Potted his 1st goal as an Oiler vs. Mar. 19 vs MTL (1G)... Scored his 20th goal of the season Mar. 24 at OTT (1G)... Played his 900th game Mar. 26 at WPG... Scored his 1st game-winner as an Oiler Mar. 28 vs. LAK (1G)... Notched his 5th goal as an Oiler Apr. 10 vs. ARI (1G)... Recorded his 12th career 3-point game and 1st as an Oiler Apr. 15 vs. SJS (1G, 2A) – 50 points in a season for 3rd time in his career and equaled career-best 51 points... Played 22 games for Oilers with 6 goals and 3 assists along with 4 penalty minutes and a plus/minus of +6... Averaged 14:50 TOI per game and spent 20:15 on penalty kill. **PLAYOFFS:** Played 17 postseason games collecting 4 goals and 3 assists... Averaged 14:06 TOI per game... Ranked 4th among forwards in hits (52) despite missing 8 games... Ranked 5th in blocked shots (14)... Scored his 1st playoff goal as an Oiler in R1, G1 on Apr. 22 vs. LAK – longest gap between playoff goals in NHL history (4,333 days)... Added a pair of game winners in Games 4 and 6 in the SCF versus Florida.

CAREER HIGHLIGHTS

2018-2024 – ANA: Traded to Anaheim by New Jersey along with Joseph Blandisi and 3rd round pick in the 2018 Draft for Sami Vatanen on Nov. 30, 2017... Played 435 games over parts of 7 seasons and 5 full campaigns tallying 135 goals and 129 assists for 264 points... Averaged 17:09 TOI... Made his Ducks debut Dec. 1 at CBJ (1A)... Played his 500th game Mar. 12 vs. STL... Played 57 games in his 1st season as a Duck (20-16-36) and was a career-best +11... Played all 82 games for a 2nd time in 2018-19 and scored a career-best 8 powerplay goals... Best season as a Duck came in 2019-20 leading team in scoring with 26 goals and 17 assists for 43 points... Had 3 seasons with at least 20+ goals, 3 seasons with 20+ assists and 4 seasons with 40+ points... Notched his 200th assist Apr. 18/21 vs. VGK... Scored his 200th goal Oct. 28/21 vs. BUF... Recorded his 1st hat trick against his old club (NJD) on Dec. 17/2023.

2010-2018 - NJD: Selected by the Devils in the 3rd round of the 2008 NHL Draft (82nd overall)... Played 455 games (30th in franchise history) recording 122 goals and 135 assists for 257 points... Played his 1st and only NHL game of the 2010-11 season vs. BOS seeing 13:21 TOI... Scored his 1st NHL goal during the 2011-12 campaign Nov. 3 vs. PHI... Finished his 1st full season playing in 74 games and recording a career-best 35 assists and 51 points (16-35-51) along with a team-leading 4 shorthanded goals... Made his postseason debut playing in 23 games (5-8-13).... Scored the double-overtime winner sending the Devils to the 2012 Conference Semifinals and eliminated the New York Rangers in OT in Conference Finals becoming first rookie to score two series-clinching overtime goals in the same playoffs... Also scored the game-winner against LAK in Game 4 of Finals... Nominated for Calder Trophy (top rookie)... Skated in all 82 games for the 1st time in 2016-17... Played at least 75 games per season for the Devils from 2013 through 2017... Scored a career-high 30 goals in 2015-16... Had at least 20 assists in 3 straight seasons from 2014 through 2017... Scored his 100th goal Oct. 29/16 vs. TBL.

ADAM HENRIQUE 19

SHOOTOUTS/PENALTY SHOTS

	2023-24			CAREER				
	G	Α	%	G	Α	%		
Shootouts	0	0	-	0	2	0.0		
Penalty Shots	0	0	-	4	23	17.4		

OILER FIRSTS

FIRSTS	DATE	GAME
E:	0/5/004/	

3/7/2014 EDM 2 at CBJ 3 First GP: 3/13/2024 EDM 7 vs WSH 2 First Assist: 1A First Goal: 3/19/2024 EDM 3 vs MTL 2 OT, 1G First Goal details: vs Sam Montembeault at 14:55 of period 2

NHL FIRSTS

4/10/2011 NJD 3 vs BOS 2 13:21 TOI First GP: First Assist: 10/27/2011 NJD 3 at PHX 5 1A 11/3/2011 NJD 4 at PHI 3 First Goal: 1G First Goal details: vs. Sergei Bobrovsky at 11:57 of period 2

MOSTS **MOST RECENTLY**

CATEGORIES	MOST	DATE	TEAM	GF		OPP G	A DETAILS
Goals	3	12/17/2023	ANA	5	at	NJD 1	3G
Assists	2 (34x)	4/15/2024	EDM	9	VS	SJS 2	1G, 2A
Points	4	2/23/2020	ANA	6	VS	VGK 5	2G, 2A
Shots on goal	9	1/5/2020	ANA	5	VS	NSH 4	2G, 1A
Penalty minute		4/11/2015					
Career Hat tric	ks 1	12/17/2023	ANA	5	at	NJD 1	3G
Multi-Point Gar	nes 111	4/15/2024	EDM	9	VS	SJS 2	1G, 2A

STREAKS MOST RECENTLY

LONGEST PERSONAL


STREAKS START TO END **DETAILS** Goals 2/27/2014 3/8/2014 9G, 2A 6 to 12/5/2018 **Assists** 5 11/27/2018 5A to Points 7 (3x) 1/20/2024 to 2/9/2024 4G, 7A

CAREER HIGHS (ONE SEASON)

CATEGORY	CAREER HIGH	SEASON
Games played	82 (3x)	'16-'17, '18-'19, 23-24
Goals	30	2015-16
Assists	35	2011-12
Points	51 (x2)	11-12, 23-24
Penalty minutes	38	2016-17
Plus-minus	+11	2017-18
Power play goals	8	2018-19
Power play points	16	2014-15
Shorthanded goals	4	2011-12
Shorthanded points	7	2011-12
Game-winning goals	8 (2x)	'15-'16, '17-'18
Overtime goals	2 (2x)	'15-'16, '20-'21
Shots on net	169	2019-20
Hits	88	2016-17
Blocked shots	71	2018-19
Takeaways	50	2013-14
Faceoffs	1,381	2015-16
Faceoff wins	617	2015-16

ADAM HENRIQUE STATISTICS

CAREER S	TATISTICS		REG	ULAR SE	ASON				PLA	OFFS				
SEASON	TEAM	LEAGUE	GP	G	Α	PTS	PIM	+/-	GP	G	Α	PTS	PIM	+/-
2010-11	NEW JERSEY	NHL	1	0	0	0	0	1	-	-	-	-	-	-
2011-12	NEW JERSEY	NHL	74	16	35	51	7	8	24	5	8	13	11	12
2012-13	NEW JERSEY	NHL	42	11	5	16	16	-3	-	-	-	-	-	-
2013-14	NEW JERSEY	NHL	77	25	18	43	20	3	-	-	-	-	-	-
2014-15	NEW JERSEY	NHL	75	16	27	43	34	-6	-	-	-	-	-	-
2015-16	NEW JERSEY	NHL	80	30	20	50	23	10	-	-	-	-	-	-
2016-17	NEW JERSEY	NHL	82	20	20	40	38	-20	-	-	-	-	-	-
2017-18	NEW JERSEY	NHL	24	4	10	14	6	-6	-	-	-	-	-	-
2017-18	ANAHEIM	NHL	57	20	16	36	14	17	4	0	0	0	0	-2
2018-19	ANAHEIM	NHL	82	18	24	42	24	-5	-	-	-	-	-	-
2019-20	ANAHEIM	NHL	71	26	17	43	22	-2	-	-	-	-	-	-
2020-21	ANAHEIM	NHL	45	12	9	21	11	-8	-	-	-	-	-	-
2021-22	ANAHEIM	NHL	58	19	23	42	14	-2	-	-	-	-	-	-
2022-23	ANAHEIM	NHL	62	22	16	38	22	-8	-	-	-	-	-	-
2023-24	ANAHEIM	NHL	60	18	24	42	33	3	-	-	-	-	-	-
2023-24	EDMONTON	NHL	22	6	3	9	4	6	17	4	3	7	2	3
	EDMONTON TOTALS		22	6	3	9	4	6	17	4	3	7	2	3
	NHL TOTALS		912	263	267	530	288	-12	45	9	11	20	13	13





POSITION: F SHOOTS: R HEIGHT: 6'1" WEIGHT: 210 lbs

DOB: June 9, 1992 BIRTHPLACE: Toronto, ON

BECAME AN OILER: Signed as a free agent July 24, 2021

CONTRACT STATUS: Signed through 2027-28

NHL INFO: Florida's 5th round selection, 123rd overall, in the 2010 NHL Draft

PLAYER BIOGRAPHY



@ZachHyman



zachhyman

2023-24 HIGHLIGHTS

Skated in 80 games during his 3rd season as an Oiler and 9th NHL campaign... Recorded a career-high and team-leading 54 goals along with 23 assists for 77 points... Ranked 3rd in the NHL in goals and 3rd in even-strength goals (39)... Also set a career mark in game-winners (7) and shots (288) while adding 37 blocked shots, 89 hits and 35 takeaways... Tallied 4+ points for the 3rd time in his career Oct. 17 at NSH (1G, 3A) as well as his 150th career goal and 1st GWG of the year... Enjoyed his 2nd multi-point effort of the season on Oct. 29 vs. CGY in the Heritage Classic... Notched his 2nd career hat-trick Nov. 11 at SEA (3G) and became 6th fastest Oiler to 70 franchise goals... Popped his 2nd hat trick of the season and 3rd of his career Dec. 6 vs. CAR (3G)... Scored his 20th of the season Dec. 28 at SJS - his 5th campaign with at least 20 goals and his 3rd consecutive with EDM... Recorded his 75th multipoint game Jan. 2 vs PHI (1G, 2A)... Netted his 3rd hat trick including his 25th career game winner Jan. 6 vs. OTT (3G)... Started a 10-game home goal streak on Jan 25 vs. CHI through Mar. 13 vs. WSH (3G) - 15G, 1A during that time and tied Gretzky ('81-'82)... Hit the 30-goal mark Jan. 27 vs. NSH (1G)... Was a career-best +5 vs. DET on Feb 13 (1G)... Had goals in 6-straight games from Feb. 19 through Feb. 28 (8G, 1A)... Scored his career-best 37th goal and 100th as an Oiler Feb. 24 vs. CGY (2G)... Hit the 40-goal mark Feb. 28 vs. STL (2G)... Added 3 more goals Mar. 13 vs WSH (3G) - 1st Oiler since Gretzky (1986-87) to have 4 hat tricks in a season... Scored his 50th of the season Mar. 24 at OTT (1G) - 7th Oiler in franchise history and 3rd oldest in NHL history to reach 50 goals... Popped the game-winner Mar. 26 at WPG (1G) - his 200th career goal and 2nd career overtime marker... Scored his 54th goal on Connor McDavid's 100th assist Apr. 15 vs. SJS (1G, 1A). PLAYOFFS: Dressed for all 25 post season games... Led NHL with 16 playoff goals, added 6 assists... T-3rd among Oilers forwards for points (22)... Collected 5 multi-point games and 6 power play goals while averaging 21:25 TOI per game... Recorded his 1st career playoff hat trick in R1, G1 on Apr. 22 vs. LAK (3G, 1A)... Became the 13 NHL'er to have 6 goals in first 3 games of the playoffs after 1 goal in R1, G2 and 2 goals in R1, G3... Finished R1 with 7 goals equaling Jari Kurri ('87) for most goals in first 5 games of a postseason... Scored the GWG in R2, G6 vs. VAN... Added 3 more markers in Western Conference Final versus Dallas... Potted goals in Games 5 and 6 of SCF versus Florida.

CAREER HIGHLIGHTS

2022-23: His 8th NHL season, 2nd as an Oiler... Played 79 games setting career-highs in goals (36), assists (47), points (83), powerplay goals (15) and points (26) and TOI per game (20:09)... Ranked 4th among forwards in goals, assists and points... Added 77 hits, 19 blocked shots and 33 takeaways... Tallied his 1st goal of the year on the powerplay vs. CAR on Oct. 20 (1G, 1A)... Scored the initial Oilers goal in 4 October wins including Oct. 20 vs. CAR (1G, 1A), Oct. 24 vs. PIT (1G, 1A), Oct. 27 at CHI (1G) and Oct. 29 at CGY (2G)... Had a career-tying 6-game point streak from Oct 24 thru Nov. 3 which included 4-consecutive games with a goal (5G, 9A)... Notched his 15th career powerplay goal vs. VGK on Nov. 19... Tallied 3 points Nov. 28 vs. FLA (3A) – 2nd time as an Oiler... Collected points in another 5-consecutive games from Dec. 7 thru Dec. 15 (5G, 3A)... Potted his 1st career hat trick and 1st career 4-point game Dec. 13 at NSH (3G, 1A)... Added his career-best 6th power-play goal on Dec. 21 at DAL (1G)... Scored the Oilers opening goal for the 10th time and notched his 3rd game with at least 3 points Dec. 30 at SEA (2G, 1A)... Recorded 3 points for a 3rd time on the year and reached 50 points for the 2nd consecutive season with 1G and 2A on Jan. 17 vs. SEA... Had his 5th multi-goal game of the season on Jan. 19 vs. TBL (2G)... Tallied 4 points for the 2nd time on the year on Jan. 21 at VAN including his career-best 55th point... Picked up his 300th point and scored on his 1st-ever penalty shot on Feb. 11 at OTT (1G, 2A)... Scored his career-best 28th goal on Feb. 25 at CBJ (1G)... Netted his 20th-career game-winner on Mar. 1 vs. TOR (1G, 1A)... Reached the 30-goal mark on Mar. 18 at SEA (1G, 1A)... Tallied his 45th assist on the year vs. ARI on Mar. 22 (1A)... Scored goals in 3-straight from Mar. 25 to Mar. 28 (3G)... Potted goals in back-to back games on Apr. 5 at ANA (1G) and Apr. 8 at SJS (1G, 1A)...Played his 500th game on Apr. 13 vs. SJS. PLAYOFFS: Appeared in all 12 games recording 3 goals and 8 assists for 11 points... T-4th in points among forwards... Scored his 1st career overtime goal in R1 GM4 at LAK on Apr. 23 (1G, 1A)... Had a career-high 8 hits in R1 GM1 vs. LAK on Apr. 17... Notched a career-best 3 assists at VGK (R2 GM2) on May 6... Ranked 4th in hits (36), added 6 blocked shots and 3 takeaways.

ZACH HYMAN 18

SHOOTOUTS/ PENALTY SHOTS

	2023-24			CAREER			
	G	Α	%	G	Α	%	
Shootouts	0	0	0.0	0	1	0.0	
Penalty Shots	0	0	0.0	1	1	100	

OILER FIRSTS							
FIRSTS	DATE	GAME					
First GP:	10/13/2021	EDM	3	VS.	VAN	2	1G (s/o)
First Assist:	10/19/2021	EDM	6	VS.	ANA	5	1A
First Goal:	10/13/2021	EDM	3	VS.	VAN	2	1G (s/o)
First Goal details:	vs. Thatcher	Demk	ко а	t 17:	12 of p	eri	od 2

NHL FIRSTS							
FIRSTS	DATE	GAME					
First GP:	2/29/2016	TOR	1	VS.	TBL	2	15:58 TOI
First Assist:	3/15/2016	TOR	4	VS.	TBL	1	1G, 1A
First Goal:	3/7/2016	TOR	3	VS.	BUF	4	1G
First Goal details:	vs. Chad Jo	hnson	at '	19:41	of pe	riod	12

MOST RECENTLY MOSTS

CATEGORIES	MOST	DATE	TEAM	GF		OPP GA	DETAILS
Goals	3 (5x)	3/13/2024	EDM	7	VS	WSH2	3G
Assists	3 (2x)	10/17/2023	EDM	8	at	NSH 1	1G, 3A
Points	4 (3x)	10/17/2023	EDM	8	at	NSH 1	1G, 3A
Shots on goal	10	1/18/2021	TOR	3	VS	WPG3	
Penalty minutes	20	12/8/2018	TOR	3	at	BOS 6	
Hat tricks	5	3/13/2024	EDM	7	VS	WSH2	3G
Multi-point game	es 87	4/15/2024	EDM	9	VS	SJS 2	1G, 1A

STREAKS MOST RECENTLY

LONGEST PERSONAL


STREAKS		START	TO	END	DETAILS
Goals	6	2/19/2024	TO	2/28/2024	8G, 1A
Assists	6 (2x)	4/4/2021	TO	4/13/2021	6A
Points	6 (3x)	2/19/2024	TO	2/28/2024	8G. 1A

CAREER HIGHS (ONE SEASON)

CATEGORY	CAREER HIGH	SEASON
Games played	82 (2x)	16-17, 17-18
Goals	54	2023-24
Assists	47	2022-23
Points	83	2022-23
Penalty minutes	65	2019-20
Plus-minus	+36	2023-24
Power play goals	15 (2x)	22-23, 23-24
Power play points	26	2022-23
Shorthanded goals	4	2016-17
Shorthanded points	4 (2x)	2021-22
Game-winning goals	7	2023-24
Overtime goals	1 (2x)	20-21, 23-24
Shots on net	290	2023-24
Hits	117	2017-18
Blocked shots	55	2017-18
Takeaways	42	2016-17
Faceoffs	237	2018-19
Faceoff wins	113	2018-19

ZACH HYMAN STATISTICS

CAREER S	TATISTICS		REG	ULAR SE	ASON				PLA'	YOFFS	5			
SEASON	TEAM	LEAGUE	GP	G	Α	PTS	PIM	+/-	GP	G	Α	PTS	PIM	+/-
2011-15	Michigan	NCAA	151	35	54	89	42	19						
2015-16	TORONTO	NHL	16	4	2	6	18	-						
2015-16	Toronto	AHL	59	15	22	37	24	31	15	3	3	6	23	3
2016-17	TORONTO	NHL	82	10	18	28	30	2	6	1	3	4	4	-
2017-18	TORONTO	NHL	82	15	25	40	37	22	7	1	3	4	4	-3
2018-19	TORONTO	NHL	71	21	20	41	65	16	7	1	0	1	2	-3
2019-20	TORONTO	NHL	51	21	16	37	23	13	5	1	2	3	0	-
2020-21	TORONTO	NHL	43	15	18	33	28	19	7	1	0	1	4	2
2021-22	EDMONTON	NHL	76	27	27	54	36	-9	16	11	5	16	4	4
2022-23	EDMONTON	NHL	79	36	47	83	39	15	12	3	8	11	12	1
2023-24	EDMONTON	NHL	80	54	23	77	48	36	25	16	6	22	12	12
	EDMONTON TOTALS		235	117	97	214	123	40	53	30	19	49	28	17
	NHL TOTALS		580	203	196	399	324	112	85	35	27	62	42	13



POSITION: F SHOOTS: L HEIGHT: 6'1" WEIGHT: 205 lbs

DOB: December 8, 1992 BIRTHPLACE: Stockholm, SWE

BECAME AN OILER: Signed as a free agent July 17, 2022

CONTRACT STATUS: Signed through 2026-27

NHL INFO: Detroit's 3rd round selection, 79th overall, in the 2013 NHL Draft

PLAYER BIOGRAPHY

2023-24 HIGHLIGHTS

His 2nd season with Edmonton and 9th NHL campaign... Skated in 71 games recording 4 goals and 8 assists for 12 points... Added a career-high 55 hits, 19 blocked shots and 15 takeaways... Averaged 11:54 TOI per game and spent 127:59 on penalty kill... Sidelined by injury in 7th game of the season Oct. 26 vs. NYR... Returned to action Nov. 22 at CAR... Scored his 1st of the season Nov. 28 vs. VGK (1G)... Notched 3 points for the 3rd time in his career, 2nd time as an Oiler and 1st career 3-assist outing on Dec. 6 vs. CAR (3A)... Played his 500th NHL game Dec. 8 vs. MIN... Played his 100th game as an Oiler Jan. 25 vs. CHI... Potted his 2nd and 3rd goals of the year in back-to-back games Feb. 19 at ARI (1G) and Feb. 21 vs. BOS (1G)... Scored his 80th career goal Feb. 24 vs. CGY (1G). **PLAYOFFS:** Skated in 25 postseason games tallying 4 goals and 4 assists as well as 12 penalty minutes and a plus/minus of +6... Ranked 2nd among Oilers forwards in total penalty-kill TOI (49:45)... Key part of Oilers penalty-kill unit that held opponents off scoresheet in 66 of 70 power play opportunities... Recorded his 1st multi-point playoff game as an Oiler in R1, G2 on Apr. 24 vs. LAK (2A)... Scored a pair of shorthanded goals including the game-winner in Dallas in Game 5 of the Western Conference Final and the opening goal in Game 4 of the Stanley Cup Final versus Florida.

CAREER HIGHLIGHTS

2022-23: Appeared in 66 games recording 10 goals and 15 assists for 25 points... His 3 shorthanded markers trailed only Connor McDavid (4) and was a career-high... Ranked T-10th in goals among forwards, T-5th in assists, T-7th in points, 3rd in total shorthanded TOI (128:49)... Added 26 blocked shots (5th) and 27 takeaways (T-8th)... Reached the 10+ goal mark for the 4th time in his career as well 15+ assists and 25+ points for the 5th time... Assigned to Bakersfield to begin the season... Recalled on Nov. 9... Made his Oilers debut on Nov. 11 at CAR... Recorded his first point (1A) at FLA on Nov. 12... Potted his 1st goal and had his 1st multi-point game as an Oiler on Nov. 30 at CHI (1G, 1A)... Enjoyed his 1st multi-goal game as an Oiler on Dec. 22 at DAL (2G, 1A) – his 2nd career 3-point game... Picked-up his 100th assist on Jan. 13 at SJS (1A) during a 3-game point streak from Jan. 11 to Jan. 14 and included his 3rd multi-point game on Jan. 14 at VGK (1G, 1A)... Scored his 5th goal and had his 4th multi-point game on Feb. 29 at COL (1G, 1A)... Tallied his 1st short-handed goal as an Oiler on Mar. 4 at WPG (1G)... Posted his 2nd multi-goal performance of the season Mar. 16 vs. DAL (2G) - including his 2nd short-handed marker and 1st game-winner as an Oiler... Posted his 3rd multi-goal performance including his 3rd shorthanded marker of the season on Apr. 13 vs. SJS. PLAYOFFS: Appeared in 5 games averaging 8:26 TOI per game... Also logged 7:57 in total shorthanded TOI... Made his Oilers playoff debut on Apr. 17 vs. LAK and notched his 1st point (1A)... Injured in R1 GM1 after blocking a shot... Returned to lineup on May 3 at VGK but sustained another injury... Returned in R2 GM4 vs. VGK.

2021-22: His 5th NHL season, 1st full season with Vegas... Appeared in 67 games tallying 25 points (9G, 16A) along with 21 penalty minutes and a plus/minus of +3... Among Vegas forwards he ranked 9th in points (tied), 10th in assists, 7th in blocked shots (28), 7th in takeaways (29), 10th in TOI per game (14:21) and 5th in total shorthanded TOI (79:12)... Scored his lone GWG Nov. 20 vs. CLB (1G)... Collected points in 3 consecutive games from Dec.1 to Dec. 5 (1G, 3A)... Had goals in 3-straight games Dec. 28 to Jan. 5 (4G)... Logged a season-high 19:09 TOI at WSH on Jan. 24... Played his 400th NHL game on Feb. 25 at ARI... Collected 4 assists over another 3-game run from Apr. 9 to Apr. 14.

MATTIAS JANMARK 13

SHOOTOUTS/PENALTY SHOTS

	2023-24			CAREER			
	G	Α	%	G	Α	%	
Shootouts	0	0	-	0	2	0.0	
Penalty Shots	0	0	-	0	0	-	

OILER FIRSTS

FIRSTS DATE GAME

First GP: 11/10/2022 EDM 2 at CAR 7 10:52 TOI First Assist: 11/12/2022 EDM 4 at FLA 2 1A First Goal: 11/30/2022 EDM 5 at CHI 4 1G, 1A First Goal details: vs. Arvid Soderblom at 10:00 of period 3

NHL FIRSTS

FIRSTS DATE GAME

First GP: 10/8/2015 DAL 3 vs PIT 0 11:54 TOI
First Assist: 10/13/2015 DAL 4 vs EDM 2 1A
First Goal: 10/8/2015 DAL 3 vs PIT 0 1G
First Goal details: vs. Marc-Andre Fleury at 1:39 of period 1

MOSTS MOST RECENTLY

CATEGORIES	MOST	DATE	TEAM	GF		0PP	GA [DETAILS
Goals	2 (7x)	4/13/2023	EDM	5	٧S	SJS	2	2G
Assists		4/14/2022						2A
Points	3 (2x)	12/21/2022	EDM	6	at	DAL	3	2G, 1A
Shots on goal	9	11/20/2021	VGK	3	٧S	CBJ	2	1G
Penalty minutes	9	3/24/2022	VGK	6	VS	NSH	1	1G
Hat tricks	-							
Multi-point gam	es 27	4/13/2023	EDM	5	VS	SJS	2	2G

STREAKS MOST RECENTLY

LONGEST PERSONAL

STREAKS START TO END **DETAILS** Goals 3 (3x) 12/28/2021 1/2/2022 4G To **Assists** 3 (3x) 4/9/2022 To 4/13/2022 4A Points 4 (2x) 12/22/2018 To 12/29/2018 1G, 3A

CAREER HIGHS (ONE SEASON)

CATEGORY	CAREER HIGH	SEASON
Games played	81 (2x)	17-18, 18-19
Goals	19	2017-18
Assists	19	2018-19
Points	34	2017-18
Penalty minutes	46	2023-24
Plus-minus	+12	2015-16
Power play goals	4 (2x)	17-18, 20-21
Power play points	7	2020-21
Shorthanded goals	3	2022-23
Shorthanded points	4	2022-23
Game-winning goals	4	2017-18
Overtime goals	1 (2x)	15-16, 17-18
Shots on net	136	2017-18
Hits	55	2023-24
Blocked shots	44	2018-19
Takeaways	32	2017-18
Faceoffs	260	2015-16
Faceoff wins	94	2015-16

MATTIAS JANMARK STATISTICS

CAREER S	TATISTICS		REGU	JLAR SE	ASON				PLA	YOFFS				
SEASON	TEAM	LEAGUE	GP	G	Α	PTS	PIM	+/-	GP	G	Α	PTS	PIM	+/-
2011-15	AIK, Frolunda	SHL	173	45	52	97	120	-5	26	5	6	11	28	-
2013-14	Grand Rapids	AHL	2	0	0	0	2	1	6	0	1	1	0	-1
2014-15	Texas	AHL	0	0	0	0	0	0	1	0	0	0	0	-
2015-16	DALLAS	NHL	73	15	14	29	16	12	12	2	3	5	2	-3
2017-18	DALLAS	NHL	81	19	15	34	24	-13	-	-	-	-	-	-
2018-19	DALLAS	NHL	81	6	19	25	24	-5	7	1	2	3	8	-1
2019-20	DALLAS	NHL	62	6	15	21	12	-5	26	1	7	8	38	-
2020-21	CHICAGO	NHL	41	10	9	19	8	-17	-	-	-	-	-	-
2020-21	VEGAS	NHL	15	1	4	5	2	-5	16	4	4	8	0	1
2021-22	VEGAS	NHL	67	9	16	25	21	3	-	-	-	-	-	-
2022-23	Bakersfield	AHL	4	2	2	4	2	3	-	-	-	-	-	-
2022-23	EDMONTON	NHL	66	10	15	25	30	9	5	0	1	1	2	1
2023-24	EDMONTON	NHL	71	4	8	12	46	Е	25	4	4	8	12	6
	EDMONTON TOTAL	LS	137	14	23	37	76	9	30	4	5	9	14	7
	NHL TOTALS		557	80	115	195	183	-10	91	12	21	33	62	4





EVANDER **KANE**

POSITION: F SHOOTS: L HEIGHT: 6'2" WEIGHT: 210 lbs

DOB: August 2, 1991 BIRTHPLACE: Vancouver, BC

BECAME AN OILER: Signed as a free agent on January 27, 2022

CONTRACT STATUS: Signed through 2025-26

NHL INFO: Atlanta's 1st round selection, 4th overall, in the 2009 NHL Draft

PLAYER BIOGRAPHY

2023-24 HIGHLIGHTS

Appeared in 77 games during his 3rd season as an Oiler and 15th as a pro... Tallied 24 goals and 20 assists for 44 points along with 85 penalty minutes... Led all Oilers in hits (250 – career high) while adding 29 blocked shots and 25 takeaways... Scored his 1st of the season Oct. 24 at MIN (1G)... Notched his 30th career game with 3+ points, 5th as an Oiler Oct. 29 vs. CGY (1G, 2A) in the Heritage Classic... Became the 3rd player in Oiler history to complete a hat trick with an OTG on Nov. 17 vs. SEA (3G) – his 7th career hat trick, 4th as an Oiler... Tallied his 2nd GWG of the season, 45th of his career Nov. 24 at WSH (3G) and potted markers in 3-straight through Nov. 28 (3G, 1A)... Reached the 600-point mark Jan. 18 vs. SEA (2A)...Scored 3rd game-winner of the season Jan. 23 vs. CBJ (1G, 1A)... Played his 900th game Feb. 2 at LAK... Potted his 8th career hat trick Feb. 9 at ANA (3G) – Fastest Oiler ever to 5 franchise hat tricks (130 games)... Hit the 20-goal mark for a 9th consecutive season Feb. 19 at ARI (2G)... Enjoyed his 4th multi-goal game Apr. 5 vs. COL (2G). **PLAYOFFS:** Dressed for 20 games recording 4 goals and 4 assists along with 37 penalty minutes... Averaged 14:57 TOI per game and ranked 2nd in hits among forwards (64)... Recorded his 11th career multi-point game in R1, G3 on Apr. 26 at LAK (1G, 1A)... Had points in 4-straight games in Round 2 versus VAN including goals in Games 5 and 6.

CAREER HIGHLIGHTS

2022-23: Signed 4-year extension on July 13, 2022... Appeared in 41 games recording 16 goals and 12 assists for 28 points along with 53 penalty minutes... Ranked 5th in goals and 6th in points among forwards while adding 124 hits (3rd)... 1st goal of the season vs. CAR on Oct. 20... 5th career hat trick (2nd as an Oiler) on Nov. 1 vs. NSH (3G)... Injured at TBL on Nov. 8... Returned to roster on Jan. 17 vs. SEA... Scored in 3-straight games from Jan. 28 to Feb. 9 (3G) and points in 5-consecutive Jan. 28 to Feb. 12 (4G, 2A)... Missed an additional 9 games from Feb. 19 to Mar. 6... Returned to action Mar. 9 at BOS... Scored his 10th goal of the year on Mar. 11 at TOR (1G)... Posted his 6th hat trick (3rd as an Oiler) at SEA on Mar. 18 (3G)... Potted his 300th career goal and the game-winner Mar. 28 at VGK (1G)... Popped the game-winner the next game as well vs. LAK (1G) on Mar. 30 and matched his season-high 8 hits... Posted final Oilers goal of the year Apr. 3 vs. SJS. **PLAYOFFS:** Posted 3 goals and 2 assists for five points over 12 postseason games and averaged 19:44 TOI per game... Scored his 20th playoff goal vs. LAK on APR. 19... Became the 5th Oiler to reach 20 points in less than 20 games in R1 GM4 at LAK (1G)... Led forwards in hits (52) and T-2nd in blocked shots (9), added 5 takeaways.

2021-22: His 13th year as a pro, 1st with Edmonton... Signed as a free-agent on Jan. 28... Appeared in 43 games recording 22 goals, 17 assists for 39 points... Ranked 4th in goals and 8th in points among all Oilers, 6th in points among forwards... One of five Oilers with at least 20 goals... Also ranked 2nd among forwards with 135 hits and plus/minus (25), 4th in average TOI (19:27) and EVG (17)... Made his Edmonton debut and scored his 1st goal as an Oiler on Jan. 29 at MTL (1G)... Opened the scoring at WSH on Feb. 2 for his 2nd goal in his first 3 games and added his 1st assist for his 115th multi-point game and 1st as an Oiler... Notched back-toback multi-point games on Feb. 15 (1G, 1A) at LAK and Feb. 17 vs. ANA (1G, 1A) as well as 1st first power-play marker... Potted his 5th goal of the year vs. MIN on Feb. 20 and his 10th point on Feb. 26 at FLA... Began a 3-game point run (3G, 1A) at PHI on Mar. 1 (1A)... Notched his first 2-goal outing as an Oiler on Mar. 3 at CHI and scored his 8th of the year vs. MTL on Mar. 5... Started 7-game point streak (7G, 2A) on Mar. 12 through Mar. 24... Netted a pair of goals including his 10th vs. DET on Mar. 15... Added 2 more vs. NJD on Mar. 19... Tallied his first shorthanded goal at DAL on Mar. 22 and his 15th of the year vs. SJS on Mar. 24... Had his 1st 3-point game as an Oiler on Apr. vs. STL (16, 2A) and added 2 more assists the next game at ANA on Apr. 3 (2A) during his 800th game... Hit the 30-point mark with an assist at NSH on Apr. 14 and started a 6-game point streak (6G, 2A) through Apr. 26 which included a 4-game goal scoring run - the longest of his career since 2013... Potted his 4th career hat trick including his 20th of the year vs. COL on Apr. 22 (3G, 1A) - also the 6th 4-point outing of his career... Notched his 10th MPG (1G, 1A) and 3rd game-winner at PIT on Apr. 26. PLAYOFFS: Appeared in 15 Oiler playoff games recording 17 points (13G, 4A)... Led all Oilers and tied for 1st in playoff goals, 3rd among Oilers in points... Recorded a pair of hat tricks - the first of his career - coming in Round 1, Game 6 at LAK and the second in Game 3 of Round 2 vs. CGY... Led Oiler forwards in hits (73), 4th in TOI per game (19:38).

EVANDER KANE 91

	PENALTY	

	2023-24			CAREER			
	G	Α	%	G	Α	%	
Shootouts	0	1	0.0	3	25	12.0	
Penalty Shots	Ω	Ω	_	1	9	11 1	

OILER FIRSTS

First GP:	1/29/2022	EDM	7	at	MTL 2	1G
First Assist:	2/2/2022	EDM	5	at	WSH 3	1G, 1A
First Goal:	1/29/2022	EDM	7	at	MTL 2	1G
First Goal details:	vs. Sam Mo	ntembe	eau	lt at	11:21 of pe	eriod 1

NHL FIRSTS

FIRSTS	DATE	GAME
--------	------	------

First GP:	10/3/2009	ATL	6	VS.	TBL	3	1A
First Assist:	10/3/2009	ATL	6	VS.	TBL	3	1A
First Goal:	10/8/2009	ATL	4	at	STL	2	1G
First Goal details:	ve Chris Ma	acon a	+ 17	·/،3 c	f neri	nd 2	

MOSTS MOST RECENTLY

CATEGORIES	MOST	DATE	TEAM GF	:	OPP GA	DETAILS
Goals	4	3/16/2018	SJS 7	at	CGY 4	4G
Assists	3 (6x)	5/5/2021	SJS 3	VS	COL 2	3A
Points	4 (6x)	4/22/2022	EDM 6	VS	COL 3	3G, 1A
Shots on goal	11 (5x)	3/28/2023	EDM 7	at	VGK 4	1G GWG
Penalty minute	s 31	2/26/2019	SJS 1	at	BOS 4	
Hat tricks	5	2/9/2024	EDM 5	at	ANA 3	3G
Multi-point gar	nes 142	4/12/2024	EDM 2	VS	ARI 3	2A

STREAKS **MOST RECENTLY**

LONGEST PERSONAL


STREAKS		START	TO	END	DETAILS
Goals	4 (2x)	4/20/2022	To	4/26/2022	6G, 2A
Assists	5	1/22/2013	To	1/31/2013	3G, 5A
Points	8 (2x)	2/12/2013	To	2/26/2013	6G. 4A

CAREER HIGHS (ONE SEASON)

CATEGORY	CAREER HIGH	SEASON
Games played	75	2018-19
Goals	30 (2x)	2018-19
Assists	27 (2x)	2020-21
Points	57	2011-12
Penalty minutes	153	2018-19
Plus-minus	25	2021-22
Power play goals	14	2019-20
Power play points	18	2019-20
Shorthanded goals	3	2017-18
Shorthanded points	4	2020-21
Game-winning goals	6	2019-20
Overtime goals	1 (5x)	10-11, 12-13, 16-17,
		20-21, 23-24
Shots on net	287	2011-12
Hits	250	2023-24
Blocked shots	36	2013-14
Takeaways	53	2010-11
Faceoffs	270	2017-18
Faceoff wins	120	2017-18

EVANDER KANE STATISTICS

CAREER STATISTICS			REG	ULAR SE	ASON				PLA	YOFFS				
SEASON	TEAM	LEAGUE	GP	G	Α	PTS	PIM	+/-	GP	G	Α	PTS	PIM	+/-
2006-06	Vancouver	WHL	134	73	65	138	166	73	32	8	10	18	53	-1
2009-10	ATLANTA	NHL	66	14	12	26	62	2	-	-	-	-	-	-
2010-11	ATLANTA	NHL	73	19	24	43	68	-12	-	-	-	-	-	-
2011-12	WINNIPEG	NHL	74	30	27	57	53	11	-	-	-	-	-	-
2012-13	WINNIPEG	NHL	48	17	16	33	80	-3	-	-	-	-	-	-
2013-14	WINNIPEG	NHL	63	19	22	41	66	-7	-	-	-	-	-	-
2014-15	WINNIPEG	NHL	37	10	12	22	56	-1	-	-	-	-	-	-
2015-16	BUFFALO	NHL	65	20	15	35	91	-14	-	-	-	-	-	-
2016-17	BUFFALO	NHL	70	28	15	35	113	-17	-	-	-	-	-	-
2017-18	BUFFALO	NHL	61	20	20	40	57	-14	-	-	-	-	-	-
2017-18	SAN JOSE	NHL	17	9	5	14	25	5	9	4	1	5	23	-5
2018-19	SAN JOSE	NHL	75	30	26	56	153	-4	20	2	6	8	61	-4
2019-20	SAN JOSE	NHL	64	26	21	47	122	-12	-	-	-	-	-	-
2020-21	SAN JOSE	NHL	56	22	27	49	42	-1	-	-	-	-	-	-
2021-22	San Jose	AHL	5	2	6	8	2	3	-	-	-	-	-	-
2021-22	EDMONTON	NHL	43	22	17	39	60	25	15	13	4	17	37	2
2022-23	EDMONTON	NHL	41	16	12	28	53	-4	12	3	2	5	46	-3
2023-24	EDMONTON	NHL	77	24	20	44	85	-4	20	4	4	8	37	-7
	NHL TOTALS		930	326	291	617	1,186	-50	76	26	17	43	204	-17
	EDMONTON TOTALS		161	62	49	111	198	17	47	20	10	30	120	-8





POSITION: D SHOOTS: L HEIGHT: 6'1" WEIGHT: 197 lbs

DOB: January 6, 1994 BIRTHPLACE: Edmonton, AB

BECAME AN OILER: Via trade with Montreal for William Lagesson and a 2nd round selection in 2022 NHL Draft **CONTRACT STATUS:** Signed through 2025-26

NHL INFO: Calgary's 4th round selection, 105th overall, in the 2012 NHL Draft

PLAYER BIOGRAPHY

2023-24 HIGHLIGHTS

His 7th NHL season and 3rd with Edmonton... Appeared in all 82 games for a 2nd consecutive season registering 3 goals and 13 assists for 16 points as well as 30 penalty minutes... Logged an average of 15:23 TOI per game while adding 77 hits, 88 blocked shots and 16 takeaways... Scored his 1st goal of the year vs. CGY in the Heritage Classic on Oct. 29 (1G)... Notched an assist vs. DAL the next game on Nov. 2 for points in back-to-back games... Scored his 2nd of the season and 20th of his career Dec. 31 at ANA (1G)... Reached the 90-point mark Feb. 9 at ANA (1A)... Tallied points in back-to-back games for the 2nd time on the year Feb. 19 at ARI (1A) and Feb. 21 vs. BOS (1A)... Scored his 1st game-winner as an Oiler Mar. 2 at SEA (1G)... Recorded his 1st multi-point game as an Oiler on Mar. 3 vs. PIT (2A)... Registered his 100th point, his 1st career power-play point and saw a season-high 20:49 TOI on Apr. 18 at COL (1A). **PLAYOFFS:** Skated in all 25 postseason games recording 1 goal and a career-high 7 assists while logging 16:29 TOI per game... Added 23 hits, 45 blocked shots and 6 takeaways... Scored his lone goal of the playoffs in R1, G2 vs. LAK... Logged a postseason-high 20:18 TOI at DAL in Game 1 of Western Conference Final... Had assists in Games 3 and 4 of SCF vs. FLA...

CAREER HIGHLIGHTS

2022-23: Signed a 4-year extension with Oilers on July 13, 2022... Appeared in a career-high 82 games during his 1st full season with Edmonton and 6th NHL campaign... Recorded 3 goals and career-best 17 assists for 20 points... Ranked 4th among d-men in points and assists, 3rd in hits (104) and blocked shots (106), 4th in takeaways (29)... Tallied a career-high 114 shots and saw 17:31 TOI per game while ranking 4th in total shorthanded TOI (142:35)... Recorded his 1st point of the year vs. PIT (1A)... Notched assists in back-to-back games Nov. 28 to Nov. 30 (3A) – including his first multi-assist game of the year on Nov. 30 at CHI (2A)... Scored his 1st goal of the season on Dec. 5 vs. WSH (1G)... Potted goals in back-to-back games Dec. 5 and Dec. 7 vs. ARI (1G)... Logged a season-high 23:25 on Dec. 30 at SEA... Collected his 10th point of the year on Jan. 14 at VGK (1A)... Posted his first shorthanded point as an Oiler on Feb. 7 at DET (1A)... Contributed his 2nd multi-assist game on Feb. 11 at OTT (2A) including his 2nd SHP of the year... Added a pair of assists for a 3rd time on Feb. 25 at CBJ (2A) including his 3rd SHP... Matched his career-best 16th assist on Mar. 3 vs WPG (1A)... Played his 400th game on Mar. 9 at BOS (1A)... Posted his career-best 17th assist on Mar. 18 at SEA (1A)... Scored his 3rd goal on Mar. 28 at VGK (1G). Played his 100th game as an Oiler on Apr. 13 vs. SJS. PLAYOFFS: Played all 12 postseason games logging 16:21 TOI while recording his 1st career playoff goal along with an assist... Added 12 hits, 19 blocked shots and 3 takeaways... Scored his 1st playoff goal on Apr. 25 vs. LAK (1G)... Played his 50th career playoff game on saw a postseason-high 20:15 TOI on May 12 at VGK... Led Oilers d-men in hits (4) in R1 GM3 at LAK on Apr. 21 and led in blocked shots in R1 GM4 at LAK on Apr. 23.

2021-22: Began the season with Montreal... His 4th with the Habs and 5th in the NHL... Played 56 games recording 3 goals and 10 assists along with 33 penalty minutes with Montreal before being traded to Edmonton on Mar. 21 in exchange for William Lagesson and a 2nd round selection in the 2022 NHL Draft... Played 18 games as an Oiler adding 2 goals and 6 assists along with 12 PIM... Finished the season with 5 goals and a career-high in assists (16), points (21) and takeaways (21)... Added 103 hits and 63 blocked shots – both 2nd highest totals of his career... Made his Edmonton debut on Mar. 24 vs. SJS... Collected his 1st point as an Oiler with an assist on Mar. 30 vs. LAK... Tallied 1st goal and multi-point game as an Oiler and season-high +5 on Apr. 3 at ANA (1G, 2A)... Set a career-high in points (18) with 1A vs. COL on Apr. 22... Added his 2nd goal as an Oiler vs. VAN on Apr. 29 and also saw his highest TOI with the team (25:01)... Finished the regular season on 3-game point streak (1G, 2A). PLAYOFFS: Appeared in all 16 Oiler postseason games recording 5 assists and a team-leading +7 plus/minus rating. He also ranked 2nd in hits (31), 2nd in takeaways (9) and 4th in blocked shots (22) while averaging 17:06 of ice-time per game.

BRETT KULAK 27

SHOOTOUTS/ PENALTY SHOTS

CAREER 2023-24 % G G % Α Α 0 0 0 0 Shootouts 0 0 0 0 Penalty Shots

OILER FIRSTS

GAME FIRSTS DATE

First GP: 3/24/2022 EDM 5 vs. SJS 2 18:27 TOI First Assist: 3/30/2022 EDM 6 vs. LAK 5 1A First Goal: 4/3/2022 EDM 6 at ANA 1 1G, 2A First Goal details: vs. John Gibson at 12:13 of period 3

NHL FIRSTS

FIRSTS DATE **GAME**

First GP: 4/11/2015 CGY 1 at WPG 5 19:31 TOI First Assist: 10/18/2016 CGY 4 vs BUF 3 1A OT First Goal: 02/09/2018 CGY 3 at NYR 4 1G First Goal details: vs. Ondrej Pavelec at 7:53 of period one

MOSTS MOST RECENTLY

MOST DATE **CATEGORIES TEAM GF OPP GA DETAILS** Goals 3/2/2024 EDM 2 at SEA 1 1GWG 2 (7x) 3/3/2024 EDM 6 at PIT 1 **Assists** 2A **Points** 4/3/2022 EDM 6 at ANA 1 1G, 2A Shots on goal MTL 3 at OTT 0 6 2/22/2020 Penalty minutes 2/26/2019 MTL 8 at DET 1 +4 14 Hat tricks Multi-point games 9 3/3/2024 EDM 6 at PIT 1 2A **STREAKS MOST RECENTLY**

LONGEST PERSONAL


STREAKS START TO **END DETAILS** 2 3/26/2019 3/29/2019 2G, 2A Goals To 3 3/26/2019 To 3/30/2019 2G, 3A **Assists Points** 3 (2x) 4/26/2022 To 4/29/2022 1G, 2A

CAREER HIGHS (ONE SEASON)

CATEGORY CAREER HIGH SEASON Games played 82 (2x) 22-23, 23-24 Goals 6 2018-19 **Assists** 17 2022-23 **Points** 21 2021-22 Penalty minutes 45 2021-22 Plus-minus 12 2018-19 Power play goals Power play points 1 2023-24 Shorthanded goals 1 2018-19 Shorthanded points 3 2022-23 Game-winning goals 3 2018-19 Overtime goals Shots on net 2022-23 114 Hits 107 2018-19 106 2022-23 Blocked shots Takeaways 27 2022-23 Faceoffs Faceoff wins

BRETT KULAK STATISTICS

CAREER S	STATISTICS		REGU	JLAR SE	ASON				PLAY	'OFFS				
SEASON	TEAM	LEAGUE	GP	G	Α	PTS	PIM	+/-	GP	G	Α	PTS	PIM	+/-
2010-14	Vancouver	WHL	216	35	93	128	107	-14	10	1	6	7	9	-1
2013-14	Abbotsford	AHL	6	1	2	3	2	5	4	0	0	0	2	-1
2014-15	Colorado	ECHL	39	9	21	30	15	9	-	-	-	-	-	-
2014-15	Adirondack	AHL	26	4	9	13	27	-2	-	-	-	-	-	-
2014-15	CALGARY	NHL	1	0	0	0	2	-	-	-	-	-	-	-
2015-16	Stockton	AHL	59	3	14	17	36	-9	-	-	-	-	-	-
2015-16	CALGARY	NHL	8	0	0	0	0	-2	-	-	-	-	-	-
2016-17	Stockton	AHL	22	2	8	10	14	7	5	0	4	4	4	4
2016-17	CALGARY	NHL	21	0	3	3	12	-3	-	-	-	-	-	-
2017-18	CALGARY	NHL	71	2	6	8	27	-3	-	-	-	-	-	-
2018-19	Laval	AHL	19	3	8	11	4	2	-	-	-	-	-	-
2018-19	MONTREAL	NHL	57	6	11	17	31	12	-	-	-	-	-	-
2019-20	MONTREAL	NHL	56	0	7	7	12	-1	10	0	3	3	0	2
2020-21	MONTREAL	NHL	46	2	6	8	20	3	13	0	1	1	4	-4
2021-22	MONTREAL	NHL	56	3	10	13	33	-10	-	-	-	-	-	-
2021-22	EDMONTON	NHL	18	2	6	8	12	6	16	0	5	5	12	7
2022-23	EDMONTON	NHL	82	3	17	20	41	11	12	1	1	2	9	3
2023-24	EDMONTON	NHL	82	3	13	16	30	Е	25	1	7	8	14	-3
	NHL TOTALS		498	21	79	100	220	13	76	2	17	19	39	5
	EDMONTON TOTA	LS	182	8	36	44	83	17	53	2	13	15	35	7





POSITION: F SHOOTS: L HEIGHT: 6'1" WEIGHT: 193 lbs DOB: January 13, 1997 BIRTHPLACE: Richmond Hill, ON

BECAME AN OILER: Edmonton's 1st round selection, 1st overall, in the 2015 NHL Draft CONTRACT STATUS: Signed through 2025-26

PLAYER BIOGRAPHY

2023-24 HIGHLIGHTS



@cmcdavid97



mcdavid97

Skated in 76 games in his 9th NHL campaign... Finished 3rd among all NHL'ers in points, tied for 1st in assists (32-100-132)... His 3rd consecutive season with 120+ points, the 2nd highest single season point total of his career and 4th player in NHL history to reach 100 assists in a season - 35 of those assists were on goals scored by Zach Hyman... Established the 3rd longest home point streak in franchise history from Nov. 4 thru Mar. 13 (26 games 15-47-62)... Had a 3-point period for the 22nd time Nov. 24 at WSH (4A) as well as his 300th powerplay point and then recorded 4A in consecutive games Nov. 26 vs. ANA (1G, 4A) - 1st Oiler since Kurri ('88-'89) with consecutive 4-assist games and his 9th game with 5+ points... Added a 3rd consecutive game with a 3-point period (24th of his career - 1st since Lemieux in 95-96) on Nov. 28 vs. VGK (1G, 2A)... Moved to 3rd all-time among Oilers with his 40th 3-assist game and notched his 570th helper to also move into 3rd behind Gretzky and Messier on Dec. 6 vs. CAR (3A)... Had multiple assists for the 150th time Dec. 12 vs. CHI (2A)... Started a 12-game point streak on Dec. 21 which ran through Jan. 18 (5G, 13A) - became the 4th NHL'er ever to have 14 different point streaks of at least 10 games... Played his 600th game Dec. 30 at LAK (1G, 1A) - scored his 75th PPG... Became the 5th fastest player in NHL history to 900 points Jan. 2 vs PHI (1G, 4A) - his 10th career 5-point game, 7th 4+ assist game and 275th multi-point outing... Piled-up 12 points over 5 games from Jan. 23 thru Feb. 9 including his 5th game of the season with 3+ assists on Jan. 27 vs. NSH (1G, 3A)... Chipped in with 3 more helpers Feb. 9 at ANA (3A)... Set a career-mark with 6 assists Feb. 13 vs. DET including the 600th of his career which started a career-best 13 game assist streak through Mar. 7 - also his 15th point streak of 10+ games tying Guy Lafleur for 2nd all-time... Added 3 assists the next outing at STL on Feb. 15... Scored his 16th OT winner vs. STL on Feb. 28 (1G)... Had 6 consecutive multi-assist games from Feb. 19 through Feb. 28 (12A) – 2nd longest multi-assist streak in NHL history... Began a 5-game multi-point streak on Mar. 19 vs. MTL (1G, 1A) through Mar. 28 - included his 3rd career 5-game multi-assist streak Mar. 21 to Mar. 28 (13A)... Reached the 90-assist mark for the 1st time Mar. 24 at OTT (2A)... Passed Mark Messier into 2nd all-time among Oilers in assists (643) and passed Jari Kurri for 3rd in multi-point games (297) on Mar. 30 vs. ANA (2G, 1A) - also surpassed his 2nd highest season point total with his 124th point... Scored his 30th goal Apr. 5 vs. COL (2G) - the 8th consecutive season with 30, the 3rd most consecutive 30 goal seasons in Oilers history... Became the 4th NHL player ever to reach 100 assists in a season Apr. 15 vs. SJS (1G, 1A) - also his 300th multi-point game - 3rd fastest to reach it (644 games). PLAYOFFS: Dressed in 25 games leading all players with 42 points on 8 goals and 34 assists... Set new NHL record for postseason assists and just 3rd player in league history with 42+ points in a single playoff campaign... Recorded a career-high 5 points in R1 G1 vs. LAK ... Became 8th player in NHL history to reach 10 points in a series for a 5th time following R1, G4 (1A)... 3rd player in NHL history with 11 assists in the opening 5 playoff games and 1st player with 4 consecutive playoff rounds with 10 + points... His assist in R2, G1 at VAN gave him the 2nd most assists ever in the opening 6 games of the playoffs (12)... Notching 3 assists in R2, G2 became 2nd fastest player ever to 60 playoff assists (56 games), tied teammate Leon Draisaitl as 3rd fastest ever to 90 playoff points and marked his 20th career multi-assist playoff game... Reached 100 playoff points in Game 3 of Western Conference Final vs. DAL - 4th fastest ever (64 games)... Set the postseason assist record in Game 4 of Final versus FLA.

CONNOR MCDAVID 97

SHOOTOUTS/PENALTY SHOTS

	2023	3-24		CAREER			
	G	Α	%	G	Α	%	
Shootouts	2	3	66.7	15	32	46.9	
Penalty Shots	1	1	100.0	3	7	42.9	

NHL & OILER FIRSTS

FIRSTS DATI	E GAME
-------------	--------

First GP: 10/8/2015 EDM 1 at STL 3
First Assist: 10/17/2015 EDM 5 at CGY 2
First Goal: 10/13/2015 EDM 2 at DAL 4
First Goal details: vs. Kari Lehtonen at 12:18 of period 2

MOSTS MOST RECENTLY

CATEGORIES	MOST	DATE	TEAM	GF		0PP	G	A DETAILS
Goals	4	2/5/2018	EDM	6	VS	TBL	2	4G, 1A
Assists	6	2/13/2024	EDM	8	VS	DET	4	6A
Points	6 (2x)	2/13/2024	EDM	8	٧S	DET	4	6A
Shots on goal	11	4/1/2022	EDM	6	٧S	STL	5	1G, 1A OT
Penalty minutes	10	1/25/2018	EDM	4	VS	CGY	3	(SO)
Hat tricks	12	10/27/2022	EDM	6	at	CHI	5	3G, 1A
Multi-point game	s 300	4/15/2024	EDM	9	VS	SJS	2	1G, 1A

ALL TIME OILER RANKINGS

Games	645	17th
Goals	335	6th
Assists	647	2nd
Points	982	4th
Game Winning Goals	65	2nd
Overtime Goals	16	1st
Powerplay Goals	78	7th
Powerplay Points	333	2nd
Multi-Goal Games	55	6th
Multi-Point Games	300	T-2nd

STREAKS MOST RECENTLY

LONGEST PERSONAL


STREAKS		START	TO	END	DETAILS
Goals	7	11/28/2022	TO	12/9/2022	9G, 9A
Assists	13	2/13/2024	TO	3/7/2024	2G, 27A
Points	17	11/26/2022	TO	12/30/2022	16G. 21A

CAREER HIGHS (ONE SEASON)

CATEGORY	CAREER HIGH	SEASON
Games played	82	16-17, 17-18, 22-23
Goals	64	2022-23
Assists	100	2023-24
Points	153	2022-23
Penalty minutes	45	2021-22
Plus-minus	+35	2023-24
Power play goals	21	2022-23
Power play points	71	2022-23
Shorthanded goals	4	2022-23
Shorthanded points	7	2022-23
Game-winning goals	11 (2x)	20-21, 22-23
Overtime goals	4	2021-22
Shots on net	352	2022-23
Hits	89	2022-23
Blocked shots	46	2017-18
Takeaways	111	2017-18
Faceoffs	1,046	2021-22
Faceoff wins	562	2021-22

CONNOR MCDAVID STATISTICS

	NHL TOTALS		645	335	647	982	249	149	74	37	80	117	24	28
2023-24	EDMONTON	NHL	76	32	100	132	30	35	25	8	34	42	10	12
2022-23	EDMONTON	NHL	82	64	89	153	36	22	12	8	12	20	0	-1
2021-22	EDMONTON	NHL	80	44	79	123	45	28	16	10	23	33	10	15
2020-21	EDMONTON	NHL	56	33	72	105	20	21	4	1	3	4	0	-2
2019-20	EDMONTON	NHL	64	34	63	97	28	-6	4	5	4	9	2	1
2018-19	EDMONTON	NHL	78	41	75	116	20	3	-	-	-	-	-	-
2017-18	EDMONTON	NHL	82	41	67	108	26	20	-	-	-	-	-	-
2016-17	EDMONTON	NHL	82	30	70	100	26	27	13	5	4	9	2	3
2015-16	EDMONTON	NHL	45	16	32	48	18	-1	-	-	-	-	-	-
2012-15	Erie	OHL	166	97	188	285	104	83	37	21	34	55	14	17
SEASON	TEAM	LEAGUE	GP	G	Α	PTS	PIM	+/-	GP	G	Α	PTS	PIM	+/-
CAREER S	TATISTICS		REG	ULAR SE	ASON				PLA	YOFFS	,			





RYAN NUGENT-HOPKINS

POSITION: F SHOOTS: L HEIGHT: 6'0" WEIGHT: 195 lbs

DOB: April 12, 1993 BIRTHPLACE: Burnaby, BC

BECAME AN OILER: Edmonton's 1st round selection, 1st overall, in the 2011 NHL Draft **CONTRACT STATUS:** Signed through 2028-29

PLAYER BIOGRAPHY

y @rnh_93

2023-24 HIGHLIGHTS

His 13th season as an Oiler... Dressed in 80 games registering 18 goals and 49 assists for 67 points... Ranked 4th in points among forwards, 3rd in assists... Added 33 blocked shots, 62 hits and 61 takeaways... Logged 19:37 TOI per game with 143:45 spent on the penalty kill... Tallied his 400th career assist Oct. 14 vs VAN... Notched 3 points for the 40th time Oct. 17 at NSH (1G, 2A)... Moved to 8th among all Oilers in multi-point games with his 153rd effort on Nov. 18 at TBL (2A)... Potted his 1st game-winner of the season Nov. 26 vs. ANA (1G) – also his 650th point... Notched 4 assists for the 5th time in his career Dec. 8 vs. MIN...Netted his 30th game-winner Jan. 2 vs. PHI (2G, 1A)... Passed P. Coffey into 7th with his 670th point Jan. 11 at DET (1A)... Played his 852nd game as an Oiler at DAL on Feb. 17 passing Mark Messier for 3rd all-time... Recorded his 50th point of the season Feb. 23 vs MIN (1A) – 8th season with 50+ points... Chipped in with an assist Mar. 10 at PIT (1A) – his 40th of the year and 3rd season with 40+ assists... Scored his 250th goal and 70th on the power-play Mar. 26 at WPG (1G, 1A)... Had back-to-back multi-point performances Apr. 6 at CGY (1G, 2A) and Apr. 10 vs. VGK (2A). PLAYOFFS: Skated in all 25 playoff games collecting 7 goals and 15 assists for 22 points – all career-highs... Ranked 4th among Oilers forward sin points... Averaged 20:19 TOI per game and led forwards with 54:06 total shorthanded TOI... Played his 50th playoff game (R1, G1 vs. LAK)... Recorded his 5th career 3-point playoff game with 3A in R1, G3... Scored his 50th playoff goal in R2, G4 vs. VAN – also established longest personal postseason point streak (5 games)... Potted the game-winner in G5 or the Western Conference Final at DAL.

CAREER HIGHLIGHTS

2022-23: Skated in 82 games during his 12th NHL season recording career-highs in goals (37), assists (67) and points (104)... Also set all-time personal marks in power play goals (15) and points (53)... Ranked 3rd among Oiler forwards in goals, assists and points... Also T-3rd in powerplay goals, 2nd in even strength markers (21), 2nd in total shorthanded TOI (153:11), 4th in TOI per game (19:48)... Won 61 of his 136 faceoffs while shorthanded (308 of 682 overall)... Collected 4 points for the 7th time in his career vs. CAR on Oct. 20 (1G, 3A)... 1st game-winner Oct. 24 vs. PIT... 200th career goal and 2nd consc. GWG on Oct. 26 at STL (1G)... Collected his 200th powerplay point Nov. 5 vs. DAL (1A)... Had his 125th multi-point game on Nov. 7 at WSH (2G)... Picked up 3 assists for the 2nd time on the season Nov. 19 vs. VGK (3A)... Tallied back-to-back 3-point efforts for the 2nd time in his career Dec. 7 vs. ARI (1G, 2A) and Dec. 9 vs. MIN (2G, 1A)- also passed Paul Coffey for 8th all-time among Oilers with his 210th goal on Dec. 9... Notched his 5th game with at least 3 points Dec. 21 at DAL (1G, 2A)... Had his 2nd 4-point effort of the season on Dec. 30 at SEA (4A)... Put together a 5-game point run from Jan. 19 to Feb. 7 (2G, 7A)... Potted his career-best 10th power-play goal on Feb. 17 vs NYR (1G, 1A)... Notched his career-best 42nd assist on Feb. 19 at COL (2A)... Set a career-high with his 70th point on Feb. 21 vs. PHI (1A)... Tallied his 600th point and career-high 28th goal on Feb. 23 at PIT (1G, 1A)... Reached 30-goal mark and his 3rd game with 4+ points on Mar. 3 vs. WPG (2G, 2A)... Began a 5-game assist run on Mar. 11 through Mar. 20 (7A) and also kicked-off a 9-game point streak through Mar. 28 (5G, 13A)... Also enjoyed his 2nd career 5-point game at VGK (1G, 4A) on Mar. 28... Started another point streak on Apr. 1 vs. ANA (1A) which ran through Apr. 8 (2G, 5A) and reached the 100-point plateau for the 1st time on Apr. 5 at ANA (1A)... Posted his 150th multi-point game on Apr. 8 at SJS (1G, 2A)... Played his 800th game as an Oiler on Apr. 11 at COL (1A) - the 5th player to do so. PLAYOFFS: Played all 12 Oiler postseason games collecting 1 goal and 10 assists... Ranked 3rd in points among forwards and 2nd in assists... Averaged 20:08 TOI per game (3rd) led in total shorthanded TOI (26:06)... Notched 3 assists in a playoff game for the 4th time on May 12 at VGK (3A).

RYAN NUGENT-HOPKINS 93

SHOOTOUTS/PENALTY SHOTS

	2023-24			CAREER			
	G	Α	%	G	Α	%	
Shootouts	2	3	66.7	15	42	35.7	
Penalty Shots	0	0	-	0	0	-	

NHL & OILER FIRSTS

FIRSTS	DATE	GAME

First GP: 10/9/2011 EDM 2 vs. PIT 1 17:04 TOI, 16 First Assist: 10/17/2011 EDM 3 vs. NSH 1 1A First Goal: 10/9/2011 EDM 2 vs. PIT 1 1G

First Goal details: vs. Brent Johnson @ 15:05 of period 3

MOSTS	MOST RECENTLY
-------	---------------

CATEGORIES	MOST	DATE	TEAM	GF		0PP	GA	DETAILS
Goals	3 (3X)	3/26/2019	EDM	8	٧S	LAK	4	3G
Assists	5	11/19/2011	EDM	9	٧S	CHI	2	5A
Points	5 (2x)	3/28/2023	EDM	7	at	VGK	4	1G, 4A
Shots on goal	9	2/9/2022	EDM	1	٧S	CHI	4	
Penalty minutes	8	11/30/2022	EDM	5	at	CHI	4	1G, 1A
Hat tricks	3	3/26/2019	EDM	8	VS	LAK	4	3G
Multi-Point Gam	es 166	4/10/2024	EDM	5	VS	VGK	1	2A

ALL TIME OILER RANKINGS

881	3rd
251	8th
448	8th
699	7th
31	8th
4	7th
70	9th
271	5th
32	9th
166	8th
	251 448 699 31 4 70 271 32

STREAKS MOST RECENTLY

LONGEST PERSONAL


STREAKS		START	T0	END	DETAILS
Goals	3 (6x)	12/17/2022	TO	12/21/2022	4G
Assists	9	10/16/2021	TO	11/5/2021	15A
Points	9 (2x)	3/11/2023	TO	3/28/2023	5G, 13A

CAREER HIGHS (ONE SEASON)

CATEGORY	CAREER HIGH	SEASON
Games played	82 (3X)	16-17, 18-19, 22-23
Goals	37	2022-23
Assists	67	2022-23
Points	104	2022-23
Penalty minutes	36	2023-24
Plus-minus	+12	2022-23
Power play goals	15	2022-23
Power play points	53	2022-23
Shorthanded goals	3	2021-22
Shorthanded points	5	2021-22
Game-winning goals	4 (3X)	13-14, 16-17, 19-20
Overtime goals	1 (4X)	13-14, 14-15, 16-17, 17-18
Shots on net	208	2018-19
Hits	92	2014-15
Blocked shots	44	2019-20
Takeaways	63	2013-14
Faceoffs	1,356	2014-15
Faceoff wins	620	2014-15

RYAN NUGENT-HOPKINS STATISTICS

CAREER S	STATISTICS		REG	ULAR SE	ASON				PLA	YOFFS				
SEASON	TEAM	LEAGUE	GP	G	Α	PTS	PIM	+/-	GP	G	Α	PTS	PIM	+/-
2008-11	Red Deer	WHL	141	57	120	177	79	20	13	4	9	13	6	-5
2011-12	EDMONTON	NHL	62	18	34	52	16	-2	-	-	-	-	-	-
2012-13	EDMONTON	NHL	40	4	20	24	8	3	-	-	-	-	-	-
2012-13	Oklahoma City	AHL	19	8	12	20	6	7	-	-	-	-	-	-
2013-14	EDMONTON	NHL	80	19	37	56	26	-12	-	-	-	-	-	-
2014-15	EDMONTON	NHL	76	24	32	56	25	-12	-	-	-	-	-	-
2015-16	EDMONTON	NHL	55	12	22	34	18	-9	-	-	-	-	-	-
2016-17	EDMONTON	NHL	82	18	25	43	29	-10	13	0	4	4	2	-3
2017-18	EDMONTON	NHL	62	24	24	48	20	10	-	-	-	-	-	-
2018-19	EDMONTON	NHL	82	28	41	69	26	-13	-	-	-	-	-	-
2019-20	EDMONTON	NHL	65	22	39	611	33	1	4	2	6	8	0	-2
2020-21	EDMONTON	NHL	52	16	19	35	22	-4	4	1	1	2	0	-2
2021-22	EDMONTON	NHL	63	11	39	50	16	3	16	6	8	14	14	-3
2022-23	EDMONTON	NHL	82	37	67	104	35	12	12	1	10	11	4	-6
2023-24	EDMONTON	NHL	80	18	49	67	36	10	25	7	15	22	8	-2
	NHL TOTALS		881	251	448	699	310	-23	74	17	44	61	28	-18





POSITION: D SHOOTS: L HEIGHT: 6'4" WEIGHT: 221 lbs

DOB: February 4, 1995 BIRTHPLACE: Hamilton, ON

BECAME AN OILER: Edmonton's 1st round selection, 7th overall, in the 2013 NHL Draft **CONTRACT STATUS:** Signed through 2029-30

PLAYER BIOGRAPHY

2023-24 HIGHLIGHTS



@drtwofive



drtwofive

Played 81 games during his 9th NHL season and 4th as an alternate captain recording 10 goals and 22 assists for 32 points... His 6th consecutive season with 30+ points and 4th season with 10+ goals... Led Oilers d-men in hits (168) and blocked shots (172 – career high)... Ranked 2nd in TOI per game (21:54) and total shorthanded TOI (202:25)... Received his 3rd consecutive King Clancy nomination... Scored his 1st goal of the season Oct. 21 vs. WPG (1G)... Tallied his 3rd career powerplay goal and 1st since '20-'21 on Nov. 4 vs. NSH (1G)... Recorded a season-high 8 hits Nov. 6 at VAN... Recorded 3+ points Nov. 26 vs. ANA (3A)... Became the 4th d-man in Oilers history to reach 70 goals (Coffey, Huddy, Lowe) Nov. 30 at WPG (1G)... Had a season-high 7 blocked shots Dec. 10 vs. NJD... Scored his 5th career shorthanded goal Dec. 14 vs. TBL (1G) – ties Lowe, Fogolin for 2nd all-time among d-men... Enjoyed multi-point outings Dec. 28 at SJS (2A) and Dec. 31 at ANA (2A)... Reached the 250-point mark Jan. 9 at CHI (1A)... Played his 600th game Jan. 18 vs. SEA... Added his 4th multi-point game Feb. 15 vs. DET (2A)... Reached the 50-point mark for the 8th time Feb. 23 vs. MIN (1A)... Potted 2 goals at PIT on Mar. 10 – his 2nd career multi-goal game, 40th career multi-point outing... Scored his 2nd game-winner of the season Mar. 21 vs. BUF (1G) - passed K. Lowe for 3rd all-time in goals by Oilers d-man (75), also matched his season-high 8 hits... Hit the 10-goal mark for the 4th time in his career Apr. 12 vs. ARI (1G) – 2nd most double-digit goal seasons by a d-man in franchise history. **PLAYOFFS:** Skated in all 25 playoff games recording 2 goals and 4 assists equaling his career-best 6 points along with 12 penalty minutes while averaging 18:50 TOI per game... Led all d-men with 49 hits and 62 blocked shots... Scored both of his goals in the SCF vs Florida and was +4 in the series.

CAREER HIGHLIGHTS

2022-23: His 8th NHL season, all with Edmonton... 3rd season as an alternate captain... Earned second consecutive King Clancy Award nomination... Skated in all 82 regular season games for the 3rd time in his career posting 12 goals along with a career-high in points (43) while matching his personal best in assists (31)... Led d-men in goals and points, 2nd in assists... Ranked 1st in TOI per game (23:30), shorthanded TOI (237:57 – career-high), hits (146), blocked shots (164 - career-high), ranked 2nd in takeaways (41 – career-high)... His 4 game-winning goals were also a career mark... Scored his 3rd career shorthanded goal vs. Van on Oct. 12... Collected his 200th NHL point on his 3rd goal of the season Nov. 5 vs. DAL (16)... Played his 500th game on Nov. 30 at CHI (1A) and logged a season-high 29:09 TOI... Potted his 1st game-winner of the year vs. MTL on Dec. 3 (16)... Collected his 150th career assist Dec. 9 at MIN (1A)... Scored his 60th career goal and 2nd game-winner of the year at SEA on Dec. 30 (1G, 1A) – also matched a season-high +4 on the night... Posted a season-high 3 assists vs. CHI on Jan. 28... Started a personal best 4-game assist streak on Feb. 19 thru Feb. 25 (4A) and hit the 30-point mark for the 5th consecutive season on Feb. 23 at PIT (2A)... Scored his 3rd game-winner on Mar. 9 at BOS (1G)... During a career-best 6-game point streak from Mar. 18 to Mar. 28 he potted his 4th OT winner on Mar. 20 vs. SJS – now Oiler record for d-men... Hit the 30-assist mark for the 2nd time in his career on Mar. 22 vs. ARI (1A)... Matched his career-high for helpers (31) with an assist on Mar. 25 vs. VGK (1A)... Scored his 10th goal on Mar. 28 at VGK (1G). PLAYOFFS: Played 11 games leading d-men in TOI per game (23:02), hits (37), T-1st in blocked shots (29) and added 6 takeaways... Also logged a team-high 35:39 total shorthanded TOI and tied his career-best 4 assists.

DARNELL NURSE 25

SHOOTOUTS/PENALTY SHOTS

	2023-24			CAR		
	G	Α	%	G	Α	%
Shootouts	0	0	-	0	0	-
Penalty Shots	0	0	-	0	0	-

NHL & OILER FIRSTS

FIRSTS	DATE	GAME
--------	------	------

10/14/2014 EDM 1 at LAK 6 TOI 18:04 First GP: 10/29/2015 EDM 4 vs. MTL 3 First Assist: First Goal: 10/27/2015 EDM 3 at MIN 4 First Goal details: vs. Devan Dubnyk @ 3:38 of period 3

MOSTS **MOST RECENTLY**

CATEGORIES	MOST	DATE	TEAM GF		OPP	GA	DETAILS
Goals	2 (2x)	3/10/2024	EDM 4	at	PIT	0	2G
Assists	3 (7x)	4/15/2024	EDM 9	VS	SJS	2	3A
Points	3 (7x)	4/15/2024	EDM 9	VS	SJS	2	3A
Shots on goal	9	1/15/2022	EDM 4	VS	OTT	6	1G
Penalty minutes	14	3/23/2024	EDM 3	at	TOR	6	
Hat tricks	-						
Multi-point game	es 26	4/15/2024	EDM 9	VS	SJS	2	3A

ALL TIME OILER RANKINGS

Games*	640	3rd
Gairies	040	3i u
Goals*	76	3rd
Assists*	191	4th
Points*	267	4th
Game Winning Goals*	12	2nd
Overtime Goals*	5	1st
Hits	1,394	1st
Blocked Shots	1,164	1st
Takeaways*	225	1st
TOI Per Game*	22:43	9th

*Among d-men

MOST RECENTLY STREAKS

LONGEST PERSONAL

STREAKS		START	T0	END	DETAILS
Goals	3	3/20/2021	TO	3/29/2021	3G
Assists	4	2/19/2023	TO	2/25/2023	4A
Points	6	3/18/2023	TO	3/28/2023	3G, 3A

CAREER HIGHS (ONE SEASON)

CATEGORY	CAREER HIGH	SEASON
Games played	82 (3x)	17-18, 18-19, 22-23
Goals	16	2020-21
Assists	31	18-19, 22-23
Points	43	2022-23
Penalty minutes	87	2018-19
Plus-minus	+27	2020-21
Power play goals	1 (2X)	18-19, 20-21
Power play points	9	2018-19
Shorthanded goals	2 (2x)	21-22, 22-23
Shorthanded points	3 (2x)	21-22, 22-23
Game-winning goals	4	2022-23
Overtime goals	1 (4x)	17-18, 18-19, 20-21, 22-23
Shots on net	203 (2x)	21-22, 22-23
Hits	196	2021-22
Blocked shots	172	2023-24
Takeaways	41	2022-23
Faceoffs	-	-
Faceoff wins	-	-

DARNELL NURSE STATISTICS

CAREER S	TATISTICS		REGU	JLAR SE	ASON				PLAY	OFFS				
SEASON	TEAM	LEAGUE	GP	G	Α	PTS	PIM	+/-	GP	G	Α	PTS	PIM	+/-
2011-15	Sault Ste. Marie	OHL	221	36	98	134	326	19	29	7	13	20	44	6
2013-14	Oklahoma City	AHL	4	0	1	1	0	-1	3	0	1	1	7	1
2014-15	EDMONTON	NHL	2	0	0	0	0	-2	-	-	-	-	-	-
2014-15	Oklahoma City	AHL	0	0	0	0	0	0	4	0	4	4	4	3
2015-16	EDMONTON	NHL	69	3	7	10	60	-13	-	-	-	-	-	-
2015-16	Bakersfield	AHL	9	0	2	2	7	2	-	-	-	-	-	-
2016-17	EDMONTON	NHL	44	5	6	11	33	0	13	0	2	2	6	0
2017-18	EDMONTON	NHL	82	6	20	26	67	15	-	-	-	-	-	-
2018-19	EDMONTON	NHL	82	10	31	41	87	-5	-	-	-	-	-	-
2019-20	EDMONTON	NHL	71	5	28	33	48	-2	4	0	2	2	6	-3
2020-21	EDMONTON	NHL	56	16	20	36	57	27	4	0	1	1	2	-
2021-22	EDMONTON	NHL	71	9	26	35	54	18	15	2	4	6	26	5
2022-23	EDMONTON	NHL	82	12	31	43	64	26	11	0	4	4	21	-2
2023-24	EDMONTON	NHL	81	10	22	32	79	3	25	2	4	6	12	-9
	NHL TOTALS		640	76	191	267	549	67	72	4	17	21	73	-9





POSITION: F SHOOTS: R HEIGHT: 6'3" WEIGHT: 208 lbs

DOB: May 16, 1985 BIRTHPLACE: Peterborough, ON

BECAME AN OILER: Signed as a free agent on January 22, 2024

CONTRACT STATUS: Signed through 2024-25

NHL INFO: Anaheim's 1st round selection, 28th overall, in the 2003 NHL Draft

PLAYER BIOGRAPHY

2023-24 HIGHLIGHTS

His 19th NHL campaign... Began the season with Chicago after being traded to the Blackhawks by Tampa on June 29... Appeared in 16 games with Chicago recording 4-5-9 along with 12 penalty minutes... Made his 'Hawks debut Oct. 10 at PIT and recorded a pair of assists... Scored his 1st goal of the season Oct. 16 at TOR (1G)... Released by Chicago on Nov. 25... Signed by Edmonton as a free agent on Jan. 22... Made his Oilers debut Jan. 27 vs. NSH... Tallied his 1st point Feb. 9 at ANA (1A)... Scored his 1st goal at STL (1G) on Feb. 15 and added his 1st multi-point effort the next game at DAL (1G, 1A) on Feb. 19... Netted his 1st game-winner as an Oiler Mar. 3 vs. PIT (1G)... Notched his 1st with EDM on the powerplay Mar. 7 at CBJ (1G)... Recorded his 900th point Mar. 16 vs. COL (1A)... Scored his 10th goal of the season Mar. 23 at TOR (1G)... Skated in his 1,300th game Mar. 28 vs. LAK... 2nd multi-point effort Apr. 15 vs. SJS (1G, 1A)... Played 38 games with the Oilers tallying 8 goals, 5 assists and 13 points to go along with 34 penalty minutes. PLAYOFFS: Dressed for 19 postseason games collecting 1 goal and 2 assists... Made his 5th career trip to the Stanley Cup Final and 4th in past 5 seasons... Saw an average of 10:46 TOI per game... Added 18 hits, 2 blocked shots and 8 takeaways... Scored his lone goal of the playoffs in Game 5 of SCF vs. FLA.

CAREER HIGHLIGHTS

2022-23: His 2nd season with Tampa, 18th NHL season... Played 81 games recording 12 goals and 13 assists for 25 points as well as 95 penalty minutes... Ranked 8th in goals and 11th in points among Tampa forwards... Played his 1,200th game Dec. 3rd ... Scored game-winners Dec. 13 vs. SEA (1G), Jan. 28 vs. LAK (1G) and Feb. 9 vs. COL (1G). **PLAYOFFS:** Saw action in 6 games collecting 2 goals and 3 assists.

2021-22: Signed with Tampa as a free agent on July 29, 2021... Saw action in all 82 games... Made his Tampa debut Oct. 12 vs. PIT... Recorded his 1st goal with the Lightning on Nov. 23 vs. PHI (1G)... Finished season with 19 goals, his most since 2016-17, 4 of which were game-winners while adding also 21 assists for 40 points... Ranked 7th in goals and 8th in points among forwards... Played his 1,100th game Oct. 25 at BUF... Scored his 400th goal Feb. 23 vs. EDM (1G, 1A). **PLAYOFFS:** Skated in 23 playoff games helping Tampa advance to its 3rd consecutive Stanley Cup Finals... Ranked 4th in goals (6) and 5th in points (11) among Lightning forwards... His goal in Game 3 of the SCF vs. Colorado made him the only player in NHL history to do so with four different teams (Ducks, Stars, Canadiens and Lightning).

2020-21: Signed by Montreal on Dec. 28, 2020 prior the NHL's Covid-limited 56-game season... Played 49 games tallying 9 goals and 12 assists as well as 39 penalty minutes... Ranked 6th in goals among forwards, 8th in points... Added 63 hits, 15 blocked shots and 15 takeaways... Made his Habs debut Jan. 23 at VAN (1G)... Recorded his 800th point Feb. 1 vs. VAN (1A)... Scored the game-winner Mar. 10 at VAN (1G) and added another marker on Mar. 11 at CGY (1G). PLAYOFFS: Dressed in 22 postseason games helping Montreal advance to the Stanley Cup Finals... Recorded 4 goals and 6 assists including the winner in Game 7 against Toronto in Round 1 and another goal in Game 3 of the Finals versus Tampa Bay.

2019-20: Signed with Dallas on July 1, 2019... Played 57 games before league shutdown due to Covid... Recorded 5 goals and 16 assists along with 77 penalty minutes and averaged 13:43 TOI per game while adding 60 hits, 33 blocked shots and 17 takeaways... Made his Dallas debut Oct. 16 at CBJ... Tallied his first goal and added a pair of assists on Oct. 19 at PHI (1G, 2A)... Tallied 3 assists Nov. 21 vs. WPG... Logged a season-high 19:06 vs. CAR on Feb. 11. PLAYOFFS: Dressed in all 27 playoff games for the Stars helping them advance to Stanley Cup Finals... Notched 5 goals and 4 assists with 27 penalty minutes... Averaged 13:52 TOI per game... Staved off elimination in Game 5 of the Finals with an overtime winner.

COREY PERRY 90

	/ PENALT	

	2023	3-24		CAREER					
	G	Α	%	G	Α	%			
Shootouts	0	0	-	34	106	32.1			
Penalty Shots	0	0	-	1	2	50.0			

OILER FIRSTS

First GP:	1/27/2024	EDM	4	VS.	NSH	1	12:44 TOI		
First Assist:	2/9/2024	EDM	5	at	ANA	3	1A		
First Goal:	2/15/2024	EDM	6	at	STL	6	1G		
First Goal details:	vs. Jordan B	vs. Jordan Binnington at 11:14 of period 3							

NHL FIRSTS

FIRSTS	DATE	GAME					
First GP:	10/5/2005	ANA	5	at	CHI	31A,	12:52 TOI
First Assist:	10/5/2005	ANA	5	at	CHI	3	1A
First Goal:	10/10/2005	ANA	2	VS	EDN	4	1G
First Goal details:	ve Tueci Mar	rkkana	n at	- 11-∩	6 of no	riod 1	

MOSTS MOST RECENTLY

CATEGORIES	MOST	DATE	TEAM	GF		0PP	GA	DETAILS
Goals	3 (9x)	2/28/2016	ANA	4	vs.	LAK	2	3G, 1A
Assists	4 (2x)	2/5/2018	ANA	4	at	TOR	7	4A
Points	5 (2x)	12/12/2010	ANA	6	VS.	MIN	2	1G, 4A
Shots on goal	11	2/12/2012	ANA	5	at	CBJ	3	3G
Penalty minutes	19	3/31/2012	ANA	0	at	PHX	4	
Hat tricks	9	2/28/2016	ANA	4	vs.	LAK	2	3G, 1A
Multi-point game	es 201	2/17/2024	EDM	4	at	DAL	3	1G, 1A

STREAKS **MOST RECENTLY**

LONGEST PERSONAL


STREAKS		START	T0	END	DETAILS
Goals	7	11/29/2013	to	12/11/2013	8G, 2A
Assists	10	11/13/2009	to	12/1/2009	2G, 11A
Points	19	10/21/2009	to	12/1/2009	10G, 26A

CAREER HIGHS (ONE SEASON)

CATEGORY	CAREER HIGH	SEASON
Games played	82 (6x)	'06-'07, '09-'10, '10-'11,
		'15-'16, '16-'17, '21-'22
Goals	50	2010-11
Assists	49	2009-10
Points	98	2010-11
Penalty minutes	127	2011-12
Plus-minus	+32	2013-14
Power play goals	14 (x2)	'10-'11, '11-'12
Power play points	31	2010-11
Shorthanded goals	4	2010-11
Shorthanded points	5	2010-11
Game-winning goals	11	2010-11
Overtime goals	2	2010-11
Shots on net	290	2010-11
Hits	109	2008-09
Blocked shots	45	2011-12
Takeaways	55	2010-11
Faceoffs	48	2011-12
Faceoff wins	19	2011-12

COREY PERRY STATISTICS

CAREER S	TATISTICS		REG	ULAR SE	ASON				PLA	OFFS				
SEASON	TEAM	LEAGUE	GP	G	Α	PTS	PIM	+/-	GP	G	Α	PTS	PIM	+/-
2005-19	ANAHEIM	NHL	988	372	404	776	1,110	76	118	36	53	89	186	Ε
2019-20	DALLAS	NHL	57	5	16	21	70	-2	27	5	4	9	27	-3
2020-21	MONTREAL	NHL	49	9	12	21	39	-4	22	4	6	10	25	-5
2021-22	TAMPA BAY	NHL	82	19	21	40	66	9	23	6	5	11	26	-2
2022-23	TAMPA BAY	NHL	81	12	13	25	-28	95	6	2	3	5	7	1
2023-24	CHICAGO	NHL	16	4	5	9	12	-5	-	-	-	-	-	-
2023-24	EDMONTON	NHL	38	8	5	13	34	-1	19	1	2	3	12	-3
	NHL TOTALS		1,311	429	476	905	1,426	45	215	54	73	127	283	-12



POSITION: G CATCHES: L HEIGHT: 6'1" WEIGHT: 209 lbs

DOB: April 15, 1992 BIRTHPLACE: Moncton, NB

BECAME AN OILER: Signed as a free agent on July 13, 2022

CONTRACT STATUS: Signed through 2025-26

NHL INFO: Colorado's 2nd round selection, 49th overall, in 2010 NHL Draft

PLAYER BIOGRAPHY

2022-23 HIGHLIGHTS

Started 20 games and appeared in 23 in his fist season as an Oiler, second season in the organization... Went 12-7-1 with a 2.45 GAA, .909 SV% and 1 shutout... Began the season with Bakersfield (AHL) playing 4 games (2-2-0) before being recalled to Edmonton on Nov. 8... Made his 1st start as an Oiler Nov. 21 at FLA (4 GA, .871)... Earned his 1st win Dec. 10 vs. NJD (25 svs)... Picked up his 1st shutout of the season in his 100th NHL start Jan. 25 vs. CHI (27 svs)... Enjoyed a career-best 6-game win streak Dec. 22 through Feb. 17 (13 GA, 2.16, .916)... Shared a combined shutout with Stu Skinner on Mar. 10 at PIT (41 svs)... Secured his 10th win Mar. 19 vs. MTL (25 svs). Signed 2-year extension with Oilers on June 28, 2024. **PLAYOFFS:** Made 3 postseason appearances including his 1st playoff career start and win on May 14 vs. VAN making 19 saves on 21 shots... Lost his 2nd start on May 16 at VAN (3 GA, .914)... Made his postseason debut in relief of Stuart Skinner on May 12 vs. VAN (16 min, 3 svs)... Logged a total of 135:55 between the pipes with a 2.21 GAA and .915 SV%.

CAREER HIGHLIGHTS

2022-23: Signed a 2-year contract with Edmonton on July 13, 2022... Assigned to Bakersfield following training camp... 38 starts in his 1st season with the Condors with a 23-12-2 record, a 2.70 GAA an a .912 SV%... Enjoyed a 15-1-2 record at home and logged his 5th 20-win season in the AHL...Made his Condors debut vs. Abbotsford on Oct. 15... Earned his 1st win at Henderson on Oct. 19... Won 3 consecutive games from Nov. 2 through Nov. 11 and picked-up his 1st shutout of the year at San Diego on Nov. 11... Injured Nov. 15 vs. Colorado, returned Jan. 4 vs. Ontario and faced a season-high 48 shots making 46 saves... Recalled to Oilers briefly in January and dressed as a back-up for a pair of games while Stuart Skinner welcomed his son... Played his 300th AHL game on Feb. 15 at Colorado... Won 5 straight starts from Mar. 4 through Mar. 17 including his 2nd shutout vs. Henderson on Mar. 17 (30 shots)... Earned wins in 4 of his final 5 starts including a pair of shutouts on Apr. 5 vs. Colorado (27 svs) and Apr. 14 vs. Coachella Valley (29 svs)... Started both of Bakersfield's playoff games with a 3.04 GAA and a .903 SV%.

2021-22: His 2nd full season with Grand Rapids (AHL)... Played 43 games (21-16-6, 2.58, .958)... Won 4 straight games from Oct. 30 to Nov. 12 including a 34-save shutout over Manitoba on Nov. 12... Made a season-high 46 saves on 48 shots vs. Chicago on Nov. 17... Had 2 more 3-game win streaks from Jan. 1 to Jan. 7 and Mar. 11 to Mar. 16... Recalled to Detroit in January and made a pair of appearances including his only win at PIT on Jan 28... Also played at PIT on Mar. 27.

2020-21: Loaned to Vieanna Capitals (ICEHL)... Played 6 games (3-3-0, .919, 1.96) before being recalled by Detroit... Spent majority of season on taxi squad... Played in 6 games for Red Wings (2-1-1, .874, 3.16)... Had back-to-back wins over CBJ on Mar. 27 and 28... Also played 3 games for Grand Rapids (1-1-1, .882, 3.33).

2019-20: Signed with Detroit as a free agent on July 1, 2019... Assigned to Grand Rapids and appeared in 33 games (17-12-6, .903, 2.86 and 3 shutouts)... Made 3 appearances with the Red Wings including his debut on Nov. 29 at PHI.

2018-19: Placed on waivers by Toronto in October, claimed by Philadelphia... Made his Flyers debut and earned his 1st win on Oct. 10 at OTT... Picked up his 4th career shutout with a 31-save performance vs. NYR on Nov. 23... Placed on waivers Nov. 28, claimed by Arizona... Assigned to Tucson in January... Played 4 games for Roadrunners (3-0-0, .889, 3.47)... Made his Arizona debut on Jan. 23 at MTL... Made his 100th NHL appearance on Feb. 5 at NSH... Appeared in 6 games for the Coyotes (0-4-0, .892, 3.60).

2017-18: Left exposed by Colorado and selected by Vegas in Expansion Draft... Traded to Toronto on by Vegas on Oct. 6, assigned to AHL affiliate... Made 1 appearance with Maple Leafs at COL on Dec. 29... Played 33 games for Marlies (21-9-3, .918, 2.31)... Made his Toronto (AHL) debut on Oct. 14 with a win over Providence... Won 8 consecutive games from Nov. 5 to Dec. 15 and another 7 straight from Jan. 6 to Feb. 17... Made 3 appearances in the playoffs (1-0, .956, 1.00) and won a Calder Cup championship.

CALVIN PICKARD 30

27 SVS

SHOOTOUTS	
2022-23 Career	
Most Recent	
PENALTY SHOT	'S
2023-24 Career	
Most Recent	0
OILER FIRSTS FIRSTS	
First GP	
First Win	•
First Shutout	(

	W	L	W %	SA	SVS	SV%
22-23	0	0	0.0	0	0	0.0
reer	6	2	.500	31	25	.760
	DATE		0PP	SA	SVS	RES
st Recent	1/28/20	22	at PIT	3	3	W

PS SVS SV% 2 2 1.000 3 2 .6678

DATE OPP SHOOTER RES 03/03/24 PIT Jansen Harkins S

DILER FIRSTS
FIRSTS DATE GAME

First GP 11/20/2023 EDM 3 at FLA 5 28 SVS First Win 12/10/2023 EDM 4 at NJD 1 25 SVS First Shutout 01/25/2024 EDM 3 vs CHI 0 27 SVS

NHL FIRSTS

FIRSTS DATE **GAME** 23 SVS First GP 10/16/2014 COL 3 at OTT 5 11/22/2014 **17 SVS** First Win COL 4 vs CAR 3 1/14/2014 COL 3 vs NJD 0 **27 SVS** First Shutout

MOSTS MOST RECENTLY

 CATEGORIES
 MOST
 DATE
 TEAM
 GF
 OPP
 GA DETAILS

 Shots faced
 48
 12/18/2014
 COL
 0
 at
 PIT
 1
 47 SVS

 Saves
 47
 12/18/2014
 COL
 0
 at
 PIT
 1

 Goals against
 6 (5x)
 11/29/2019
 DET
 6
 at
 PHI
 1

5 01/25/2024 EDM 3 vs CHI 0

STREAKS MOST RECENTLY

LONGEST PERSONAL

Career shutouts


STREAKS END START T0 2/17/2024 Win streak 12/22/2023 To 6 3/29/2017 5 (2x) 3/18/2017 Losing streak To 149:24 10/18/2014 To 11/26/2014 Shutout sequence

CAREER HIGHS (ONE SEASON)

CATEGORY	CAREER HIGH	SEASON
Games played	50	2016-17
Minutes played	2,820	2016-17
Wins	15	2016-17
Shots faced	1,461	2016-17
Saves	1,321	2016-17
Shutouts	2	2016-17
Save percentage	.932	2014-15

CALVIN PICKARD STATISTICS

CAREER S	TATISTICS		RE	GULA	R SEA	SON					PLA	OFFS					
SEASON	TEAM	LEAGUE	GP	W	L	OT/T	MIN	GA	S0	GAA	GP	W	L	MIN	GA	S0	GAA
2014-15	COLORADO	NHL	16	6	7	3	895	35	0	2.35	-	-	-	-	-	-	-
2015-16	COLORADO	NHL	20	7	6	1	985	42	1	2.56	-	-	-	-	-	-	-
2016-17	COLORADO	NHL	50	15	31	2	2,820	140	2	2.98	-	-	-	-	-	-	-
2017-18	TORONTO	NHL	1	0	0	1	62	4	0	3.83	-	-	-	-	-	-	-
2018-19	PHILADELPHIA	NHL	11	4	2	2	454	31	1	4.01	-	-	-	-	-	-	-
2018-19	ARIZONA	NHL	6	0	4	0	283	17	0	3.61	-	-	-	-	-	-	-
2019-20	DETROIT	NHL	3	0	2	0	165	15	0	5.46	-	-	-	-	-	-	-
2020-21	DETROIT	NHL	6	2	1	1	303	16	0	3.16	-	-	-	-	-	-	-
2021-22	DETROIT	NHL	3	1	1	0	125	9	0	4.30	-	-	-	-	-	-	-
2023-24	EDMONTON	NHL	23	12	7	1	1,296	53	1	2.45	3	1	1	136	5	0	2.21
	NHL TOTALS		139	47	61	11	7,400	362	5	2.93	3	1	1	136	5	0	2.21
	AHL TOTALS (6 team	s)	321	157	114	39	18,738	825	20	2.64	5	1	2	239	8	0	2.01





POSITION: F SHOOTS: L HEIGHT: 6'1" WEIGHT: 190 lbs

DOB: June 24, 2001 BIRTHPLACE: Moscow, RUS

BECAME AN OILER: Via trade with Vancouver for a 4th round selection (via OTT) in 2025 NHL Draft CONTRACT STATUS: Signed through 2025-26

NHL INFO: Vancouver's 1st round selection, 10th overall in the 2019 NHL Draft

PLAYER BIOGRAPHY

2023-24 HIGHLIGHTS

His 3rd NHL season... Skated in 19 games for Vancouver collecting 2 assists... Averaged 10:49 TOI per game while adding 71 hits, 7 takeaways and 3 blocked shots... Had a season-high 7 hits Apr. 13 at EDM... PLAYOFFS: Made his postseason debut in May 16 vs. EDM... Played 2 games averaging 8:32 TOI per game... Dressed in an additional 44 regular season games with Abbotsford tallying 15 goals and 13 assists along with 15 penalty minutes... Ranked 7th in goals and 10th in points... Registered 7 multi-point games, 3 multi-goal outings and 3 game-winners... Notched goals in 3 straight games from Oct. 20 to Oct. 24 (3G)... Racked-up 3 points Jan. 27 at Bakersfield... Also skated in 3 AHL playoff games recording 1 assist.

CAREER HIGHLIGHTS

2022-23: Dressed in 39 games in his 2nd NHL season recording 4 goals and 3 assists... Also contributed 52 hits, 15 blocked shots and 8 takeaways... Logged a season-high 18:42 TOI Oct. 24 vs. CAR... Played his 100th game Feb. 13 vs. DET... Played an additional 28 games in Abbotsford accumulating 7 goals and 11 assists.

2021-22: His 1st NHL season... Dressed in 79 games collecting 14 goals and 12 assists along with 26 penalty minutes and a plus/minus of +7... Ranked 7th in goals, assists and points among Canucks forwards while logging 12:48 TOI per game... Also chipped in with 84 hits (7th), 33 blocked shots (9th) and 32 takeaways (6th)... Made his NHL debut Oct. 13 at EDM... Recorded his 1st NHL goal and point Oct. 15 at PHI (1G)... Potted his 1st of 3 game-winners Nov. 7 vs. DAL (1G)... Tallied a career-high 6 hits Nov. 2 vs. NYR... Scored his 1st career power play goals in back-to back games Apr. 12 vs. VGK (1G) and Apr. 14 vs. ARI (2G, 1A)... Tallied points and goals in 3 consecutive games Apr. 14 to Apr. 18 (4G, 2A).

VASILY PODKOLZIN 92

SHOOTOUTS/PENALTY SHOTS

	2023-24			CAR		
	G	Α	%	G	Α	%
Shootouts	0	0	-	0	1	0.0
Penalty Shots	0	0	-	0	0	-

NHL FIRSTS

LIKOIO	DATE	GAME					
First GP:	10/13/2021	VAN	2	at	EDM	3	7:34 TOI
First Assist:	11/19/2021	VAN	3	VS	WPG	2	1A
First Goal:	10/15/2021	VAN	5	at	PHI	4	1G
First Goal details:	Vs. Carter Ha	art at 2	:36	of pe	riod 2		

MOSTS MOST RECENTLY

CATEGORIES	MOST	DATE	TEAM	GF		0PP	GA	DETAILS
Goals	2	4/14/2022	VAN	7	٧S	ARI	1	2G, 1A
Assists	2	4/7/2022	VAN	5	at	ARI	1	2A
Points	3	4/14/2022	VAN	7	٧S	ARI	1	2G, 1A
Shots on goal	5 (2x)	4/19/2022	VAN	3	٧S	OTT	4	1A
Penalty minutes	5	11/13/2022	VAN	2	at	BOS	5	
Hat tricks	-							
Multi-point game	es 3	4/18/2022	VAN	6	VS	DAL	2	1G, 1A

STREAKS MOST RECENTLY

LONGEST PERSONAL

STREAKS		START	T0	END	DETAILS
Goals	3	4/12/2022	to	4/18/2022	4G, 2A
Assists	2 (2x)	4/14/2022	to	4/18/2022	2A
Points	3	4/12/2022	to	4/18/2022	4G, 2A

CAREER HIGHS (ONE SEASON)

O/ II (
CATEGORY	CAREER HIGH	SEASON
Games played	79	2021-22
Goals	14	2021-22
Assists	12	2021-22
Points	26	2021-22
Penalty minutes	26	2021-22
Plus-minus	7	2021-22
Power play goals	2	2021-22
Power play points	3	2021-22
Shorthanded goals	-	
Shorthanded points	-	
Game-winning goals	3	2021-22
Overtime goals	-	
Shots on net	115	2021-22
Hits	84	2021-22
Blocked shots	33	2021-22
Takeaways	32	2021-22
Faceoffs	19	2021-22
Faceoff wins	8	2021-22

VASILY PODKOLZIN STATISTICS

CAREER S	TATISTICS		REGU	JLAR SE	ASON				PLA	OFFS				
SEASON	TEAM	LEAGUE	GP	G	Α	PTS	PIM	+/-	GP	G	Α	PTS	PIM	+/-
2021-22	VANCOUVER	NHL	79	14	12	26	26	7	-	-	-	-	-	-
2021-22	Abbotsford	AHL	-	-	-	-	-	-	2	1	1	2	0	2
2022-23	VANCOUVER	NHL	39	4	3	7	9	-5	-	-	-	-	-	-
2022-23	Abbotsford	AHL	28	7	11	18	12	2	-	-	-	-	-	-
2023-24	VANCOUVER	NHL	19	0	2	2	8	-4	2	0	0	0	10	1
2023-24	Abbotsford	AHL	44	15	13	28	15	0	3	0	1	1	2	-1
	NHL TOTALS		137	18	17	35	43	-2	2	0	0	0	10	1
	AHL TOTALS		72	22	24	46	27	2	5	1	2	3	2	1





POSITION: F SHOOTS: R HEIGHT: 5'10" WEIGHT: 185 lbs

DOB: December 29, 1986 BIRTHPLACE: Spokane, WA

BECAME AN OILER: Signed as a free agent July 28, 2021

CONTRACT STATUS: Signed through 2024-25

NHL INFO: Undrafted free agent signed by the Carolina Hurricanes in 2015

PLAYER BIOGRAPHY

2023-24 HIGHLIGHTS



@DerekAllenRyan



derekryan86

Appeared in 70 games during his 9th NHL season, 3rd with Edmonton registering 5 goals, 7 assists and 12 points... Finished 4th among Oiler forwards in shorthanded TOI (112:15) and led all players in shorthanded faceoffs (141)... Set a new career high for hits in a season (59)... Matched his career high in shorthanded goals in a season (2)... Tallied his 5th career short-handed goal Nov. 18 at TBL...Recorded points in back-to-back games Dec. 10 vs. NJD (1G) and Dec. 12 vs. CHI (1A)... Potted the shoot-out winner Dec. 30 at LAK... Scored his 80th career goal and notched his 200th NHL point Jan. 16 vs. TOR (1G)... Netted his 6th career short-handed goal Feb. 17 at DAL (1G). **PLAYOFFS:** Played 19 postseason games averaging 8:33 TOI per game with 1 assist... Logged 22:49 shorthanded TOI and key part of an Oilers penalty kill that operated at q 94.1 success rate... Added 10 takeaways and 8 blocked shots.

CAREER HIGHLIGHTS

2022-23: His 8th NHL season, 2nd as an Oiler... Appeared in 80 games posting 13 goals and 7 assists for 20 points along with 28 penalty minutes and a plus/minus of +11... Ranked 6th among forwards in goals, 11th in points, 2nd in blocked shots (42 – careerhigh), 6th in takeaways (43), 5th in total shorthanded TOI (97:53)... Also recorded a career-high in shorthanded goals (2) and hits (54)... Tallied his 1st and 2nd goals of the year in back-to-back games Nov. 1 vs. NSH (1G) and Nov. 3 (1G) vs. NJD... Saw a season-high 16:28 TOI on Dec. 1 at MIN... Collected his 3rd multi-point game as an Oiler on Dec. 7 vs. ARI (1G, 1A) and notched a goal the next game on Dec. 9 vs. MIN (1G) – his 2nd back-to-back tallies of the year... Potted his 5th of the season Dec. 23 at VAN (1G)... Notched his 10th point on Jan. 19 vs. TBL (1A)... Scored his 1st short-handed goal as an Oiler on Feb. 22 at OTT (1G)... Netted his 10th goal on Feb. 17 vs. NYR (1G)... Scored his 12th goal, 2nd shorthanded marker on Mar. 14 vs. OTT (1G) – his most as an Oiler and highest total since 2018-19... Posted his 2nd multi-point game of the season on Apr. 8 at SJS (1G, 1A). PLAYOFFS: Skated in 11 games registering 1 goal and 2 assists and led forwards in plus/minus (+3)... Averaged 11:50 TOI per game and logged 16:05 in total shorthanded TOI... Also contributed 11 hits, 3 blocked shots and 5 takeaways.

2021-22: His 7th NHL season, 1st as an Oiler... Appeared in 75 games recording 10 goals and 12 assists for 22 points... Led all forwards with 38 blocked shots, 2nd in total shorthanded TOI (129:20), 4th in faceoffs (512), 3rd in wins (286)... 2nd in shorthanded faceoffs (113) and wins (78)... Added 38 hits and 26 takeaways... Made his Edmonton debut vs. Vancouver on Oct. 13... Scored his 1st goal as an Oiler vs. CAL on Oct. 16... Picked up his 1st game-winning tally on Dec. 16 vs. CBJ (1G)... Notched his 1st assist as an Oiler vs. CAL on Jan. 22 (1A)... Had points in 3-straight games (1G, 2A) including at MTL on Jan. 29 where he added his 3rd goal of the year... Picked up his 100th career assist at SJS on Feb. 14 during a 3-game point streak which also included his 1st multi-point effort (1G, 1A) on Feb. 17 vs. ANA... Potted his 1st career hat trick at FLA on Feb. 26, the oldest Oiler to do so and added another marker the next game at CAR (1G) on Feb. 27... Notched assists in back-to-back games at CGY on Mar. 7 and vs. WSH on Mar. 9... Played his 400th game Mar. 12 vs. TBL... Collected his 10th assist on Mar. 28 vs. ARI... Notched his 20th point on Apr. 16 vs. VGK... Potted his 10th goal of the year on Apr. 28 vs SJS. PLAYOFFS: Played in 15 games collecting 3 points (1G, 2A)... Ranked 1st in shorthanded faceoffs taken (40), 5th in EVS faceoffs taken (137) and 4th in wins (77)... Saw an average of 11:08 TOI per game, 4th in total shorthanded TOI (29:56).



SHOOTOUTS/PENALTY SHOTS

CAREER 2023-24 % % G G Α Α 5 100.0 2 40.0 Shootouts 1 1 0 0 0 0 Penalty Shots

OILER FIRSTS

GAME FIRSTS DATE

First GP: 10/13/2021 EDM 3 vs. VAN 2s/o 14:58 TOI First Assist: 1/22/2022 EDM 5 vs. CAL 3 First Goal: 10/13/2021 EDM 5 vs. CAL 2 1G

First Goal details: vs. Jacob Markstrom at 13:08 of period 1

NHL FIRSTS

FIRSTS DATE **GAME** First GP: 3/1/2016 CAR 3 at NJD 1 1G First Assist: 11/22/2016 CAR 2 at TOR 2 1A First Goal: 3/1/2016 CAR 3 at NJD 1 1G First Goal details: vs. Cory Schneider at 4:36 of period 2

MOSTS MOST RECENTLY

CATEGORIES MOST DATE **TEAM GF OPP GA DETAILS** Goals 2/26/2022 EDM 4 vs FLA 2 3G 3 (3x) 5/19/2021 CAL 6 vs VAN 2 3A **Assists** Points 3 (5x) 2/26/2022 EDM 4 vs FLA 2 3G 7 1/4/2018 CAR 4 at PIT 0 Shots on goal Penalty minutes 4 (2x) 11/5/2022 EDM 2 vs DAL 6 EDM 4 vs FLA 2 Hat tricks 2/26/2022 3G 1 Multi-point games 32 4/8/2023 EDM 6 at SJS 1 1G, 1A **STREAKS MOST RECENTLY**

LONGEST PERSONAL


STREAKS START TO **END DETAILS** 2 (8x) 2/15/2023 2/17/2023 2G Goals TO 3/21/2017 TO 3/28/2017 5A **Assists** 5 Points 5 (2x) 3/21/2017 TO 3/28/2017 5A

CAREER HIGHS (ONE SEASON)

CATEGORY	CAREER HIGH	SEASON
Games played	81	2018-19
Goals	15	2017-18
Assists	25	2018-19
Points	38 (2x)	17-18, 18-19
Penalty minutes	28	17-18, 22-23
Plus-minus	21	2018-19
Power play goals	4	2016-17
Power play points	8	2016-17
Shorthanded goals	2	22-23, 23-24
Shorthanded points	4	2018-19
Game-winning goals	3	2016-17
Overtime goals	-	
Shots on net	135	2017-18
Hits	59	2023-24
Blocked shots	42	2022-23
Takeaways	54 (2x)	17-18, 18-19
Faceoffs	940	2017-18
Faceoff wins	531	2017-18

DEREK RYAN STATISTICS

CAREER S	STATISTICS		REGU	JLAR SE	ASON				PLAY	OFFS				
SEASON	TEAM	LEAGUE	GP	G	Α	PTS	PIM	+/-	GP	G	Α	PTS	PIM	+/-
2004-07	Spokane	WHL	216	67	100	167	139	-18	10	4	2	6	2	-6
2006-07	Kalamazoo	UHL	3	0	2	2	0	-	-	-	-	-	-	-
2007-11	Alberta	CIS	109	58	88	146	84	52	14	5	13	18	2	13
2011-14	Fehervar AV19	EBEL	158	90	109	199	92	45	22	6	25	31	18	5
2014-15	Orebro HK	SHL	55	15	45	60	18	18	6	0	1	1	2	-1
2015-16	CAROLINA	NHL	6	2	0	2	2	1	-	-	-	-	-	-
2015-16	Charlotte	AHL	70	23	32	55	24	5	-	-	-	-	-	-
2016-17	CAROLINA	NHL	67	11	18	29	22	-8	-	-	-	-	-	-
2016-17	Charlotte	AHL	9	5	8	13	0	4	-	-	-	-	-	-
2017-18	CAROLINA	NHL	80	15	23	38	28	-15	-	-	-	-	-	-
2018-19	CALGARY	NHL	81	13	25	38	24	21	5	1	0	1	2	1
2019-20	CALGARY	NHL	68	10	19	29	10	9	10	0	2	2	0	3
2020-21	CALGARY	NHL	43	2	11	13	16	6	-	-	-	-	-	-
2021-22	EDMONTON	NHL	75	10	12	22	8	-4	15	1	2	3	4	-3
2022-23	EDMONTON	NHL	80	13	7	20	28	11	11	1	2	3	0	3
2023-24	EDMONTON	NHL	70	5	7	12	8	-3	19	0	1	1	8	-9
	NHL TOTALS		570	81	122	203	146	18	60	3	7	10	14	-5
	EDMONTON TOTAL	LS	225	28	26	54	44	4	26	2	4	6	4	Ε



POSITION: F SHOOTS: L HEIGHT: 5'11" WEIGHT: 200 lbs

DOB: May 16, 1992 BIRTHPLACE: Toronto, ON

BECAME AN OILER: Signed as free agent on July 1, 2024

CONTRACT STATUS: Signed through 2024-25

NHL INFO: Carolina's 1st round selection, 7th overall, in the 2010 NHL Draft

PLAYER BIOGRAPHY

2023-24 HIGHLIGHTS

His 14th NHL season and 6th with Buffalo... Skated in 74 games recording 24 goals and 22 assists for 46 points along with 34 penalty minutes while averaging 16:00 TOI per game... Ranked 3rd among Sabres forwards in goals, 5th in assists and 6th in points... Notched his 300th assist Dec. 5 vs DET (1G, 1A)... Recorded 4+ points in a game for the 4th time in his career Jan. 4 at MTL (1G, 3A)... Played his 1,000th NHL game Apr. 2 vs. WSH...

CAREER HIGHLIGHTS

2018-2024 (Buffalo): Traded by Carolina to Buffalo on August 2, 2018... Dressed in 427 games for the Sabres over 6 seasons tallying 153 goals and 138 assists for 291 points... Averaged 16:50 TOI per game, potted 30 power play markers and 18 game-winners including 5 in overtime... Reached a career-high 40 goals in 2018-19 and collected a career-best 82 points in 2022-23 (35-47-82)... 3 of his 5 most productive seasons came in Buffalo reaching 63 points twice in 2018-19 and 2021-22... Made his Buffalo debut Oct. 4 vs. BOS... Recorded his 1st goal and point Oct. 13 at ARI (1G, 1A)... Netted his 5th hat trick Oct. 20 at LAK... Had a career-high 4 goals and 5 points Feb. 13, 2022 at MTL (4G, 1A)... Scored his 300th goal Oct. 31 2022 vs. DET (1G, 2A)... Had 5 points for a 2nd time at MTL on Nov. 22, 2022 (2G, 3A) and notched his 500th point the next night (Nov. 23) at STL (2G).

2010-2018 (Carolina): Played 579 games over 8 seasons scoring 204 goals with 175 assists for 379 points... Ranked 6th in goals, 12th in games played and 20th in assists in Carolina/Hartford franchise history... 98 of his goals came on the power play, 2 in overtime and 28 were game-winners... 3 of his 4 career 82-game campaigns came with Carolina as did 5 of his best 8 goal-scoring performances.... Ranked in the top 5 in points among Carolina forwards in all 8 seasons... Made his NHL debut Oct. 7 at MIN... Recorded his 1st point Oct. 8 vs. MIN (1A)... Potted his 1st goal Oct. 20 at LAK (1G)... Collected 63 points as a rookie in 2010-11 which ranked 2nd among all Hurricanes and was the 1st of 4 times in his career he accumulated 63 points in a season... Earned the Calder Memorial Trophy as the NHL's top rookie in 2011... Racked up his 1st hat trick Dec. 5, 2013 at NSH (3G)... Added his 2nd Jan. 2, 2014 at WSH (3G)... His 3rd came Dec. 11, 2015 at ANA (3G) and his 4th with Carolina was 4 days layer on Dec. 15 at PHI (3G)... Scored his 100th goal Nov. 10, 2014 vs CGY... Netted his 200th goal on Feb. 18, 2018 vs. NJD... Played his 500th game Oct. 14 at WPG (1G).

JEFF SKINNER 53

SHOOTOUTS/PENALTY SHOTS

CAREER 2023-24 % G % G Α Shootouts 0 0 6 36 16.7 2 7 28.6 Penalty Shots 0 0

NHL FIRSTS

FIRSTS DATE **GAME**

10/7/2010 First GP: CAR 4 at MIN 3 16:26 TOI 10/8/2010 CAR 2 vs First Assist: MIN 1 1A First Goal: 10/20/2010 CAR 3 at LAK 4 1G First Goal details: Vs. Jonathan Bernier at 14:39 of period 2

MOSTS MOST RECENTLY

CATEGORIES MOST DATE **TEAM GF OPP GA DETAILS** 4 2/13/2022 BUF 5 at MTL 3 Goals 4G, 1A at CBJ 4 **Assists** 4 12/7/2022 BUF 9 4A 5 (2x) 11/22/2022 BUF 7 at MTL 2 2G, 3A Points 3/13/2014 BUF 2 Shots on goal at CAR 4 1G 13 12/9/2022 BUF 3 vs PIT 4 Penalty minutes 17 1G Hat tricks 7 3/18/2024 BUF 6 at SEA 2 3G Multi-point games 148 3/18/2024 BUF 6 at SEA 2 3G **STREAKS MOST RECENTLY**

LONGEST PERSONAL


STREAKS START TO **END DETAILS** Goals 3/18/2017 3/27/2017 8G, 1A 6 to 4 (2x) 2G, 5A **Assists** 4/16/2022 4/23/2022 to Points 7 (3x) 2/15/2023 To 2/28/2023 5G, 5A

CAREER HIGHS (ONE SEASON)

CAREER HIGH CATEGORY SEASON Games played 82 10-11, 15-16, 17-18, 18-19 40 2018-19 Goals **Assists** 47 2022-23 **Points** 82 2022-23 Penalty minutes 56 2011-12 Plus-minus +15 2022-23 Power play goals 2013-14 11 Power play points 21 2022-23 Shorthanded goals Shorthanded points 7 (2x) Game-winning goals 15-16, 18-19 Overtime goals 3 2018-19 Shots on net 281 2016-17 Hits 70 2010-11 Blocked shots 28 (2x) 10-11, 16-17 Takeaways 93 2017-18 Faceoffs 301 2018-19 Faceoff wins 157 2018-19

JEFF SKINNER STATISTICS

CAREER S	TATISTICS		REG	ULAR SE	ASON				PLAY	OFFS				
SEASON	TEAM	LEAGUE	GP	G	Α	PTS	PIM	+/-	GP	G	Α	PTS	PIM	+/-
2010-11	CAROLINA	NHL	82	31	32	63	46	3	-	-	-	-	-	-
2011-12	CAROLINA	NHL	64	20	24	44	56	-8	-	-	-	-	-	-
2012-13	CAROLINA	NHL	42	13	11	24	26	-21	-	-	-	-	-	-
2013-14	CAROLINA	NHL	71	33	21	54	22	-14	-	-	-	-	-	-
2014-15	CAROLINA	NHL	77	18	13	31	18	-24	-	-	-	-	-	-
2015-16	CAROLINA	NHL	82	28	23	51	38	-2	-	-	-	-	-	-
2016-17	CAROLINA	NHL	79	37	26	63	28	-3	-	-	-	-	-	-
2017-18	CAROLINA	NHL	82	24	25	49	34	-27	-	-	-	-	-	-
2018-19	BUFFALO	NHL	82	40	23	63	36	-	-	-	-	-	-	-
2019-20	BUFFALO	NHL	59	14	9	23	18	-22	-	-	-	-	-	-
2020-21	BUFFALO	NHL	53	7	7	14	14	-11	-	-	-	-	-	-
2021-22	BUFFALO	NHL	80	33	30	63	42	-14	-	-	-	-	-	-
2022-23	BUFFALO	NHL	79	35	47	82	39	15	-	-	-	-	-	-
2023-24	BUFFALO	NHL	74	24	22	46	34	-2	-	-	-	-	-	-
	NHL TOTALS		1,006	357	313	670	451	-130	-	-	-	-	-	-



ST SI POSITIO

STUART SKINNER

POSITION: G CATCHES: L HEIGHT: 6'4" WEIGHT: 206 lbs

DOB: November 1, 1998 BIRTHPLACE: Edmonton, AB

BECAME AN OILER: Edmonton's 3rd round selection, 78th overall, in the 2017 NHL Draft CONTRACT STATUS: Signed through 2025-26

PLAYER BIOGRAPHY

2023-24 HIGHLIGHTS

Started 57 games and appeared in a total of 59 during his 2nd full season as an Oiler going 36-16-5 with a 2.62 GAA, .905 SV% and 2 SO... Established new career highs in starts (57), games played (59), wins (36), shutouts (2), shots against (1,553) and saves (1,406)... His 36 wins were tied for the 3rd most in the NHL... Notched his 1st win of the season Oct. 29 vs. CGY in Heritage Classic... Enjoyed a 3-game win streak from Nov. 11 to Nov. 15... Earned his 1st shutout of the year Nov. 24 at WSH (25 svs) and began a 7-game win streak through Dec. 12 surrendering 12 goals for a 1.70 GAA with a .934 SV% ... Started a career-best and franchise record 12-game win streak on Dec. 22 through Jan. 27 (17 GA, 1.41 GAA, .950 SV%)... Picked up his 2nd shutout of the year Dec. 28 at SJS (28 svs)...Won his 20th game Jan. 18 at SEA (25 svs)... Made his 100th start Feb. 21 vs. BOS... Earned his career-best 30th win Mar. 13 vs WSH... Made his 1st stop on 2nd career penalty shot Mar. 16 vs. Col (J. Drouin) – also made 40 saves on 43 shots, both season-highs... Sealed his 31st win in his 50th game Mar. 21 vs. BUF – 2nd best 50-game win total in Oilers history... Won his 34th game Apr. 5 vs. COL (22 svs) – 4th most wins in a season in team history... Tied Tommy Salo for 3rd most wins in a season (36) Apr. 15 vs. SJS (19 svs). **PLAYOFFS:** Started 23 of team's 25 games with a 14-9 record, 2.45 GAA and .901 SV%... 12 of his wins came on 4 separate 3-game winning streaks... Made 30+ saves 5 times all of which were wins... Earned his 1st career playoff shutout in R1, G4 at LAK... Won his 10th career postseason game R2, G2 at VAN.

CAREER HIGHLIGHTS

2022-23: His 1st full NHL season... Made 50 appearances with 48 starts posting a 29-14-5 record, 2.75 GAA and .914 save percentage... Earned NHL nomination for Calder Memorial Trophy... Set new Oilers record for wins by a rookie goalie (Grant Fuhr, 28)... Faced 40+ shots on 8 occasions, winning 6 times... Made his season debut in relief on Oct. 15 vs. CGY playing 48:44 and stopping all 31 shots he faced... Earned his 1st win of the year at STL on Oct. 26 (37 svs)... Logged 40 saves in a 3-2 win over CGY on Oct. 29... Added another 40-save performance in a 4-2 win on Nov. 12 at FLA... Picked up his 5th win of the year Nov. 28 vs. FLA... Made starts in 5 consecutive games from Dec. 3 to Dec. 12 (3W, 2L)... Made a season-high 47 saves on Dec. 5 at WSH... Notched his first NHL assist on Dec. 15 at STL... Signed a 3-year extension with Edmonton on Dec. 19... Stopped 27 shots for his 10th win on the year on Dec. 21 at DAL... Made 27 saves for his 20th career win on Jan. 21 at VAN... Named to his 1st NHL All-Star Game on Jan. 16... Won his 25th career game on Mar. 6 at BUF (37 svs)... Stopped 29 shots on Mar. 14 for his 20th win of the season vs. OTT and started another 4-game win streak through Mar. 22... Made his 40th career start and picked-up a win on Mar. 18 at SEA (33 svs)... Won his 10th game of March and 1st shutout of the year on Mar. 30 vs. LAK (43 svs) – new Oiler record for wins in a single month... Named NHL Rookie of the Month for March... Posted his 2nd assist of the year on Apr. 13 vs. SJS... Finished season on 6-game win streak (1.50, .952). PLAYOFFS: Started all 12 postseason games and tied Andy Moog with 5 wins as a rookie... Finished with a 3.69 GAA and .883 save percentage... Made his postseason debut on Apr. 17 (R1, G1 vs. LAK)... Earned his 1st win on Apr. 19 (R1, G2 vs. LAK)... Faced a playoff-high 44 shots and made 40 saves in the series-clinching win on Apr. 29 at LAK.

2021-22: Assigned to Bakersfield following training camp... Recalled on Oct. 20... Made his season debut and 2nd career start at DET on Nov. 9... Notched his 1st win of the season vs. WPG on Nov. 18 with 47 saves including 2 stops in his 1st career shootout... Backstopped the club to a 5-2 win over CHI on Nov. 20 for his 1st wins in back-to-back starts... Notched his 3rd victory of the year on Dec. 16 vs. CBJ... Earned his 5th win at MTL on Jan. 29... Picked up the 1st shutout of his career at SJS on Feb. 14 – his 14th career start, setting a new club record for fewest starts needed for a first shutout (Deslauriers 16 gms)... **CONDORS:** Made 35 regular season appearances for Bakersfield with a 22-7-5 record along with 5 shutouts... Also appeared in 5 playoff games (2-3, .911, 2.82)

STUART SKINNER 74

	0		

	W	L	W%	SA	SVS	SV%
2023-24	2	1	.667	9	5	.556
Career	3	3	.500	16	9	.563
	DATE		0PP	SA	SVS	RES
Most Recent	3/9/2	2024	BUF	3	1	L

PENALTY SHOTS

	PS	SVS	SV%	
2022-23	1	1	1.000	
Career	2	1	.500	

RES **SHOOTER** DATE OPP Most Recent 3/16/2024 COL SV J. Drouin

NHL & OILER FIRSTS

First GP	1/31/2021	EDM 8 v	s. OTT	5	33 SVS
First Win	1/31/2021	EDM 8 v	s. OTT	5	
First Shutout	2/14/2022	EDM 3 a	t SJS	0	20 SVS

MOSTS MOST RECENTLY

CATEGORIES	MOST	DATE	TEAM GF	OPP GA DETAILS
Shots faced	50	12/5/2022	EDM 2 vs	WSH3 47 SVS
Saves	47	12/5/2022	EDM 2 vs	WSH3
Goals against	6 (2x)	3/11/2023	EDM 4 at	TOR 7 24 SVS
Career shutouts	2	3/30/2023	EDM 3 vs	LAK 0 43 SVS

STREAKS MOST RECENTLY

LONGEST PERSONAL

STREAKS		START	T0	END
Win streak	12	12/22/2023	To	1/27/2024
Without reg. loss	12	12/22/2023	To	1/27/2024
Losing streak	3 (3x)	11/2/2023	To	11/9/2023
Shutout sequence	111:58	3/28/2023	To	4/4/2023

CAREER HIGHS (ONE SEASON)

CATEGORY	CAREER HIGH	SEASON
Games played	59	2023-24
Minutes played	3,361:21	2023-24
Wins	36	2023-24
Shots faced	1,553	2023-24
Saves	1,406	2023-24
Shutouts	2	2023-24
Save percentage	.914	2022-23

STUART SKINNER STATISTICS

CAREER S	REC	REGULAR SEASON							PLAYOFFS								
SEASON	TEAM	LEAGUE	GP	W	L	OT/T	MIN	GA	S0	GAA	GP	W	L	MIN	GA	S0	GAA
2018-19	Bakersfield	AHL	6	4	2	0	362	18	0	2.99	4	2	1	175	7	0	2.39
2018-19	Wichita	ECHL	41	15	14	4	1,230	119	4	3.16	-	-	-	-	-	-	-
2019-20	Bakersfield	AHL	41	16	17	8	2,267	125	1	3.31	-	-	-	-	-	-	-
2019-20	Wichita	ECHL	3	2	1	0	182	11	0	3.62	-	-	-	-	-	-	-
2020-21	EDMONTON	NHL	1	1	0	0	60	5	0	5.03	-	-	-	-	-	-	-
2020-21	Bakersfield	AHL	31	20	9	1	1,787	71	2	2.38	6	4	2	336	15	0	2.68
2021-22	Bakersfield	AHL	35	22	7	5	2,088	77	5	2.21	5	2	3	298	14	0	2.82
2021-22	EDMONTON	NHL	13	6	6	0	734	32	1	2.62	-	-	-	-	-	-	-
2022-23	EDMONTON	NHL	50	29	14	5	2,904	133	1	2.75	12	5	6	619	38	0	3.68
2023-24	EDMONTON	NHL	59	36	16	5	3,361	147	2	2.62	23	14	9	1,373	56	1	2.45
	NHL TOTALS		123	118	72	36	7,058	317	4	2.69	35	19	15	1,992	94	1	2.83
	AHL TOTALS		113	62	35	12	6,504	291	8	2.68	15	8	6	809	36	0	2.67
	ECHL TOTALS		41	15	14	4	1.230	119	4	3.16	-	-	_	-	-	_	-





TROY STECHER

POSITION: D SHOOTS: R HEIGHT: 5'10" WEIGHT: 185 lbs

DOB: April 7, 1994 BIRTHPLACE: Richmond, BC

BECAME AN OILER: Via trade with Arizona on March 7, 2024

CONTRACT STATUS: Signed through 2025-26

NHL INFO: Undrafted free agent signed by Vancouver in 2016

PLAYER BIOGRAPHY

2023-24 HIGHLIGHTS

Began the season back with Arizona where he signed as free agent the previous season... Skated in 47 games for the Coyotes recording 1 goal and 4 assists along with 24 penalty minutes and a plus/minus of +5... Traded to Edmonton on March 7, 2024... 3rd time in as many seasons he has been moved at the trade deadline... Made his Oilers debut Mar. 13 vs. WSH... Tallied 1st point Mar. 21 vs. BUF (1A)... Played 7 games with Edmonton recording 2 assists, a +4 plus/minus rating and averaging 16:00 TOI... Added 15 hits and 10 blocked shots in that stretch.

CAREER HIGHLIGHTS

2022-23: Signed by Arizona on July 13/22... Appeared in 61 games tallying 7 assists and 29 penalty minutes while logging 16:58 TOI per game... Traded to Calgary on Mar. 3/23... Played 20 games for the Flames (3-4-7).

2021-22: Began his 6th NHL campaign and 2nd season in Detroit... Played 16 games for the Wings notching a goal and an assist before being dealt to the Los Angeles Kings on Mar. 20... Played final 13 regular season games for LAK (1A) averaging 18:33 TOI... **PLAYOFFS:** Played 4 postseason games for Kings against Oilers in Round 1... Recorded 2 goals and 2 assists and logged 16:58 TOI (+4).

2020-21: Signed with Detroit as a free agent on Oct. 10/20... Dressed for 44 games during his 5th NHL season recording 3 goals and 8 assists as well as 12 penalty minutes with a plus/minus of -13... Ranked T-3rd in points among d-men, led in takeaways (9) and added 33 hits and 46 blocked shots ... Made his Red Wings debut during Covid-shortened season on Jan. 14 vs. CAR... Notched his 10 multi-point game Feb. 7 at FLA (2A)... Scored his 1st goal Mar. 11 vs. TBL (1G)... Had the only multi-goal game of his career Apr. 15 vs. CHI (2G).

2016-20: Played 286 games over 5 seasons in Vancouver (11-64-75, 124 PIM, -4)... Signed a 2-year ELC with Canucks on Apr. 13/16... Assigned to Utica following training camp... Recalled Oct. 24/16... Made his NHL debut Oct. 25/16 vs OTT... Recorded his 1st point Nov. 5/16 at TOR (1G)... Scored his 1st goal Nov. 13/16 vs. DAL (1G)... Skated in 71 games as a rookie and led Canucks d-men in points (3-21-24, 25 PIM, -16) while averaging 19:58 TOI per game... Scored the only power-play goal of his career on Jan. 22/17 at CHI... Played his 100th game Jan. 9/19 at WSH... Enjoyed his best season in 2018-19 playing a career-high 78 games tallying 2 goals and 21 assists for 23 points which ranked 2nd among d-men in points – also led d-men in takeaways (42)... Recorded 3 points for the 1st time Feb. 20 vs. BOS (1G, 2A)... Made one playoff appearance with Vancouver in 2019-20 during Covid 'bubble' postseason... Tallied 2 goals and 1 assist with a plus/minus of +9 while logging 16:20 TOI per game.

TROY STECHER 51

DETAILS

SHOOTOUTS/PENALTY SHOTS

CAREER 2023-24 % % G G Α Α 0 Shootouts 0 0 0 0 0 0 0 Penalty Shots

OILER FIRSTS

FIRSTS DATE **GAME**

EDM 7 vs First GP: 3/10/2024 WSH 2 13:33 TOI First Assist: 03/21/2024 EDM 8 vs BUF 3

First Goal: First Goal details:

NHL FIRSTS

FIRSTS DATE **GAME** 10/25/2016 VAN 0 vs OTT 3 22:35 TOI First GP: 11/5/2016 VAN 6 at TOR 6 First Assist: 1A 11/13/2016 VAN 5 vs DAL 4 1G First Goal: First Goal details: vs. Kari Lehtonen at 18:20 of period 3

MOSTS MOST RECENTLY

CATEGORIES MOST DATE **TEAM GF OPP GA DETAILS** Goals 2 4/15/2021 DET 4 vs CHI 1 2G **Assists** 2 (10x) 2/7/2021 DET 4 at FLA 1 2A **Points** 3 2/22/2020 VAN 9 vs BOS 3 1G. 2A Shots on goal 8 12/10/2016 VAN 2 at FLA 4 1A Penalty minutes 12 10/15/2019 VAN 5 vs DET 1 1G Hat tricks Multi-point games 13 3/31/2023 CGY 5 At VAN 4 1G, 1A **STREAKS MOST RECENTLY**

LONGEST PERSONAL STREAKS

Goals **Assists** 3 3/21/2017 3/25/2017 3A to Points 4 10/20/2018 to 10/25/2018 1G, 3A

TO

END

START

CAREER HIGHS (ONE SEASON)

CATEGORY CAREER HIGH SEASON Games played 81 2018-19 5 2019-20 Goals **Assists** 21 (2x) '16-'17, '18-'19 **Points** 2016-17 24 2017-18 Penalty minutes 35 Plus-minus +10 2019-20 Power play goals 1 2016-17 Power play points 8 2016-17 Shorthanded goals 2018-19 1 Shorthanded points 1 (2x) '17-'18, '18-'19 Game-winning goals 1 2022-23 Overtime goals Shots on net 2016-17 125 Hits 111 2017-18 Blocked shots 96 2018-19 Takeaways 42 2018-19 Faceoffs 1 2017-18 Faceoff wins

DI AVOFFC

TROY STECHER STATISTICS

CAREER S	AREER STATISTICS REGULAR SEASON					ASON PLAYOFFS								
SEASON	TEAM	LEAGUE	GP	G	Α	PTS	PIM	+/-	GP	G	Α	PTS	PIM	+/-
2016-17	VANCOUVER	NHL	71	3	21	24	25	-16	-	-	-	-	-	-
2017-18	VANCOUVER	NHL	68	1	10	11	35	-7	-	-	-	-	-	-
2018-19	VANCOUVER	NHL	78	2	21	23	32	+9	-	-	-	-	-	-
2019-20	VANCOUVER	NHL	69	5	12	17	32	+10	17	2	1	3	10	+9
2020-21	DETROIT	NHL	44	3	8	11	12	-13	-	-	-	-	-	-
2021-22	DETROIT	NHL	16	1	1	2	9	-6	-	-	-	-	-	-
2021-22	LOS ANGELES	NHL	13	0	1	1	4	-1	4	2	2	4	0	+4
2022-23	ARIZONA	NHL	61	0	7	7	29	-3	-	-	-	-	-	-
2022-23	CALGARY	NHL	20	3	4	7	15	-3	-	-	-	-	-	-
2023-24	ARIZONA	NHL	47	1	4	5	24	5	-	-	-	-	-	-
2023-24	EDMONTON	NHL	7	0	2	2	8	+4	-	-	-	-	-	-
	NHL TOTALS		494	19	91	110	225	-21	21	2	3	7	10	+13

DEOLU AD CEACON







POSITION: D SHOOTS: R HEIGHT: 6'0" WEIGHT: 174 lbs

DOB: February 11, 2005 BIRTHPLACE: Waterloo, ON

BECAME AN OILER: Edmonton's 2nd round selection, 56th overall, in the 2023 NHL Draft CONTRACT STATUS: Signed through 2026-27

PLAYER BIOGRAPHY

CAREER HIGHLIGHTS

2023-24: Dressed for 14 games for the Barrie Colts before being sidelined by injury for the season... Collected 4 goals and 5 assists along with 12 penalty minutes.

2022-23: His 2nd season with the OHL's Barrie Colts... Dressed for 66 games recording 11 goals and 36 assists for 47 points as well as 39 penalty minutes and a plus/minus of -4... Ranked 3rd in goals, 2nd in assists and 3rd in points among Barrie d-men... Posted 12 multi-point games including a pair of 3-point efforts... Enjoyed a 5-game point streak from Oct. 27 through Nov. 10 (3G, 4A) including a 3-point outing vs. Owen Sound on Oct. 27 (1G, 2A)... Potted his 1st career shorthanded goal on Nov. 10 vs. Hamilton (1G)... Picked up points in another 6-consecutive games from Dec. 11 through Dec. 30 including back-to-back multi-point games on Dec. 11 at Oshawa (1G, 1A) and Dec. 13 vs. Sudbury (2A)... Notched 3 points for a 2nd time at Owen Sound on Dec. 30 (1G, 2A)... Posted points in another 4 straight games from Mar. 5 through Mar. 15 (1G, 3A)... Tallied another 5 points over 13 playoff games... Collected his 1st career postseason point on Mar. 30 vs. Hamilton (1A)... Scored his 1st goal on Apr. 10 at Hamilton (1G).

2021-22: Originally drafted by Barrie with the 19th pick in the 2021 OHL Priority Selection... Skated in 61 games during his debut OHL season... Registered 5 goals and 11 assists for 16 points with 30 penalty minutes and a plus/minus of -3... Ranked 4th in points among Colts d-men, T-4th in goals and 5th in assists... Made his OHL debut on Oct. 7 vs. Niagara... Recorded his 1st point on Oct. 17 at North Bay (1A)... Collected his 1st multi-point game on Dec. 18 at Ottawa (2A)... Scored his 1st OHL goal on Jan. 18 vs. Sudbury (1G)... Potted his 1st powerplay marker on Feb. 25 at Sudbury (1G)... Made his playoffs debut on Apr. 22 at Mississauga... Played 6 games, registered 4 shots on goal.

BEAU AKEY STATISTICS

CAREER S	TATISTICS	REGU	JLAR SE	ASON				PLAY	PLAYOFFS					
SEASON	TEAM	LEAGUE	GP	G	Α	PTS	PIM	+/-	GP	G	Α	PTS	PIM	+/-
2021-22	Barrie	OHL	61	5	11	16	30	-3	6	0	0	0	2	-1
2022-23	Barrie	OHL	66	11	36	47	39	-4	13	2	3	5	2	-7
2023-24	Barrie	OHL	14	4	5	9	12	4	-	-	-	-	-	-
	OHL TOTALS		141	20	52	72	81	-3	19	2	3	5	4	-8



DOB: January 16, 2000 BIRTHPLACE: Hammarö, Sweden

BECAME AN OILER: Signed 2-year ELC with Oilers on Mar. 22, 2023

CONTRACT STATUS: Signed through 2024-25

NHL INFO: Undrafted Free Agent

PLAYER BIOGRAPHY

CAREER HIGHLIGHTS


2023-24: Spent majority of the season with the Fort Wane Komets dressing in 51 games recording 12 goals and 30 assists for 42 points as well as 26 penalty minutes... Ranked 5th in points and 8th in goals among all Komets skaters... Skated in 12 games for Bakersfield... Recorded his 1st AHL point Nov. 14 at Calgary (1A)... Scored his 1st goal Feb. 28 vs. Tucson (1G, 1A).

2022-23: Played his 4th and final season at UMass-Lowell, 1st as team captain... Skated in 36 games recording 12 goals and 15 assists for 27 points along with 12 penalty minutes and a plus/minus of +7... Matched his career-high in goals and posted his 2nd best assist total... Ranked 1st among forwards in games-played, goals, assists and points... Signed an entry-level contract with Oilers on March 22, 2023... Joined the Bakersfield Condors and made his AHL debut on Mar. 25 at San Jose... Did not record a point over 6 games, finished with 4 shots and +1.

2018-23: Enjoyed productive seasons and various levels of Swedish junior leagues before coming to North America in the later stages of the 2018-19 campaign and playing for the USHL's Sioux Falls Stampede... Played 37 games recording 5 goals and 11 assists with 4 penalty minutes and a plus/minus of +18... Added 2 goals and 2 assists over 10 playoff games... Committed to UMass-Lowell for the 2019-20 season and played 114 games for the River Hawks over 4 years tallying 36 goals and 53 assists for 89 points as well as 34 penalty minutes and a plus/minus of +27.

CARL BERGLUND STATISTICS

CAREER S	TATISTICS		REGULAR SEASON				PLAYOFFS							
SEASON	TEAM	LEAGUE	GP	G	Α	PTS	PIM	+/-	GP	G	Α	PTS	PIM	+/-
2016-19	Farjestad BK J20	J20 SuperElit	59	20	29	49	10	12	-	-	-	-	-	-
2018-19	Sioux Falls	USHL	37	5	11	16	4	18	10	2	2	4	0	3
2019-20	UMass-Lowell	NCAA	34	12	11	23	12	12	-	-	-	-	-	-
2020-21	UMass-Lowell	NCAA	11	3	8	11	2	-1	-	-	-	-	-	-
2021-22	UMass-Lowell	NCAA	33	9	19	28	8	9	-	-	-	-	-	-
2022-23	UMass-Lowell	NCAA	36	12	15	27	12	7	-	-	-	-	-	-
2022-23	Bakersfield	AHL	6	0	0	0	0	-	-	-	-	-	-	-
2023-24	Bakersfield	AHL	12	1	3	4	2	7	-	-	-	-	-	-
	AHL TOTALS		18	1	3	4	2	8	-	-	-	-	-	-
	NCAA TOTALS		114	36	53	89	34	27	-	-	-	-	-	-



POSITION: D SHOOTS: R HEIGHT: 6'5" WEIGHT: 220 lbs

DOB: January 21, 1994 BIRTHPLACE: London, ON

BECAME AN OILER: Signed as free agent on July 1, 2024

CONTRACT STATUS: Signed through 2026-27

NHL INFO: Florida's 6th round selection, 152nd overall, in the 2013 NHL Draft

PLAYER BIOGRAPHY

2023-24 HIGHLIGHTS

His 6th NHL season and 2nd with Arizona... Skated in 51 games collecting 3 goals and 7 assists along with 75 penalty minutes... Set career-highs in points (10) and assists... Ranked 2nd among Coyotes defencemen in hits (112) and 4th in blocked shots (85)... Averaged 14:45 TOI per game with a season-high 21:13 vs. NSH on Mar. 28 (1A)... Played his 250th game on Nov. 20 vs. LAK... Scored his 10th career goal vs. VGK on Apr. 5 (1G).

CAREER HIGHLIGHTS


2022-23: His 5th NHL season... Signed by Arizona on July 13, 2022... Saw action in a career-high 68 games for the Coyotes with a career-best 4 goals as well as 3 assists and 87 penalty minutes... Led all Arizona d-men with 152 hits – career high and ranked 2nd in blocked shots (118)... Made his Coyotes debut Oct. 13 at PIT... Scored his 1st goal Oct. 15 at BOS (1G)... Saw an average of 15:46 TOI per game with a season-high 23:02 vs. WPG on Oct. 28... Played his 200th game on Dec. 27 vs. COL.

2020-22: Acquired by Ottawa from Florida on October 2, 2022... Played 72 games for the Sens over 2 seasons tallying 7 assists as well as 62 penalty minutes... Saw an average of 14:03 TOI per game... Made his Sens debut on Jan. 15/2021 vs. TOR... Played his 100th NHL game on Jan. 28/2021 at VAN... Traded to Boston on Mar. 21/2022... Played 6 regular season games for the Bruins and made one postseason appearance.

2018-20: Originally drafted by Florida Panthers (6th round, 152nd overall) in 2013... Played 93 games for Florida over 2 seasons registering 4 goals and 6 assists along with 67 penalty minutes... Logged an average of 13:22 TOI per game ... Made his NHL debut Jan. 18/2019 vs. TOR... Scored his 1st NHL goal Mar. 10/2019 vs. DET (1G).

JOSH BROWN STATISTICS

CAREER S	STATISTICS	REGULAR SEASON						PLAYOFFS						
SEASON	TEAM	LEAGUE	GP	G	Α	PTS	PIM	+/-	GP	G	Α	PTS	PIM	+/-
2018-19	FLORIDA	NHL	37	1	1	2	28	-3	-	-	-	-	-	-
2019-20	FLORIDA	NHL	56	3	5	8	39	1	2	0	0	0	0	-
2020-21	OTTAWA	NHL	26	0	1	1	30	-1	-	-	-	-	-	-
2021-22	OTTAWA	NHL	46	0	6	6	32	-6	1	0	0	0	0	-2
2021-22	BOSTON	NHL	6	0	0	0	5	2	-	-	-	-	-	-
2022-23	ARIZONA	NHL	68	4	3	7	87	-18	-	-	-	-	-	-
2023-24	ARIZONA	NHL	51	3	7	10	75	2	-	-	-	-	-	-
	NHI TOTALS		290	11	23	34	296	-26	3	0	0	0	0	-2





POSITION: F SHOOTS: L HEIGHT: 5'10" WEIGHT: 175 lbs

DOB: June 20, 1994 BIRTHPLACE: Pickering, ON

BECAME AN OILER: Signed as a free agent on July 1, 2023

CONTRACT STATUS: Signed through 2024-25

NHL INFO: Originally signed by Edmonton as free agent on May 7, 2016

PLAYER BIOGRAPHY

CAREER HIGHLIGHTS

2023-24: Spent the season with the Bakersfield Condors... Skated in 43 games collecting 13 goals and 24 assists along with 31 penalty minutes... Ranked 4th in goals and assists among all Condors and 5th in points... Enjoyed a 4-game point streak from Nov. 29 through Dec. 8 with 3 consecutive 3-point outings (2G, 8A).


2022-23: His 9th NHL season and 1st with Pittsburgh after signing with the Penguins on July 13, 2022... Played 4 games for the Pens making his debut on Oct. 24 at EDM... Played and additional 65 games in Wilkes-Barre/Scranton (AHL) collecting 22 goals and 31 assists for 53 points and 47 penalty minutes... Ranked 3rd in goals, 2nd in assists and 2nd in points among forwards.

2021-22: Signed a 1-year extension on July 27, 2021 in advance of his 2nd season in Buffalo and 8th as a pro... Skated in 18 games tallying 2 goals and 3 assists along with 4 penalty minutes... Saw a season-high 20:09 TOI at SEA on Nov. 4... Notched his 90th career point (1A) on Nov. 12 vs. EDM.

2020-21: Signed a 1-year deal with Arizona on Dec. 21, 2020 in advance of the 56- game covid-shortened season... Played 27 games for the Coyotes recording 1 goal and 6 assists... Made his Arizona debut on Jan. 14... Scored his lone goal on Feb. 26... Averaged 12:26 TOI per game before being placed on waivers in April and subsequently claimed by Buffalo... Played 11 games for the Sabres making his debut Apr. 20 vs. BOS... Potted a pair of goals at PIT on May 6 (2G).

DRAKE CAGGIULA STATISTICS

CAREER S	TATISTICS		REGULAR SEASON						PLAYOFFS					
SEASON	TEAM	LEAGUE	GP	G	Α	PTS	PIM	+/-	GP	G	Α	PTS	PIM	+/-
2012-16	Univ. North Dakota	NCAA	162	62	65	127	173	67	-	-	-	-	-	
2016-17	EDMONTON	NHL	60	7	11	18	16	3	13	3	0	3	25	Е
2017-18	EDMONTON	NHL	67	13	7	20	37	-13	-	-	-	-	-	-
2018-19	EDMONTON	NHL	29	7	4	11	16	-8	-	-	-	-	-	-
2018-19	CHICAGO	NHL	26	5	7	12	12	3	-	-	-	-	-	-
2019-20	CHICAGO	NHL	40	9	6	15	32	-3	8	1	2	3	2	Е
2020-21	ARIZONA	NHL	27	1	6	7	15	-1	-	-	-	-	-	-
2020-21	BUFFALO	NHL	11	2	1	3	4	-5	-	-	-	-	-	-
2021-22	BUFFALO	NHL	18	2	3	5	4	-4	-	-	-	-	-	-
2022-23	PITTSBURGH	NHL	4	0	0	0	0	-1	-	-	-	-	-	-
2022-23	W-Barre/Scran	AHL	65	22	31	53	47	-5	-	-	-	-	-	-
2023-24	Bakersfield	AHL	43	13	24	37	31	-1	-	-	-	-	-	-
	NHL TOTALS		282	46	45	91	136	-29	21	4	2	6	27	Е
	EDMONTON TOTALS			27	22	49	69	-18	13	3	0	3	25	E



POSITION: D SHOOTS: R HEIGHT: 5'10" WEIGHT: 198 lbs DOB: April 13, 1994 BIRTHPLACE: Orland Park, IL

BECAME AN OILER: Signed as free agent on July 1, 2024 CONTRACT STATUS: Signed through 2024-25

NHL INFO: Washington's 5th round selection, 137th overall, in the 2012 NHL Draft

PLAYER BIOGRAPHY

2023-24 HIGHLIGHTS

Re-signed with Seattle in July... Assigned to Coachella (AHL) following training camp... Skated in 70 games collecting 9 goals and 25 assists for 34 points with 66 penalty minutes and a plus/minus of +12... Led Firebird d-men in goals, ranked 2nd in points... His 2nd most games played in a season since 2014-25 and 3rd best goal performance... 4 of his goals came on the power play, tying the 2nd most of his career... Collected 7 multi-point outings including a 3-point night Feb. 10 vs. Henderson (3A)... Played another 18 games in the Calder Cup playoffs recording 1 goal and 6 assists with 8 penalty minutes.

CAREER HIGHLIGHTS

2022-23: Dressed in 63 games for Providence (AHL) tallying 6 goals and 38 assists for a career-high 44 points... Led Bruin d-men in points and assists, 2nd in goals... Potted his lone game-winner on the year Nov. 6 at Bridgeport (1G)...

Enjoyed 10 multi-point games including back-to-back 3-assist nights Mar. 12 vs. Hershey (3A) and Mar. 15 vs. Syracuse (3A)... Enjoyed a run from Mar. 11 through Mar. 26 that saw him notch points in 6 of 7 games (2G, 8A)... Played one game for Boston on Apr. 9 seeing 16:54 TOI and going +3 on the night.


2021-22: Signed with Seattle Kraken on August 4, 2021... Assigned to Charlotte following training camp... Played 59 games with the Checkers leading d-men in goals (10), ranking 3rd in assists (22) and 2nd in points (32)... Scored a career-high 5 power play goals and added his 2nd shorthanded AHL marker Jan. 22 vs. Lehigh Valley... Had 4 separate 3-game point streaks during the year and 6 multi-point games including a career-high 4-point night Feb. 20 vs. Cleveland (4A).

2020-21: Divided his time between New Jersey and Binghamton during a Covid-limited regular season... Saw action in 11 games for the Devils for his 6th NHL season (1-1-2) as well as another 13 AHL games recording 6 assists.

2019-20: Signed a 2-year extension with New Jersey on July 16, 2019... Played 29 games for the Devils registering 1 goal and 5 assists... Added 27 hits, 39 blocked shots and 5 takeaways... Averaged 14:25 TOI per game with a season-high 18:34 on Nov. 11 at WSH (1A)... Also skated in 3 games with Binghamton (AHL).

CONNOR CARRICK STATISTICS

CAREER S	TATISTICS		REGULAR SEASON						PLAYOFFS					
SEASON	TEAM	LEAGUE	GP	G	Α	PTS	PIM	+/-	GP	G	Α	PTS	PIM	+/-
2013-14	WASHINTON	NHL	34	1	5	6	23	-9	-	-	-	-	-	-
2015-16	WASHINGTON	NHL	3	0	0	0	0	-2	-	-	-	-	-	-
2015-16	TORONTO	NHL	16	2	2	4	15	-3	-	-	-	-	-	-
2016-17	TORONTO	NHL	67	2	6	8	51	8	6	0	0	0	4	-
2017-18	TORONTO	NHL	47	4	8	12	27	5	-	-	-	-	-	-
2018-19	DALLAS	NHL	14	1	3	4	17	-7	-	-	-	-	-	-
2018-19	NEW JERSEY	NHL	20	1	6	7	6	-6	-	-	-	-	-	-
2019-20	NEW JERSEY	NHL	29	1	5	6	17	-6	-	-	-	-	-	-
2020-21	NEW JERSEY	NHL	11	1	1	2	5	-2	-	-	-	-	-	-
2022-23	BOSTON	NHL	1	0	1	1	0	3	-	-	-	-	-	-
	NHL TOTALS		242	13	37	50	157	-19	6	0	0	0	4	-
	AHL TOTALS (7 teams)		350	45	148	193	398	32	54	10	24	34	42	14





CONNOR CLATTENBURG

POSITION: F SHOOTS: L HEIGHT: 6'2" WEIGHT: 197 lbs

DOB: May 2, 2005 BIRTHPLACE: Ottawa, ON

BECAME AN OILER: Edmonton's 5th round selection, 160th overall, in the 2024 NHL Draft **CONTRACT STATUS:** Unsigned NHL Draft selection

PLAYER BIOGRAPHY


CAREER HIGHLIGHTS

2023-24: His 2nd OHL season... Began the season with Soo Greyhounds dressing in 30 games recording 4 goals and 8 assists along with 51 penalty minutes... Traded to Flint on Jan. 7... Made his Firebirds debut Jan. 10 vs. Owen Sound (1A)... Notched 3 points for the 1st time Mar. 2 vs. London (1G, 2A)... Dressed for 30 games for Flint collecting 9 goals and 8 assists as well as 28 penalty minutes... Added another goal and assists over 4 playoff appearances.

2022-23: Picked in the 10th round (199th overall) by Soo Greyhounds in OHL Priority Selection... Skated in 56 games as a rookie tallying 2 goals and 8 assists with 115 penalty minutes... Made his OHL debut Sep. 30 vs. North Bay... Notched his 1st goal and point Oct. 30 at Ottawa (1G)... Tallied his 1st multi-point effort Feb. 12 vs. Sarnia (2A).

CONNOR CLATTENBURG STATISTICS

CAREER S	STATISTICS		REGULAR SEASON						PLA	OFFS				
SEASON	TEAM	LEAGUE	GP	G	Α	PTS	PIM	+/-	GP	G	Α	PTS	PIM	+/-
2022-23	Sault Ste. Marie	OHL	56	2	8	10	115	-10	-	-	-	-	-	-
2023-24	Sault Ste. Marie	OHL	30	4	8	12	51	3	-	-	-	-	-	-
2023-24	Flint	OHL	30	9	8	17	28	-2	4	1	1	2	8	-2
	OHI TOTALS		116	15	24	30	19%	-0		1	1	2	Ω	-2





POSITION: G CATCHES: L HEIGHT: 6'3" WEIGHT: 185 lbs

DOB: February 4, 2005 BIRTHPLACE: Burlington, ON

BECAME AN OILER: Edmonton's 6th round selection, 184th overall, in the 2023 NHL Draft **CONTRACT STATUS:** Unsigned NHL Draft selection

PLAYER BIOGRAPHY

CAREER HIGHLIGHTS

2023-24: Saw action in a career-high 54 games for Flint with a 25-26-2 record... Sported a .868 SV% with a 3.73 GAA over 3,124 minutes... Started all 4 of the Firebirds' postseason games going 0-3-1 with a 3.14 GAA and .894 SV%... Had 3 separate 3-game winning streaks... Made a season-high 41 saves while facing a season-high 43 shots vs. Saginaw Mar. 6... Recorded a GAA of 1.00 or less in 5 games and 2.00 or less in 10 games.

2022-23: Started 32 games during his 1st full season with the OHL's Flint Firebirds... Recorded 17 wins and 10 losses with a 3.91 GAA and a .874 SV%... Won his 1st start of the year over Guelph on Oct 7... Had a 4-game win streak from Oct. 29 through Nov. 25... Won 7 straight starts from Feb. 11 to Mar. 8... Made a season-high 41 saves on 42 shots vs. Windsor on Mar. 3... Started all 7 of Flint's postseason games going 3-4 with one loss coming in OT... Registered a 3.24 GAA and an .896 SV%... Earned his 1st career playoff win on Apr. 3 vs. Saginaw... Secured his 2nd win and made a playoff-high 38 saves on 40 shots on Apr. 7 at Saginaw... Flint's 3rd round selection, 57th overall in the 2021 OHL Priority Selection.

2021-22: Made his OHL debut in a relief appearance on Oct. 27 vs. Saginaw stopping all 4 shots he faced... Made his first OHL start and picked up his first OHL win on Jan. 29 vs. Saginaw, stopping 26 of 28 shots... His 2nd win came in a relief appearance on Feb. 11 vs. Guelph stopping 20 of 21 shots... Finished the year with a 3.63 GAA and .883 SV% over 8 appearances.

NATHAN DAY STATISTICS

CAREER STATISTICS				REGULAR SEASON									PLAYOFFS					
SEASON	TEAM	LEAGUE	GP	W	L	Т	MIN	GA	S0	GAA	GP	W	L	MIN	GA	SO GAA		
2021-22	Flint	OHL	8	2	3	0	298	18	0	3.63	1	0	0	9	2	0 13.85		
2022-23	Flint	OHL	32	17	10	0	1,659	108	0	3.91	7	3	4	408	22	0 3.24		
2023-24	Flint	OHL	54	25	26	1	3,124	194	0	3.73	4	0	4	248	13	0 3.14		
	OHL TOTALS		94	44	39	2	5,081	320	0	3.78	12	3	8	665	37	0 3.34		



POSITION: G CATCHES: L HEIGHT: 6'2" WEIGHT: 207 lbs DOB: June 20, 1994 BIRTHPLACE: Rancho Cucamonga, NB

BECAME AN OILER: Signed as a free agent on July 1, 2024

CONTRACT STATUS: Signed through 2024-25

NHL INFO: Undrafted free agent signing by Chicago in 2017

PLAYER BIOGRAPHY

2023-24 HIGHLIGHTS

Signed as a free agent with the Winnipeg Jets... Assigned to Manitoba (AHL) following camp and appeared in 32 games equaling his AHL career-high... Went 11-19-1 with a 3.55 GAA and .872 SV%... Made his Manitoba debut Oct. 15 with a win over Calgary (24 svs)... Had back-to-back wins on Oct. 21/28, Dec. 1/3 and Feb. 24 and Mar. 3.

CAREER HIGHLIGHTS

2022-23: Signed 1-year contract with Vancouver on July 13... Began season with Abbotsford (AHL)... Made 9 appearances (6-3-0) with a 3.39 GAA and an .888 SV%... Recalled to Vancouver in December... Made his 1st start Dec. 5 vs MTL earning a 15-save win... Made a career high 20 appearances with 18 starts with a career-best 10 wins... Finished season with a 3.28 GAA and .882 SV%.

2021-22: Appeared in 8 games with 6 starts in his 4th NHL season with Chicago (1-4-1)... Spent most of the season with Rockford seeing action in 22 games (11-9-2) with a 3.04 GAA, .905 SV% and 1 shutout... Won 3 straight starts from Feb. 11 through Feb. 16... Had at least a .900 SV% in 13 games.

2020-21: Played in 10 total games between Chicago (1-3-1) and Rockford (2-2-0) during Covid-reduced season... Had a .902 SV% and 3.59 GAA with the 'Hawks.

2019-20: Played a career-high 32 games for Rockford in a pandemic-shortened season going 16-13-1... His 16 wins is his AHL career-high... Won 4-straight from Dec. 3 through Dec. 20... Earned his 1st AHL shutout Jan. 19 with a 34 save performance over the Chicago Wolves... Picked up his 2nd shutout on Feb. 21 vs. San Antonio (28 svs) and his 3rd on Mar. 6 vs. Grand Rapids (34 svs).

2018-19: Divided his time between Chicago and Rockford... Played 16 games for the Blackhawks with 14 starts... Had a 6-4-3 record with 3.61 GAA and a .908 SV%... Made his 1st start Dec. 21 at COL and won 3 straight through Dec. 29... Also strung together 3 consecutive wins over WSH, MIN and VAN Jan. 20 to Feb. 7... Made 26 starts with Rockford (13-8-8) with a .922 SV% and 2.48 GAA.

2017-18: Signed a 2-year ELC with Chicago on July 28... Began season with Rockford (AHL) and made 28 starts (17-17-4) with a 2.72 GAA and .900 SV%... Also started 10 games for the Indy Fuel (ECHL) going 1-7-2 with a 4.12 GAA and .887 SV%... Also made 10 post season starts for Rockford (7-3-1)... Made his NHL debut Mar. 29 vs WPG earning his 1st win (25 svs)... Made his 2nd start the next night at COL taking his first loss (31 svs).

COLLIN DELIA STATISTICS

CAREER S		REGULAR SEASON							PLAYOFFS								
SEASON	TEAM	LEAGUE	GP	W	L	OT/T	MIN	GA	S0	GAA	GP	W	L	MIN	GA	S0	GAA
2017-18	CHICAGO	NHL	2	1	1	0	106	7	0	3.96	10	7	3	0	26	0	2.34
2018-19	CHICAGO	NHL	16	6	4	3	831	50	0	3.61	-	-	-	-	-	-	-
2020-21	CHICAGO	NHL	6	1	3	1	334	20	0	3.59	-	-	-	-	-	-	-
2021-22	CHICAGO	NHL	8	1	4	1	343	22	0	3.85	-	-	-	-	-	-	-
2022-23	VANCOUVER	NHL	20	10	6	2	1,135	62	0	3.28	-	-	-	-	-	-	-
	NHL TOTALS		52	19	18	7	2,749	161	0	3.51	-	-	-	-	-	-	-
	AHL TOTALS (3 teams)			76	61	12	8,876	441	5	2.98	10	7	3	0	26	0	2.34





CAM DINEEN

POSITION: D SHOOTS: L HEIGHT: 5'11" WEIGHT: 190 lbs
DOB: June 19, 1998 BIRTHPLACE: Toms River, NJ

BECAME AN OILER: Acquired from Arizona w/ Nick Bjugstad on Mar. 2, 2023 CONTRACT STATUS: Signed through 2025-26

NHL INFO: Arizona's 3rd round selection, 68th overall in the 2016 NHL Draft

PLAYER BIOGRAPHY

2023-24 HIGHLIGHTS

His 1st season with Bakersfield and 6th AHL season... Dressed in 58 games tallying 5 goals and 20 assists with 18 penalty minutes... Ranked 3rd in points and assists, T-4th in goals among d-men... Had points in 5 straight appearances Nov. 14 through Nov. 29 (4G, 2A)... Netted his 1st of 2 power play markers and had a season-high 9 shots along with 6 penalty minutes Nov. 14 at Calgary... Notched his 100th career AHL point on Mar. 13 at Abbotsford (1A)... Recalled to Edmonton following Bakerfield's 2-game playoff appearance... Signed a 2-year extension with Edmonton on June 28, 2024.

CAREER HIGHLIGHTS

2022-23: Began his 5th AHL campaign with Tucson and played 50 games recording 4 goals and a career-high 31 assists before being traded to Edmonton on Mar. 1, 2023, along with Nick Bjugstad in exchange for Michael Kesselring and a 3rd round 2023 draft pick... Reported to the Bakersfield Condors and made his debut on Mar. 3 vs. CV... Played 19 games for the Condors posting a pair of goals and 10 assists for 12 points... Notched his 8th multi-point outing and 1st as points as a Condor on Mar. 8 vs. TEX (2A)... Scored his 1st goal and picked up his 10th multi-point game Mar. 31 against his former club (1G, 1A)... Added another multi-assist game Apr. 7 at HSK... Recalled to Edmonton on Apr. 26 after appearing both of Bakersfield's post season games.


2021-22: Began his 4th pro season with Tucson before being called up by the Coyotes on Oct. 27... Made his NHL debut on Nov. 5 at ANA (16:50 TOI)... Recorded his 1st point on Nov. 20 vs. DET (1A)... Enjoyed his 1st multi-point game Dec. 11 at PHI (2A)... Played 14 games through Jan. 8 before being returned to Tucson... Recalled again Mar. 14 and skated in 20 more games finishing the season with 34 appearances and 7 assists... Logged an average of 15:38 TOI per game and saw a season-high 21:57 on Mar. 27 at WPG... Recorded a season-high 4 hits vs. ANA on Apr. 1... Skated in 21 games with the Roadrunners potting 3 goals along with a careerhigh 16 assists for 19 points... Notched 3-point efforts in back-to-back games Feb. 5 at SD (3A) and Feb. 7 at SD (1G, 2A).

2020-21: Played 22 games in the pandemic-shortened season... Tallied 3 goals and 7 assists for 10 points with 4 penalty minutes and a plus/minus of -14... Led Roadrunner d-men in goals, 3rd in assists and tied for 2nd in points.

2019-20: His 2nd AHL season again appearing in 57 games posting 5 goals and 9 assists for 14 points along with 12 penalty minutes and a plus/minus of +7... Ranked 3rd in goals and 4th in points among d-men... Had a 3-game point run from Oct. 6 through Oct. 18 (3A)... Recorded his 2nd AHL multi-point game on Dec. 3 vs. COL (1G, 1A).

CAM DINEEN STATISTICS

CAREER S		REGU	JLAR SE	ASON		PLAY	PLAYOFFS							
SEASON	TEAM	LEAGUE	GP	G	Α	PTS	PIM	+/-	GP	G	Α	PTS	PIM	+/-
2015-18	N.Bay/Sar	OHL	162	39	98	137	36	12	23	1	11	12	0	-7
2018-19	Tucson	AHL	57	3	9	12	6	-4	-	-	-	-	-	-
2019-20	Tucson	AHL	57	5	9	14	12	7	-	-	-	-	-	-
2020-21	Tucson	AHL	22	3	7	10	4	-14	1	0	0	0	0	-1
2021-22	Tucson	AHL	21	3	16	19	6	-14	-	-	-	-	-	-
2021-22	ARIZONA	NHL	34	0	7	7	4	-16	-	-	-	-	-	-
2022-23	Tucson	AHL	50	4	31	35	14	-5	-	-	-	-	-	-
2022-23	Bakersfield	AHL	19	2	10	12	0	-1	2	0	1	1	0	-2
	NHL TOTALS		34	0	7	7	4	-16	-	-	-	-	-	-
	AHL TOTALS		226	20	82	102	42	-31	3	0	1	1	0	-3



POSITION: D SHOOTS: L HEIGHT: 6'1" WEIGHT: 190 lbs

DOB: March 25, 1998 BIRTHPLACE: Ortonville, MI

BECAME AN OILER: Signed as free agent on July 1, 2023

CONTRACT STATUS: Signed through 2024-25

NHL INFO: Undrafted free agent signed by the Dallas Stars on Sept. 13, 2018

PLAYER BIOGRAPHY

2023-24 HIGHLIGHTS

His 1st season with Edmonton... Assigned to Bakersfield following training camp.... Skated in 62 games for the Condors recording 10 goals and 22 assists for 32 points along with 32 penalty minutes and a plus/minus of +8... Ranked 1st among d-men in goals, 2nd in assists and points... Enjoyed a 4-game point streak to start the season (4A)... Played his 300th AHL game on Nov. 21 vs. Henderson... Added a 7-game personal point run from Nov. 29 thru Jan. 13 including a 5-game goal streak (6G, 3A)... Tied his career-high with 2 game-winners coming Dec. 30 at San Jose (2G) and Jan. 13 vs. San Jose... Dressed for both of Bakersfield's playoff games versus Ontario.

CAREER HIGHLIGHTS

2022-23: His 5th season with the Texas Stars... Played 68 games recording 9 goals and 24 assists for 33 points... Ranked T-2nd in goals and assists among Texas d-men, 3rd in points... Added another goal and 4 assists over 8 playoff appearances... Scored his 1st playoff goal vs. MIL on May 17 (1G)... Had a 5-game assist streak from Nov. 12 through Nov. 23... Registered his 1st multi-point game of the year at CHI on Nov. 26 (2A)... Had another multi-point game vs. CHI on Dec. 2 (1G, 1A)... Picked up his 100th career assist vs. MIL on Jan. 15 (1A)... Collected 3 assists on Mar. 22 vs. Coachella Valley. PLAYOFFS: Played 8 postseason games (1G, 4A)... Notched his 1st career playoff point at Rockford on Apr. 28 (1A)... Scored his 1st goal vs. Milwaukee on May 17 (1G).


2021-22: Played 70 games in his 4th year with the Dallas AHL affiliate... Led all Texas defensemen with 44 points (9G, 35A) which also ranked 5th among AHL defensemen while his plus/minus of +13 was 7th... Recorded 9 multi-point games including a 3-point game on Oct. 28 vs. Rockford (3A)... Played his 200th game on Mar. 8 vs. Charlotte and played his 1st AHL playoff game at Rockford on May 4.

2020-21: Skated in 37 games scoring 4 goals and adding 13 assists during his 3rd season with the Texas Stars... Began season with his only multi-point effort of the year at Iowa (2A)... Notched his 100th AHL point on Mar. 30 vs. Iowa (1A).

2019-20: His 2nd pro season... Played 43 games in the pandemic-shortened year collecting 2 goals and 8 assists for 10 points, 37 penalty minutes and a plus/minus of -9... Ranked T-5th in points and assists among Texas d-men... Played his 100th game on Jan. 31 at SA.

BEN GLEASON STATISTICS

CAREER S	TATISTICS		REGU	PLAY	PLAYOFFS									
SEASON	TEAM	LEAGUE	GP	G	Α	PTS	PIM	+/-	GP	G	Α	PTS	PIM	+/-
2014-18	Londn, Hamltn	OHL	236	22	103	125	140	2	32	3	17	20	20	3
2018-19	DALLAS	NHL	4	0	1	1	0	-1	-	-	-	-	-	-
2018-19	Texas	AHL	72	5	32	37	34	-8	-	-	-	-	-	-
2019-20	Texas	AHL	43	2	8	10	37	-9	-	-	-	-	-	-
2020-21	Texas	AHL	37	4	13	17	20	13	-	-	-	-	-	-
2021-22	Texas	AHL	70	9	35	44	57	-4	2	0	0	0	0	1
2022-23	Texas	AHL	68	9	24	33	40	2	8	1	4	5	2	-2
2023-24	Bakersfield	AHL	62	10	22	32	32	8	2	0	0	0	6	-3
	NHL TOTALS		4	0	1	1	0	-1	-	-	-	-	-	-
	AHL TOTALS		352	39	134	173	220	2	12	1	4	5	8	-4



POSITION: F SHOOTS: R HEIGHT: 6'3" WEIGHT: 203 lbs

DOB: January 12, 2003 BIRTHPLACE: Calgary, AB

BECAME AN OILER: Acquired from NYR on May 31, 2023 for a 5th RD selection in the 2023 NHL Draft CONTRACT STATUS: Signed through 2025-26

NHL INFO: New York Rangers' 3rd round selection, 65th overall, in the 2021 NHL Draft

PLAYER BIOGRAPHY

CAREER HIGHLIGHTS

2023-24: His 1st AHL season... Skated in 67 games for Bakersfield collecting 8 goals and 6 assists for 14 points along with 53 penalty minutes... Made his AHL debut on Oct. 13 at Coachella Valley... Recorded his 1st goal and point vs. Henderson on Oct. 24 (1G)... Scored his 1st of 2 game-winners on the season vs. Calgary on Dec. 20 (1G)... Potted his 2nd GWG on Dec. 27 vs. Henderson... Had 29 of his 53 penalty minutes on the season in a single game – Feb. 28 vs. Tucson.

2023: Acquired by Edmonton from NYR on May 31, 2023 and signed a 2-year ELC.

2019-23: Played 4 seasons and skated in 194 games with 39 goals and 95 assists for the Red Deer Rebels ... Served as team captain the past 3 seasons... During the 2022-23 campaign he recorded 18 goals and 49 assists for 67 points along with 71 penalty minutes and a plus/minus of +10... Ranked T-3rd in goals, 1st in assists and 2nd points among Rebel forwards... He added a pair of goals and 14 assists over 12 playoff games... Recorded 21 multi-point efforts during the regular season including a 4-point outing on Jan. 20 vs. Prince George (1G, 3A)... In 2021-22 he played a career-high 68 games posting 14 goals and 21 assists for 35 points... Ranked T-6th in goals, and 5th in points among forwards.

JAYDEN GRUBBE STATISTICS

CAREER S	STATISTICS		REGU	PLAY	PLAYOFFS									
SEASON	TEAM	LEAGUE	GP	G	Α	PTS	PIM	+/-	GP	G	Α	PTS	PIM	+/-
2019-20	Red Deer	WHL	57	6	23	29	46	-6	-	-	-	-	-	-
2020-21	Red Deer	WHL	5	1	2	3	9	-2	-	-	-	-	-	-
2021-22	Red Deer	WHL	68	14	21	35	69	-1	10	2	2	4	10	-2
2022-23	Red Deer	WHL	64	18	49	67	71	10	12	2	14	15	8	2
2024-25	Bakersfield	AHL	67	8	6	14	53	2	2	0	0	0	0	0
	WHL TOTALS		194	35	95	134	195	1	22	4	16	20	18	





POSITION: F SHOOTS: L HEIGHT: 5'9" WEIGHT: 176 lbs

DOB: April 27, 1999 BIRTHPLACE: Edmonton, AB

BECAME AN OILER: Signed a 2-year contract on March 2, 2022

CONTRACT STATUS: Signed through 2025-26

NHL INFO: Undrafted free agent

PLAYER BIOGRAPHY

2023-24 HIGHLIGHTS

Assigned to Bakersfield during training camp... Recalled to Edmonton on emergency basis Nov. 5... Made his season debut Nov. 6 at VAN... Scored his 1st NHL goal Nov. 18 at TBL (1G)... Potted his 2nd goal Nov. 26 vs. ANA (1G)... Recorded 1st NHL assist Nov. 28 vs. VGK (1A) giving him points in consecutive games for 1st time in NHL career... Dressed in 31 games (2-1-3)... Saw an average of 7:55 TOI per game with a season-high 10:45 on Dec. 28 at SJS... Added 14 hits, 21 blocked shots, 7 takeaways and went 81/160 in faceoffs (50.6)... Returned to Bakersfield in January and played 7 games before being sidelined due to injury in March... Saw action in 14 games for the Condors (4-4-8)... Signed a 2-year, 2-way extension with Edmonton on July 1, 2024.

CAREER HIGHLIGHTS


2022-23: Began the season in Bakersfield and played 15 games (3-6-9) before being recalled and making his NHL debut vs. FLA on Nov. 28... Saw action in 10 games through Dec. 30 averaging 8:53 TOI per game... Also posted 2 hits, 2 takeaways and a blocked shot... Won 27 of 42 faceoffs (64.3) and logged 6:37 TOI while shorthanded... Played 52 games in Bakersfield notching 10 goals and 18 assists for 28 points as well as 14 penalty minutes... Recorded 3 consecutive multi-point games from Oct. 16 through Oct. 22 (3G, 3A)... Added back-to-back point performances 7 more times... Played in both Condors playoff game losses at Abbotsford recording 1 goal.

2021-22: His 2nd season with Bakersfield (AHL)... Appeared in 64 games collecting 35 points (21G, 14A), 28 penalty minutes and a plus/minus of +20... Ranked 4th in goals and 5th in points among all Condors... Had 8 multi-point games... Enjoyed a 4-game point streak from Jan. 28 to Feb 5 (2G, 3A)... Played his 100th AHL game on Apr. 24 vs. Stockton... Scored his only GWG of the season vs. Stockton on Apr. 28... Played 5 playoff games tallying 2 points (1G, 1A).

2020-21: Loaned to Ostersunds IK (Sweden)... Played 22 games recording 25 points (12G, 13A) along with 10 penalty minutes and a plus/minus rating of +17... Returned to North America and played 38 games for Bakersfield (AHL) registering 15 points (7G, 8A), two penalty minutes and a plus/minus rating of +3... Also appeared in all six of Bakersfield's playoff games collecting one assist.

JAMES HAMBLIN STATISTICS

CAREER S		REG	ULAR SE	ASON	PLAYOFFS									
SEASON	TEAM	LEAGUE	GP	G	Α	PTS	PIM	+/-	GP	G	Α	PTS	PIM	+/-
2015-20	Medicine Hat	WHL	323	115	168	283	129	44	17	7	5	12	6	-5
2020-21	Ostersunds IK	HockeyEttan	22	12	13	25	10	17	-	-	-	-	-	-
2020-21	Bakersfield	AHL	38	7	8	15	2	3	6	0	1	1	2	-2
2021-22	Bakersfield	AHL	64	21	14	35	28	20	5	1	1	2	0	-2
2022-23	Bakersfield	AHL	52	10	18	28	14	-1	2	1	0	1	0	-3
2022-23	EDMONTON	NHL	10	0	0	0	3	-3	-	-	-	-	-	-
2023-24	Bakersfield	AHL	13	4	4	8	8	5	-	-	-	-	-	-
2023-24	EDMONTON	NHL	31	2	1	3	0	3	-	-	-	-	-	-
	NHL TOTALS		41	2	1	3	0	-	-	-	-	-	-	-
	AHL TOTALS		167	42	44	86	52	27	13	2	2	4	2	-7





NOEL HOEFENMAYER

POSITION: D SHOOTS: L HEIGHT: 6'0" WEIGHT: 204 lbs

DOB: January 6, 1999 BIRTHPLACE: North York, ON

BECAME AN OILER: Signed by Edmonton as a free agent on July 1, 2023

CONTRACT STATUS: Signed through 2024-25

NHL INFO: Arizona's 4th round selection, 108th overall, in the 2017 NHL Draft

PLAYER BIOGRAPHY

CAREER HIGHLIGHTS

2023-24: Skated in 47 games in his 2nd full AHL campaign and 1st with Bakersfield... Collected 7 goals and 18 assists along with 64 penalty minutes and a plus/minus of +6... Ranked 2nd in goals and T-4th in points among d-men... Scored his 1st goal of the year and 1st game-winner in his Condors debut Oct. 13 at Coachella Valley (1G)... Scored his lone power play marker on Oct. 27 at Tucson (1G)... Enjoyed a 3-game point streak Oct. 24 to Oct 28 (1G, 2A)... Had back-to-back multi-point performances Dec. 2 and Dec. 8 vs. Tex (2A) and at Ontario (1G, 1A)... Notched points in 5-straight games from Jan. 13 through Jan. 21 (2G, 3A)... Netted his 2nd game-winner Mar. 12 at Abbotsford (1G).

2022-23: His 1st full AHL season... Played 65 games for the Toronto Marlies recording 11 goals and 27 assists for 38 points with 114 penalty minutes and a plus/minus of -2... Led Toronto d-men in goals, assists and points... Scored his 1st goal of the season on Oct. 22 vs. Grand Rapids (1G)... Had back-to-back games with multiple points on Oct. 26 vs. Syracuse (2A) and Oct 28 at Syracuse (2A)... Registered points in 3 straight games from Nov. 2 through Nov. 5 (4A)... Had 3 points and a multi-goal game for the 1st time on Dec. 2 at Utica (2G, 1A)... Collected points in 5-straight from Dec. 10 through Dec. 26 and scored goals in 4 consecutive games Dec. 16 through Dec. 26 (4G, 1A) – also included back-to-back game winners vs. Wilkes-Barre Scranton on Dec. 20 (1G, 1A) and Dec. 26 vs. Belleville (1G)... Had points in 3 straight games from Jan. 14 through Jan. 20 (1G, 4A) and again from Feb. 11 to Feb. 18 (3A)... Notched a career-high 3 assists Apr. 2 vs. Belleville... Also played in both of Toronto's postseason games recording 6 penalty minutes and 2 shots.

2021-22: Played most of the season with the ECHL's Newfoundland Growlers skating in 46 games posting 13 goals and 27 assists for 40 points with 34 penalty minutes and a plus/minus of -1... Ranked 1st in goals, 2nd in points and assists among d-men... Also led fellow d-men in powerplay goals (7) and T-1st in shots (116)... Originally recalled to Marlies on Nov. 13 and tallied a multi-point game at Chicago on Nov. 13 (2A)... Played 8 games for Toronto with 3 assists.

NOEL HOEFENMAYER STATISTICS

CAREER S	TATISTICS		REGU	JLAR SE	ASON			PLAYOFFS						
SEASON	TEAM	LEAGUE	GP	G	Α	PTS	PIM	+/-	GP	G	Α	PTS	PIM	+/-
2015-20	Ottawa	OHL	298	65	152	222	192	59	33	12	21	33	24	-5
2020-21	Toronto	AHL	18	2	4	6	4	-2	-	-	-	-	-	-
	Wichita	ECHL	23	2	8	10	12	-2	5	1	3	4	0	2
2021-22	Toronto	AHL	8	0	3	3	10	Е	-	-	-	-	-	-
	Newfoundland	ECHL	46	13	27	40	34	-1	19	4	12	16	14	7
2022-23	Toronto	AHL	65	11	27	38	114	-2	2	0	0	0	6	-3
2023-24	Bakersfield	AHL	47	7	11	18	64	6	2	0	0	0	6	-3
	AHL TOTALS		138	20	45	65	192	2	2	0	0	0	6	-3
	ECHL TOTALS		69	15	35	50	46	-3	24	2	15	20	14	9





BECAME AN OILER: Acquired from Ottawa on July 15, 2024 in exchange for Xavier Bourgault and Jake Chiasson

CONTRACT STATUS: Signed through 2024-25

NHL INFO: Ottawa's 2nd round selection, 33rd overall in 2020 NHL Draft

PLAYER BIOGRAPHY

2023-24 HIGHLIGHTS

Began his 3rd full season with Belleville before being recalled to Ottawa in November... Made his NHL debut Nov. 4 vs TBL seeing 6:38 TOI... Recorded his first point Nov. 8 at TOR (1A)... Saw action in 7 games averaging 7:31 TOI per game with 4 penalty minutes... Played 22 games with Belleville tallying 9 goals and 11 assists... Notched points in 4-straight from Dec. 1 to Dec. 8 (2G, 4A)... Had another 6-game run from Dec. 15 to Dec. 30 (5G, 4A) including goals in 4 consecutive outings.

CAREER HIGHLIGHTS


2022-23: Skated in 40 games in his 2nd full AHL season... Scored a career-high 16 goals along with 14 assists for 30 points... Ranked 6th in goals, 7th in assists and points among forwards... 12 of his 16 goals came on the power play... Had 7 multi-point games including his 3rd career 3-point game Apr. 15 at Toronto (1G, 2A)... Set a career-high with points in 6 straight from Mar. 8 to Mar. 19 (4G, 3A)... Potted his lone game-winner Apr. 14 at Rochester (1G, 1A).

2021-22: His 1st full AHL campaign with Belleville... Dressed for a career-high 70 games tallying 11 goals an 22 assists along with 42 penalty minutes... Ranked 7th in goals, 4th in assists and 5th in points among Belleville forwards... Scored 3 game-winners and 3 power play markers... Collected 5 multi-point games including a 3-point outing Jan. 8 vs. Springfield (1G, 2A)... Enjoyed 4 separate point streaks of at least 3 games including a 4-game run Apr. 1 to Apr. 6 (1G, 3A)... Added 1 goal over 2 playoff games.

2020-21: Appeared in 4 games for Belleville (AHL) recording 2 goals and 1 assist... Made his pro debut May 11 vs. Manitoba... All 3 of his points including his 1st AHL goal came in final game of the season vs. Manitoba on May 16 (1G, 2A)

ROBY JÄRVENTIE STATISTICS

CAREER S	TATISTICS		REGU	JLAR SE	ASON				PLAY	OFFS				
SEASON	TEAM	LEAGUE	GP	G	Α	PTS	PIM	+/-	GP	G	Α	PTS	PIM	+/-
2020-21	Belleville	AHL	4	2	1	3	4	1	-	-	-	-	-	-
2021-22	Belleville	AHL	70	11	22	33	42	-10	2	1	0	1	0	-
2022-23	Belleville	AHL	40	16	14	30	38	-11	-	-	-	-	-	-
2023-24	Belleville	AHL	22	9	11	20	22	1	-	-	-	-	-	-
2023-24	OTTAWA	NHL	7	0	1	1	4	-5	-	-	-	-	-	-
	NHL TOTALS		7	0	1	1	4	-5	-	-	-	-	-	-
	AHL TOTALS		136	38	48	86	106	-19	2	1	0	1	0	-



7 PHILIP KEMP

POSITION: D SHOOTS: R HEIGHT: 6'3" WEIGHT: 212 lbs

DOB: February 12, 1999 BIRTHPLACE: Greenwich, CT

BECAME AN OILER: Edmonton's 7th round selection, 208th overall, in the 2017 NHL Draft CONTRACT STATUS: Signed through 2024-25

PLAYER BIOGRAPHY

CAREER HIGHLIGHTS

2023-24: His 3rd season in Bakersfield and 1st as an assistant captain... Dressed in 64 games collecting 2 goals and 13 assists with 54 penalty minutes and a AHL career-high plus/minus of +13... Notched his 4th career multi-point game Dec. 8 at Ontario... Recalled to Edmonton Jan. 8 and made his NHL debut Jan. 13 at MTL seeing 2:03 TOI... Loaned to Bakersfield Jan. 27... Recorded assists in back-to-back games Feb. 24 at Tucson and Feb. 28 vs. Tucson as well as Mar. 9 vs. Colorado and Mar. 12 at Abbotsford... Played his 200th AHL game Apr. 17 vs. Ontario... Dressed in both of Bakersfield's postseason games.

2022-23: Played 71 games in his 2nd full AHL season in Bakersfield... Tallied a career-best 6 goals and 15 assists for 21 points along with 51 penalty minutes and a plus/minus of +12... Led Condors d-men in games played and plus/minus... Ranked 3rd in goals, assists and points... Scored his 1st goal of the year at Ontario on Oct. 16 (1G)... Tallied his 1st multi-goal and multi-point game on Nov. 5 at Henderson (2G)... Had 2 assists vs. Colorado on Dec. 3 for his 2nd multi-point outing... Registered another pair of helpers at Coachella Valley on Feb. 18... Played in both of Bakersfield's playoff games... Signed a 2-year extension with Edmonton on May 29.

2021-22: His 1st full season with Bakersfield (AHL)... Appeared in 55 games registering 3 goals and 6 assists for 9 points as well as 21 penalty minutes and a plus/minus of +6... Scored his 1st AHL goal coming shorthanded at Abbotsford Jan. 6 ... Collected points in 3 consecutive games from Jan. 9 through Jan. 19 and notched goals in back-to-back games Jan. 15 vs. San Jose and Jan. 19 vs. Tucson.

2020-21: Began the season on loan to Vasby IK (Sweden)... Played 32 games recording 10 points (3G, 7A) along with 10 penalty minutes and a plus/minus rating of +2... Joined Bakersfield for 12 games registering one point (1A) along with four penalty minutes... Made his AHL debut on Mar. 30 at San Jose... Tallied his first point (1A) at Ontario Reign on Apr. 6... Dressed for a pair of playoff games for the Condors... Scored a goal in Game 3 of the team's Pacific Division championship win over Henderson.

2017-20: Played 3 seasons at Yale appearing in 88 games recording 9 goals and 18 assists for 27 points along with 53 penalty minutes... Named to the ECAC 2017-18 All-Academic Team... Served as team captain for his senior season at Yale University in 2020.

PHILIP KEMP STATISTICS

CAREER S	TATISTICS		REGI	JLAR SE	ASON				PLAY	OFFS				
SEASON	TEAM	LEAGUE	GP	G	Α	PTS	PIM	+/-	GP	G	Α	PTS	PIM	+/-
2015-17	USA U18	USHL	60	3	5	8	10	-9	-	-	-	-	-	-
2017-20	Yale	NCAA	88	9	18	27	53	2	-	-	-	-	-	-
2020-21	Vasby IK	HockeyAllsvenskan	32	3	7	10	10	-15	5	0	2	2	2	2
	Bakersfield	AHL	12	0	1	1	4	2	2	1	0	1	2	-1
2021-22	Bakersfield	AHL	55	3	6	9	21	6	-	-	-	-	-	-
2022-23	Bakersfield	AHL	71	6	15	21	51	12	2	0	0	0	0	1
2023-24	Bakersfield	AHL	64	2	13	15	54	13	2	0	0	0	0	0
2023-24	EDMONTON	NHL	1	0	0	0	0	Е	-	-	-	-	-	-
	NHL TOTALS		1	0	0	0	0	E	-	-	-	-	-	-
	AHL TOTALS	:	202	11	35	46	130	33	6	1	0	1	2	-





POSITION: F SHOOTS: L HEIGHT: 6'0" WEIGHT: 184 lbs

DOB: May 24, 2006 BIRTHPLACE: Manotick, ON

BECAME AN OILER: Edmonton's 7th round selection, 196th overall, in the 2024 NHL Draft **CONTRACT STATUS:** Unsigned NHL Draft selection

PLAYER BIOGRAPHY


CAREER HIGHLIGHTS

2023-24: Skated in 65 games during his first full season with the Knights... Recorded 6 goals and 14 assists as well as 38 penalty minutes... Tallied his 1st of three multi-point games on Oct. 22 at Saginaw (1G, 1A)... Skated in another 18 postseason games collecting 1 goal and 8 assists

2022-23: Picked in the 3rd round (52nd overall) by London in 2022 OHL Priority Selection... Made his OHL debut and scored his 1st goal vs. Kitchener on Feb. 8... Played 4 more games through March before returning to the Junior B St. Thomas Stars (GOJHL).

WILLIAM NICHOLL STATISTICS

CAREER S	STATISTICS		REGU	LAR SE	ASON				PLA	OFFS				
SEASON	TEAM	LEAGUE	GP	G	Α	PTS	PIM	+/-	GP	G	Α	PTS	PIM	+/-
2022-23	London	OHL	5	1	1	2	2	2	-	-	-	-	-	-
2023-24	London	OHL	65	6	14	20	38	-2	18	1	7	8	14	5
	OHI TOTALS		70	7	15	22	4 0	-	18	1	7	8	14	- 5



SAM O'REILLY

POSITION: F SHOOTS: R HEIGHT: 6'1" WEIGHT: 180 lbs

DOB: March 30, 2006 BIRTHPLACE: Toronto, ON

BECAME AN OILER: Edmonton's 1st round selection, 32nd overall, in the 2024 NHL Draft CONTRACT STATUS: Unsigned NHL Draft selection

PLAYER BIOGRAPHY


CAREER HIGHLIGHTS

2023-24: His 1st full season with London... Appeared in 68 games recording 20 goals and 36 assists for 56 points along with 34 penalty minutes and a plus/minus of +32... Ranked 7th in goals, 5th in assists and 7th in points among London forwards... Scored his 1st OHL goal Sep. 29 vs. Niagara (1G)... Notched his 1st of 10 multi-point games Oct. 20 vs. Erie (1G, 1A)... Had a career-high 4 assists Jan. 14 vs. Owen Sound... Enjoyed an 8-game point streak including 6 multi-point games from Dec. 8 through Dec. 31 (3G, 11A)... Named to OHL Second Rookie Team... Added another 5 goals and 7 assists for 12 points during London's OHL championship run.

2022-23: Picked in the 2nd round (37th overall) by London Knights in OHL Priority Selection... Made his OHL debut Nov. 4 vs. Erie... Recalled twice more from London Nationals ultimately skating in 5 games.

SAM O'REILLY STATISTICS

CAREER S	TATISTICS		REGU	JLAR SE	ASON				PLA	OFFS				
SEASON	TEAM	LEAGUE	GP	G	Α	PTS	PIM	+/-	GP	G	Α	PTS	PIM	+/-
2022-23	London	OHL	5	0	0	0	0	-5	-	-	-	-	-	-
2023-24	London	OHL	68	20	36	56	34	32	19	5	7	12	13	2
	OHL TOTALS		73	23	36	56	34	27	19	5	7	12	13	2





POSITION: F SHOOTS: R HEIGHT: 6'0" WEIGHT: 192 lbs

DOB: August 4, 1997 BIRTHPLACE: Saskatoon, SK

BECAME AN OILER: Signed as free agent by Edmonton on July 1, 2023

CONTRACT STATUS: Signed through 2024-25

NHL INFO: Undrafted free agent signed by the Carolina Hurricanes in 2015

PLAYER BIOGRAPHY

2023-24 HIGHLIGHTS

Signed as free agent by Oilers on July 1, 2023... Assigned to Bakersfield following training camp... Dressed for 52 games tallying 22 goals and 30 assists for 52 points along with 40 penalty minutes... Ranked 2nd in points, goals and 3rd in assists among Condors forwards... Set AHL career-highs in assists and points as well as power play goals (11) and shorthanded markers (2)... Enjoyed 10 multi-point games, 4 of which were 3-point outings and had four separate 4-game point streaks... Collected his 200th career point Feb. 20 vs. San Diego (2G, 1A)... Scored his 100th AHL goal on Mar. 6 at Henderson (1G).


CAREER HIGHLIGHTS

2022-23: Acquired by Carolina from San Jose on July 13, 2022... Attended training camp with Carolina, placed on waivers and assigned to AHL's Chicago Wolves... Played 4 games for the Wolves before being traded to Vancouver on Oct. 28... Assigned to Abbotsford and dressed in 18 games (17-7-24, 18 PIM, +3)... Recalled to Canucks on Dec. 17... Made his Canucks debut Dec. 17 vs. WPG... Played 11 games for the Canucks (1-2-3, 15 PIM, +3)... Scored his 1st goal of the season vs. SEA on Dec. 22 (1G, 1A)... Placed on waivers by Vancouver on Jan. 27 and claimed by CBJ... Skated in 16 games for the Blue Jackets (2-1-3, 11 PIM, -4)... Made his Columbus debut at DAL on Feb. 18... Scored his 1st goal as a Blue Jacket at PIT on Mar. 7 (1G)... Signed by Edmonton as a free agent on July 1, 2023.

2021-22: Acquired by San Jose from Arizona July 28, 2021... Skated in 29 games for the Sharks recording 2 assists... Logged 10:31 TOI per game and registered 54 hits, 10 blocked shots and 6 takeaways... Made his Sharks debut on Oct. vs. WPG... Placed on waivers Feb. 21 and sent to AHL affiliate... Dressed in 22 games for the Barracuda collecting 9 goals and 9 assists for 18 points with 8 penalty minutes and a plus/minus of -12... Played his 200th AHL game on Apr. 10 vs. Henderson (2A)... Played 3 games for Sharks on emergency recall.

LANE PEDERSON STATISTICS

CAREER S	TATISTICS		REG	JLAR SE	ASON				PLAY	OFFS				
SEASON	TEAM	LEAGUE	GP	G	Α	PTS	PIM	+/-	GP	G	Α	PTS	PIM	+/-
2013-17	R. Deer - Sea SC	WHL	199	53	87	140	104	-1	21	3	4	7	0	2
2017-18	Tucson	AHL	63	12	14	26	18	3	9	3	1	4	4	Ε
2018-19	Tucson	AHL	67	23	24	47	36	-0	-	-	-	-	-	-
2019-20	Tucson	AHL	37	16	18	34	40	2	-	-	-	-	-	-
2020-21	Tucson	AHL	16	7	10	17	6	-1	-	-	-	-	-	-
	ARIZONA	NHL	15	1	2	3	2	-2	-	-	-	-	-	-
2021-22	San Jose	AHL	22	9	9	18	8	-12	-	-	-	-	-	-
	SAN JOSE	NHL	29	0	2	2	10	-16	-	-	-	-	-	-
2022-23	Chicago	AHL	4	0	0	0	4	-2	-	-	-	-	-	-
	VANCOUVER	NHL	11	1	2	3	15	3	-	-	-	-	-	-
	Abbotsford	AHL	18	17	7	24	18	3	-	-	-	-	-	-
	COLUMBUS	NHL	16	2	1	3	11	-4	-	-	-	-	-	-
2023-24	Bakersfield	AHL	66	22	30	52	40	8	2	1	0	1	2	-4
	NHL TOTALS		71	4	7	11	38	-19	-	-	-	-	-	-
	AHL TOTALS		293	106	112	218	170	-9	11	4	1	5	6	-4





POSITION: F SHOOTS: R HEIGHT: 6'2" WEIGHT: 200 lbs

DOB: March 12, 2003 BIRTHPLACE: Moscow, RUS

BECAME AN OILER: Edmonton's 6th round selection, 180th overall, in the 2021 NHL Draft CONTRACT STATUS: Signed through 2025-26

PLAYER BIOGRAPHY

CAREER HIGHLIGHTS

2023-24: His 1st AHL season... Skated in 53 games for Bakersfield tallying 9 goals and 5 assists for 14 points along with 34 penalty minutes... Made his AHL debut Oct. 13 at Coachella Valley... Recorded his 1st point Oct. 28 at Tucson (1A)... Scored his 1st goal Nov. 25 vs. Coachella Valley (1G)... Collected his 1st multi-point game Jan. 24 at San Jose (1G, 1A)... Added another multi-point outing Mar. 24 at Ontario (1G, 1A).

2022-23: Skated in 65 games during his 2nd season with North Bay and led the Battalion with a career-high in points (93) and assists (66) while ranking 4th in goals (27)... Among all OHL players he ranked 8th in points and 3rd in assists... Added another 22 points (4G, 18A) over 20 playoff games... Recorded a career-best 15-game point streak from Oct. 7 to Nov. 17 (7G, 13A)... Named the OHL Player of the Week ending Nov. 6... Had 24 multi-point outings including a pair of 4-point efforts on Dec. 31 vs. Oshawa (1G, 3A) and Feb. 1 at Sudbury (1G, 3A)... Added a hat trick on Jan. 19 vs. Hamilton.


2021-22: Signed a 3-year entry level contract with Edmonton on Nov. 10, 2021... His 1st season with the OHL's North Bay Battalion... Dressed in 63 games recording 40 goals and 50 assists for 90 points along with 28 PIM and a plus/minus of +32... Ranked 2nd in goals, assists and points on North Bay... Ranked 9th in points, 15th in goals and 14th in assists among all OHL players... Added another 10 points (2G, 8A) over 13 playoff games... Made his OHL debut on Oct. 7 vs. Peterborough and recorded a hat trick... Added another hat trick at Barrie on Oct. 30... Had 26 multi-point games including four 4-point outings and six 3-point efforts.

2019-21: Spent 2 seasons in the MHL with 79 games played registering 51 points (27G, 24A) along with 24 penalty minutes and a plus/minus rating of +10... Also played one game each with MHK Krylia Sovetov Moskva's U18 and U17 clubs in 2019-20... Played U16 hockey for Rus Moskva in 2018-19 recording 51 points (32G, 19A) over 24 games.

INTERNATIONAL: Has represented Russia at U16, U17 and U18 levels... Played a total of 30 games at the U16 and U17 levels from 2017-18 through 2019-20... Registered 29 points (14G, 15A)... Played four games at the WJC-18 tournament in 2020-21 recording one assist.

MATVEI PETROV STATISTICS

CAREER S	TATISTICS		REGU	JLAR SE	ASON				PLAY	'OFFS				
SEASON	TEAM	LEAGUE	GP	G	Α	PTS	PIM	+/-	GP	G	Α	PTS	PIM	+/-
2019-20	MHK Krylia Sovetov Moskva	MHL	21	5	4	9	8	1	-	-	-	-	-	-
2020-21	MHK Krylia Sovetov Moskva	MHL	58	22	20	42	1	9	-	-	-	-	-	-
2021-22	North Bay Battalion	OHL	63	40	50	90	28	32	13	2	8	10	4	-16
2022-23	North Bay Battalion	OHL	65	27	66	93	32	31	20	4	18	22	8	1
2023-24	Bakersfield	AHL	53	9	5	14	34	-	0	0	0	0	0	-
	OHL TOTALS		128	67	116	183	60	63	33	6	26	32	12	-15



SHOOTS: R HEIGHT: 6'3" WEIGHT: 198 lbs

DOB: August 31, 1998 BIRTHPLACE: Canmore, AB

BECAME AN OILER: Signed by Edmonton on April 5, 2022

CONTRACT STATUS: Signed through 2024-25

NHL DRAFT: Undrafted free agent signing by Edmonton in 2022

PLAYER BIOGRAPHY

CAREER HIGHLIGHTS

2023-24: Did not play... Signed 1-year contract with Oilers on Mar. 26, 2024.

2022-23: Skated in 70 games during his 1st full AHL season recording 19 goals, 18 assists for 37 points with 61 penalty minutes... Ranked 2nd in goals, 3rd in points and 4th in assists among Condors forwards... Also ranked in top 10 of AHL rookies in even strength goals... Recorded his 1st regular season point Oct. 22 at Tucson (1A)... Scored his 1st AHL goal Nov. 2 vs. San Diego (1G)... Potted his 1st game-winner Nov. 4 vs. Henderson (1G)... Recorded his 1st of 6 multi-point games on the year in back-to-back outings Feb. 10 and Feb. 11 vs Ontario (1G, 1A) and San Diego (1G, 1A)... Scored his 1st of 3 power play goals on Feb. 15 at Colorado...Had a season-high 3 assists on Feb. 19 at San Diego... Had a pair of 4-game point streaks from Fe.15 to Feb. 21 (2G, 4A) and Apr. 1 to Apr. 8 (4A).

2022: Signed a 1-year contract on April 5, 2022 with the Oilers following the 2021-22 season with the University of Alberta... Joined Bakersfield (AHL) on an ATO and appeared in 3 regular season games... Also dressed for 3 playoff games registering his 1st point as a Condor - an assist vs. Abbotsford on May 4.

2020-2022: Spent 3 years at the University of Alberta... Played 36 games for the Golden Bears while losing a season of play to the Covid pandemic... Registered 20 goals and 18 assists for 38 points along with 22 penalty minutes... Named to USports West All-Rookie Team in 2019-20... Helped Bears win a Canada West title and advance to USports Hockey Finals in 2021-22 notching 6 goals and 8 assists for 14 points over 7 postseason games.

NOAH PHILP STATISTICS

CAREER S	TATISTICS		REG	ULAR SE	ASON				PLA	OFFS				
SEASON	TEAM	LEAGUE	GP	G	Α	PTS	PIM	+/-	GP	G	Α	PTS	PIM	+/-
2015-16	Kootenay	WHL	67	6	16	22	14	-38	-	-	-	-	-	-
2016-17	Kootenay	WHL	65	8	11	19	14	-36	-	-	-	-	-	-
2017-18	Seattle	WHL	71	14	36	50	20	-3	5	0	0	0	4	-3
2018-19	Seattle	WHL	56	26	49	75	19	3	6	2	2	4	2	-3
	Stockton	AHL	2	0	0	0	2	-2	-	-	-	-	-	-
2019-20	Alberta	USports	28	12	15	27	20	-	3	1	1	2	0	-
2020-21	Alberta	USports	0	0	0	0	0	-	-	-	-	-	-	-
2021-22	Alberta	USports	8	8	3	11	2	-	7	6	8	14	0	-
	Bakersfield	AHL	3	0	0	0	0	-	3	0	1	1	0	2
2022-23	Bakersfield	AHL	70	19	18	37	61	4	2	0	0	0	0	-2
	AHL TOTALS	75	19	18	37	61	2	5	0	1	1	0	-	
	WHL TOTALS	259	54	112	166	67	-74	11	2	2	4	6	-6	
	USports TOTALS	36	20	18	38	22	-	11	2	2	4	6	-6	





OLIVIER RODRIGUE

POSITION: G CATCHES: L HEIGHT: 6'1" WEIGHT: 170 lbs

DOB: July 6, 2000 BIRTHPLACE: Chicoutimi, QC

BECAME AN OILER: Edmonton's 2nd round selection, 62nd overall, in the 2018 NHL Draft CONTRACT STATUS: Signed through 2023-24

PLAYER BIOGRAPHY

CAREER HIGHLIGHTS

2023-24: Appeared in a career-high 37 games during his 4th AHL season with a 19-12-5 record, a 2.73 GAA and .916 SV%... His wins, minutes-played, GAA and SV% were all career-bests... Surrendered just a single goal on 8 occasions and 2 or fewer goals 17 times... Secured wins in his 1st two starts of the year giving up just 2 goals... Won 3-straight starts Feb. 2 through Feb. 13... Faced a season-high 45 shots making 42 saves Apr. 19 at Henderson... Signed a 1-year extension with Edmonton on Mar. 30, 2024.


2022-23: His 3rd season in the Oilers organization... Made 29 starts for Bakersfield with a 14-14-1 record, a 2.77 GAA and a .912 SV%... Gave up just 1 goal in 9 of his 29 starts... Won his 1st start of the year Oct. 16 vs. Ontario (20 svs)... Won back-to-back outings on Nov. 4 vs. Henderson and Nov. 12 vs. Ontario giving up just a single goal in each... Saw a season-high 46 shots vs. Colorado on Dec. 3... Won his 5th game on Dec. 10 vs. Coachella Valley... Made 36 saves on 37 shots at San Jose on Dec. 27... Won 3 consecutive starts from Jan. 27 through Feb. 19... Earned victories and gave up just a single goal in each game on 79 total shots from Mar. 22 through Apr. 1

2021-22: Divided his time between Bakersfield (AHL) and Wichita (ECHL)... While with the Condors he appeared in 13 games (6-5-3, .886, 3.09)... Made a season-high 32 saves twice, vs. Ontario on Dec. 4 and Dec. 10 at Colorado... Won his final 4 starts with Bakersfield from Jan. 15 to Jan. 26... With the Wichita he played 15 games (7-7-1, .907, 3.57).

2020-21: Started season on loan to Graz99ers (ICEHL) where he appeared in 23 games (10-10-0) with a 3.11 GAA and a save percentage of .908... Returned to North America and played 11 games for Bakersfield (AHL)... Went 4-5-0 in regular season action with a GAA of 2.99 and a .894 save percentage... Made his AHL debut on Feb. 5 at San Diego... Recorded his 1st win and 1st shutout vs. Ontario on Mar. 20... Notched another shutout on Apr. 16 also against Ontario... Appeared in relief (37 min) during 1 playoff game (1.60 GAA, .929 SVP).

OLIVIER RODRIGUE STATISTICS

CAREER S	TATISTICS		REG	ULAF	R SEA	SON					PLA'	YOFFS					
SEASON	TEAM	LEAGUE	GP	W	L	Т	MIN	GA	S0	GAA	GP	W	L	MIN	GA	S0	GAA
2016-17	Drummondville	QMJHL	41	14	20	1	2,332	140	1	3.60	2	0	2	65	5	0	4.58
2017-18	Drummondville	QMJHL	53	31	16	3	3,001	127	3	2.54	10	5	5	648	27	0	2.50
2018-19	Drummondville	QMJHL	48	35	9	3	2,796	113	3	2.43	3	0	1	106	42	0	2.27
2019-20	Moncton	QMJHL	39	31	7	1	2,353	91	6	2.32	-	-	-	-	-	-	-
2020-21	Graz99ers	ICEHL	23	10	10	0	1,313	68	0	3.11	-	-	-	-	-	-	-
	Bakersfield	AHL	11	4	5	0	562	28	1	2.99	1	0	0	37	1	.929	1.60
2021-22	Wichita	ECHL	15	7	7	1	807	48	0	3.57	-	-	-	-	-	-	-
	Bakersfield	AHL	13	6	5	2	738	38	0	3.09	-	-	-	-	-	-	-
2022-23	Bakersfield	AHL	29	14	14	1	1,665	77	0	2.77	-	-	-	-	-	-	-
2023-24	Bakersfield	AHL	37	19	12	5	2,178	99	0	2.73	1	0	1	58	2	0	2.07
	AHL TOTALS		90	43	36	9	4,581	214	0	2.82	2	0	1	95	2	0	1.89





POSITION: F SHOOTS: R HEIGHT: 5'10" WEIGHT: 179 lbs

DOB: January 1, 2004 BIRTHPLACE: St. Albert, AB

BECAME AN OILER: Via trade with Buffalo for Ryan McLeod and Ty Tullio on July 5, 2024

CONTRACT STATUS: Signed through 2026-27

NHL INFO: Buffalo's 1st round selection, 9th overall, in the 2022 NHL Draft

PLAYER BIOGRAPHY

2023-24 HIGHLIGHTS

Divided his time between 3 levels of hockey with 34 games spent in the WHL with Wenatchee (11 GP, 11-13-24) and Moose Jaw (23 GP, 19-28-47) along with a 6-game stint with the AHL Rochester Americans (2-3-5) as well as his NHL debut with the Sabres on Nov. 10 vs. MIN... Returned to the WHL following his Buffalo debut... Played four games for Canada's World Junior entry tallying 1 assist... Traded by Wenatchee to Moose Jaw on Jan. 4... Added another 19 postseason appearances for the Warriors collecting 10 goals and 14 assists helping the team win the WHL Championship... Traded by Buffalo to Edmonton on July 5, 2024 for Ryan McLeod and Ty Tullio.

CAREER HIGHLIGHTS

2021-23: Selected by Winnipeg Ice with the first pick of the 2019 Western Hockey League Draft... Notched 7 assists over 22 games in 2019-20. Moved to Dubuque of the USHL during pandemic and earned All-Rookie honours with 21 goals and 17 assists over 34 games... Returned to Winnipeg for 2021-22 season and led WHL rookies and ranked 7th among all players with 35 goals and 55 assists for 90 points in 65 regular season games with another 6 goals and 6 assists over 10 playoff games... Collected a careerhigh 95 points (t-5th in WHL) with 38 goals and 57 assists during his 2nd full WHL campaign in 2022-23 along with another 11 goals and 18 assists in the playoffs... Following Winnipeg's playoff exit, he made his AHL debut for Rochester with a pair of playoff appearances.

MATTHEW SAVOIE STATISTICS

CAREER S	STATISTICS		REG	ULAR SE	ASON				PLA	YOFFS	5			
SEASON	TEAM	LEAGUE	GP	G	Α	PTS	PIM	+/-	GP	G	Α	PTS	PIM	+/-
2019-20	Winnipeg	WHL	22	0	7	7	12	-6	-	-	-	-	-	-
2020-21	Dubuque	USHL	34	21	17	38	8	11	2	0	0	0	15	-1
2021-22	Winnipeg	WHL	65	35	55	90	32	54	10	6	6	12	2	13
2022-23	Winnipeg	WHL	62	38	57	95	26	57	19	11	18	29	8	8
2022-23	Rochester	AHL	-	-	-	-	-	-	2	0	0	0	0	-1
2023-24	Wenatchee	WHL	11	11	13	24	2	11	-	-	-	-	-	-
2023-24	Moose Jaw	WHL	23	19	28	47	8	13	19	10	14	24	10	5
2023-24	BUFFALO	NHL	1	0	0	0	0	-	-	-	-	-	-	-
	WHL TOTALS		183	103	160	263	80	129	48	27	38	65	20	26



POSITION: F SHOOTS: R HEIGHT: 6'0" WEIGHT: 186 lbs

DOB: August 9, 2003 BIRTHPLACE: Laguna Beach, CA

BECAME AN OILER: Signed 3-year ELC with Edmonton on March 21, 2024

CONTRACT STATUS: Signed through 2026-27

NHL DRAFT: Undrafted free agent

PLAYER BIOGRAPHY


CAREER HIGHLIGHTS

2023-24: Skated in 67 games recording career-highs in goals (50), assists (51) and points (101)... Named to US Division Second All-Star team... The 20th American-born player in WHL history with 100 points in a season... Ranked 1st in goals, 2nd in assists and points among Winterhawks forwards... Raced-up 33 multi-point games with 4 of those games being 4-point outings... Recorded 3 hat tricks on the year with 2 coming over a 3-game span from Dec. 8-10 that saw him pot 7 goals total... Enjoyed an 8-game point streak including a 5-game goal run from Mar. 1 through Mar. 17 (7G, 6A).

2021-23: Skated in 41 games as a rookie with Portland in 2019-20 recording 5 goals and 4 assists... Played the majority of the pandemic-shortened 2020-21 campaign with Lincoln of the USHL collecting 10 goals and 18 assists before rejoining Portland for 6 games at the end of the season... The following year (2021-22), he led the 'hawks in scoring with 34 goals over 68 games, ranked 2nd in points (79) and 3rd in assists (45) while adding another 3 goals and 3 assists in 11 playoff games... During his 3rd full season in 2022-23, he dressed for 64 games and tallied 22 goals and 42 assists for 64 points which ranked T-3rd in points, 3rd in assists and 4th in goals.

JAMES STEFAN STATISTICS

CAREER S	STATISTICS		REG	ULAR SE	ASON				PLA'	YOFFS	5			
SEASON	TEAM	LEAGUE	GP	G	Α	PTS	PIM	+/-	GP	G	Α	PTS	PIM	+/-
2019-20	Portland	WHL	49	5	4	9	20	7	-	-	-	-	-	
2020-21	Lincoln	USHL	41	10	18	28	28	-10	-	-	-	-	-	-
	Portland	WHL	6	0	3	3	0	4	-	-	-	-	-	-
2021-22	Portland	WHL	68	34	45	79	42	29	11	3	3	6	4	-6
2022-23	Portland	WHL	64	22	42	64	49	-8	9	7	4	11	8	-1
2023-24	Portland	WHL	67	50	51	101	51	47	18	7	9	16	14	8
	WHL TOTALS		254	111	145	256	162	79	38	17	16	33	26	1





BRADY STONEHOUSE

POSITION: F SHOOTS: L HEIGHT: 5'10" WEIGHT: 194 lbs

DOB: August 6, 2004 BIRTHPLACE: Blenheim, ON

BECAME AN OILER: Signed 3-year ELC with Edmonton on October 5, 2023

CONTRACT STATUS: Signed through 2026-27

NHL DRAFT: Undrafted free agent

PLAYER BIOGRAPHY


CAREER HIGHLIGHTS

2023-24: Skated in 64 games in his final OHL season with Ottawa ... Tallied 20 goals and a career-high 24 assists for 44 points as well as 59 penalty minutes... Ranked 4th in goals, 5th in assists and 6th in points among all 67's... Collected 13 multi-point games including a 4-point outing on Mar. 21 at Peterborough (1G, 3A) – also his 75th career goal... Ranked 3rd in game winners (4) and 5th in power play markers (5)... Played his 200th OHL game Mar. 24 vs. Brantford... Added another goal and 4 assists over 10 playoff games.

2021-23: His first 2 seasons with the Ottawa 67's (OHL)... Appeared in 136 games recording 55 goals and 37 assists for 92 points as well as 118 penalty minutes and a plus/minus of +18... During the 2022-23 season he led the 67's with 37 goals over 68 games and ranked 3rd in points with 57... He also led the team in penalty minutes... Among all OHL players he ranked in 18th in goals... Posted 6 multi-goal games and 12 multi-point outings... During his 1st year with Ottawa in 2021-22, he also skated in 68 games potting 18 goals along with 17 assists for 35 points... He ranked 3rd in goals, T-8th in assists and 5th in points among Ottawa forwards... He was the 67's 2nd round selection, 26th overall in the 2020 bantam draft.

BRADY STONEHOUSE STATISTICS

CAREER S	STATISTICS	TICS REGULAR SEASON							PLAY	OFFS				
SEASON	TEAM	LEAGUE	GP	PIM	+/-	GP	G	Α	PTS	PIM	+/-			
2021-22	Ottawa	OHL	68	18	17	35	52	-10	4	1	0	1	2	-4
2022-23	Ottawa	OHL	68	37	20	57	66	28	11	2	1	3	10	1
2023-24	Ottawa	OHL	64	20	24	44	59	-6	10	1	4	5	6	-3
	OHI TOTALS		200	75	41	124	177	21	25	/.	5	•	10	-6





POSITION: G CATCHES: L HEIGHT: 6'2" WEIGHT: 196 lbs

DOB: January 12, 2002 BIRTHPLACE: Calgary, AB

BECAME AN OILER: Signed 2-year ELC on Mar. 18, 2024 CONTRACT STATUS: Signed through 2025-26

PLAYER BIOGRAPHY


CAREER HIGHLIGHTS

2023-24: Started 26 games for Brock University going 20-6 for the Badgers with a 2.15 GAA, a .932 SV% with 3 shutouts... Set a school record for wins... Named OUA West Goaltender of the Year and OUA West Rookie of the Year... Earned spot on OUA West First Team and the OUA West All-Rookie Team... Backstopped Badgers to a quarter-final win over Windsor in the OUA playoffs, and appearance in the 2024 University Cup... Made 6 postseason starts going 3-3 with a 2.33 GAA and a .928 SV%.

2018-23: Played 87 games over five seasons in the WHL for Brandon (15 GP, 6-4-1), Red Deer (34 GP, 21-9-1) and Moose Jaw (38 GP, 26-7-0) sporting a 2.57 GAA and .917 save percentage. His 6-3-1 record in the 2023 postseason helped Moose Jaw advance to the second-round of the WHL playoffs.

CONNOR UNGAR STATISTICS

CAREER S	TATISTICS		REG	ULAI	R SEAS	SON					PLA	YOFFS					
SEASON	TEAM	LEAGUE	GP	W	L	Т	MIN	GA	S0	GAA	GP	W	L	MIN	GA	S0	GAA
2019-20	Brandon	WHL	4	1	2	0	69	4	0	3.48	-	-	-	-	-	-	-
2020-21	Brandon	WHL	8	5	2	1	480	23	0	2.57	-	-	-	-	-	-	-
2021-22	Red Deer	WHL	34	21	9	1	1,900	77	1	2.43	4	0	2	150	9	0	3.59
2022-23	Moose Jaw	WHL	38	26	7	0	2,188	94	1	2.58	10	6	3	1	29	0	2.74
2023-24	Brock	USport	26	20	6	0	1,561	56	3	2.15	6	3	3	445	21	1	2.83
	WHL TOTALS		87	53	20	2	4.787	204	3	2.56	14	6	4	2	2.90	0	2.90





POSITION: F SHOOTS: R HEIGHT: 6'0" WEIGHT: 198 lbs

DOB: March 5, 2004 BIRTHPLACE: Port Hope, ON

BECAME AN OILER: Edmonton's 6th round selection, 192nd overall, in the 2024 NHL Draft **CONTRACT STATUS:** Unsigned NHL Draft selection

PLAYER BIOGRAPHY

CAREER HIGHLIGHTS

2023-24: His 3rd season with North Bay... 1st as an assistant captain... Potted career-highs in goals (39), assists (65) and points (104)... Ranked 3rd in goals, 1st in assists and 2nd in points among forwards... His 104 points also ranked 3rd among all OHL players while his assist total ranked 4th... Had a career-high 6 power play markers while equaling his career-best 5 game-winners... Notched 26 multi-point games including 6 outings with 4 points, 9 games with 3 points and 19 games with 2 points... Scored his 1st hat trick Dec. 8 at Mississauga (3G)... Had a 9-game point streak from Dec. 16 to Jan. 13 (7G, 7A) including a 6-game goal streak from Dec. 16 to Jan. 5... Produced back-to-back 4-point nights Feb. 4 and Feb. 8 against Niagara (2G, 6A)... Finished the regular season on a notable 12-game point streak (11G, 16A) - 10 of the 12 games were multi-point efforts... Led the Battalion with 13 postseason goals and ranked 2nd with 23 points over 16 games.

2022-23: Skated in 66 games during his 2nd OHL season tallying 30 goals and 19 assists for 49 points with 34 penalty minutes... Ranked 3rd in goals and 5th in points among forwards... Racked up 10 multi-point games including 3 games with 3 points... Of his 30 goals, 5 were game-winners with another 5 on the power play and 1 shorthanded effort... Enjoyed a 7-game point streak from Oct. 30 through Nov. 13 (7G, 7A)... Dressed for 20 playoff games collecting 5 goals and 4 assists.

2021-22: Picked in the 2nd round (29th overall) by North Bay in 2020 OHL Priority Selection... Played 67 games in his rookie season recording 20 goals and 14 assists for 34 points along with 21 penalty minutes... Ranked 5th in goals and points among North Bay forwards... Made his OHL debut Oct. 7 vs. Peterborough... Recorded his 1st point Oct. 11 vs. Sudbury (1A)... Potted his 1st goal Oct. 17 vs. Barrie (1G)... Enjoyed a 5-game point streak including a 4-game goal run from Oct. 23 to Nov. 4 (5G, 1A)... Had another 3-game goal streak from Feb. 4 to Feb. 10 (3G, 2A) including his 1st game winner on Feb. 10 vs. Niagara (1G, 1A)... Added another goal and 3 assists over 13 playoff games.

DALYN WAKELY STATISTICS

CAREER S	TATISTICS		REGU	JLAR SE	ASON				PLA'	OFFS				
SEASON	TEAM	LEAGUE	GP	G	Α	PTS	PIM	+/-	GP	G	Α	PTS	PIM	+/-
2021-22	North Bay	OHL	67	20	14	34	21	6	13	1	3	4	8	-1
2022-23	North Bay	OHL	66	30	19	49	34	24	20	5	4	9	12	1
2023-24	North Bay	OHL	66	39	65	104	71	54	16	13	10	23	18	10
	OHL TOTALS		199	89	98	187	126	84	49	19	17	36	38	10





POSITION: D SHOOTS: R HEIGHT: 6'3" WEIGHT: 194 lbs

DOB: March 12, 2003 BIRTHPLACE: Estevan, SK

BECAME AN OILER: Edmonton's 7th round selection, 212th overall, in the 2021 NHL Draft CONTRACT STATUS: Signed through 2025-26

PLAYER BIOGRAPHY

CAREER HIGHLIGHTS

2013-24: His 1st AHL season... Skated 68 games with Bakersfield collecting 7 goals and 10 assists for 17 points as well as 37 penalty minutes and a plus/minus of +13... T-2nd among d-men in goals and 6th in points... Made his AHL debut Oct. 13 at Coachella Valley... Recorded his 1st goal and point Oct. 27 at Tucson (1G)... Had points in 3-straight games Jan. 17 through Jan. 21 (1G, 2A)... Tallied his 1st multi-point game Mar. 16 vs. Ontario (1G, 1A)... Dressed for both of Bakersfield's postseason games.

2022-23: Signed a 3-year ELC with Edmonton on Sep. 30, 2022... His 2nd full season with the Moose Jaw Warriors... Played 44 games posting 8 goals and 22 assists for 30 points with 45 penalty minutes and a plus/minus of +23... Shared the lead in goals among d-men while ranking 2nd in assists and points... Ranked 1st in plus/minus... Saw an additional 10 games of action in the playoffs with a pair of goals, 5 assists, 17 penalty minutes and a plus/minus of +6.

2021-22: Played 55 games in his 1st full WHL campaign with Moose Jaw recording 6 goals and 17 assists for 23 points along with 53 penalty minutes and a plus/minus of -4... Ranked T-3rd in goals, 4th in assists and points among Warriors d-men... Started the season with his 1st of 4 multi-point games posting 2A vs. Saskatoon on Oct 1... Scored his 1st WHL goal at Prince Albert on Nov. 24 (1G)... Dressed for 9 postseason games tallying 3 goals and 4 assists along with 10 penalty minutes and a plus minus of +3.

2020-21: Spent the beginning of the 20-21 season with the U18 AAA Moose Jaw Warriors playing 5 games (4G, 1A)... Moved to the Warriors' WHL squad for the remainder of the year... Played 17 games registering 4 assists and 12 penalty minutes.

MAX WANNER STATISTICS

CAREER S	TATISTICS		REGU	JLAR SE	ASON				PLA	OFFS				
SEASON	TEAM	LEAGUE	GP	G	Α	PTS	PIM	+/-	GP	G	Α	PTS	PIM	+/-
2019-20	Moose Jaw	WHL	5	0	1	1	0	-	-	-	-	-	-	-
2020-21	Moose Jaw	WHL	17	0	4	4	12	2	-	-	-	-	-	-
2021-22	Moose Jaw	WHL	55	6	17	23	53	-4	9	3	4	7	10	3
2022-23	Moose Jaw	WHL	44	8	22	30	45	23	10	2	5	7	17	6
2023-24	Bakersfield	AHL	68	7	10	17	37	13	2	0	0	0	7	-1
	WHL TOTALS		121	14	44	58	110	21	19	5	9	14	27	9



CAMERON WRIGHT

POSITION: F SHOOTS: R HEIGHT: 6'1" WEIGHT: 194 lbs

DOB: August 11, 1998 BIRTHPLACE: Newmarket, ON

BECAME AN OILER: Signed as free agent on October 7, 2024 CONTRACT STATUS: Signed through 2024-25

PLAYER BIOGRAPHY

CAREER HIGHLIGHTS

2023-24: His 1st full AHL campaign skating in 48 games for Bakersfield collecting 12 goals and 9 assists for 21 points along with 30 penalty minutes... Began season with Fort Wayne (ECHL) and played four games between Oct. 20 to Oct. 28 – Tallied a hat trick vs. Wheeling on Oct.28 before being recalled to Bakersfield... Made his Condors debut Nov. 4 vs. Coachella Valley... Recorded his 1st point Nov. 15 at Calgary (1A)... Potted his 1st goal Dec. 1 vs. Texas which kicked off a 3-game goal streak through Dec. 8 (5G)... Added another multi-goal performance Mar. 9 vs. Colorado (2G).

2022-23: Skated in 64 games for the ECHL's Utah Grizzlies registering 29 goals and 34 assists for 63 points with 136 penalty minutes and a plus/minus of -8... Led the Grizzlies in goals, assists and points... Played another 6 games in Kelly Cup Playoffs picking up 2 goals and 5 assists for a team-leading 7 points... Made his AHL debut with the Colorado Eagles on Dec. 2 at ONT and played again the next night at BAK before being returned to Utah.

2021-22: Spent his final year of NCAA eligibility at the University of Denver playing in 41 games posting 23 goals and 11 assists for a 34 points along with 12 penalty minutes and a plus/minus of +19... Tied for team lead in goals with current Oilers prospect Carter Savoie... 7th in points among forwards, 9th in assists... His goals and points were NCAA career-highs.

2017-22: Dressed for 114 games over 4 seasons at Bowling Green... Potted 51 goals and 50 helpers for 101 points as well as 124 penalty minutes and a plus/minus of +46... His team-leading 20 goals during the 2019-20 season was also his best total at the school... Enjoyed his best point production (13-16-29) in his final year at BG.. Ranked 2nd in goals and points among forwards.

CAMERON WRIGHT STATISTICS

CAREER S	TATISTICS		REGU	JLAR SE	ASON				PLAY	OFFS				
SEASON	TEAM	LEAGUE	GP	G	Α	PTS	PIM	+/-	GP	G	Α	PTS	PIM	+/-
2017-22	Bowling Green	NCAA	144	51	50	101	124	46	-	-	-	-	-	-
2021-22	Univ. Denver	NCAA	41	23	11	34	12	19	-	-	-	-	-	-
2022-23	Utah	ECHL	64	29	34	63	136	-8	6	2	5	7	23	-1
	Bakersfield	AHL	2	0	0	0	0	-	-	-	-	-	-	-
2023-24	Bakersfield	AHL	48	12	9	21	30	9	2	0	0	0	0	-1
	AHL TOTALS		50	12	9	21	30	9	2	0	0	0	0	-1
	ECHL TOTALS		64	29	34	63	136	-8	6	2	5	7	23	-1
	NCAA TOTALS		185	74	61	135	126	65	-	-	-	-	-	-

EDMONTON OILERS ALL-TIME NUMERICAL ROSTER - 1979-80 TO 2023-24

- * Players listed have played in at least one regular season or playoff game as an Oiler.
- ** The most recent player to wear the number is listed in BOLD. Current roster player names listed in BOLD AND CAPITALIZED with their current number

#1

Laurent Brossoit

Ty Conklin

Wayne Cowley

Don Cutts

Grant Fuhr

Joaquin Gage

Peter Ing

Jason LaBarbera

Peter LoPresti

Mike Minard

Mike Morrison

Kari Takko

Ron Tugnutt

#2

Bob Beers

EVAN BOUCHARD

Eric Brewer

Jim Ennis

Lee Fogolin Jr.

Matt Greene

Brett Hauer

Aaron Johnson

Chris Joseph

Duncan Keith

Boris Mironov

Jeff Petry

Andrej Sekera

Igor Ulanov

Jim Vandermeer

#3

Al Hamilton

(Number was retired on October 10, 1980)

#4

Taylor Hall

Kevin Lowe

Kris Russell

(Number was retired on November 5, 2021)

#5

Cody Ceci

Mark Fayne

Mark Fraser

Kevin Gravel

Brett Hauer

Doug Hicks

Jim Playfair

Tom Poti

Alexei Semenov

Ladislav Smid

Steve Smith

Brad Werenka

#6

Jeff Beukeboom

Colin Campbell

Rick Chartraw

Dean Clark

Bobby Dollas

Brian Glynn

Ian Herbers

John Hughes

Jesse Joensuu

Garry Lariviere

Adam Larsson

Gord Mark

Bryan Muir

Jeff Norton

Adam Pardy

....

Kris Russell

Dan Smith
Jaroslav Spacek

Jai Ostav Spacck

Ken Sutton

Ryan Whitney

#7

Jason Arnott

Ron Chipperfield

Daniel Cleary

Paul Coffey

Martin Gelinas

Mark Lamb

Fredrik Lindquist

(Number was retired on October 18, 2005)

#8

Dean Arsene

Sean Brown

DRAKE CAGGIULA

Zdeno Ciger

Doug Friedman

Steve Graves

Kari Jalonen

Reg Kerr

Stu Kulak

John LeBlanc

Dave Lumlev

Alexei Mikhnov

John Miner

Joe Murphy

Frank Musil

Michel Petit

Ales Pisa

Ty Rattie

Griffin Reinhart

Derek Roy

Geoff Sanderson

Gord Sherven

Risto Siltanen

Doug Smith

Kyle Turris

Wayne Van Dorp

Ray Whitney

#9

Glenn Anderson

Shayne Corson

Bill Guerin

Jim Harrison

Ralph Intranuovo

Natpii iiiti aiiuov

Kari Makkonen

Bernie Nichols

Mike Watt

(Number was retired on January 18, 2009)

#10

Ron Areshenkoff

Kevin Brown

Ilya Byakin

Mariusz Czerkawski

1-1011032 02

Pat Falloon

Matti Hagman Shawn Horcoff

Silawii i lui

Steve Kelly

Joakim Nygard

Jaroslav Pouzar DEREK RYAN

DLINLK INTA

Ryan Smyth Esa Tikkanen

Chris Wideman

Nail Yakupov

#11

Mark Messier

(Number was retired on February 27, 2007)

#12

Micah Aivazoff

Bobby Allen

Jesse Belanger

Mike Bishai Jimmy Carson

Colby Cave

Alex Giroux

#12 continued

Adam Graves Josh Green Dave Hannan Roman Horak Joe Hulbig Dave Hunter Rob Klinkhammer Krys Kolanos David Maley Troy Mallette Robert Nilsson

Michel Picard Steve Rice Mathieu Roy Sergei Samsonov

Nathan Walker

Tyler Wright

#13

Cam Barker Mike Brown Michael Cammalleri Andrew Cogliano **David Desharnais** Jason Garrison Todd Harvey Risto Jalo

MATTIAS JANMARK

Ken Linseman Steve Pinizzotto Jesse Puljujarvi German Titov

#14

Laurie Boschman Ray Cote Jordan Eberle

MATTIAS EKHOLM

Mats Lindaren Blair MacDonald Craig MacTavish Kent Nilsson Domenic Pittis Walt Poddubny Jani Rita Bert Robertson **Devin Shore** Esa Tikkanen Raffi Torres

#15

Josh Archibald Drake Berehowsky Wayne Bianchin Curt Brackenbury Kyle Brodziak Jeff Brubaker Pat Conacher Geoff Courtnall Dan Currie Miroslav Frycer Steve Graves **David Haas** Greg Hawgood Joe Hulbig **Brad Isbister** Chad Kilger Dan LaCouture Joffrey Lupul

Greg McKegg

Mike Moller Fredrik Olausson Alex Petrovic Tyler Pitlick Marty Reasoner Steve Rice David Roberts Nick Schultz Trevor Sim Tomas Srsen Scott Thornton Alex Tidev Kevin Todd

#16

Tyler Benson

Derick Brassard Kelly Buchberger Colin Fraser Darcy Hordichuk Pat Hughes Jujhar Khaira Rem Murray Dan Newman Selmar Odelein Ryan Potulny Teddy Purcell **Bobby Schmautz** Jarret Stoll Mike York

#17

Rem Murray Scott Thornton Jari Kurri Cam Connor

(Number was retired on October 6, 2001)

#18

Ken Berry Brett Callighen Scott Fraser Danny Gare

ZACH HYMAN

Kirk Maltby Terry Martin Dan McGillis Barrie Moore Ethan Moreau Mark Napier James Neal Miroslav Satan Craig Simpson Ryan Strome

#19

Don Ashby **Brian Benning** Ken Berry Sven Butenschon **Boyd Devereaux** Bill Flett Danny Gare Chris Hait

ADAM HENRIQUE

Mikko Koskinen Norm Lacombe Willy Lindstrom Kent Manderville Patrick Maroon Patrick O'Sullivan Marty Reasoner Bryan Rodney Mike Rogers Justin Schultz Anatoli Semenov Devin Shore Tyler Wright

#20

Keith Acton Eric Belanger Josef Beranek Marc-Andre Bergeron Billy Carroll Jason Chimera Jeff Chychrun Jozef Cierny Radek Dvorak Steve Dykstra Luke Gazdic Martin Gelinas **Curtis Glencross** Jochen Hecht Tony Hrkac Mike Hudson Slater Koekkoek Marc LaForge Dave Lumley Moe Mantha Scott Metcalfe Boris Mironov

#21

Barrie Moore

David Oliver

Toby Petersen

Jaroslav Pouzar

Shaun Van Allen

Brad Zavisha

Ladislav Benysek Shavne Corson Mariusz Czerkawski Vincent Damphousse Adam Erne

Andrew Ference Randy Gregg Dominik Kahun Ales Kotalik Igor Kravchuk Daniel Lacroix Ryan Potulny Jason Smith Stan Weir Valeri Zelepukin

#22

Keith Aulie

Tyson Barrie Anson Carter

Ron Carter

Adam Cracknell

Roman Hamrlik

Charlie Huddy

Jean-Francois Jacques

Rem Murray

Poul Popiel

Luke Richardson

Tobias Reider

Jani Rita

#23

Keith Acton

Jason Bonsignore

Kyle Brodziak

Sean Brown

Cory Cross

Dan Currie

Mike Forbes

SETH GRIFFITH

Marc Habscheid

Greg Hawgood

Matt Hendricks

Tomas Jonsson

Tommy Lehmann

Moe Lemay

Moe Lemay

Dave Manson

Dan McGillis

Linus Omark

Tom Roulston

Martin Rucinsky

Riley Sheahan

Ryan Spooner

Nick Stajduhar

Dick Tarnstrom

Vladimir Vujtek

Jim Wiemer

#24

Brad Aitken

Dan Currie

TRAVIS DERMOTT

Peter Driscoll

Brad Hunt

Christian Laflamme

Brad Malone

Dave Manson Bryan Marchment Kevin McClelland Janne Niinimaa

Theo Peckham

Tom Roulston

Steve Staios

#25

Greg Adams

Greg de Vries

Mike Grier

Jan Heida

Don Jackson

Reg Kerr

Krys Kolanos

Mike Moller

DARNELL NURSE

Joni Pitkanen

Geoff Smith

Mike Stapleton

Todd Strueby

Raimo Summanen

Andy Sutton

Mike Toal

#26

Mark Arcobello

Erik Cole

Dan Currie

Peter Eriksson

Mike Forbes

Kurtis Foster

Tom Gorrence

David Haas

Ken Hammond

Mattias Janmark

Mike Krushelnvski

Mikko Luoma

Brandon Manning

Todd Marchant

Max Middendorf

Don Nachbaur

liro Pakarinen

Shion Podein

Pat Price

Craig Redmond

D - !! - D - - + - - | - ! - - - -

Reijo Ruotsalainen

David Shaw Todd Strueby Shaun Van Allen

Brad Winchester

#27

Adam Clendening

Todd Elik

Boyd Gordon

Mike Green

Dave Hunter

Ralph Intranuovo

Kim Issel

BRETT KULAK

Georges Laraque

Reed Larson

Milan Lucic

Scott Mellanby

- .. -

Dustin Penner

Dave Semenko

Ron Shudra Peter White

#28

Andreas Athanasiou

John Blum

Jesse Boulerice

Kyle Brodziak

CONNOR BROWN

Jason Chimera

Dave Dryden

Matt Fraser

Bill Huard

Ryan Jones

Lauri Korpikoski

Larry Melnyk

Craig Muni

Ryan Murray

Lance Nethery

Roman Oksiuta

Alex Selivanov

Gord Sherven

Jiri Slegr

Ken Solheim

Roy Sommer

Mike Stapleton

Todd Strueby

Danny Syvret

Patrick Thoresen

#29

Josef Beranek

Jason Bowen

Ty Conklin

Patrick Cote

Louie Debrusk

LEON DRAISAITL

Martin Gerber

Kari Haakana

Don Jackson

Steve Passmore

Jim Playfair

Daryl Reaugh

Reijo Ruotsalainen

Vladimir Ruzicka

Alex Selivanov

Daniel Tjarngvist

Igor Vyazmikin

#30

Richard Bachman

Bob Essensa

Ron Low

Jussi Markkanen

CALVIN PICKARD

Bill Ranford
Dominic Roussel

Ben Scrivens

Warren Skorodenski

Mike Zanier

#31

Fred Brathwaite

Grant Fuhr

Joaquin Gage

Curtis Joseph

Eddie Mio

(Number was retired on October 9, 2003)

#32

Richard Bachman

Dave Brown

Scott Ferguson

Nick Fotiu

Mathieu Garon

Matt Greene

Dean Kennedy

Gord Mark

#32 continued

Alan May Craig Millar Daryl Reaugh

Miroslav Satan

Alex Stalock

Anthony Stolarz Ryan Stone Ron Tugnutt

Jim Wiemer

#33

VIKTOR ARVIDSSON

Brvon Baltimore Marco Baron John Bednarski Jiri Dopita **Bob Dupuis** Gary Edwards Norm Foster Kim Issel Dan LaCouture Steve MacIntyre Dan McGillis Marty McSorley

Lindsay Middlebrook Scott Pearson Eldon Reddick

Peter Sarno

Cam Talbot

Colten Teubert Marko Tuomainen

#34

Tyler Bunz

Glen Cochrane Yann Danis Dave Donnelly Jim Dowd Donald Dufresne Todd Elik

Len Esau **Brent Grieve** Greg Hawgood Dean Hopkins

Alexander Kerch Gord Mark Darcy Martini Ryan McGillis Scott Metcalfe

Fernando Pisani Michel Riesen Vladimir Vorobiev Mike Ware Sergei Zholtok

#35

Adam Bennett Jim Corsi Randy Exelby Viktor Fasth Mike Greenlay Nikolai Khabibulin Francois Leroux Craig Millar Al Montoya Andy Moog

Tommy Salo Mikhail Shtalenkov

Dwayne Roloson

Bryan Muir

#36

Bruce Bell

Dennis Bonvie Drake Caggiula Jack Campbell Dylan Holloway Shawn Horcoff Ralph Intranuovo Jussi Jokinen Philip Larsen Charles Linglet Norm Maciver Todd Marchant Selmar Odelein Joel Persson Marc-Antoine Pouliot Mathieu Roy Jarret Stoll

#37

Brad Werenka

Daniel Cleary Warren Foegele Denis Grebeshkov Doug Halward Dave Hunter Dean McAmmond

Tom McMurchy

Michael Peca Richard Petiot Lennart Petrell **Brian Swanson**

#38

Jeff Deslauriers

Chris Ferraro lain Fraser Terran Sandwith

#39

Sam Carrick

Alex Chiasson Chris Minard Anders Nilsson Doug Weight Bogdan Yakimov

#40

Fred Brathwaite Devan Dubnyk Scott Ferguson

Jonas Gustavsson

Ken Sutton Danny Syvret Stephen Valiquette

#41

Will Acton Taylor Chorney **Brent Gilchrist** Jean-Francois Jacques Bill McDougall Mike Smith

#42

Josef Beranek Kevin Brown Rvan O'Marra Brendan Perlini

Tony Salmelainen Anton Slepyshev Yan Stastny Doug Weight

#43

Dennis Bonvie Josh Currie Jason Strudwick

#44

JOSH BROWN

Zack Kassian Doug Lynch Janne Niinimaa Corey Potter Chris Pronger Rob Schremp Sheldon Souray

#45

Taylor Beck Shawn Belle Mark Fistric Joseph Gambardella **Toby Petersen** Ales Pisa

#46

Pontus Aberg

Todd Reirden Jani Rita Zack Stortini

#47

Marc-Andre Bergeron Paul Comrie **Keegan Lowe** Don Murdoch

#48

Ryan Hamilton Alex Plante

#49

TY EMBERSON

Theo Peckham

#50

Stuart Skinner

#51

Kyle Brodziak Philippe Cornet Andrei Kovalenko Anton Lander **TROY STECHER**

#52

Allan Rourke

Patrick Russell

Jerred Smithson

#53

JEFF SKINNER

#54

Xavier Bourgault

Jujhar Khaira

Chris Vandevelde

#55

Drew Bannister

Ben Eager

Alex Henry

Dylan Holloway

Mark Letestu

Igor Ulanov

#56

Teemu Hartikainen

Kailer Yamamoto

#57

Anton Lander

Colin McDonald

David Perron

#58

Andrew Miller

Johan Motin

Jeff Petry

Dmitri Samorukov

Anton Slepyshev

#59

Brad Hunt

#60

Sebastien Bisaillon

Markus Granlund

#62

Mark Arcobello

Eric Gryba

Raphael Lavoie

Iiro Pakarinen

Tim Sestito

#63

Tyler Ennis

#64

Jason Bonsignoire

Milan Kytnar

Nail Yakupov

#65

Cooper Marody

Mark Napier

#67

Gilbert Brule

Benoit Pouliot

#68

Tyler Pitlick

#70

Curtis Hamilton

Dmitri Kulikov

Colton Sceviour

#71

Ryan Mcleod

Petr Sykora

Lubomir Visnovsky

#73

Valentin Zykov

Vincent Desharnais

#74

Ethan Bear

STUART SKINNER

#75

Evan Bouchard

#76

Phil Kemp

Bryan Young

#77

Tom Gilbert

Oscar Klefbom

Adam Oates

Garry Unger

#78

Anton Belov

Marc-Antoine Pouliot

#79

Dillon Simpson

#80

Ilya Bryzgalov

Markus Niemelainen

#81

Yohann Auvitu

Taylor Fedun

#82

Caleb Jones

Jordan Oesterle

#83

Matt Benning

Ales Hemsky

#84

Oscar Klefbom

William Lagesson

#85

Petr Klima

Martin Marincin

Liam Reddox

#86

Philip Broberg

Nikita Nikitin

#87

David Musil

#88

Brandon Davidson

Rob Schremp

#89

Mike Comrie

Sam Gagner

#90

COREY PERRY

#91

Drake Caggiula

Mike Comrie

Gaetan Haas

EVANDER KANE

Magnus Paajarvi

#92

Tomas Jurco

VASILY PODKOLZIN

#93

Petr Nedved

RYAN NUGENT-HOPKINS

#94

Ryan Smyth

#97

CONNOR MCDAVID

#98

Jesse Puljujarvi

#99

Wayne Gretzky

(Number was retired on

October 1, 1999)





ANAHEIM DUCKS

HONDA CENTER | 2695 E. Katella Ave. | Anaheim, CA 92806

0: 714-940-2900 | **F:** 714-940-2953 | **Website:** www.nhl.com/ducks

Twitter: @AnaheimDucks | Arena Capacity: 17,174

2024-25 GAMES VS ANAHEIM

AT EDMONTON – Jan. 3, Mar. 4 AT ANAHEIM – Dec. 29, Apr. 7

CLUB DIRECTORY

General Manager	Pat Verbeek
Asst. General Manager	
Head Coach	· · · · · · · · · · · · · · · · · · ·
Assistant Coaches	<u> </u>
Video Coach	•

EDMONTON OILERS VS ANAHEIM DUCKS

YEARLY R	ECOR	D 199	3-94	TO 2	023-	24					ΔΤ	FDMC	ONTON					AT AN	ΔHFIN	Л	
SEASON	GP	W	L	Т	OTL	GF	GA	PTS	PCT.	w	L	T	OTL	GF	GA	W	L	T	OTL	GF	GA
1993-94	6	1	5	0	0	13	23	2	0.167	0	3	0	0	6	13	1	2	0	0	7	10
1994-95	4	2	2	0	0	11	10	4	0.500	2	0	0	0	4	1	0	2	0	0	7	9
1995-96	5	4	1	0	0	11	5	8	0.800	3	0	0	0	8	3	1	1	0	0	3	2
1996-97	5	0	4	1	0	8	18	1	0.100	0	2	0	0	2	6	0	2	1	0	6	12
1997-98	6	2	4	0	0	14	17	4	0.333	1	2	0	0	6	10	1	2	0	0	8	7
1998-99	5	3	2	0	0	15	12	6	0.600	1	1	0	0	2	2	2	1	0	0	13	10
1999-00	4	2	2	0	0	9	8	4	0.500	2	0	0	0	6	2	0	2	0	0	3	6
2000-01	4	2	1	1	0	13	11	5	0.625	2	0	0	0	8	5	0	1	1	0	5	6
2001-02	4	3	1	0	0	8	5	6	0.750	2	0	0	0	6	3	1	1	0	0	2	2
2002-03	4	4	0	0	0	11	5	8	1.000	2	0	0	0	6	4	2	0	0	0	5	1
2003-04	4	3	1	0	0	8	7	6	0.750	2	0	0	0	3	1	1	1	0	0	5	6
2004-05										NOT PL	AY										
2005-06	4	4	0	0	0	18	11	8	1.000	2	0	0	0	8	6	2	0	0	0	10	5
2006-07	4	1	2	0	1	9	15	3	0.375	1	0	0	1	6	4	0	2	0	0	3	11
2007-08	4	3	1	0	0	13	5	6	0.750	1	1	0	0	6	3	2	0	0	0	7	2
2008-09	4	2	1	0	1	13	13	5	0.625	0	1	0	1	5	8	2	0	0	0	8	5
2009-10	4	0	4	0	0	9	20	0	0.000	0	2	0	0	5	10	0	2	0	0	4	10
2010-11	4	1	2	0	1	8	12	3	0.375	0	1	0	1	2	7	1	1	0	0	6	5
2011-12	4	1	2	0	1	6	13	3	0.375	0	1	0	1	2	8	1	1	0	0	4	5
2012-13	3	0	3	0	0	2	8	0	0.000	0	2	0	0	1	6	0	1	0	0	1	2
2013-14	5	2	3	0	0	14	16	4	0.400	2	0	0	0	8	5	0	3	0	0	6	11
2014-15	4	0	4	0	0	5	13	0	0.000	0	2	0	0	3	6	0	2	0	0	2	7
2015-16	5	1	3	0	1	9	13	3	0.300	0	3	0	0	4	8	1	0	0	1	5	5
2016-17	5	3	2	0	0	14	12	6	0.600	2	0	0	0	6	4	1	2	0	0	8	8
2017-18	4	2	1	0	1	14	14	5	0.625	1	0	0	1	6	6	1	1	0	0	8	8
2018-19	4	2	1	0	1	8	8	5	0.625	1	1	0	0	3	6	1	0	0	1	5	2
2019-20	2	1	0		1	9	6	3	0.75	0	0		0	0	0	1	0		1	9	6
2020-21									DII	NOT PL	AY										
2021-22	3	3	0		0	19	9	6	1	2	0		0	13	8	1	0		0	6	1
2022-23	4	3	1		0	18	7	6	0.75	1	1		0	9	4	2	0		0	9	3
2023-24	4	4	0	0	0	26	8	8	1.000	2	0	0	0	14	3	2	0	0	0	12	5
1993-2024	122	59	53	2	8	331	322	128	0.525	32	23	0	5	156	150	27	30	2	3	175	172

EDMONTON OILERS VS ANAHEIM DUCKS

2023-24 RESULTS & STATISTICS

AT EDMONTON 30 Mar '24 26 Nov '23	ANA 1 (ò		Ryan	WINN Conno Nuger	r McD	avid	AT AN 09 Fel 31 De		EDM 5 EDM 7		3			Lec	IING Go on Drais on Drais	saitl
OILERS	GP	G	A	Р	+/-	PIM	PP	SH	DUCK	s	GP	G	Α	Р	+/-	PIM	PP	SH
Connor McDavid	4	3	9	12	8	2	1	0		e Vatrano	4	1	3	4	-7	0	0	0
Leon Draisaitl	4	3	6	9	10	14	2	0	Max Jo		3	3	0	3	1	0	0	0
Zach Hyman	4	5	2	7	5	0	0	0		Strome	4	2	1	3	0	13	1	0
Evander Kane	4	5	1	6	6	2	0	0	Cam F		4	1	2	3	-14	0	1	0
Warren Foegele	4	3	3	6	4	2	0	0		der Killorn	3	1	1	2	-7	2	1	0
Evan Bouchard	4	0	5	5	5	2	0	0		Henrique	3	0	2	2	-4	2	0	0
Darnell Nurse	4	0	5	5	7	2	0	0		eason	4	0	1	1	-4	2	0	0
Mattias Ekholm	4	2	2	4	10	7	1	0		Silfverberg	4	0	1	1	-2	2	0	0
Vincent Desharnais	4	0	4	4	3	2	0	0		aakanainen	4	0	1	1	-2	0	0	0
Brett Kulak	4	1	1	2	5	2	0	0		Gudas	3	0	1	1	-1	0	0	0
Ryan McLeod	4	1	1	2	2	0	0	0		Mintyukov	3	0	1	1	-3	2	0	0
Connor Brown	3	0	2	2	2	0	0	0		ırlsson	2	0	1	1	-1	2	0	0
Ryan Nugent-Hopkins	4	1	0	1	4	0	0	0	Trevor	Zegras	2	0	1	1	-2	14	0	0
James Hamblin	2	1	0	1	1	0	0	0	Sam C		3	0	0	0	-1	0	0	0
Adam Henrique	1	1	0	1	2	2	0	0	Benoi	-Olivier Groulx	3	0	0	0	-6	0	0	0
Derek Ryan	4	0	1	1	2	0	0	0	Ross J	ohnston	3	0	0	0	-2	0	0	0
Adam Erne	2	0	1	1	1	0	0	0	Ilya Ly	ubushkin	3	0	0	0	-3	6	0	0
Corey Perry	2	0	1	1	2	2	0	0	Masor	McTavish	3	0	0	0	-5	2	0	0
Sam Carrick	1	0	1	1	1	0	0	0	Troy T	erry	3	0	0	0	-8	0	0	0
Mattias Janmark-Nylen	4	0	0	0	2	16	0	0	Jackso	n LaCombe	2	0	0	0	-5	2	0	0
Cody Ceci	3	0	0	0	3	0	0	0	Gusta	/ Lindstrom	2	0	0	0	0	0	0	0
Dylan Holloway	1	0	0	0	-1	0	0	0	Isac L	undestrom	2	0	0	0	-2	0	0	0
Troy Stecher	1	0	0	0	1	0	0	0	Brock	McGinn	2	0	0	0	-2	2	0	0
									Jamie	Drysdale	1	0	0	0	-3	0	0	0
									Williar	n Lagesson	1	0	0	0	-2	2	0	0
									Olen Z	ellweger	1	0	0	0	-1	0	0	0
OILERS GOALTENDE	RS	GP		М	IN		W-L	-OT	GA	SA	,	SV		GAA			SV%	
Calvin Pickard		3		17	79		3-	0-0	6	79		73		2.01			.924	
Stuart Skinner		1		į	59		1-	0-0	2	23		21		2.05			.913	
DUCKS GOALTENDE	RS	GP		М	IN		W-L	-OT	GA	SA	:	SV		GAA			SV%	
John Gibson		4		19				2-0	17	107		90		5.32			.841	
Lukas Dostal		2		2	17		0-	2-0	8	26		18		10.30			.692	
GOALS BY PERIOD	1	2	2	3	3	OT	TO	TAL	SHOTS	S BY PERIOD	1		2	3	3	OT	TO	TAL
Oilers	9	g)	8		0		26	Oilers		42		2	40		0		134
Ducks	4	1		3	3	0		8	Ducks		47	2	8	27	7	0		102
POWERPLAY			PP	G	Δ	TT		PCT.	PFNΔ	LTY KILLING			ŗ	PK	Т	SH	ı	PCT.
Oilers				4		15		26.7	Oilers	MELINU				8		11		72.7
Ducks				3		11		27.3	Ducks				-	l1		15		73.3



BOSTON BRUINS

TD GARDEN | 100 Legends Way | Boston, MA 02114

0: 617-624-1900 | **F**: 617-523-7184 | **Website**: www.nhl.com/bruins

PR Website: www.nhl.com/bruins/media | Twitter: @NHLBruins | Arena Capacity: 17,850

2024-25 GAMES VS BOSTON

AT EDMONTON – Dec. 19 AT BOSTON — Jan. 7

CLUB DIRECTORY

General Manager	Don Sweeney
Asst. General Manager	
Head Coach	, , , , , ,
	Joe Sacco, Chris Kelly, Jay Leach, Bob Essensa

EDMONTON OILERS VS BOSTON BRUINS

YEARLY RE	ECORI	D 197	9-80	TO 2	023-2	24					ΔТ	FDMC	NTON					AT RO	OSTON		
SEASON	GP	W	L	Т	OTL	GF	GA	PTS	PCT.	W	Ĺ	T	OTL	GF	GA	W	L	T	OTL	GF	GA
1979-80	4	0	4	0	0	6	17	0	0.000	0	2	0	0	3	6	0	2	0	0	3	11
1980-81	4	1	3	0	0	13	23	2	0.250	1	1	0	0	8	10	0	2	0	0	5	13
1981-82	3	0	1	2	0	8	11	2	0.333	0	0	2	0	6	6	0	1		0	2	5
1982-83	3	0	2	1	0	11	16	1	0.167	0	1	0	0	3	5	0	1	1	0	8	11
1983-84	3	2	1	0	0	8	6	4	0.667	2	0	0	0	7	2	0	1	0	0	1	4
1984-85	3	2	1	0	0	14	10	4	0.667	1	0	0	0	7	2	1	1	0	0	7	8
1985-86	3	2	1	0	0	13	11	4	0.667	1	1	0	0	8	8	1	0	0	0	5	3
1986-87	3	1	2	0	0	10	10	2	0.333	1	0	0	0	6	2	0	2	0	0	4	8
1987-88	3	1	1	1	0	10	12	3	0.500	1	1	0	0	8	10	0	0	1_	0	2	2
1988-89	3	0	3	0	0	7	13	0	0.000	0	1	0	0	2	4	0	2	0	0	5	9
1989-90	3	0	2	1	0	5	12	1	0.167	0	1	1	0	3	6	0	1	0	0	2	6
1990-91	3	1	2	0	0	15	11	2	0.333	1	0	0	0	8	1	0	2	0	0	7	10
1991-92	3	1	2	0	0	10	14	2	0.333	0	1	0	0	3	5	1	1	0	0	7	9
1992-93	2	1	1	0	0	7	9	2	0.500	0	1	0	0	3	6	1	0	0	0	4	3
1993-94	2	0	2	0	0	2	8	0	0.000	0	1	0	0	1_	3	0	1	0	0	1	5
1994-95										D NOT PLA	AY										
1995-96	2	1_	_1_	0	0	8	10	2	0.500	0	1	0	0	4	7	1	0	0	0	4	3
1996-97	2	2	0	0	0	10	3	4	1.000	1_	0	0	0	4	3	1	0	0	0	6	0
1997-98	2	0	2	0	0	2	5_	0	0.000	0	1	0	0	1_	2	0	1	0	0	1_	3
1998-99	1	0	1	0	0	0	2	0	0.000	0	1	0	0	0	2	0	0	0	0	0	0
1999-00	2	_1_	0	_1_	0	6	4	3	0.750	1	0	0	0	4	2	0	0	1_	0	2	2
2000-01	1	1	0	0	0	6	1_	2	1.000	1	0	0	0	6	1	0	0	0	0	0	0
2001-02	1	0	0	0	1	0	1_	1	0.500	0	0	0	0	0	0	0	0	0	1	0	1
2002-03	2	0	2	0	0	4	10	0	0.000	0	1	0	0	3	4	0	1	0	0	1	6
2003-04	1	0	11	0	0	3	4	0	0.000	0	0	0	0	0	0	0	1	0	0	3	4
2004-05		_	_	_						D NOT PLA		_					_	_	_	_	
2005-06	1	0	0	0	1	4	5	1	0.500	0	0	0	1	4	5	0	0	0	0	0	0
2006-07	1	0	1	0	0	0	3	0	0.000	0	0	0	0	0	0	0	1	0	0	0	3_
2007-08	0	0	0	0	0	0	0	0	n/a	0	0	0	0	0	0	0	0	0	0	0	0
2008-09	<u>_</u>	0	0	0	1	0	1	1	0.500	0	0	0	1	0	1	0 0	0	0	0	0	0
2009-10	1	0	11	0	0	0	2	0	0.000	0	0	0	0	0	0		1	0	0	0	2
2010-11 2011-12	<u>1</u> 1	0	1	0	0	2	3	0	0.000	0	1	0	0	2	3	0 0	0	0	0	0	
2011-12	0	0	0	0	0	3 0	6 0	0	0.000	0	0	0	0	0	0	0	1 0	0	0	3 0	6 0
2012-13	2	0	2	0	0	2	8	0	n/a 0.000	0	1	0	0	2	4	0	1	0	0	0	4
2013-14	2	1	1	0	0	6	8	2	0.500	1	0	0	0	4	3	0	1	0	0	2	5
2014-15	2	2	0	0	0	6	4	4	1.000	1	0	0	0	3	2	1	0	0	0	3	2
2015-10	2	2	0	0	0	11	7	4	1.000	1	0	0	0	7	4	1	0	0	0	4	3
2010-17	2	1	1	0	0	6	5	2	0.500	0	1	0	0	2	3	1	0	0	0	4	2
2017-18	2	1	1	0	0	4	6	2	0.500	1	0	0	0	3	2	0	1	0	0	1	4
2010-19	2	1	0		1	1	1	3	0.75	0	0		1	1	2	1	0		0	4	1
2020-21			U					<u> </u>		D NOT PLA							U		U		
2020-21	2	1	1		0	1	1	2	0.5	0	1		0	2	3	1	0		0	5	3
2021-22	2	1	1		0	5	5	2	0.5	0	1		0	2	3	1	0		0	3	2
2023-24	2	1	0	0	1	7	7	3	0.750	0	0	0	1	5	6	1	0	0	0	2	1
1979-2024	85	28	46	6	5	244	302	67	0.394	15	20	3	4	133	138	13	26	3	1	111	164

EDMONTON OILERS VS BOSTON BRUINS

2023-24 RESULTS & STATISTICS

AT EDMONTON 21 Feb '24 *	BOS 6 @	SCORE @ EDM 5				WINN Charle			AT BOSTO 05 Mar '24		EDM 2	SCORE BOS 1					ING G on Drai	
OILERS	GP	G	Α	Р	+/-	PIM	PP	SH	BRUINS		GP	G	Α	Р	+/-	PIM	PP	SH
Connor McDavid	2	0	4	4	4	0	0	0	Mason Lol	nrei	2	0	3	3	2	0	0	0
Leon Draisaitl	2	2	0	2	2	0	0	0	Jake DeBr	usk	2	1	1	2	1	0	0	0
Warren Foegele	2	2	0	2	3	0	0	0	Charles M	cAvoy	2	1	1	2	-4	0	0	0
Zach Hyman	2	1	1	2	4	0	0	0	David Past	rnak	2	1	1	2	2	0	0	0
Evan Bouchard	2	0	2	2	4	0	0	0	Pavel Zach	na .	2	1	1	2	2	0	0	0
Cody Ceci	2	0	2	2	-2	0	0	0	Danton He	einen	2	0	2	2	0	0	0	0
Mattias Janmark-Nylen	2	1	0	1	-2	0	0	0	Parker Wo	therspoon	2	0	2	2	0	5	0	0
Corey Perry	2	1	0	1	-1	7	0	0	Trent Fred		2	1	0	1	-3	2	0	0
Mattias Ekholm	2	0	1	1	2	0	0	0	Morgan Ge		2	1	0	1	-1	2	1	0
Brett Kulak	2	0	1	1	-1	0	0	0	Brad Marc		2	1	0	1	-1	0	0	0
Darnell Nurse	2	0	1	1	-2	0	0	0	Jesper Boo		2	0	1	1	0	2	0	0
Connor Brown	2	0	0	0	0	0	0	0	Charlie Co		2	0	1	1	-1	0	0	0
Vincent Desharnais	2	0	0	0	0	0	0	0	Justin Bra		2	0	0	0	-1	0	0	0
Dylan Holloway	2	0	0	0	-1	2	0	0	Brandon C		2	0	0	0	-1	0	0	0
Evander Kane	2	0	0	0	-2	0	0	0	Matthew 0		2	0	0	0	0	0	0	0
Ryan McLeod	2	0	0	0	-1	2	0	0		Riemsdyk	2	0	0	0	0	2	0	0
Derek Ryan	2	0	0	0	-1	2	0	0	Derek Fort		1	0	0	0	-1	0	0	0
Sam Gagner	1	0	0	0	0	0	0	0	Jakub Lau		1	0	0	0	0	0	0	0
Ryan Nugent-Hopkins	1	0	0	0	0	0	0	0	Anthony R		1	0	0	0	0	2	0	0
Tryun Hugone Hopkins	-	Ū	Ū	Ū	Ū	Ū	J	Ū	Kevin Sha		1	0	0	0	1	0	0	0
OILERS GOALTENI Stuart Skinner	DERS	GP 2			IN 25		W-L 1-	- ОТ 0-1	GA 7	SA 61		5 V 54		GAA 3.37			SV % .885	
BRUINS GOALTEN Jeremy Swayman Linus Ullmark	DERS	GP 1 1			IN 63 62			- OT 0-0 0-1	GA 5 2	SA 42 26	3	5 V 57 24		GAA 4.75 1.93			SV % .881 .923	-
GOALS BY PERIOD	1	2	2		3	ОТ	TC)TAL	SHOTS BY	PERIOD	1	2		3		ОТ	TO	TAL
Oilers	1]	_		4	1			Oilers		21	18		26		3		68
Bruins	1	3	3	2	2	1		7	Bruins		23	20		15	i	3		61
POWERPLAY			PP	G	P	\TT		PCT.	PENALTY	KILLING			P	PK	Т	SH		PCT.
Oilers				0	•	5		0.0	Oilers				•	3		4		75.0
Bruins				1		4	2	25.0	Bruins					5		5		0.0



BUFFALO SABRES

KEYBANK CENTER | 1 Seymour H. Knox III Plaza | Buffalo, NY 14203 **0**: 716-855-4100 **F**: 716-855-4122 **Website**: www.nhl.com/sabres PR Website: www.sabresdigitalpressbox.com | Twitter: @BuffaloSabres

PR Twitter: @SabresPR Arena | Arena Capacity: 19,070

2024-25 GAMES VS BUFFALO

AT EDMONTON — Jan. 25 **AT BUFFALO** – Mar. 10

CLUB DIRECTORY

General Manager	Kevyn Adams
Asst. General Manager	
Head Coach	·
	Mike Bales, Matt Ellis, Marty Wilford, Seth Appert
Video Coach - Justin White	marcy whole, octar apport

EDMONTON OILERS VS BUFFALO SABRES

YEARLY RE	ECORI	D 197	9-80	TO 2	2023-2	24					ΛТ	EDMC	ONTON					AT BU	EENIC	١	
SEASON	GP	W	L	Т	0TL	GF	GA	PTS	PCT.	W	Ĺ	T	OTL	GF	GA	W	L	T	OTL	GF	GA
1979-80	4	ĭ	2	i	0	19	22	3	0.375	1	ī	Ö	0	8	9	0	ī	i	0	11	13
1980-81	4	1	1	2	0	13	12	4	0.500	1	0	1	0	8	5	0	1	1	0	5	7
1981-82	3	2	1	0	0	11	7	4	0.667	<u> </u>	1	0	0	5	4	1	0	0	0	6	3
1982-83	3	2	1	0	0	15	12	4	0.667	1	0	0	0	6	2	1	1	0	0	9	10
1983-84	3	2	1	0	0	12	6	4	0.667	2	0	0	0	11	3	0	1	0	0	1	3
1984-85	3	2	0	1	0	15	12	5	0.833	0	0	1	0	4	4	2	0	0	0	11	8
1985-86	3	1	2	0	0	9	11	2	0.333	1	1	0	0	7	7	0	1	0	0	2	4
1986-87	3	2	1	0	0	13	11	4	0.333	1	0	0	0	5	3	1	1	0	0	8	8
1987-88	3	3	0	0	0	16	6	6	1.000	2	0	0	0	11	34	<u>1</u> 1	0	0	0	5	2
1988-89	3	2	0	1	0	17	12	5	0.833		0	0	0	7	3	1	0	1	0	10	9
										1				•			1				
1989-90 1990-91	3	2	1	0	0	15	9	4	0.667	2	0	0	0	10	3	0	<u>l</u>	0	0	5_	6_
	3	2	1	0	0	9	7	4	0.667	<u>l</u>	0	0	0	4	2	1	1	0	0	5	5_
1991-92	3	1	1	1	0	11	14	3	0.500	<u>l</u>	0	0	0	5	2	0	1	1	0	6	12
1992-93	2	2	0	0	0	8	6	4	1.000	1	0	0	0	3	2	1	0	0	0	5_	4
1993-94	2	0	1_	1_	0	4	7	1	0.250	0	1	0	0	3	6	0	0	1	0	1_	1
1994-95						_				D NOT PLA			_				-	_			
1995-96	2	1		0	0	6	8	2	0.500	<u> </u>	0	0	0	5	4	0	Ţ	0	0	1	4
1996-97	2	2	0	0	0	7	4	4	1.000	<u>I</u>	0	0	0	4	3	1	0	0	0	3	
1997-98	2	0	1	1	0	4	5_	1	0.250	0	1	0	0	0	<u>I</u>	0	0	1	0	4	4
1998-99	2	2	0	0	0	11	6	4	1.000	1	0	0	0	6	3		0	0	0	5	3
1999-00	Ī	0	0	1	0	2	2	1	0.500	0	0	0	0	0	0	0	0	1	0	2	2
2000-01	2	2	0	0	0	7	2	4	1.000	1	0	0	0	3_	2		0	0	0	4	0
2001-02	1_	1	0	0	0	3	0	2	1.000	0	0	0	0	0	0	1	0	0	0	3	0
2002-03	1	0	0	1_	0	1_	1_	1	0.500	0	0	1_	0	1_	1	0	0	0	0	0	0
2003-04	1	1	0	0	0	4	1	2	1.000	1	0	0	0	4	1	0	0	0	0	0	0
2004-05										D NOT PLA	٩Y										
2005-06	1	0	1	0	0	1_	3	0	0.000	0	1	0	0	1_	3	0	0	0	0	0	0
2006-07	1	0	0	0	1_	1_	2	1	0.500	0	0	0	0	0	0	0	0	0	1	1	2
2007-08										D NOT PLA	٩Y										
2008-09	1	0	1	0	0	2	10	0	0.000	0	1	0	0	2	10	0	0	0	0	0	0
2009-10	1	0	1	0	0	1	3	0	0.000	0	0	0	0	0	0	0	1	0	0	1	3
2010-11	1	0	1	0	0	2	4	0	0.000	0	1	0	0	2	4	0	0	0	0	0	0
2011-12	1	0	1	0	0	3	4	0	0.000	0	0	0	0	0	0	0	1	0	0	3	4
2012-13									DII	D NOT PLA	٩Y										
2013-14	2	1	1	0	0	4	5	2	0.500	0	1	0	0	1	3	1	0	0	0	3	2
2014-15	2	2	0	0	0	6	4	4	1.000	1	0	0	0	3	2	1	0	0	0	3	2
2015-16	2	2	0	0	0	6	3	4	1.000	1	0	0	0	4	2	1	0	0	0	2	1
2016-17	2	0	1	0	1	5	10	1	0.250	0	1	0	0	2	6	0	0	0	1	3	4
2017-18	2	0	2	0	0	1	8	0	0.000	0	1	0	0	0	5	0	1	0	0	1	3
2018-19	2	2	0	0	0	11	5	4	1.000	1	0	0	0	7	2	1	0	0	0	4	3
2019-20	2	0	0		2	0	0	2	0.5	0	0		1	2	3	0	0		1	2	3
2020-21									DII	D NOT PLA	ΔY										
2021-22	2	1	1		0	8	4	2	0.5	1	0		0	6	1	0	1		0	2	3
2022-23	2	1	1		Ō	5	6	2	0.5	0	1		0	2	4	1	0		0	3	2
2023-24	2	1	Ō	0	1	10	5	3	0.750	1	Ō	0	Ö	8	3	0	Ö	0	1	2	2
1979-2024	85	44	26	10	5	302	265	103	0.606	26	12	3	1	160	122	18	14	7	4	142	143

EDMONTON OILERS VS BUFFALO SABRES

2023-24 RESULTS & STATISTICS

AT EDMONTON 21 Mar '24	BUF 3 (SCORE EDM 8									EDM 2	SCORI @ BUF 3				WINN	ING G Alex	
OILERS	GP	G	A	P	+/-	4 0 1 0 John-Jason Peterka 1 0 0 0 Tage Thompson 3 0 0 O Jacob Bryson 3 0 0 O Victor Olofsson 1 2 0 0 Bowen Byram 1 0 0 Connor Clifton 2 0 0 Lukas Rousek 3 0 0 Alex Tuch 2ach Benson Dylan Cozens Rasmus Dahlin Zemgus Girgensons 1 0 0 Tyson Jost 0 0 Tyson Jost 0 0 Tyson Jost 0 0 Tyson Jost 0 Tyson Jost 0 Tyson Jost 0 Tyson Jost	GP	G	A	P	+/-	PIM	PP	SH				
Leon Draisaitl	2	1	3	4		0		0	SABRES John-Jason Peterka Tage Thompson Jacob Bryson Victor Olofsson Bowen Byram Connor Clifton Lukas Rousek Alex Tuch Zach Benson Dylan Cozens Rasmus Dahlin Zemgus Girgensons Henri Jokiharju Tyson Jost Peyton Krebs Owen Power Jeff Skinner Jordan Greenway Eric Robinson GA SA 5 56 GA SA 10 71 SHOTS BY PERIOD Oilers	2	2	0	2	-2	2	0	0	
Connor McDavid	2	0	4	4				0	SABRES John-Jason Peterka Tage Thompson Jacob Bryson Victor Olofsson Bowen Byram Connor Clifton Lukas Rousek Alex Tuch Zach Benson Dylan Cozens Rasmus Dahlin Zemgus Girgensons Henri Jokiharju Tyson Jost Peyton Krebs Owen Power Jeff Skinner Jordan Greenway Eric Robinson GA SA 5 56 GA SA 10 71 SHOTS BY PERIOD Oilers	2	1	1	2	-1	2	1	0	
Mattias Ekholm	2	2	1	3	3	0	0	0	SABRES John-Jason Peterka Tage Thompson Jacob Bryson Victor Olofsson Bowen Byram Connor Clifton Lukas Rousek Alex Tuch Zach Benson Dylan Cozens Rasmus Dahlin Zemgus Girgensons Henri Jokiharju Tyson Jost Peyton Krebs Owen Power Jeff Skinner Jordan Greenway Eric Robinson GA SA 5 56 GA SA 10 71 SHOTS BY PERIOD Oilers Sabres	2	1	0	1	0	0	0	0	
Ryan McLeod	2	2	1	3	3	0	0	0	SABRES John-Jason Peterka Tage Thompson Jacob Bryson Victor Olofsson Bowen Byram Connor Clifton Lukas Rousek Alex Tuch Zach Benson Dylan Cozens Rasmus Dahlin Zemgus Girgensons Henri Jokiharju Tyson Jost Peyton Krebs Owen Power Jeff Skinner Jordan Greenway Eric Robinson GA SA 5 56 GA SA 10 71 SHOTS BY PERIOD Oilers Sabres	2	1	0	1	-2	0	0	0	
Zach Hyman	2	2	0	2	1	2	0	0	Bowen Byr	am	2	0	1	1	-2	0	0	0
Connor Brown	2	1	1	2	1	0	0	0			2	0	1	1	-1	2	0	0
Warren Foegele	2	1	1	2	2	0	0	1	Lukas Rous	sek	2	0	1	1	1	0	0	0
Evan Bouchard	2	0	2	2							2	0	1	1	-2	0	0	0
Darnell Nurse	2	1	0	1						on	2	0	0	0	0	0	0	0
Sam Carrick	2	0	1	1				0			2	0	0	0	-2	0	0	0
Cody Ceci	2	0	1	1				0			2	0	0	0	-2	0	0	0
Ryan Nugent-Hopkins	2	0	1	1							2	0	0	0	-3	0	0	0
Troy Stecher	1	0	1	1							2	0	0	0	-1	0	0	0
Adam Henrique	2	0	0	0							2	0	0	0	0	0	0	0
Mattias Janmark-Nylen		0	0	0					_		2	0	0	0	-2	0	0	0
Evander Kane	2	0	0	0							2	0	0	0	-3	4	0	0
Brett Kulak	2	0	0	0							2	0	0	0	-3	0	0	0
Corey Perry	2	0	0	0							1	0	0	0	-1	0	0	0
Vincent Desharnais	1	0	0	0							1	0	0	0	1	0	0	0
OILERS GOALTEN Stuart Skinner	IDERS	GP 2			IIN 25							S V 51		GAA 2.41			SV % .911	
SABRES GOALTE! Ukko-Pekka Luuk!		GP 2			II N 24							S V S1		GAA 4.82			SV % .859	
GOALS BY PERIOD Oilers	1 3	2			3		TC			PERIOD	1 26	22	2	3 22		ОТ 1	TC)TAL 71
Sabres	3	1			1						20	17		15		4		56
POWERPLAY			PP		ļ	NT <u>T</u>		PCT.		KILLING			F	PK	Т	SH		PCT.
Oilers				1		5		20.0						3		4		75.0
Sabers				1		4	2	25.0	Sabres					4		5	8	30.0



CALGARY FLAMES

SCOTIABANK SADDLEDOME | 555 Saddledome Rise SE | Calgary, AB T2P 3B9

0: 403-777-4636 | F: 403-777-2171 | Website: www.nhl.com/flames

PR Website: www.flamesmedia.ca | Twitter: @NHLFlames PR Twitter: @CgyFlamesPR | Arena Capacity: 19,289

2024-25 GAMES VS CALGARY

AT EDMONTON – Oct. 13, Mar. 29 AT CALGARY - Nov. 3

CLUB DIRECTORY

General Manager	Craig Conroy
	Dave Nonis, Brad Pascall
	Ryan Huska
Assistant Coaches	•
	Jamie Pringle

EDMONTON OILERS VS CALGARY FLAMES

EDIVIDIA	IUII	UILL	NO V	o UH	LUA	KILL	.AIVIL	3													
YEARLY R	ECOR	D 19	79-80	TO 2	023-	24					АТ	EDMO	NTON					AT CAL	GAR	1	
SEASON	GP	W	L	T	OTL	GF	GA	PTS	PCT.	W	Ĺ	T	OTL	GF	GA	W	L		OTL	GF	GA
1979-80	4	1	2	1	0	15	20	3	0.375	0	$\bar{1}$	1	0	7	9	1	1	Ô	0	8	11
1980-81	4	1	2	1	Ō	15	21	3	0.375	1	1	0	Ō	9	13	0	1	1	0	6	8
1981-82	8	5	2	1	Ō	41	31	11	0.688	2	1	1	0	23	16	3	1	Ō	Õ	18	15
1982-83	8	4	2	2	Õ	37	37	10	0.625	3	Ō	1	ő	22	17	1	2	1	Õ	15	20
1983-84	8	7	0	1	Õ	53	28	15	0.938	3	ő	1	ő	25	14	4	0	Ō	Õ	28	14
1984-85	8	6	1	1	Õ	39	29	13	0.813	3	Ŏ	1	Ŏ	22	13	3	1	Ŏ	Ŏ	17	16
1985-86	8	6	ī	1	Õ	40	33	13	0.813	4	Ŏ	Ō	ő	23	13	2	1	1	Õ	17	20
1986-87	8	1	6	1	0	29	39	3	0.188	i	2	1	ŏ	13	16	0	4	Ō	Õ	16	23
1987-88	8	3	4	1	Ö	33	33	7	0.438	1	3	Ō	Ö	15	16	2	i	1	ŏ	18	17
1988-89	8	2	5	1	0	27	35	5	0.313	2	1	1	ŏ	19	13	0	4	Ō	Õ	8	22
1989-90	8	3	4	1	ő	21	32	7	0.438	2	1	1	Ŏ	11	9	1	3	ŏ	ŏ	10	23
1990-91	8	3	4	1	0	27	25	7	0.438	2	2	Ō	0	13	11	1	2	1	0	14	14
1991-92	7	3	3	1	0	21	27	7	0.500	2	1	0	0	10	7	1	2	1	0	11	20
1992-93	7	1	6	0	0	15	32	2	0.143	1	3	0	0	8	16	0	3	0	0	7	16
1993-94	6	1	5	0	0	16	29	2	0.143	1	2	0	0	11	14	0	3	0	0	5	15
1994-95	5	1	4	0	0	14	22	2	0.200	1	2	0	0	- 11	12	0	2	0	0	5	10
1995-96	6	2	4	0	0	17	22	4	0.200	1	2	0	0	8	13	1	2	0	0	9	9
1996-97	5	3	2	0	0	23	14	6	0.600	2	0	0	0	8	4	1	2	0	0	15	10
1997-98	<u>5</u>	3	1	1	0	17	13	7	0.700	2	0	1	0	10	5	1	1	0	0	7	8
1998-99	6	4	1	1	0	17	11	9	0.750	2	0	1	0	9	6	2	1	0	0	8	5
1999-00	6	2	3	0	1	20	15	5	0.730	1	1	0	1	11	6	1	2	0	0	9	9
2000-01	5	4	0	1	0	14	7	9	0.900	2	0	0	0	5	2	2	0	1	0	9	5
2000-01	5	2	2	1	0	8	8	5	0.500	2	1	0	0	6	5	0	1	1	0	2	3
2001-02	5	2	3	0	0	15	15	4	0.400	0	2	0	0	4	8	2	1	0	0	11	7
2002-03	6	1	4	1	0	7	11	3	0.400	1	2	0	0	5	7	0	2	1	0	2	4
2003-04	U		4	1	U		11	<u> </u>		D NOT PL		U	U	<u> </u>		U		1	U		4
2004-05	8	3	5	0	0	18	26	6	اال 0.375	2 1001 PL	2	0	0	10	13	1	3	0	0	8	13
2005-00	8	3	5	0	0	14	21	6	0.375	2	2	0	0	7	10	1	3	0	0	7	11
2000-07	8	4	4	0	0	18	18	8	0.500	2	2	0	0	10	7	2	2	0	0	8	11
2007-08	6	3		0	1	19	19	7	0.583	2	0	0	1	10	6	1	2	0	0	9	13
2008-09	6		<u>2</u> 5	0	1	11	25	/	0.383		2	0	1	10			3	0		4	
2009-10		<u>0</u>	3	0	2	17	23	4	0.063	0		0	1	9	12 7	0 0	2	0	0 1	8	13 16
2010-11	6		34	0	0	15	18	4	0.333	1		0	0	8		1		0	0	- 0	
	6	2						4		1	2	0		o	12	<u>l</u>	2	0	· ·	11	6
2012-13	4		2	0	0	16	11		0.500	1	1		0		5	1	1		0	11	6
2013-14	<u>5</u> 5	2		0	2	9	14	6 1	0.600	0	1	0	2	3 2	12 9	2	0 2	0	0	6	2 12
2014-15			<u>4</u> 3				21		0.100	0	2		0		11	0		0	1	6	
2015-16	5	2		0	0	14 21	18	4 8	0.400	2	2	0	0	6		2	1	0	0	8	<u>7</u>
2016-17	4	4	0	0	0		11		1.000		0	0	0	14	5		0	0	0	12	
2017-18	5	3	2	0	0	16	12	6	0.600	3	0	0	0	14	8	0	2	0	0	2	4
2018-19	4	2	2	0	0	8	10	<u>4</u> 3	0.500	1	<u>_</u>	0	0	3	5	<u>l</u>	<u>_</u>	0	0	5	5
2019-20	4	1	2		1	15	15		0.375	0	1		1	4	8		Ţ		0	11	7
2020-21	10	6	4		0	34	28	12	0.6	4	1		0	18	9	2	3		0	16	19
2021-22	4	2			0	16	17	4	0.5	2	0		0	10	5	0	2		0	6	3
2022-23	3	2	I	^	0	8	7	4	0.667	0	1		0	3	4	2	0	^	0	5	3
2023-24	4	3	1	0	0	15	11	6	0.750	1	1	0	0	8	8	2	0	0	0	/	3
1979-2024	267	116	123	19	9	869	910	260	0.487	66	50	10	7	442	413	50	73	9	2	427	497
cgy 1980-2024	263	115	121	18	9	854	890	257	0.489	66	49	9	7	435	404	49	72	9	2	419	486
ATL 1979-198	0 4	1	2	1	0	15	20	3	0.375	0	1	1	0	7	9	1	1	0	0	8	11
		_	_	-	_			_		-	_	_	-	-	-	_	_	-	-	_	

 $^{^{\}star}$ Franchise located in Atlanta during 1979-80 season. Moved to Calgary for 1980-81 season



EDMONTON OILERS VS CALGARY FLAMES

2023-24 RESULTS & STATISTICS

AT EDMONTON 24 Feb '24 29 Oct '23		SCORI @ EDM 3 @ EDM 5	3				IING G ryden I Bouc	Hunt	AT CALGAI 06 Apr '24 20 Jan '24		EDM 4 @		2			Evan	ING G Bouch am Gag	nard
OILERS	GP	G	Α	Р	+/-	PIM	PP	SH	FLAMES		GP	G	Α	Р	+/-	PIM	PP	SH
Zach Hyman	4	4	1	5	3	4	1	0	Jonathan F	luberdeau	4	0	4	4	-4	10	0	0
Ryan Nugent-Hopkins	4	1	4	5	2	2	0	0	Nazem Kad	dri	4	3	0	3	-2	0	2	0
Connor McDavid	4	0	5	5	0	2	0	0	Noah Hanit	fin	3	2	1	3	2	0	1	0
Leon Draisaitl	4	1	3	4	3	6	1	0	MacKenzie	Weegar	4	1	2	3	-5	5	0	0
Evan Bouchard	4	2	1	3	1	2	1	0	Blake Cole	man	4	1	1	2	0	19	0	0
Evander Kane	4	1	2	3	2	20	0	0	Yegor Shar	angovich	4	1	1	2	-4	2	1	0
Vincent Desharnais	4	1	1	2	3	4	0	0	Connor Zar	У	3	0	2	2	1	2	0	0
Mattias Janmark-Nylen	3	1	1	2	3	9	0	0	Andrei Kuz	menko	1	0	2	2	-1	2	0	0
Derek Ryan	4	0	2	2	2	0	0	0	Anthony-Jo	ohn (AJ) Greer	3	1	0	1	-2	0	1	0
Connor Brown	4	1	0	1	2	0	0	0	Dryden Hu		3	1	0	1	0	2	0	0
Brett Kulak	4	1	0	1	2	2	0	0	Martin Pos		2	1	0	1	0	0	0	0
Ryan McLeod	4	1	0	1	0	0	0	0	Mikael Bac	•	4	0	1	1	0	2	0	0
Sam Gagner	1	1	0	1	1	0	0	0	Rasmus Ar	ndersson	3	0	1	1	-3	6	0	0
Cody Ceci	4	0	1	1	1	0	0	0	Andrew Ma		3	0	1	1	-1	0	0	0
Mattias Ekholm	4	0	1	1	4	4	0	0	Walker Due		2	0	1	1	1	0	0	0
Warren Foegele	4	0	1	1	-1	0	0	0	Oliver Kylir	igton	2	0	1	1	1	2	0	0
Dylan Holloway	3	0	1	1	1	10	0	0	Brayden Pa	achal	2	0	1	1	0	0	0	0
Darnell Nurse	4	0	0	0	1	4	0	0	Matthew C	oronato	3	0	0	0	-2	0	0	0
Corey Perry	2	0	0	0	-2	9	0	0	Dennis Gilb	pert	3	0	0	0	-2	2	0	0
Philip Broberg	1	0	0	0	1	0	0	0	Christophe	r Tanev	3	0	0	0	0	0	0	0
Adam Erne	1	0	0	0	0	0	0	0	Elias Lindh	olm	2	0	0	0	-4	0	0	0
Adam Henrique	1	0	0	0	0	0	0	0	Kevin Roor	ney	2	0	0	0	-1	0	0	0
									Dillon Dub		1	0	0	0	-3	0	0	0
									Adam Klap	ka	1	0	0	0	0	0	0	0
									Daniil Miro	manov	1	0	0	0	0	0	0	0
									Jordan Oes		1	0	0	0	0	0	0	0
									Jakob Pelle		1	0	0	0	0	0	0	0
									Adam Ruzi		1	0	0	0	0	2	0	0
									Ilya Solovy		1	0	0	0	-3	0	0	0
									Nikita Zado	orov	1	0	0	0	-1	0	0	0
OILERS GOALTENDE	RS	GP		М	IN		W-L	OT	GA	SA	S	V		GAA			SV%	
Stuart Skinner		3			79		2-	-1-0	8	83	7	5		2.68			.904	
Calvin Pickard		1		(60		1-	-0-0	2	35	3	3		2.00			.943	
FLAMES GOALTEND	ERS	GP		М	IN		W-L	-0T	GA	SA	S	V		GAA			SV%	
Daniel Vladar		2			19			-1-0	5	66	6			2.53			.924	
Jacob Markstrom		2			17			-2-0	7	58		1		3.59			.879	
GOALS BY PERIOD	1		2		3	ОТ	TC	OTAL 15	SHOTS BY	PERIOD	1	4		3		ОТ		TAL
Oilers Flames	6 4		<u>2</u> 5		7 2	0		15 11	Oilers Flames		44 37	43 47		40 35		0		127 119
riames	4			-				11	riames		37	47)			
POWERPLAY			PP			TT		PCT.	PENALTY I	KILLING				PK		SH		PCT.
Oilers				3		13		23.1	Oilers					L4		19		3.7
Flames				5		19	2	26.3	Flames				1	10		13	7	6.9



CAROLINA HURRICANES

PNC ARENA | 1400 Edwards Mill Road | Raleigh, NC 27607

0: 919-467-7825 | **F**: 919-462-0123 | **Website**: www.nhl.com/hurricanes

PR Website: www.canespr.com | Twitter: @CanesNHL PR Twitter: @CanesPR Arena | Arena Capacity: 18,700

2024-25 GAMES VS CAROLINA

AT EDMONTON – Oct. 22 **AT CAROLINA** – Mar. 1

CLUB DIRECTORY

General Manager	Eric Tulsky
Asst. General Manager	
Head Coach	
Assistant Coaches	
Video Coach	,

EDMONTON OILERS VS CAROLINA HURRICANES

YEARLY RI	ECOR	D 197	9-80	TO 2	023-2	24					ΛТ	EDMC	NTON					AT CAR	OL INI	٨	
SEASON	GP	W	L	Т	OTL	GF	GA	PTS	PCT.	W	ı	T	OTL	GF	GA	W	L		OTL	GF	GA
1979-80	4	1	2	i	016	8	13	3	0.375	1	Ö	1	011	6	3	Ů,	2	Ö	012	2	10
1980-81	4	2	1	1	0	23	18	5	0.625	1	0	1	0	12	10	1	1	0	0	11	8
1981-82	3	2	Ō	1	0	16	10	5	0.833	2	0	Ō	0	12	6	0	0	1	0	4	4
1982-83	3	2	0	1	0	17	10	5	0.833	1	0	0	0	4	2	1	0	1	0	13	8
1983-84	3	2	1	0	0	10	17	4	0.667	2	0	0	0	10	6	0	1	0	0	0	11
1984-85	3		1	0	0	17	13	4	0.667		0	0	0		3	1	1	0	0	11	
		2	_ T							1			0	12		<u>1</u> 1		0	0		10
1985-86	3	3	0	0	0	16	9	6	1.000	2	0	0		12	8		0			4	1
1986-87	3	2	1	0	0	11	10	4	0.667		0	0	0	4	1	<u>_</u>	1	0	0		9
1987-88	3	2	_1_	0	0	13	7_	4	0.667		1	0	0	8	6	1	0	0	0	5_	1
1988-89	3	2	_ 1	0	0	14	13	4	0.667	1	0	0	0		4	Ţ	Ţ	0	0		9
1989-90	3	0		2	0	9	11	2	0.333	0	Ţ	Ţ	0	5_	7	0	0	1	0	4	4
1990-91	3	2	1	0	0	9	10	4	0.667	1	0	0	0	4_	3	1	1	0	0	5_	
1991-92	3	3	0	0	0	10	3	6	1.000	2	0	0	0	7	2	1	0	0	0	3	1
1992-93	2	1_	1	0	0	6	8	2	0.500	1	0	0	0	3	1	0	1	0	0	3	7
1993-94	2	0	1	1	0	6	9	1	0.250	0	1	0	0	2	5	0	0	1	0	4	4
1994-95									DI	D NOT PLA	Υ										
1995-96	2	0	1	1	0	5	9	1	0.250	0	1	0	0	1	5	0	0	1	0	4	4
1996-97	2	2	0	0	0	6	3	4	1.000	1	0	0	0	2	1	1	0	0	0	4	2
1997-98	2	0	2	0	0	5	10	0	0.000	0	1	0	0	4	6	0	1	0	0	1	4
1998-99	2	Ö	1	1	Ŏ	2	-5	1	0.250	Ö	ō	Ť	Ö	2	2	Ŏ	1	Ŏ	Õ	ō	3
1999-00	2	Ö	ō	2	Ö	5	5	2	0.500	Ō	0	1	Õ	3	3	Ō	ō	1	0	2	2
2000-01	1	1	Ŏ	0	Ö	3	2	2	1.000	Ŏ	Ö	Ō	Ŏ	0	Ö	1	Ŏ	Ō	Ö	3	2
2001-02	2	Ō	1	1	ŏ	2	5	1	0.250	Ŏ	ĭ	Ö	ő	1	4	0	Ŏ	1	ŏ	1	1
2002-03	1	1	Ō	0	0	4	1	2	1.000	1	0	Ö	0	4	1	0	0	Ō	0	0	0
2002-03	1	0	1	0	0	2	3	0	0.000	0	1	0	0	2	3	0	0	0	0	0	0
2003-04	0	0	0	0	0	0	0	0		0	0	0	0	0	0	0	0	0	0	0	0
2004-05	0	0	0	0	0	0	0	0	n/a	0	0	0	0	0	0	0	0	0	0	0	0
						3			n/a	1				3							0
2006-07	1	1	0	0	0		1	2	1.000	1	0	0	0		1	0	0	0	0	0	
2007-08		0		0	0	2	7	0	0.000	0	0	0	0	0	0	0	1	0	0	2	7
2008-09	_ <u> </u>	_ I	0	0	0	3	<u>1</u>	2	1.000	0	0	0	0	0	0	Ţ	0	0	0	3	1
2009-10	1	Ţ	0	0	0	4	2	2	1.000	1	0	0	0	4	2	0	0	0	0	0	0
2010-11	_ į	0	i_	0	0	1		0	0.000	0	0	0	0	0	0	0	Ţ	0	0	1	7
2011-12	1	0	1	0	0	3_	5	0	0.000	0	_ 1	0	0	3	5	0	0	0	0	0	0
2012-13										D NOT PLA											
2013-14	2	2	0	0	0	7	5	4	1.000	1	0	0	0	5	4	1	0	0	0	2	1_
2014-15	2	1	1	0	0	10	10	2	0.500	1	0	0	0	6	3	0	1	0	0	4	7
2015-16	2	1	1	0	0	2	4	2	0.500	1	0	0	0	1	0	0	1	0	0	1	4
2016-17	2	1	1	0	0	4	4	2	0.500	1	0	0	0	3	2	0	1	0	0	1	2
2017-18	2	1	1	0	0	10	8	2	0.500	0	1	0	0	3	5	1	0	0	0	7	3
2018-19	2	0	2	0	0	5	10	0	0.000	0	1	0	0	4	7	0	1	0	0	1	3
2019-20	4	1	3		0	9	14	2	0.25	0	1	-	0	3	6	1	0		0	4	3
2020-21	•									D NOT PLA	Υ										
2021-22	2	0	2		0	2	5	0	0	0	1		0	1	3	0	1		0	1	2
2022-23	2	1	1		Ŏ	8	11	2	0.5	1	0		ő	6	4	0	1		ő	2	7
2023-24	2	1	1	0	0	9	7	2	0.500	1	Ö	0	0	6	1	0	1	0	0	3	6
1979-2024	86		32	12		299		96	0.558	27		5	0	169		15	20	7		130	
		42			0		300				12		-		135				0		165
car 1997-202		14	19	4	0	103	127	32	0.432	9	8	2	0	64	62	5	11	2	0	39	65
HAR 1979-1997	7 49	28	13	8	0	196	173	64	0.653	18	4	3	0	105	73	10	9	5	0	91	100
* Formulation Land	المائلمة		10	70 00 4	- 1000	07 Mass	- d t- C	lina fau 1	007 00												

^{*} Franchise located in Hartford from 1979-80 to 1996-97. Moved to Carolina for 1997-98 season



EDMONTON OILERS VS CAROLINA HURRICANES

2023-24 RESULTS & STATISTICS

AT EDMONTON 06 Dec '23	CAR 1 @	SCORI EDM (WINN Matti	ING G as Ekl		AT CAROL 22 Nov '23		EDM 3 (SCOR CAR					ING G Seth Ja	
OILERS	GP	G	A	P	+/-	PIM	PP	SH	HURRICAI	NES	GP	G	A	P	+/-	PIM	PP	SH
Zach Hyman	2	5	0	5	4	4	1	0	Seth Jarvis	;	2	1	1	2	-1	0	0	0
Connor McDavid	2	0	4	4	0	2	0	0	Jordan Sta	al	2	1	1	2	2	0	0	0
Warren Foegele	2	1	2	3	2	0	0	0	Teuvo Tera	vainen	2	1	1	2	1	0	0	0
Evan Bouchard	2	0	3	3	0	2	0	0	Jalen Chat	field	2	0	2	2	1	0	0	0
Mattias Janmark-Nylen	2	0	3	3	0	0	0	0	Jaccob Sla	vin	2	0	2	2	1	0	0	0
Mattias Ekholm	2	2	0	2	3	0	0	1	Brent Burn	IS	2	1	0	1	0	0	0	1
Ryan McLeod	2	1	1	2	2	0	0	0	Jack Drury		2	1	0	1	-2	0	0	0
Ryan Nugent-Hopkins	2	0	2	2	4	2	0	0	Jesper Fas		2	1	0	1	0	0	0	0
Leon Draisaitl	2	0	1	1	-5	0	0	0	Martin Nec		2	1	0	1	-1	2	0	0
Connor Brown	2	0	0	0	-3	0	0	0	Sebastian		2	0	1	1	0	0	0	0
Cody Ceci	2	0	0	0	1	0	0	0	Michael Bu		2	0	1	1	-3	0	0	0
Vincent Desharnais	2	0	0	0	1	2	0	0	Jordan Ma		2	0	1	1	0	0	0	0
James Hamblin	2	0	0	0	0	0	0	0	Dmitry Orlo		2	0	1	1	1	0	0	0
Evander Kane	2	0	0	0	-3	0	0	0	Brady Skje		2	0	1	1	-2	0	0	0
Brett Kulak	2	0	0	0	-1	0	0	0	Andrei Sve		2	0	1	1	0	2	0	0
Darnell Nurse	2	0	0	0	0	2	0	0	Jesperi Ko		2	0	0	0	-1	2	0	0
Derek Ryan	2	0	0	0	-1	0	0	0	Stefan Noe		2	0	0	0	0	2	0	0
Philip Broberg	1	0	0	0	-1	0	0	0	Brett Pesc	e	2	0	0	0	-2	2	0	0
Sam Gagner	1	0	0	0	0	0	0	0										
OILERS GOALTEND	ERS	GP		M	IN		W-L	-OT	GA	SA	S	V		GAA			SV%	
Stuart Skinner		2		7	75		1-	1-0	5	51	4	6		4.01			.902	
Calvin Pickard		1		4	14		0-	0-0	1	14	1	3		1.35			.929	
HURRICANES GOAL	TENDERS			M			W-L		GA	SA		V		GAA			SV%	
Antti Raanta		2			74			0-0	4	36		2		3.23			.889	
Pyotr Kochetkov		2		2	16		0-	1-0	5	21	1	6		6.55			.762	
GOALS BY PERIOD	1	•	2	3	₹	ОТ	тс	TAL	SHOTS BY	PFRIOD	1		2	3		ОТ	TO	TAL
Oilers	5		2	2		0		9	Oilers		19	1		24		0	.0	57
Hurricanes	4		<u>-</u> [2	0		7	Hurricanes	i	28	1		22		0		66
POWERPLAY			PPG		Λ	ıtt		PCT.	PENALTY	KILLING				PK	т	SH		PCT.
Oilers			1		-	5		20.0	Oilers	WELING				7	- 1	7		0.0
Olicia						J		-0.0	Ulicia					,		,	10	0.0



CHICAGO BLACKHAWKS

UNITED CENTER | 1901 W. Madison St. | Chicago, IL 60612

0: 312-455-7000 | **F**: 312-455-7042 | **Website**: www.nhl.com/blackhawks PR Website: www.chicagoblackhawks.com/media | Twitter: @NHLBlackhawks

Arena Capacity: 19,717

2024-25 GAMES VS CHICAGO

AT EDMONTON - Oct. 12AT CHICAGO - Jan. 11, Feb. 5

CLUB DIRECTORY

General Manager	Kyle Davidson
Asst. General Manager	
Head Coach	Luke Richardson
Assistant Coaches	Kevin Dean, Derek King, Derek Plante, Jimmy Waite
Video Coach	84 11 84 1

EDMONTON OILERS VS CHICAGO BLACKHAWKS

YEARLY R	ECORI	D 197	9-80	TO 2	023-2	24					ΔΤ	FDM	ONTON					AT CH	ICAGO	1	
SEASON	GP	W	L	Т	OTL	GF	GA	PTS	PCT.	W	Ĺ	T	OTL	GF	GA	W	L	T	OTL	GF	GA
1979-80	4	3	ī	Ö	0	17	12	6	0.750	2	Ō	Ö	0	10	6	ï	ī	Ö	0	7	6
1980-81	4	3	1	0	0	22	15	6	0.750	2	0	0	0	14	5	1	1	0	0	8	10
1981-82	3	1	1	1	Ö	16	11	3	0.500	1	Ö	Ö	Ö	8	1	Ō	1	1	Ö	8	10
1982-83	3	1	1	1	Ö	20	16	3	0.500	Ō	1	1	0	10	12	1	Ō	0	Ö	10	4
1983-84	3	2	1	0	0	15	12	4	0.667	1	0	0	0	7	4	1	1	0	0	8	8
1984-85	3	3	0	0	0	17	9	6	1.000	2	0	0	0	10	6	<u>+</u>	0	0	0	7	3
1985-86	3	3	0	0	0	20	15	6	1.000	1	0	0	0	4	3	2	0	0	0	16	12
1986-87	3		2	0	0	18	13	2	0.333	1	1	0	0	14			1	0	0	4	6
		1								<u>l</u>					3	0		-	-		
1987-88	3		2	0	0	12	14 13	2	0.333	1	0	0	0	<u>4</u> 5		0	2 0	0	0	8 2	11
1988-89		0	2	1	0	7		1	0.167	0	2	0	0		11	0		1	0		2
1989-90	3	11	2	0	0	12	13	2	0.333		0	0	0	5_	4	0	2	0	0	7	9
1990-91	3	1	2	0	0	8	11	2	0.333	1	1	0	0	5	6	0	1	0	0	3	5_
1991-92	3	1	2	0	0	11	10	2	0.333	<u>1</u>	1	0	0	9	6	0	1	0	0	2	4
1992-93	4	1	2	1_	0	12	19	3	0.375	0	2	0	0	5	13	11	0	1	0		6
1993-94	4	1	3	0	0	6	11	2	0.250	0	2	0	0	2	6	<u>l</u>	1	0	0	4	5_
1994-95	4	0	4	0	0	4	21	0	0.000	0	2	0	0	2	12	0	2	0	0	2	9
1995-96	4	0	3	1_	0	8	17	1_	0.125	0	2	0	0	3	9	0	1	1_	0	5_	8
1996-97	4	1	2	1_	0	11_	14	3	0.375	1	0	1_	0	8	6	0	2	0	0	3	8
1997-98	4	1	0	3	0	9	8	5	0.625	0	0	2	0	2	2	1	0	1	0	7	6
1998-99	4	1	3	0	0	9	12	2	0.250	0	2	0	0	5	7	1	1	0	0	4	5
1999-00	4	2	2	0	0	13	12	4	0.500	1	1	0	0	6	4	1	1	0	0	7	8
2000-01	4	2	0	2	0	11	9	6	0.750	1	0	1	0	6	5	1	0	1	0	5	4
2001-02	4	2	2	0	0	10	8	4	0.500	2	0	0	0	8	1	0	2	0	0	2	7
2002-03	4	2	1	1	0	11	9	5	0.625	1	1	0	0	3	4	1	0	1	0	8	5
2003-04	4	4	0	0	0	18	10	8	1.000	2	0	0	0	10	4	2	0	0	0	8	6
2004-05									DID	NOT PL	AY										
2005-06	4	2	2	0	0	13	10	4	0.500	1	1	0	0	8	4	1	1	0	0	5	6
2006-07	4	2	2	0	0	9	8	4	0.500	2	0	0	0	7	2	0	2	0	0	2	6
2007-08	4	3	1	0	0	15	11	6	0.750	2	0	0	0	7	3	1	1	0	0	8	8
2008-09	4	1	3	0	0	8	19	2	0.250	0	2	0	0	3	12	1	1	0	0	5	7
2009-10	4	0	4	0	0	9	18	0	0.000	0	2	0	0	4	9	0	2	0	0	5	9
2010-11	4	2	2	0	0	10	14	4	0.500	0	2	0	0	1	9	2	0	0	0	9	5
2011-12	4	3	1	0	0	24	15	6	0.750	2	0	0	0	17	6	1	1	0	0	7	9
2012-13	3	1	1	Ö	1	- 9	12	3	0.500	0	1	0	0	1	4	1	Ō	Ö	1	8	8
2013-14	3	0	3	0	0	8	15	0	0.000	0	1	0	0	1	5	0	2	0	0	7	10
2014-15	3	1	1	0	1	7	11	3	0.500	1	1	0	0	6	9	0	0	0	1	1	2
2015-16	3	0	2	0	1	5	12	1	0.167	0	0	0	1	3	4	0	2	0	0	2	8
2016-17	3	2	1	0	0	9	6	4	0.667	1	1	0	0	6	5	1	0	0	0	3	1
2017-18	3	1	1	0	1	6	9	3	0.500	0	0	0	1	3	4	<u>+</u> 1	1	0	0	3	5
2017-18	3	2	1	0	0	8	7	4	0.500	1	1	0	0	6	6	1	0	0	0	2	1
	3				0					1	0	-				1			0	4	
2019-20		1	2		U	9	10	2	0.333	NOT DU		-	0	5	3	0	2		U	4	7_
2020-21	2	1	1		1	0	10	2		NOT PLA	41		^	c		^	Λ		1		
2021-22	3	1	1		1	9	10	3	0.5	<u>l</u>	1		0	6	6	0	0		1	3	4
2022-23	3	3	0	0	0	18	12	6	1	1	0	^	0		3	2	0	0	0	11	9
2023-24	3	3	0	0	0	9	2	6	1	2	0	0	0	7	1	1	0	0	0	2	1
1979-2024	150	66	67	12	5	500	514	149	0.497	37	31	5	2	262	242	29	36	7	3	238	272

EDMONTON OILERS VS CHICAGO BLACKHAWKS

2023-24 RESULTS & STATISTICS

AT EDMONTON 25 Jan '24 12 Dec '23	CHI 0 @		3			WINN Conno Sa		David	AT CHICAG 09 Jan '24	0	EDM 2	SCOR @ CHI				WINN Conno		
OILERS	GP	G	Α	Р	+/-	PIM	PP	SH	BLACKHA	NKS	GP	G	Α	Р	+/-	PIM	PP	SH
Connor McDavid	3	3	3	6	2	2	1	0	Jason Dicki		3	1	0	1	0	2	0	0
Leon Draisaitl	3	2	3	5	4	2	0	0	Connor Bed		1	1	0	1	0	0	0	0
Zach Hyman	3	2	0	2	1	2	1	0	Alex Vlasic		3	0	1	1	0	0	0	0
Ryan Nugent-Hopkins	3	1	1	2	0	0	0	0	Louis Crevi	er	1	0	1	1	-2	0	0	0
Sam Gagner	2	1	1	2	2	0	0	0	Joseph And		3	0	0	0	1	0	0	0
Evan Bouchard	3	0	2	2	3	0	0	0	Ryan Dona		3	0	0	0	-1	2	0	0
Cody Ceci	3	0	1	1	1	2	0	0	MacKenzie		3	0	0	0	-2	0	0	0
Mattias Ekholm	3	0	1	1	3	2	0	0	Philipp Kur	ashev	3	0	0	0	-2	0	0	0
Warren Foegele	3	0	1	1	3	0	0	0	Taylor Rado		3	0	0	0	-3	0	0	0
Ryan McLeod	3	0	1	1	1	0	0	0	Lukas Reic	•	3	0	0	0	-2	2	0	0
Darnell Nurse	3	0	1	1	1	0	0	0	Colin Black		2	0	0	0	1	0	0	0
Derek Ryan	3	0	1	1	1	0	0	0	Nick Folign		2	0	0	0	-2	2	0	0
Connor Brown	3	0	0	0	0	0	0	0	Cole Guttm		2	0	0	0	-2	0	0	0
Vincent Desharnais	3	0	0	0	1	0	0	0	Boris Katch	nouk	2	0	0	0	-1	0	0	0
Mattias Janmark-Nylen	3	0	0	0	0	0	0	0	Kevin Korc	hinski	2	0	0	0	-1	0	0	0
Evander Kane	3	0	0	0	0	2	0	0	Jaycob Meg	gna	2	0	0	0	0	0	0	0
Brett Kulak	3	0	0	0	1	2	0	0	Connor Mu		2	0	0	0	-1	0	0	0
James Hamblin	2	0	0	0	1	0	0	0	Isaak Philli		2	0	0	0	0	0	0	0
Adam Erne	1	0	0	0	0	0	0	0	Zachary Sa		2	0	0	0	-1	0	0	0
Dylan Holloway	1	0	0	0	0	0	0	0	Jarred Tino		2	0	0	0	-2	0	0	0
									Nikita Zaits	sev	2	0	0	0	-1	2	0	0
									Anthony Be	eauvillier	1	0	0	0	-1	0	0	0
									Reese Johr	ison	1	0	0	0	0	0	0	0
									Tyler Johns	on	1	0	0	0	-1	0	0	0
									Seth Jones		1	0	0	0	-1	0	0	0
									Rem Pitlick	(1	0	0	0	0	0	0	0
									Filip Roos		1	0	0	0	-2	0	0	0
OILERS GOALTEND	ERS	GP		М				OT	GA	SA	S			GAA			SV%	
Stuart Skinner		2		12				-0-0	2	49	4			1.00			.959	
Calvin Pickard		1		(60		1-	-0-0	0	27	2	7		0.00]	1.000	
BLACKHAWKS GOA Petr Mrazek	LTENDER	S GP 3		M 17	IN 77			. -0T -3-0	GA 8	SA 77	S 6	V 9		GAA 2.71			SV % .896	
GOALS BY PERIOD Oilers	1 3		2 3		3	OT 0	TC	OTAL 9	SHOTS BY Oilers	PERIOD	1 23	3	2	3 25		OT 0	TO)TAL 78
Blackhawks	2		0)	0		2	Blackhawk	S	26	2		24		0		76
POWERPLAY			PP		ı	ATT_		PCT.	PENALTY P	KILLING			P	K	Т	SH		PCT.
Oilers				2		4		50.0	Oilers					5		5		0.0
Blackhawks				0		5		0.0	Blackhawk	S				2		4	5	0.0



CLUB DIRECTORY

COLORADO AVALANCHE

BALL ARENA | 1000 Chopper Circle | Denver, CO 80204

0: 303-405-1100 | **F**: 303-893-0614 | **Website**: www.nhl.com/avalanche PR Website: www.coloradoavalanche.com/pressbox | Twitter: @Avalanche

PR Twitter: @AvsPR | Arena Capacity: 18,007

2024-25 GAMES VS COLORADO

AT EDMONTON — Feb. 7

AT COLORADO - Nov. 30, Jan. 16

General Manager	
Asst. General Manager	Kevin McDonald
Head Coach	
Assistant Coaches	Ray Bennett, Nolan Pratt, Jussi Parkkila
Video Coach	· · · · · · · · · · · · · · · · · · ·

EDMONTON OILERS VS COLORADO AVALANCHE

YEARLY RI	ECOR	D 197	9-80	TO 2	023-	24			-											_	
SEASON	GP	W	L	Т	OTL	GF	GA	PTS	PCT.	W		EDM0	NTON OTL	GF	GA	w		AT COLO	ORAD OTL	O GF	GA
1979-80	4	2	2	0	011	15	11	4	0.500	vv 1	L 1	Ö	011	7	5	νν 1	L 1	0	016	ur 8	6
1980-81	4	1	3	0	0	17	20	2	0.250	0	2	0	0	6	11	1	1	0	0	11	9
1981-82	3	1	2	0	0	23	19	2	0.230	1	0	0	0	11	4	0	2	0	0	12	15
1982-83	3	1	1	1	0	19	17	3	0.500	1	1	0	0	14	12	0	0	1	Ö	5	5
1983-84	3	3	Ō	Ō	ŏ	21	10	6	1.000	1	Ō	ŏ	ő	8	1	2	0	Ō	Ŏ	13	9
1984-85	3	3	ő	ŏ	ŏ	19	5	6	1.000	2	Ŏ	ŏ	ő	15	5	1	Ŏ	ŏ	Ŏ	4	0
1985-86	3	2	1	Ö	Ö	16	11	4	0.667	1	ő	Ŏ	Ö	- 8	2	1	1	ő	ő	8	9
1986-87	3	3	Ō	Ö	Ö	14	6	6	1.000	2	ő	Ö	0	10	5	1	Ō	ő	ő	4	1
1987-88	3	1	1	1	Ö	8	10	3	0.500	1	ő	Ö	Ö	4	1	Ō	1	1	Ö	4	9
1988-89	3	3	Ō	Ō	Õ	19	9	6	1.000	2	Ŏ	Ŏ	Ŏ	12	5	1	Ō	Ō	Õ	7	4
1989-90	3	3	Ö	Ö	Ö	15	5	6	1.000	1	Ŏ	Ö	Ö	5	1	2	Õ	Ö	Ö	10	4
1990-91	3	3	Ŏ	Ŏ	Ŏ	16	11	6	1.000	2	Ŏ	Ŏ	Õ	9	5	1	Õ	Ŏ	Ŏ	7	6
1991-92	2	2	Ŏ	Ŏ	Ŏ	14	4	4	1.000	<u> </u>	Ŏ	Ŏ	Õ	8	2	1	Õ	Ŏ	Ŏ	6	2
1992-93	2	0	2	Ŏ	Ŏ	5	9	Ö	0.000	Ō	ĭ	Ŏ	Õ	2	3	Ō	1	Ŏ	Ŏ	3	6
1993-94	2	2	0	ő	Ö	11	7	4	1.000	Ĭ	Ō	Ŏ	Ö	6	4	1	Ō	Ŏ	Ö	5	3
1994-95	0	0	Ŏ	Ŏ	Ŏ	0	Ó	Ö	n/a	Ō	Ŏ	Ŏ	Ö	Ŏ	Ö	Ō	Ŏ	Ŏ	Ŏ	Ŏ	Ö
1995-96	5	1	3	1	Ö	15	25	3	0.300	0	1	1	Ö	4	7	1	2	Ö	Ö	11	18
1996-97	5	Ō	4	1	0	11	21	ĺ	0.100	0	2	1	0	9	12	0	2	Ō	0	2	9
1997-98	6	1	5	Ō	0	11	24	2	0.167	Ō	3	Ō	Ö	3	14	1	2	Ö	0	8	10
1998-99	6	3	3	0	Ō	20	20	6	0.500	2	1	Ō	Ö	10	6	1	2	Ö	0	10	14
1999-00	6	2	3	1	0	14	14	5	0.417	1	2	0	0	7	8	1	1	1	0	7	6
2000-01	5	1	3	1	0	12	14	3	0.300	1	0	1	0	5	2	0	3	0	0	7	12
2001-02	5	2	2	1	0	13	12	5	0.500	1	1	1	0	9	9	1	1	0	0	4	3
2002-03	5	2	2	1	0	11	12	5	0.500	2	0	0	0	5	3	0	2	1	0	6	9
2003-04	6	2	3	0	1	16	20	5	0.417	1	1	0	1	9	10	1	2	0	0	7	10
2004-05										D NOT PL	AY										
2005-06	8	4	4	0	0	25	30	8	0.500	2	2	0	0	11	15	2	2	0	0	14	15
2006-07	8	4	4	0	0	24	32	8	0.500	1	3	0	0	14	22	3	1	0	0	10	10
2007-08	8	2	4	0	2	24	32	6	0.375	2	2	0	0	14	14	0	2	0	2	10	18
2008-09	6	3	1	0	2	19	15	8	0.667	1	0	0	2	7	8	2	1	0	0	12	7
2009-10	6	3	3	0	0	16	23	6	0.500	2	1	0	0	11	11	1	2	0	0	5	12
2010-11	6	3	0	0	3	21	15	9	0.750	1	0	0	2	8	9	2	0	0	1	13	6
2011-12	6	3	2	0	1	15	15	7	0.583	2	11	0	0	8	6	1	1	0	1	7	9
2012-13	5	4	11	0	0	19	9	8	0.800	2	0	0	0	10	5	2	1	0	0	9	4
2013-14	3	1	2	0	0	11	10	2	0.333	1	1	0	0	9	6	0	1	0	0	2	4
2014-15	3	2	0	0	1_	9	6	5	0.833	1	0	0	0	4	3	1	0	0	1	5	3
2015-16	3	0	3	0	0	5	11	0	0.000	0	2	0	0	4	6	0	1	0	0	1	5
2016-17	3	3	0	0	0	17	8	6	1.000	1	0	0	0	4	1	2	0	0	0	13	7
2017-18	3	2	0	0	1	10	8	5_	0.833	1	0	0	0	4	2	1	0	0	1	6	6
2018-19	3		2	0	0	9	14	2	0.333	0	Ţ	0	0	Ī	4	Ţ	<u>i</u>	0	0	8	10
2019-20	2	1	1		0	7	6	2	0.5	I NOT DI	0	-	0	6	2	0	1		0	1_	4
2020-21	2	1	^		^	0				D NOT PLA			1	7			^		1	_	
2021-22	3	1	0		2	9	10	4	0.667	1	0		1	/	4	0	0		1	2	3
2022-23	3	1	0	^	2	9	10	4	0.667	0	0	^	1	2	3		0	^	1	7	7
2023-24	3	1	1	0	1	9	10	3	0.500	1	0	0	1	8	5	0	1	0	0	1	5
1979-2024		83	68	8	16	611	570	190	0.543	45	29	4	9	319	264	38	39	4	7	292	306
сог 1995-2024	131	53	56	6	16	379	416	128	0.489	28	24	4	9	194	198	25	32	2	7	185	218
QUE 1979-1995	44	30	12	2	0	232	154	62	0.705	17	5	0	0	125	66	13	7	2	0	107	88

^{*} Franchise located in Quebec City from 1979-80 to 1994-95. Moved to Denver for 1995-96 season



EDMONTON OILERS VS COLORADO AVALANCHE

2023-24 RESULTS & STATISTICS

AT EDMONTON 05 Apr '24 16 Mar '24 *	COL 2 @	_	6			WINN Matti Artturi	ias Ek	holm		AT COLOR/ 18 Apr '24	ADO	EDM 1	SCOR @ COL				WINN Mikko		
OILERS	GP	G	Α	Р	+/-	PIM	PP	SH		AVALANCH	IE	GP	G	Α	Р	+/-	PIM	PP	SH
Evan Bouchard	2	0	3	3	2	4	0	0		Artturi Leh	konen	3	1	3	4	4	0	0	0
Evander Kane	2	2	0	2	3	0	0	0		Nathan Ma	cKinnon	3	0	4	4	0	0	0	0
Connor McDavid	2	2	0	2	0	0	0	0		Sean Walke	er	3	2	1	3	1	0	0	0
Corey Perry	3	1	1	2	3	0	0	0		Cale Makar	•	3	0	3	3	1	0	0	0
Mattias Ekholm	2	1	1	2	1	0	0	0		Valeri Nich	ushkin	3	2	0	2	-1	0	1	0
Cody Ceci	3	0	2	2	1	0	0	0		Ross Colton	1	3	1	1	2	-2	0	0	0
Brett Kulak	3	0	2	2	-4	4	0	0		Jonathan D	rouin	3	1	1	2	2	0	0	0
Ryan McLeod	3	0	2	2	0	0	0	0		Mikko Rant		3	1	1	2	0	2	0	0
Leon Draisaitl	2	0	2	2	-2	0	0	0		Casey Mitte		3	0	2	2	0	2	0	0
Warren Foegele	3	1	0	1	-2	0	0	0		Josh Manso		3	1	0	1	3	7	0	0
Sam Carrick	2	1	0	1	1	0	0	0		Zach Parise		3	1	0	1	-1	0	0	0
Dylan Holloway	1	1	0	1	-1	0	1	0		Jack Johns		3	0	1	1	-2	2	0	0
Mattias Janmark-Nylen	3	0	1	1	1	0	0	0		Devon Toev		3	0	1	1	-1	0	0	0
Darnell Nurse	3	0	1	1	2	0	0	0		lakov Treni		3	0	1	1	1	2	0	0
Zach Hyman	2	0	1	1	1	0	0	0		Miles Wood		3	0	1	1	-1	0	0	0
Philip Broberg	1	0	1	1	0	0	0	0		Andrew Co		3	0	0	0	1	0	0	0
Connor Brown	3	0	0	0	-1	0	0	0		Brandon D		3	0	0	0	-1	2	0	0
Vincent Desharnais	3	0	0	0	-3	5	0	0		Samuel Gir		2	0	0	0	-2	0	0	0
Adam Henrique	3	0	0	0	-1	0	0	0		Caleb Jone		1	0	0	0	1	0	0	0
Ryan Nugent-Hopkins	2	0	0	0	1	2	0	0		Oalch Jone	3	1	U	U	U	1	U	U	U
Derek Ryan	2	0	0	0	-1	0	0	0											
Adam Erne	1	0	0	0	-2	0	0	0											
Sam Gagner	1	0	0	0	-2	0	0	0											
Troy Stecher	1	0	0	0	0	4	0	0											
OILERS GOALTEND	ERS	GP		М	IN		W-L	-0T		GA	SA	S	V		GAA			SV%	
Stuart Skinner		3			45		1.	1-1		9	80		1		3.74			.887	
Calvin Pickard		1		4	40		0-	0-0		1	14	1	3		1.50			.929	
AVALANCHE GOALT	TENDERS	GP		М			W-L			GA	SA		V		GAA			SV%	
Justus Annunen		1			60			0-0		1	26		5		1.00			.962	_
Alexandar Georgiev		2		1:	25		1-	1-0		8	81	7	3		3.84			.901	
GOALS BY PERIOD	1		2	;	3	ОТ	TO	OTAL		SHOTS BY	PERIOD	1		2	3		ОТ	TC	TAL
Oilers	3		2	4	4	0		9		Oilers		34		0	39		4		107
Avalanche	6	2	2		1	1		10		Avalanche		26	3	6	29)	3		94
POWERPLAY			PP(2	,	\TT		PCT.	1	PENALTY F	(II I INC				PK	т	SH		PCT.
Oilers				а 1	,	8		12.5		Oilers	VILLING			r	7	٠	з п 8		37.5
Avalanche				1 1		8		12.5		Avalanche					7		8		37.5 37.5
Avaialicit				1		O		12.J		Avaialicile					,		O	(,,.J



COLUMBUS BLUE JACKETS

NATIONWIDE ARENA | 200 W. Nationwide Blvd. | Columbus, OH 43215

0: 614-246-4625 | Website: www.nhl.com/bluejackets Twitter: @BlueJacketsNHL | PR Twitter: @BlueJacketsPR

Arena Capacity: 18,144

2024-25 GAMES VS COLUMBUS

AT EDMONTON – Dec. 5 AT COLUMBUS - Oct. 28

CLUB DIRECTORY

General Manager	
Asst. General Manager	
	Dean Evason
	Jared Boll, Scott Ford, Mike Haviland, Steve McCarthy, Niklas Backstrom
Video Coach	

EDMONTON OILERS VS COLUMBUS BLUE JACKETS

YEARLY RECORD 2000-01 TO 2023-24													NTON		AT COLUMBUS						
SEASON	GP	W	L	Т	0TL	GF	GA	PTS	PCT.	W	L	Т	OTL	GF	GA	W	L	Т	0TL	GF	GA
2000-01	4	3	1	0	0	14	11	6	0.750	2	0	0	0	8	4	1	1	0	0	6	7
2001-02	4	3	1	0	0	12	5	6	0.750	1	1	0	0	4	3	2	0	0	0	8	2
2002-03	4	3	0	1	0	18	9	7	0.875	2	0	0	0	12	5	1	0	1	0	6	4
2003-04	4	2	0	2	0	14	12	6	0.750	2	0	0	0	7	5	0	0	2	0	7	7
2004-05																					
2005-06	4	2	0	0	2	12	8	6	0.750	1	0	0	1	6	3	1	0	0	1	6	5
2006-07	4	3	1	0	0	13	7	6	0.750	1	1	0	0	5	6	2	0	0	0	8	1
2007-08	4	3	1	0	0	11	9	6	0.750	2	0	0	0	7	4	1	1	0	0	4	5
2008-09	4	2	2	0	0	15	11	4	0.500	1	1	0	0	4	4	1	1	0	0	11	7
2009-10	4	1	2	0	1	13	16	3	0.375	1	1	0	0	8	8	0	1	0	1	5	8
2010-11	4	2	1	0	1	15	12	5	0.625	2	0	0	0	10	5	0	1	0	1	5	7
2011-12	4	3	1	0	0	17	10	6	0.750	2	0	0	0	9	3	1	1	0	0	8	7
2012 -13	3	2	0	0	1	12	9	5	0.833	1	0	0	0	6	4	1	0	0	1	6	5
2013-14	2	1	1	0	0	9	4	2	0.500	1	0	0	0	7	0	0	1	0	0	2	4
2014-15	2	0	0	0	2	7	9	2	0.500	0	0	0	1	3	4	0	0	0	1	4	5
2015-16	2	1	1	0	0	8	7	2	0.500	1	0	0	0	5	1	0	1	0	0	3	6
2016-17	2	0	2	0	0	2	6	0	0.000	0	1	0	0	1	3	0	1	0	0	1	3
2017-18	2	1	1	0	0	10	9	2	0.500	0	1	0	0	3	7	1	0	0	0	7	2
2018-19	2	2	0	0	0	8	1	4	1.000	1	0	0	0	4	1	1	0	0	0		
2019-20	2	2	0		0	8	2	4	1	1	0	-	0	4	1	1	0		0	4	1
2020-21									DI	D NOT PLA	Y										
2021-22	2	1	1		0	7	7	2	0.5	1	0		0	5	2	0	1		0	2	5
2022-23	2	0	1		1	7	9	1	0.25	0	0		1	2	3	0	1		0	5	6
2023-24	2	1	1	0	0	6	5	2	0.500	1	0	0	0	4	1	0	1	0	0	2	4
2000-2024	67	38	18	3	8	237	172	87	0.649	24	6	0	3	123	75	14	12	3	5	114	97

EDMONTON OILERS VS COLUMBUS BLUE JACKETS

2023-24 RESULTS & STATISTICS

AT EDMONTON 23 Jan '24	CBJ 1 (SCOR @ EDM				WINN Eva	ING G		AT COLUM 07 Mar '24		EDM 2	SCOR @ CBJ				WINN Dmitr	ING G	
OILERS	GP	G	Α	Р	+/-	PIM	PP	SH	BLUE JACK	(ETS	GP	G	Α	Р	+/-	PIM	PP	SH
Evander Kane	2	1	2	3	-1	0	0	0	Dmitri Voro	nkov	2	2	0	2	2	0	0	0
Warren Foegele	2	1	1	2	-1	4	1	0	John (Jack)	Roslovic	2	1	0	1	-1	0	0	0
Connor McDavid	2	1	1	2	1	0	0	0	Alexander I	Nylander	1	1	0	1	1	0	0	0
Leon Draisaitl	2	0	2	2	1	0	0	0	Mathieu Oli	vier	1	1	0	1	1	7	0	0
Darnell Nurse	2	0	2	2	-1	2	0	0	Justin Danf	orth	2	0	1	1	0	2	0	0
Zach Hyman	2	1	0	1	1	0	0	0	Erik Gudbra	anson	2	0	1	1	2	0	0	0
Dylan Holloway	1	1	0	1	0	0	0	0	Sean Kuraly	1	2	0	1	1	-1	4	0	0
Corey Perry	1	1	0	1	-1	0	1	0	Cole Silling	er	2	0	1	1	1	0	0	0
Cody Ceci	2	0	1	1	0	0	0	0	Alexandre 1	Texier	2	0	1	1	1	0	0	0
Brett Kulak	2	0	1	1	0	0	0	0	Kent Johns	on	1	0	1	1	1	0	0	0
Ryan Nugent-Hopkins	2	0	1	1	0	0	0	0	Adam Boqv	rist	2	0	0	0	-1	0	0	0
Connor Brown	1	0	1	1	1	0	0	0	Yegor China	akhov	2	0	0	0	0	0	0	0
Evan Bouchard	2	0	0	0	1	0	0	0	John Gaudr	eau	2	0	0	0	-1	0	0	0
Vincent Desharnais	2	0	0	0	-2	0	0	0	Boone Jenr	ner	2	0	0	0	-1	4	0	0
Mattias Ekholm	2	0	0	0	1	2	0	0	Kirill March	enko	2	0	0	0	1	0	0	0
Mattias Janmark-Nylen	2	0	0	0	-2	0	0	0	Andrew Pee	eke	2	0	0	0	0	2	0	0
Ryan McLeod	2	0	0	0	0	0	0	0	Ivan Provor	OV	2	0	0	0	0	0	0	0
Derek Ryan	2	0	0	0	-2	2	0	0	Damon Sev	erson	2	0	0	0	1	0	0	0
Sam Carrick	1	0	0	0	-1	5	0	0	Jake Bean		1	0	0	0	0	0	0	0
Sam Gagner	1	0	0	0	-1	2	0	0	Adam Fanti	lli	1	0	0	0	-1	0	0	0
Adam Henrique	1	0	0	0	0	2	0	0	Zachary We	erenski	1	0	0	0	0	0	0	0
OILERS GOALTENE	ERS	GP			IN		W-L		GA	SA		SV		GAA			SV%	
Stuart Skinner		1			60			0-0	1	27		26		1.00			.963	
Calvin Pickard		1		ļ	59		0-	1-0	3	33	3	80		3.05			.909	
BLUE JACKETS GO	ALTENDEI	RSGP		М	IN		W-L	-OT	GA	SA	S	SV SV		GAA			SV%	
Daniil Tarasov		1			60			0-0	2	31		29		2.00			.935	
Elvis Merzlikins		1		(60		0-	1-0	4	24	2	20		4.02			.833	
GOALS BY PERIOD	1		2		3	ОТ	Τſ	TAL	SHOTS BY	PERIOD	1		2	3	3	ОТ	τc	OTAL
Oilers	1		1		4	0		6	Oilers	. 1	19	1		2		0		55
Blue Jackets	4		0		1	0		5	Blue Jacket	ts	23	2:		16		0		61
POWERPLAY			PP	G	Δ	ıTT		PCT.	PENALTY KILLING				p	PK	т	SH		PCT.
Oilers				2	-	5		101. 10.0	Oilers	LIITU				5	. '	5		00.0
Blue Jackets				_		J	•		Unitio					J		J	Τ(50.0



DALLAS STARS

AMERICAN AIRLINES CENTER | 2500 Victory Ave. | Dallas, TX 75219

0: 214-222-3687 | **Website**: www.nhl.com/stars Twitter: @DallasStars | Arena Capacity: 18,532

2024-25 GAMES VS DALLAS

AT EDMONTON — Mar. 8, Mar. 26 **AT DALLAS** – Oct. 19

CLUB DIRECTORY

General Manager	Jim Nill
Asst. General Manager	Mark Janko
Head Coach	
Assistant Coaches	
Video Coach	, , , , , , , , , , , , , , , , , , , ,

EDMONTON OILERS VS DALLAS STARS

SEASON GP W L T OTL GF GA PTS PCT. W L T OTL GF GA W L T OTL GF 1979-80 4 1 1 2 0 12 15 4 0.500 0 0 2 0 6 6 1 1 0 0 6 1980-81 4 1 2 1 0 9 14 3 0.375 0 1 1 0 3 5 1 1 0 0 6 1981-82 3 2 0 1 1 0 0 1 1 0 0 0 1 0 0 0 1 0 0 0 1 0 0 0 1 0 0 0 1 0 0 0 1 0 0 0 1 1 0 0	GA 9 9 2
1979-80 4 1 1 2 0 12 15 4 0.500 0 0 2 0 6 6 1 1 0 0 6 1980-81 4 1 2 1 0 9 14 3 0.375 0 1 1 0 3 5 1 1 0 0 6 1981-82 3 2 0 1 0 16 10 0 0 1 0 2	9
1980-81 4 1 2 1 0 9 14 3 0.375 0 1 1 0 3 5 1 1 0 0 6 1981-82 3 2 0 1 0 16 10 0 0 1 0 2	9
1981-82 3 2 0 1 0 18 12 5 0.833 2 0 0 0 16 10 0 0 1 0 2	
	/
	9
1983-84 3 2 0 1 0 18 13 5 0.833 2 0 0 0 16 11 0 0 1 0 2	2
1984-85 3 3 0 0 0 18 11 6 1.000 1 0 0 6 3 2 0 0 0 12	8
1985-86 3 2 1 0 0 13 12 4 0.667 2 0 0 0 13 8 0 1 0 0 0	4
1986-87 3 2 0 1 0 11 9 5 0.833 0 0 1 0 2 2 2 0 0 0 9	7
1987-88 3 2 0 1 0 21 12 5 0.833 2 0 0 0 16 7 0 0 1 0 5	5
1988-89 3 1 0 2 0 9 8 4 0.667 0 0 1 0 3 3 1 0 1 0 6	5
1989-90 3 3 0 0 0 14 3 6 1.000 2 0 0 0 9 3 1 0 0 0 5	0
1990-91 3 0 2 1 0 3 11 1 0.167 0 0 1 0 1 1 0 2 0 0 2	10
1991-92 3 3 0 0 0 17 11 6 1,000 1 0 0 5 3 2 0 0 0 12	8
1992-93 4 3 0 1 0 15 8 7 0.875 2 0 0 0 10 4 1 0 1 0 5	4
1993-94 4 0 4 0 0 13 20 0 0,000 0 2 0 0 8 11 0 2 0 0 5	9
1994-95 4 1 2 1 0 10 12 3 0.375 1 1 0 0 5 6 0 1 1 0 5	6
1995-96 4 1 3 0 0 10 18 2 0.250 0 2 0 0 5 9 1 1 0 0 5	9
1996-97 4 0 4 0 0 6 18 0 0.000 0 2 0 0 4 10 0 2 0 0 2	8
1997-98 4 1 3 0 0 8 10 2 0.250 1 1 0 0 5 3 0 2 0 0 3	7
1998-99 4 0 3 1 0 9 19 1 0.125 0 1 1 0 4 8 0 2 0 0 5	11
1999-00 4 0 3 1 0 6 9 1 0.125 0 1 1 0 4 5 0 2 0 0 2	4
2000-01 4 1 3 0 0 11 15 2 0.250 1 1 0 0 7 7 0 2 0 0 4	8
2001-02 4 1 2 1 0 8 13 3 0.375 1 1 0 0 7 7 0 1 1 0 1	6
2002-03 4 1 2 0 1 8 14 3 0.375 1 0 0 1 7 7 0 2 0 0 1	7
2003-04 4 2 0 0 2 13 10 6 0.750 1 0 0 1 6 4 1 0 0 1 7	6
2004-05 DID NOT PLAY	
2005-06 4 1 2 0 1 10 14 3 0.375 0 1 0 1 5 7 1 1 0 0 5	7
2006-07 4 1 2 0 1 11 12 3 0.375 0 1 0 1 7 9 1 1 0 4	3
2007-08 4 0 2 0 2 8 16 2 0.250 0 1 0 1 2 6 0 1 0 1 6	10
2008-09 4 2 2 0 0 14 11 4 0.500 2 0 0 0 9 3 0 2 0 0 5	8
2009-10 4 2 2 0 0 14 16 4 0.500 1 1 0 0 8 8 1 1 0 0 6	8
2010-11 4 1 3 0 0 9 11 2 0.250 1 1 0 0 6 5 0 2 0 0 3	6
2011-12 4 0 4 0 0 4 14 0 0.000 0 2 0 0 2 6 0 2 0 0 2	8
2012-13 3 1 1 0 1 8 8 3 0.500 0 1 0 1 3 7 1 0 0 0 5	<u>l</u>
2013-14 3 1 2 0 0 5 10 2 0.333 0 1 0 0 0 3 1 1 0 0 5	
2014-15 3 1 1 0 1 11 9 3 0.500 1 0 0 1 9 6 0 1 0 0 2	3
2015-16 3 1 2 0 0 6 8 2 0.333 1 0 0 0 2 1 0 2 0 0 4	7
2016-17 3 2 1 0 0 14 6 4 0.667 1 1 0 0 9 4 1 0 0 0 5	2
2017-18 3 1 2 0 0 9 15 2 0.333 1 0 0 0 5 4 0 2 0 0 4	11
2018-19 3 1 1 0 1 4 7 3 0.500 1 0 0 1 3 3 0 1 0 0 1	4
2019-20 3 2 0 1 8 7 5 0.833 0 0 - 1 4 5 2 0 0 4	2
2020-21 DID NOT PLAY	
2021-22 3 1 2 0 9 11 2 0.333 1 0 0 5 2 1 0 0 5	2
	3
2022-23 3 2 1 0 12 10 4 0.667 1 1 0 6 7 1 0 0 6	
2022-23	8
2022-23 3 2 1 0 12 10 4 0.667 1 1 0 0 6 7 1 0 0 6 2023-24 3 1 2 0 0 7 12 2 0.333 0 1 0 0 3 4 1 1 0 0 4 1979-2024 150 56 68 15 11 462 500 138 0.460 32 25 8 9 263 230 24 43 7 2 199	8 270
2022-23	8

^{**} Franchise located in Minneapolis from 1979-80 to 1992-93. Moved to Dallas for 1993-94 season.



EDMONTON OILERS VS DALLAS STARS

2023-24 RESULTS & STATISTICS

AT EDMONTON 02 Nov '23	DAL 4 (SCORI @ EDM (WINN Ro	ING G		AT DALLAS 03 Apr '24 17 Feb '24		EDM 0 (EDM 4 (5				ING G Idek Fa Boucl	aksa
OILERS	GP	G	Α	Р	+/-	PIM	PP	SH	STARS		GP	G	Α	Р	+/-	PIM	PP	SH
Evan Bouchard	3	2	0	2	2	0	1	0	Matt Duche	ne	3	2	2	4	1	0	1	0
Sam Gagner	2	2	0	2	1	0	0	0	Roope Hint		3	2	1	3	-1	2	1	0
Evander Kane	3	1	1	2	0	2	0	0	Thomas Ha		3	1	2	3	0	0	0	0
Corey Perry	2	1	1	2	-1	2	0	0	Wyatt Johns		3	1	2	3	1	4	0	0
Leon Draisaitl	3	0	2	2	-1	2	0	0	Mason Mar		3	1	2	3	0	6	1	0
Ryan Nugent-Hopkins	3	0	2	2	0	4	0	0	Joe Pavelsk	i	3	1	2	3	-2	0	0	0
Derek Ryan	2	1	0	1	0	0	0	1	Radek Faks		2	1	2	3	3	0	0	0
Cody Ceci	3	0	1	1	0	0	0	0	Miro Heiska		3	0	3	3	1	2	0	0
Mattias Ekholm	3	0	1	1	2	2	0	0	Jamie Benn		3	1	1	2	0	0	0	0
Brett Kulak	3	0	1	1	0	2	0	0	Sam Steel		3	1	1	2	3	0	0	0
Connor McDavid	3	0	1	1	1	0	0	0	Jason Robe	rtson	3	0	2	2	-2	2	0	0
Connor Brown	3	0	0	0	-2	0	0	0	Craig Smith		3	0	2	2	2	2	0	0
Vincent Desharnais	3	0	0	0	-2	0	0	0	Tyler Seguir		3	1	0	1	0	0	1	0
Warren Foegele	3	0	0	0	0	0	0	0	Esa Lindell	•	3	0	1	1	-1	0	0	0
Zach Hyman	3	0	0	0	-1	0	0	0	Logan Stan	koven	1	0	1	1	1	0	0	0
Ryan McLeod	3	0	0	0	-1	0	0	0	Ryan Suter		3	0	0	0	4	2	0	0
Darnell Nurse	3	0	0	0	-5	12	0	0	Ty Dellandr	ea	2	0	0	0	-1	0	0	0
Mattias Janmark-Nylen	2	0	0	0	-1	0	0	0	Jani Hakan		2	0	0	0	-1	0	0	0
Philip Broberg	1	0	0	0	-1	0	0	0	Nils Lundky		2	0	0	0	0	0	0	0
Sam Carrick	1	0	0	0	-1	0	0	0	Evgeni Dad		1	0	0	0	0	0	0	0
Adam Henrique	1	0	0	0	-1	0	0	0	Joel Hanley		1	0	0	0	0	0	0	0
Dylan Holloway	1	0	0	0	0	0	0	0	Christophe		1	0	0	0	2	0	0	0
OILERS GOALTENDE Calvin Pickard Stuart Skinner	RS	GP 2		Mi 12				- OT 1-0 1-0	GA 8 4	SA 59 27	5	5 V 51 23		GAA 4.00 4.15			SV % .864 .852	
STARS GOALTENDER	S	GP		M			W-L	• •	GA	SA		SV		GAA			SV%	
Jake Oettinger Scott Wedgewood		1			20 60			0-1 0-0	3	59 49		55 16		2.00 3.00			.932 .939	
GOALS BY PERIOD	1		2	3		OT	TC	TAL	SHOTS BY	PERIOD	1		2		3	OT		DTAL
Oilers	1		3		2	1		7	Oilers		36	3		4(1		108
Stars	2	(9	1	L	0		12	Stars		25	43	3	18	3	0		86
POWERPLAY			PP	2	٨	TT.		PCT.	PENALTY K	ILLING				PK	т	SH		PCT.
			LL	ч	H	11 1			ILIMELIA	ILLING				rv .	- 1	JII		
Oilers				1		12		8.3	Oilers					4		8		50.0



DETROIT RED WINGS

LITTLE CAESARS ARENA / BELFOR TRAINING CENTER

2645 Woodward Ave. | Detroit, MI 48201

Website: www.nhl.com/redwings | Twitter: @DetroitRedWings

PR Twitter: @DRWPR | Arena Capacity: 19,542

2024-25 GAMES VS DETROIT

AT EDMONTON – Jan. 30 AT DETROIT - Oct. 27

CLUB DIRECTORY

General Manager	Steve Yzerman
Asst. General Manager	
Head Coach	· · · · · · · · · · · · · · · · · · ·
Assistant Coaches	Bob Boughner, Alex Tanguay, Jay Varady, Alex Westlund
Video Coach	

EDMONTON OILERS VS DETROIT RED WINGS

YEARLY R	ECORI	D 197	9-80	TO 2	023-2	24					Δ٦	Γ EDM(NTON					AT DE	TROIT		
SEASON	GP	W	L	Т	OTL	GF	GA	PTS	PCT.	W	Ĺ	T	OTL	GF	GA	W	L	T	OTL	GF	GA
1979-80	4	ï	2	1	0	15	16	3	0.375	0	ī	i	0	7	9	ï	ī	Ö	0	8	7
1980-81	4	2	1	1	0	16	12	5	0.625	1	0	1	0	9	6	1	1	0	0	7	6
1981-82	3	2	0	1	0	19	11	5	0.833	1	0	0	Ö	8	4	1	0	1	0	11	7
1982-83	3	2	1	0	0	19	16	4	0.667	1	1	0	0	12	11	1	0	0	0	7	5
1983-84	3	3	0	0	0	22	9	6	1.000	1	0	0	0	8	3	2	0	0	0	14	6
1984-85	3	3	0	0	0	19	14	6	1.000	2	0	0	0	13	9	<u>-</u>	0	0	0	- 6	5
1985-86	3	3	Õ	0	0	22	7	6	1.000	1	0	0	0	12	3	2	0	0	0	10	4
1986-87	3	3	0	0	0	15	9	6	1.000	2	0	0	0	10	6	<u></u>	0	0	0	5	3
1987-88	3	1	2	Ö	0	11	15	2	0.333	0	1	Ö	Ö	1	4	1	1	Ö	0	10	11
1988-89	3	1	2	Ö	0	16	18	2	0.333	1	1	0	Ö	14	13	Ō	1	Ö	0	2	5
1989-90	3	1	2	0	0	15	15	2	0.333	0	1	0	0	4	6	1	1	0	0	11	9
1990-91	3	1	1	1	0	11	12	3	0.500	1	Ō	1	0	8	7	0	1	0	0	3	5
1991-92	3	Ō	2	ī	Ö	7	12	1	0.167	0	1	Ō	0	1	4	0	1	1	Ö	6	8
1992-93	3	0	2	1	0	7	12	1	0.167	0	1	1	0	5	8	0	1	0	0	2	4
1993-94	4	3	1	0	Ö	13	12	6	0.750	2	Ō	Ō	Ö	8	5	1	1	0	Ö	5	7
1994-95	4	1	3	0	Ö	10	15	2	0.250	1	1	0	0	6	6	Ō	2	0	Ö	4	9
1995-96	4	Ō	4	0	0	7	21	0	0.000	0	2	0	0	5	8	0	2	0	0	2	13
1996-97	4	Ö	2	2	0	5	11	2	0.250	0	1	1	Ö	5	9	0	1	1	0	0	2
1997-98	4	2	2	0	Ö	11	15	4	0.500	1	1	Ō	0	5	9	1	1	0	Ö	6	6
1998-99	4	1	3	0	0	10	14	2	0.250	1	1	0	0	6	7	0	2	0	0	4	7
1999-00	4	1	2	1	0	8	13	3	0.230	1	0	1	0	5	4	0	2	0	0	3	9
2000-01	4	3	0	0	1	11	9	7	0.875	2	0	0	0	4	2	1	0	0	1	7	7
2001-02	4	0	2	1	1	- 6	11	2	0.250	0	1	1	0	2	3	0	1	0	1	4	8
2002-03	4	2	1	1	0	12	14	5	0.625	1	0	1	Ö	5	4	1	1	0	Ō	7	10
2002-03	4	0	2	2	0	7	14	2	0.250	0	0	2	0	5	5	0	2	0	0	2	9
2004-05						,	17			NOT PL			- 0								
2005-06	4	2	1	0	1	13	14	5	0.625	1	0	0	1	9	9	1	1	0	0	4	5
2006-07	4	3	1	0	0	11	10	6	0.750	2	Ö	0	Ō	7	4	1	1	Ö	Ö	4	6
2007-08	4	2	2	0	0	11	12	4	0.500	1	1	0	0	5	5	1	1	0	0	6	7
2007-00	4	0	4	Ö	0	8	19	0	0.000	Ō	2	0	0	5	7	Ō	2	ő	0	3	12
2009-10	4	3	1	0	0	17	13	6	0.750	2	0	0	0	9	7	1	1	ő	0	8	6
2010-11	4	0	3	0	1	7	16	1	0.125	0	2	0	0	4	8	0	1	0	1	3	8
2011-12	4	1	3	Ö	Ō	9	14	2	0.250	1	1	0	0	7	7	0	2	ő	Ō	2	7
2012-13	3	0	2	Ö	1	3	8	1	0.167	0	Ō	0	1	2	3	0	2	ő	0	1	5
2013-14	2	0	1	0	1	1	7	1	0.250	0	1		0	0	5	0	0	0	1	1	2
2013-14	2	0	2	0	0	4	9	0	0.000	0	1	0	0	2	4	0	1	0	0	2	5
2015-16	2	1	0	0	1	6	5	3	0.750	1	0	0	0	3	1	0	0	0	1	3	4
2016-17	2	2	0	0	0	6	4	4	1.000	1	0	0	0	4	3	1	0	0	Ō	2	1
2017-18	2	1	1	0	Ö	6	6	2	0.500	0	1	0	Ö	0	4	1	Ö	Ö	Ö	6	2
2017-10	2	1	1	0	0	6	6	2	0.500	0	1	0	0	2	3	1	0	0	0	4	3
2019-20	2	1	1		0	3	4	2	0.50	1	0	-	0	2	1	0	1		0	1	3
2020-21					U		- +			NOT PL			U		1	U			U		
2021-22	2	1	1		0	9	9	2	0.5	1	0		0	7	5	0	1		0	2	4
2022-23	2	1	Ō		1	9	6	3	0.75	0	0		1	4	4	1	0		0	5	2
2023-24	2	2	0	0	0	11	6	4	1.000	1	0	0	0	8	4	1	0	0	0	3	2
1979-2024		57	61	13	8	447	493	135	0.486	32	24	10	3	243	238	25	37	3	5	204	255

EDMONTON OILERS VS DETROIT RED WINGS

2023-24 RESULTS & STATISTICS

AT EDMONTON 13 Feb '24	DET 4 @	SCORE EDM 8			Ryan	WINN Nuger			AT DETROIT 11 Jan '24 *			EDM 3 (SCOR					NING GOAL arnell Nurse		
OILERS	GP	G	Α	Р	+/-	PIM	PP	SH		RED WINGS		GP	G	Α	Р	+/-	PIM	PP	SH	
Connor McDavid	2	1	6	7	8	0	0	0		Alexander D	eBrincat	2	1	1	2	-3	0	1	0	
Ryan Nugent-Hopkins	2	2	2	4	6	0	0	0		Patrick Kane)	2	1	1	2	-1	0	0	0	
Zach Hyman	2	2	1	3	8	0	0	0		David Perror	1	2	1	1	2	1	0	0	0	
Evan Bouchard	2	1	2	3	5	2	0	0		Andrew Cop	р	2	1	0	1	-1	0	0	0	
Darnell Nurse	2	1	2	3	0	2	0	0		Olli Maatta		2	1	0	1	1	0	0	0	
Cody Ceci	2	1	1	2	-1	0	0	0		Joseph Velei	10	2	1	0	1	-3	0	1	0	
Leon Draisaitl	2	1	1	2	2	2	0	0		Ben Chiarot		2	0	1	1	-2	2	0	0	
Evander Kane	2	1	0	1	1	0	0	0		J.T. Comphe	r	2	0	1	1	1	0	0	0	
Dylan Holloway	1	1	0	1	1	0	0	0		Christian Fis	cher	2	0	1	1	-1	0	0	0	
Vincent Desharnais	2	0	1	1	2	0	0	0		Dylan Larkin		2	0	1	1	-4	0	0	0	
Mattias Ekholm	2	0	1	1	4	2	0	0		Lucas Raym	ond	2	0	1	1	-4	0	0	0	
Connor Brown	2	0	0	0	-2	0	0	0		Moritz Seide	er	2	0	1	1	-5	0	0	0	
Warren Foegele	2	0	0	0	0	0	0	0		Daniel Spror	ng	2	0	1	1	-2	0	0	0	
Brett Kulak	2	0	0	0	3	2	0	0		Shayne Gost	tisbehere	2	0	0	0	-1	0	0	0	
Ryan McLeod	2	0	0	0	-1	0	0	0		Jeff Petry		2	0	0	0	-3	0	0	0	
Derek Ryan	2	0	0	0	-2	0	0	0		Michael Ras	mussen	2	0	0	0	-1	2	0	0	
Adam Erne	1	0	0	0	0	0	0	0		Jake Walman		2	0	0	0	-3	0	0	0	
Sam Gagner	1	0	0	0	-1	2	0	0		Robert Fabbri		1	0	0	0	0	0	0	0	
James Hamblin	1	0	0	0	0	0	0	0		Klim Kostin		1	0	0	0	-2	0	0	0	
Mattias Janmark-Nylen	1	0	0	0	0	0	0	0												
Corey Perry	1	0	0	0	0	0	0	0												
OILERS GOALTEND	ERS	GP		М			W-L			GA	SA	S			GAA			SV%		
Stuart Skinner		1			60			0-0		4	38	3			4.00			.895		
Calvin Pickard		1		(51		1-	0-0		2	18	1	6		1.96			.889		
RED WINGS GOALT	ENDERS	GP		М			W-L			GA	SA	S			GAA			SV%		
Alex Lyon		2		13				1-1		10	76	6			5.33			.868		
Ville Husso		1			9		0-	0-0		1	7		6		6.82			.857		
GOALS BY PERIOD	1	2	<u> </u>	3	3	ОТ	TO	OTAL		SHOTS BY P	ERIOD	1		2	3		ОТ	TO	OTAL	
Oilers	2	1		7		1		11		Oilers		27	2		33		1		83	
Red Wings	1	2		3	3	0		6		Red Wings		18	2		17		0		56	
POWERPLAY			PP(Δ	TT.		PCT.		PENALTY KI	IIING			ŗ	PK	т	SH		PCT.	
Oilers)	,	2		0.0		Oilers					4		6		66.7	
011010				2		6		33.3		Olicia					2		2		0.00	



FLORIDA PANTHERS

AMERANT BANK ARENA | 1 Panther Parkway | Sunrise, FL 33323 **0**: 954-835-7000 | F: 954-835-7700 | **Website**: www.nhl.com/panthers

PR Website: nhl.com/panthers/pressbox | Twitter: @FlaPanthers

PR Twitter: @FlaPanthersPR | Arena Capacity: 19,250

2024-25 GAMES VS FLORIDA

AT EDMONTON — Dec. 16 AT FLORIDA - Feb. 27

\boldsymbol{c}	 п	nı	п		СΤ	n	nv
	 В.		к	-	CT		K Y
v	 \mathbf{r}	$\boldsymbol{\nu}$		_	U I	v	1 N I

General Manager	Bill Zito
Asst. General Manager	
Head Coach	
Assistant Coaches	Sylvain Lefebyre, Tuomo Ruutu, Robb Tallas
Video Coach	• • • • • • • • • • • • • • • • • • • •

EDMONTON OILERS VS FLORIDA PANTHERS

YEARLY RI	CUB	D 200	\n_n1	TO 2	0023-	24															
ILANLI NI	LOUN	D 200	10-01	10 2	.023-	4					AT	EDMC	NTON					AT FLO	ORIDA		
SEASON	GP	W	L	T	OTL	GF	GA	PTS	PCT.	W	L	T	OTL	GF	GA	W	L	T	OTL	GF	GA
1993-94	2	0	1	1	0	7	9	1	0.250	0	1	0	0	3	5	0	0	1	0	4	4
1994-95									DID	NOT PLA	Υ										
1995-96	2	0	2	0	0	3	5	0	0.000	0	1	0	0	2	3	0	1	0	0	1	2
1996-97	2	1	1	0	0	7	6	2	0.500	1	0	0	0	4	0	0	1	0	0	3	6
1997-98	2	2	0	0	0	7	2	4	1.000	1	0	0	0	3	2	1	0	0	0	4	0
1998-99	1	0	1	0	0	1	3	0	0.000	0	0	0	0	0	0	0	1	0	0	1	3
1999-00	2	0	1	1	0	3	4	1	0.250	0	0	1	0	2	2	0	1	0	0	1	2
2000-01	1	0	0	1	0	2	2	1	0.500	0	0	0	0	0	0	0	0	1	0	2	2
2001-02	2	1	1	0	0	10	7	2	0.500	1	0	0	0	6	2	0	1	0	0	4	5
2002-03	1	1	0	0	0	4	0	2	1.000	0	0	0	0	0	0	1	0	0	0	4	0
2003-04	1	1	0	0	0	4	2	2	1.000	1	0	0	0	4	2	0	0	0	0	0	0
2004-05									DID	NOT PLA	Υ										
2005-06									DID	NOT PLA	Υ										
2006-07	1	1	0	0	0	4	1	2	1.000	1	0	0	0	4	1	0	0	0	0	0	0
2007-08	1	1	0	0	0	4	3	2	1.000	0	0	0	0	0	0	1	0	0	0	4	3
2008-09	1	0	1	0	0	0	2	0	0.000	0	1	0	0	0	2	0	0	0	0	0	0
2009-10	1	1	0	0	0	3	2	2	1.000	0	0	0	0	0	0	1	0	0	0	3	2
2010-11	1	1	0	0	0	3	2	2	1.000	1	0	0	0	3	2	0	0	0	0	0	0
2011-12	1	1	0	0	0	2	1	2	1.000	0	0	0	0	0	0	1	0	0	0	2	1
2012-13									DID	NOT PLA	Y										
2013-14	2	2	0	0	0	8	4	4	1.000	1	0	0	0	4	1	1	0	0	0	4	3
2014-15	2	1	1	0	0	5	6	2	0.500	0	1	0	0	2	4	1	0	0	0	3	2
2015-16	2	1	1	0	0	5	4	2	0.500	0	1	0	0	1	2	1	0	0	0	4	2
2016-17	2	2	0	0	0	8	6	4	1.000	1	0	0	0	4	3	1	0	0	0	4	3
2017-18	2	1	1	0	0	9	9	2	0.500	0	1	0	0	5	7	1	0	0	0	4	2
2018-19	2	1	1	0	0	5	7	2	0.500	1	0	0	0	4	3	0	1	0	0	1	4
2019-20	2	1	1		0	6	7	2	0.5	0	1	-	0	2	6	1	0		0	4	1
2020-21									DID	NOT PLA	Y										
2021-22	2	1	1		0	4	9	2	0.5	0	1		0	0	6	1	0		0	4	3
2022-23	2	2	0		0	8	5	4	1	1	0		0	4	3	1	0		0	4	2
2023-24	2	0	2	0	0	4	10	0	0.000	0	1	0	0	1	5	0	1	0	0	3	5
1993-2024	42	23	16	3	0	121	118	49	0.583	10	9	1	0	57	61	13	7	2	0	64	57

EDMONTON OILERS VS FLORIDA PANTHERS

2023-24 RESULTS & STATISTICS

AT EDMONTON 16 Dec '23	FLA 5 (SCORE @ EDM 1			E	WINN Brando			AT FLORIDA 20 Nov '23	1	EDM 3	SCORI @ FLA !	_			WINN Kevii	ING G n Sten	
OILERS	GP	G	A	Р	+/-	PIM	PP	SH	PANTHERS		GP	G	A	Р	+/-	PIM	PP	SH
Connor McDavid	2	2	1	3	-2	0	0	0	Carter Verha	aeghe	2	3	2	5	4	0	1	0
Zach Hyman	2	1	0	1	-3	4	0	0	Samuel Ben		2	2	2	4	4	4	1	0
Evander Kane	2	1	0	1	-1	14	0	0	Kevin Stenlı	ınd	2	1	2	3	2	2	0	0
Evan Bouchard	2	0	1	1	-3	2	0	0	Niko Mikkol	a	2	2	0	2	3	0	0	0
Leon Draisaitl	2	0	1	1	-4	0	0	0	Brandon Mo	ntour	2	1	1	2	1	0	0	0
Ryan McLeod	2	0	1	1	1	0	0	0	Oliver Ekma	n-Larsson	2	0	2	2	2	0	0	0
Ryan Nugent-Hopkins	2	0	1	1	-3	0	0	0	Sam Reinha	rt	2	0	2	2	-1	0	0	0
Derek Ryan	2	0	1	1	1	0	0	0	Aleksander	Barkov	1	1	0	1	0	4	0	0
Connor Brown	2	0	0	0	0	0	0	0	Gustav Fors	ling	2	0	1	1	3	2	0	0
Cody Ceci	2	0	0	0	-2	0	0	0	Eetu Luosta	rinen	2	0	1	1	1	0	0	0
Vincent Desharnais	2	0	0	0	0	5	0	0	Matthew Tk	achuk	2	0	1	1	4	0	0	0
Mattias Ekholm	2	0	0	0	-1	2	0	0	Nick Cousin	S	2	0	0	0	-1	0	0	0
Warren Foegele	2	0	0	0	-2	0	0	0	Dmitry Kulik	(OV	2	0	0	0	1	0	0	0
James Hamblin	2	0	0	0	0	0	0	0	Ryan Lombe	erg	2	0	0	0	2	2	0	0
Brett Kulak	2	0	0	0	0	4	0	0	Steven Lore	ntz	2	0	0	0	0	0	0	0
Darnell Nurse	2	0	0	0	-3	0	0	0	Evan Rodrig	ues	2	0	0	0	0	0	0	0
Philip Broberg	1	0	0	0	0	0	0	0	Aaron Ekblad		1	0	0	0	0	0	0	0
Adam Erne	1	0	0	0	0	0	0	0	Jonah Gadjovich		1	0	0	0	0	5	0	0
Sam Gagner	1	0	0	0	0	2	0	0	William Lockwood		1	0	0	0	0	0	0	0
Mattias Janmark-Nylen	1	0	0	0	-2	2	0	0	Anton Lund Joshua Mah		1	0	0	0	- <u>1</u>	0	0	0
OILERS GOALTEND Calvin Pickard	DERS	GP 2			IN 18		W-L 0-	- 0T 2-0	GA 9	SA 71		V		GAA 4.59			SV % .873	
PANTHERS GOALT Sergei Bobrovsky	ENDERS	GP 2			IN 20		W-L 2-	- 0T 0-0	GA SA 4 68			V 64		GAA 2.00			SV % .941	
GOALS BY PERIOD Oilers	1 2	2			3	OT 0	TC	OTAL 4	SHOTS BY F	PERIOD	1 19	26	2	23		OT 0	TC	OTAL 68
Panthers	5	3			2	0		10	Panthers		28	27		17		0		72
POWERPLAY			PP(3	Д	TT		PCT.	PENALTY K	ILLING			P	K	Т	SH		PCT.
Oilers				0		5		0.0	Oilers				•	5		7		71.4
Panthers				2		7	2	28.6	Panthers					5		5		0.00



LOS ANGELES KINGS

CRYPTO.COM ARENA | 1111 S. Figueroa St. | Los Angeles, CA 90015

0: 213-742-7100 | Website: www.nhl.com/kings

PR Website: www.nhl.com/kings/media | Twitter: @LAKings

PR Twitter: @LAKingsPR | Arena Capacity: 18,145

2024-25 GAMES VS LOS ANGELES

AT EDMONTON – Jan. 13, Apr. 14 AT LOS ANGELES - Dec. 28, Apr. 5

CLUB DIRECTORY

General Manager	Rob Blake
Asst. General Manager	
Head Coach	12 1 1211
Video Coach	Camaaalaa

EDMONTON OILERS VS LOS ANGELES KINGS

YEARLY R	ECOR	D 197	9-80	TO 2	023-2	24					Δ7	EDMO	NATON				۸-	TIOC I	NOTI	EC.	
SEASON	GP	W	L	Т	OTL	GF	GA	PTS	PCT.	W	A I	EDINIC	OTL	GF	GA	W	ıA	ΓLOS <i>F</i> Τ	OTL	.ES GF	GA
1979-80	4	2	ī	i	0	19	16	5	0.625	ï	ō	i	012	8	6	ï	ī	Ö	0	11	10
1980-81	4	0	2	2	Ö	16	22	2	0.250	Ō	Õ	2	ŏ	10	10	Ō	2	ő	0	6	12
1981-82	8	5	1	2	Ö	51	27	12	0.750	3	Õ	1	ő	31	13	2	1	Ĭ	Õ	20	14
1982-83	8	5	1	2	Ö	46	30	12	0.750	3	1	Ō	Ö	25	19	2	Ō	2	Ŏ	21	11
1983-84	8	6	2	0	0	44	29	12	0.750	3	1	0	0	25	13	3	ĺ	0	0	19	16
1984-85	8	4	3	1	0	41	35	9	0.563	3	1	0	0	27	17	1	2	1	0	14	18
1985-86	8	6	0	2	0	53	31	14	0.875	3	0	1	0	26	15	3	0	1	0	27	16
1986-87	8	4	2	2	0	48	35	10	0.625	1	1	2	0	23	22	3	1	0	0	25	13
1987-88	8	4	2	2	0	41	32	10	0.625	3	0	1	0	21	12	1	2	1	0	20	20
1988-89	8	4	4	0	0	36	36	8	0.500	2	2	0	0	18	17	2	2	0	0	18	19
1989-90	8	4	2	2	0	36	35	10	0.625	2	1	1	0	18	17	2	1	1	0	18	18
1990-91	8	2	5	1	0	25	35	5	0.313	2	2	0	0	13	13	0	3	1	0	12	22
1991-92	7	1	3	3	0	22	31	5	0.357	1	1	2	0	12	16	0	2	1	0	10	15
1992-93	7	1	5	1	0	20	32	3	0.214	0	3	1	0	11	17	1	2	0	0	9	15
1993-94	7	2	2	3	0	26	28	7	0.500	1	1_	1	0	14	13	1	1	2	0	12	15
1994-95	5	2	2	1_	0	14	17	5	0.500	1	1_	0	0	5	4	1	1	1	0	9	13
1995-96	5_	3	1	1_	0	22	14	7	0.700	2	0	1_	0	15	9	1	1_	0	0	7	5
1996-97	6	3	2	1_	0	20	17	7	0.583	2	1_	0	0	7	7	1	1	1	0	13	10
1997-98	5	4	1	0	0	14	8	8	0.800	1_	1_	0	0	3	3	3	0	0	0	11_	5_
1998-99	4	0	3	1_	0	7	10	1_	0.125	0	2	0	0	4	6	0	1	1	0	3	4
1999-00	4	2	1	1	0	14	<u> 16</u>	5	0.625	2	0	0	0	<u> 11</u>		0	1	1	0	3	9
2000-01	4	3	1_	0	0	20	7_	6	0.750	1	1_	0	0	7	4	2	0	0	0	13	3
2001-02	4	1	1	1	1	10	11	4	0.500	0	1	1	0	4	6	1	0	0	1	6	5
2002-03	4	3	Ĭ	0	0	10	9	6	0.750	<u>l</u>	Ţ	0	0	3	4	2	0	0	0		5
2003-04	4	2	2	0	0	10	10	4	0.500	I NOT DI	, l	0	0	6	5	1	1	0	0	4	5
2004-05			- 1	^	_	1.5				ID NOT PL						- 1	1		^		
2005-06	4	3	I	0	0	15	9	6	0.750	2	0	0	0	9	3	l	<u> </u>	0	0	6	6
2006-07	4	2	2	0	0	11	16	4	0.500	<u>l</u>	1	0	0	8	10	<u>l</u>	<u>l</u>	0	0	3	6
2007-08	4	2	2	0	0	11	14	4	0.500		1	0	0	6	7	1	1	0	0	5	7
2008-09	4	2	2	0	0	10	10	4	0.500	0	2	0	0	2	4	2	0	0	0	8	6
2009-10	4	2	3	0	0 1	10	11	<u>4</u> 1	0.500	0	2	0	0	3	6 5	0	0	0	0	4	5
2010-11	4	2		0	0	5	13 7	4	0.125	0	<u>2</u> 1	0	0	3	<u>5</u>	1	1	0	0		8
2011-12 2012 -13	<u>4</u> 3		2	0	0	6 4	8	2	0.500	<u>l</u>	1 1	0	0	3	<u>3</u>	0	1	0	0	3	2
2012-13	4	0	3	0	1	3	12	1	0.333 0.125	0	2	0	0	2	7	0	1	0	1	<u></u>	5
2013-14	5	2	3	0	0	12	23	4	0.123	2	1	0	0	9	9	0	2	0	0	3	14
2014-13	5	0	5	0	0	12	20	0	0.000	0	2	0	0	4	8	0	3	0	0	8	12
2015-10	5	3	2	0	0	13	12	6	0.600	3	0	0	0	7	2	0	2	0	0	6	10
2010-17	4	2	2	0	0	9	15	4	0.500	1	1	0	0	3	7	1	1	0	0	6	8
2017-18	4	2	2	0	0	13	15	4	0.500	2	0	0	0	11	6	0	2	0	0	2	9
2019-20	4	3	1		0	13	13	6	0.300	2	0		0	- 11	6	1	1		0	5	7
2020-21	-				U	13	13	U		D NOT PL	•		U	0	U				U		
2021-22	4	3	1		0	12	12	6	0.75	1	1		0	4	8	2	0		0	8	4
2022-23	4	2	2		0	9	10	4	0.75	1	1		0	3	3	1	1		0	6	7
2023-24	4	3	1	0	Ŏ	10	9	6	0.750	2	Ō	0	ő	8	3	1	1	0	ő	2	6
1979-2024		107	88	30	3	837	800	247	0.542	59	41	15	0	440	378	48	47	15	3	397	422

EDMONTON OILERS VS LOS ANGELES KINGS

2023-24 RESULTS & STATISTICS

AT EDMONTON 28 Mar '24	LAK 1 @	SCORI 2 EDM 4	_			WINN Adam	ING G		AT LOS AND 10 Feb '24	GELES	EDM 0	SCORE			F	WINN Pierre-L		
26 Feb '24	LAK 2						Bouc		30 Dec '23	**	EDM 3	2 LAK 2					erek F	₹yan
OILERS	GP	G	Α	Р	+/-	PIM	PP	SH	KINGS		GP	G	Α	Р	+/-	PIM	PP	SH
Connor McDavid	4	2	5	7	3	0	1	0	Quinton By	field	4	2	4	6	4	0	0	0
Leon Draisaitl	4	2	4	6	1	8	1	0	Adrian Kem	ipe	4	1	2	3	0	0	0	0
Evan Bouchard	4	2	3	5	1	2	1	0	Anze Kopita	ar	4	0	3	3	2	0	0	0
Ryan Nugent-Hopkins	4	1	2	3	-1	2	0	0	Trevor Moo	re	4	1	1	2	-2	2	0	0
Cody Ceci	4	1	0	1	-1	0	0	0	Matt Roy		4	0	2	2	3	6	0	0
Zach Hyman	4	1	0	1	0	4	0	0	Pierre-Luc I	Dubois	4	1	0	1	0	0	1	0
Adam Henrique	1	1	0	1	1	0	0	0	Kevin Fiala		4	1	0	1	-3	4	1	0
Connor Brown	4	0	1	1	0	0	0	0	Alex Laferri	ere	4	1	0	1	0	2	0	0
Mattias Ekholm	4	0	1	1	2	0	0	0	Trevor Lewi	S	4	1	0	1	1	4	0	0
Mattias Janmark-Nylen	4	0	1	1	2	2	0	0	Arthur Kaliy	/ev	3	1	0	1	1	0	0	0
Vincent Desharnais	4	0	0	0	0	4	0	0	Drew Dough		4	0	1	1	-5	2	0	0
Warren Foegele	4	0	0	0	-1	0	0	0	Andreas En	glund	4	0	1	1	2	2	0	0
Brett Kulak	4	0	0	0	1	0	0	0	Vladislav Ga	avrikov	4	0	1	1	-2	2	0	0
Ryan McLeod	4	0	0	0	-2	0	0	0	Jordan Spe	nce	4	0	1	1	3	0	0	0
Darnell Nurse	4	0	0	0	-2	0	0	0	Phillip Dana		4	0	0	0	-2	0	0	0
Derek Ryan	4	0	0	0	-1	0	0	0	Michael And		3	0	0	0	-1	0	0	0
Evander Kane	3	0	0	0	-3	2	0	0	Blake Lizott	te	3	0	0	0	0	2	0	0
Corey Perry	3	0	0	0	-2	0	0	0	Jaret Ander	son-Dolan	2	0	0	0	0	0	0	0
Dylan Holloway	2	0	0	0	-1	0	0	0	Carl Grunds	strom	2	0	0	0	0	2	0	0
Adam Erne	1	0	0	0	0	0	0	0	Viktor Arvid		1	0	0	0	-1	0	0	0
James Hamblin	1	0	0	0	0	0	0	0	Jacob Move		1	0	0	0	1	0	0	0
Raphael Lavoie	1	0	0	0	0	2	0	0	Alex Turcot		1	0	0	0	0	0	0	0
OILERS GOALTEND Stuart Skinner	ERS	GP 4		M 24			W-L 3-	- OT 1-0	GA 8	SA 125	S 11			GAA 1.99			SV % .936	
KINGS GOALTENDE	'RS	GP		М	IN		W-L	-OT	GA	SA	S	v		GAA			SV%	
David Rittich		2			17			1-0	4	57		3		2.04			.930	
Cameron Talbot		2			22			1-1	5	45	4			2.46			.889	
GOALS BY PERIOD Oilers	1 2	2	<u>2</u> 1	3	3	OT 0	TO	TAL 10	SHOTS BY I	PERIOD	1 23	2 42		3 37		OT		TAL 103
Kings	3		1 3		}	0		9	Kings		38	42		44		3		126
DOWEDDI AY			P.P.					DOT	DENISTRA	711 L INC				N/		011		DOT
POWERPLAY			PP			TT		PCT.	PENALTY K	ILLING			P	K		SH		PCT.
Oilers				3		13		23.1	Oilers					8		10		30.0
Kings				2		10	2	20.0	Kings				J	10		13	/	76.9



CLUB DIRECTORY

MINNESOTA WILD

XCEL ENERGY CENTER | 199 W. Kellogg Blvd. | St. Paul, MN 55102

0: 651-265-4800 | **Website**: www.nhl.com/wild

PR Website: www.nhl.com/wild/pressbox | Twitter: @mnwild

PR Twitter: @mnwildPR | Arena Capacity: 17,954

2024-25 GAMES VS MINNESOTA

AT EDMONTON – Nov. 21

AT MINNESOTA – Dec. 12, Jan. 15

General Manager	Bill Guerin
Asst. General Manager	Mat Sells, Michael Murray, Chris Kelleher
Head Coach	
Assistant Coaches	
Video Coach	the state of the s

EDMONTON OILERS VS MINNESOTA WILD

YEARLY R	ECOR	D 200	0-01	TO 2	023-2	24						FDM	NITON					T 84181	NECO	T A	
CEACON	O.D.	14/		-	ОТІ	0.5	0.4	DTC	DOT	14/	AI	EDMC	NTON	0.5	0.4	W		T MIN			0.4
SEASON	GP	W	L	1	OTL	GF	GA	PTS	PCT.	W	L	1	OTL	GF	GA	W	L	ı	OTL	GF	GA
2000-01	5	4	0	1	0	18	10	9	0.900	2	0	1	0	8	3	2	0	0	0	10	
2001-02	5	4	0	1	0	14	8	9	0.900	2	0	0	0	5	3	2	0	1	0	9	5
2002-03	5	3	0	0	2	14	10	8	0.800	2	0	0	1	8	4	1	0	0	1	6	6
2003-04	6	2	2	2	0	7	8	6	0.500	0	1	2	0	3	4	2	1	0	0	4	4
2004-05										D NOT PLA											
2005-06	8	2	5	0	1	18	27	5	0.313	0	4	0	0	8	17	2	1	0	1	10	10
2006-07	8	2	6	0	0	9	23	4	0.250	1	3	0	0	6	12	1	3	0	0	3	11
2007-08	8	3	4	0	1	23	28	7	0.438	3	1	0	0	16	13	0	3	0	1	7	15
2008-09	6	2	3	0	1	11	17	5	0.417	2	1	0	0	8	6	0	2	0	1	3	11
2009-10	6	3	3	0	0	16	15	6	0.500	3	0	0	0	11	4	0	3	0	0	5	11
2010-11	6	0	6	0	0	9	23	0	0.000	0	3	0	0	4	11	0	3	0	0	5	12
2011-12	6	2	1	0	3	16	14	7	0.583	1	0	0	2	7	6	1	1	0	1	9	8
2012-13	4	1	3	0	0	12	13	2	0.250	0	2	0	0	4	8	1	1	0	0	8	5
2013-14	3	1	2	0	0	5	10	2	0.333	0	1	0	0	0	3	1	1	0	0	5	7
2014-15	3	1	2	0	0	3	7	2	0.333	0	2	0	0	1	6	1	0	0	0	2	1
2015-16	3	1	2	0	0	7	10	2	0.333	0	1	0	0	2	5	1	1	0	0	5	5
2016-17	3	0	1	0	2	5	10	2	0.333	0	1	0	1	3	7	0	0	0	1	2	3
2017-18	3	2	1	0	0	7	6	4	0.667	1	0	0	0	4	1	1	1	0	0	3	5
2018-19	3	2	1	0	0	14	7	4	0.667	1	1	0	0	10	6	1	0	0	0	4	1
2019-20	3	0	3		0	8	14	0	0	0	1	-	0	3	5	0	2		0	5	9
2020-21									DI	D NOT PLA	Ά Υ										
2021-22	3	0	3		0	5	16	0	0	0	2		0	4	11	0	1		0	1	5
2022-23	3	1	2		0	9	9	2	0.333	1	0		0	5	2	0	2		0	4	7
2023-24	3	1	2	0	0	10	14	2	0.333	1	1	0	0	6	7	0	1	0	0	4	7
2000-2024	103	37	52	4	10	237	293	88	0.427	20	25	3	4	124	142	17	27	1	6	113	151

EDMONTON OILERS VS MINNESOTA WILD

2023-24 RESULTS & STATISTICS

AT EDMONTON 23 Feb '24 08 Dec '23	MIN 4 @	_	2				ING G hew E Bouc	Boldy	AT MINNES 24 Oct '23	SOTA	EDM 4 @	SCORI MIN				WINN Joel E		
OILERS	GP	G	Α	Р	+/-	PIM	PP	SH	WILD		GP	G	Α	Р	+/-	PIM	PP	SH
Evan Bouchard	3	3	3	6	-5	2	1	0	Ryan Hartn	nan	3	3	4	7	7	6	0	0
Leon Draisaitl	3	2	4	6	-3	0	2	0	Matthew B	oldy	2	3	1	4	4	2	0	0
Ryan Nugent-Hopkins	3	0	5	5	-4	0	0	0	Joel Eriksso	on Ek	3	2	2	4	4	2	0	0
Connor McDavid	2	1	3	4	-3	0	0	0	Marcus Joh	nansson	3	0	4	4	3	0	0	0
Zach Hyman	3	1	2	3	-3	2	1	0	Kirill Kapriz	.0V	3	0	4	4	4	0	0	0
Warren Foegele	3	2	0	2	-5	2	0	0	Jacob Mido	lleton	3	0	4	4	3	0	0	0
Evander Kane	3	1	1	2	-3	7	1	0	Mats Zucca	arello Aasen	3	2	1	3	2	2	0	0
Mattias Ekholm	3	0	1	1	-4	2	0	0	Brock Fabe	r	3	0	2	2	6	0	0	0
Darnell Nurse	3	0	1	1	-3	2	0	0	Jonas Brod	in	3	1	0	1	4	2	0	0
Connor Brown	3	0	0	0	-1	0	0	0	Connor Dev	war	3	1	0	1	1	0	0	0
Cody Ceci	3	0	0	0	-3	0	0	0	Marco Ross	si	3	1	0	1	-1	0	0	0
Vincent Desharnais	3	0	0	0	-1	4	0	0	Marcus Fol		2	1	0	1	0	2	0	0
Mattias Janmark-Nylen	3	0	0	0	0	0	0	0	Patrick Ma	roon	2	0	1	1	2	0	0	0
Brett Kulak	3	0	0	0	-1	0	0	0	Calen Addi		1	0	1	1	2	0	0	0
Ryan McLeod	3	0	0	0	0	0	0	0	Declan Chi		1	0	1	1	2	2	0	0
Derek Ryan	3	0	0	0	-2	0	0	0	Brandon D		3	0	0	0	1	5	0	0
Dylan Holloway	2	0	0	0	0	0	0	0	Frederick (3	0	0	0	-1	0	0	0
Philip Broberg	1	0	0	0	0	0	0	0	Dakota Me		3	0	0	0	1	2	0	0
Adam Erne	1	0	0	0	-1	0	0	0	Jonathon N		3	0	0	0	0	4	0	0
Sam Gagner	1	0	0	0	-1	0	0	0	Vinni Lettie		2	0	0	0	0	0	0	0
James Hamblin	1	0	0	0	-1	0	0	0	Jacob Luco		1	0	0	0	0	0	0	0
Corey Perry	1	0	0	0	-2	0	0	0	Jared Spur	geon	1	0	0	0	0	0	0	0
OILERS GOALTENDE	RS	GP		М	IN		W-L	-OT	GA	SA	S	V		GAA			SV%	
Stuart Skinner		1		(60		1-	0-0	3	20	1	7		3.00			.850	
Calvin Pickard		1		į	59		0-	1-0	3	19	1	6		3.03			.842	
Jack Campbell		1		ļ	59		0-	1-0	6	31	2	5		6.07			.806	
WILD GOALTENDERS	;	GP		M	IN		W-L	-OT	GA	SA	S	V		GAA			SV%	
Filip Gustavsson		2		12	20		2-	0-0	6	71	6	5		3.00			.915	
Marc-Andre Fleury		1		į	58		0-	1-0	4	40	3	6		4.12			.900	
GOALS BY PERIOD	1	,	2		3	ОТ	T	OTAL	SHOTS BY	DEDIOD	1		2		3	ОТ	TO	OTAL
Oilers	3		<u>.</u> 1		3	0	10	10	Oilers	LICIOD	35	36		4		0	10	111
Wild	3		3		3	0		14	Wild		19	26		2		0		72
DOWEDDI AV			D.C.	^		\		DOT	 DEMALTY:	(II I INC				N/	_	CII		DOT
POWERPLAY			PP			\TT 11		PCT.	PENALTY I	VILLING				K	ı	SH		PCT.
Oilers				5		11	- 4	45.5	Oilers					9		9		0.00
Wild				0		9		0.0	Wild					6		11	5	54.5



MONTREAL CANADIENS

BELL CENTRE | 1909 Avenue des Canadiens-de-Montréal | Montréal, QC H3B 5E8 **0**: 514-932-2582 | **F**: 514-932-8285 | **Website**: www.nhl.com/canadiens Twitter: @CanadiensMTL | PR Twitter: @chcinfomedia | Arena Capacity: 21,105

2024-25 GAMES VS MONTREAL

AT EDMONTON – Mar. 6 AT MONTREAL - Nov. 18

CLUB DIRECTORY

General Manager	Kent Hughes
Asst. General Manager	
Head Coach	
Assistant Coaches	
Video Coach	, i , , ,

EDMONTON OILERS VS MONTREAL CANADIENS

YEARLY R	ECORI	D 197	9-80	TO 2	023-2	24					ΑТ	EDMC	NATON				,	T MON	ITDEA	vi.	
SEASON	GP	W	1	Т	OTL	GF	GA	PTS	PCT.	W	AI I	EDMC T	OTL	GF	GA	W		NOM TA T	OTL	GF	GA
1979-80	4	1	L 3	0	0	15	19	2	0.250	1	1	0	011	ur 8	10	0	L 2	Ö	016	7	9
1980-81	4	2	2	0	0	14	13	4	0.500	2	0	0	0	13	4	0	2	0	0	1	9
1981-82	3	0	1	2	0	9	12	2	0.333	0	1	0	0	3	6	0	0	2	0	6	6
1982-83	3	2	1	0	0	14	9	4	0.555	2	0	0	0	12	5	0	1	0	0	2	4
1983-84	3	2		0	0	11	5	4	0.667		0	0	0			1	1	0	0	5	4
1984-85	3	1	1 2	0	0	8				1	2	0	0	<u>6</u> 3	8	<u>1</u> 1	0	0	0		
							10	2	0.333	0		-								5	2
1985-86	3	3	0	0	0	14	9	6	1.000	1	0	0	0	3	2	2	0	0	0	11_	7
1986-87	3	3	0	0	0	14	10	6	1.000	2	0	0	0	9	6	1	0	0	0	5_	4
1987-88	3	0	3	0	0	6	13	0	0.000	0	1	0	0		4	0	2	0	0	5_	9
1988-89	3	1	2	0	0	10	11	2	0.333	1	1	0	0	5	4	0	1	0	0	5_	7
1989-90	3	_1_	1	1	0	13	10	3	0.500	i	0	0	0	6	2	0	1	1	0		8
1990-91	3	1	2	0	0	5	8	2	0.333	0	2	0	0	1	6	1	0	0	0	4	2
1991-92	3	1	2	0	0	3	5	2	0.333			0	0	3	4	0	11	0	0	0	1_
1992-93	2	0	2	0	0	6	10	0	0.000	0	1_	0	0	3	6	0	_1_	0	0	3	4
1993-94	2	1	1	0	0	7	6	2	0.500	1	0	0	0	6	3	0	11	0	0	1	3
1994-95										NOT PL	AY										
1995-96	2	1_	1	0	0	7	9	2	0.500	0	1	0	0	1	4	1	0	0	0	6	5
1996-97	2	0	2	0	0	6	8	0	0.000	0	1	0	0	4	5	0	1	0	0	2	3
1997-98	2	0	1	1	0	6	8	1	0.250	0	1	0	0	3	5	0	0	1	0	3	3
1998-99	3	1	2	0	0	6	8	2	0.333	0	2	0	0	2	7	1	0	0	0	4	1
1999-00	2	2	0	0	0	7	5	4	1.000	1	0	0	0	2	1	1	0	0	0	5	4
2000-01	3	1	2	0	0	7	10	2	0.333	1	1	0	0	5	5	0	1	0	0	2	5
2001-02	2	2	0	0	0	10	7	4	1.000	2	0	0	0	10	7	0	0	0	0	0	0
2002-03	2	1	1	0	0	7	7	2	0.500	1	0	0	0	5	4	0	1	0	0	2	3
2003-04	2	1	1	0	0	7	6	2	0.500	0	1	0	0	3	4	1	0	0	0	4	2
2004-05									DID	NOT PL	AY										
2005-06	1	1	0	0	0	5	3	2	1.000	1	0	0	0	5	3	0	0	0	0	0	0
2006-07	1	0	0	Ö	1	2	3	1	0.500	0	0	0	0	Ö	0	0	0	Ö	1	2	3
2007-08										NOT PL	AY										
2008-09	2	1	0	0	1	10	6	3	0.750	1	0	0	0	7	2	0	0	0	1	3	4
2009-10	2	1	0	0	ī	7	7	3	0.750	1	Ö	Ö	Ö	3	2	0	Ö	0	1	4	5
2010-11	2	2	0	Ö	0	8	4	4	1.000	1	0	0	0	4	1	1	0	0	0	4	3
2011-12	2	1	1	0	0	6	6	2	0.500	0	1	0	0	3	5	1	0	0	0	3	1
2012-13				U	U	- 0				NOT PL	ΔV Τ	- 0	- 0				- 0	- 0	U		
2013-14	2	1	1	0	0	5	7	2	0.500	0	1	0	0	1	4	1	0	0	0	4	3
2013-14	2	2	0	0	0	7	3	4	1.000	1	0	0	0	3	0	1	0	0	0	4	3
2015-16	2	1	1	0	0	5	8	2	0.500	1	0	0	0	4	3	0	1	0	0	1	5
2015-10	2	1	1	0	0	2	4	2	0.500	0	1	0	0	4 1	3	1	0	0	0	1	0
2016-17	2	2	0	0	0	10	3	4	1.000	1	0	0	0	4	1	1	0	0	0	6	2
			0	0	-						0						0		1	3	
2018-19	2	1			1	9	6	3	0.750	1		0	0	6	2	0		0			4
2019-20	2	2	0		0	8	5	4	1	1	0		0	4	3	<u>i</u>	0		0	4	2
2020-21	9	4	4		1	22	26	9	0.5	T	3		0	9	13	3	1		1	13	13
2021-22	2	1	1		0	9	7	2	0.5	0	1		0	2	5	1	0		0	7	2
2022-23	2	1	1	_	0		9	2	0.5		0	_	0	5_	3	0	1	_	0	2	6_
2023-24	2	2	0	0	0	5	3	4	1.000	1	0	0	0	3	2	1	0	0	0	2	1
1979-2024	104	52	43	4	5	338	326	113	0.543	30	24	0	0	181	166	22	19	4	5	157	160

EDMONTON OILERS VS MONTREAL CANADIENS

2023-24 RESULTS & STATISTICS

AT EDMONTON 19 Mar '24 *	MTL 2 @	SCOR DEDM				WINN Leo	ING G n Drai		AT MO 13 Jan	NTREAL '24 *	EDM 2 @	SCORE MTL 1					ING G Bouch	
OILERS	GP	G	A	P	+/-	PIM	PP	SH	CANA	DIENS	GP	G	Α	P	+/-	PIM	PP	SH
Leon Draisaitl	2	2	1	3	1	2	1	0	Nick S	uzuki	2	1	1	2	1	0	0	0
Connor McDavid	2	1	2	3	0	2	0	0	Cole C	aufield	2	1	0	1	1	0	1	0
Evan Bouchard	2	1	1	2	1	0	1	0	Kaider	Guhle Guhle	2	1	0	1	0	0	0	0
Mattias Ekholm	2	0	2	2	2	0	0	0	Jake E	vans	2	0	1	1	0	2	0	0
Adam Henrique	1	1	0	1	-1	0	0	0	Jordar	Harris	2	0	1	1	0	0	0	0
Warren Foegele	2	0	1	1	1	2	0	0	Micha	el Matheson	2	0	1	1	-1	4	0	0
Evander Kane	2	0	1	1	2	0	0	0	David	Savard	2	0	1	1	-1	2	0	0
Darnell Nurse	2	0	1	1	0	2	0	0	Juraj S	lafkovsky	2	0	1	1	1	2	0	0
Cody Ceci	2	0	0	0	0	0	0	0	Joel A	rmia	2	0	0	0	0	4	0	0
Zach Hyman	2	0	0	0	1	0	0	0	Brend	an Gallagher	2	0	0	0	-1	4	0	0
Mattias Janmark-Nylen	2	0	0	0	1	2	0	0	Rafael	Harvey-Pinard	2	0	0	0	-1	0	0	0
Brett Kulak	2	0	0	0	-1	0	0	0	Johnat	han Kovacevic	2	0	0	0	0	0	0	0
Ryan Nugent-Hopkins	2	0	0	0	-1	2	0	0	Micha	el Pezzetta	2	0	0	0	0	5	0	0
Derek Ryan	2	0	0	0	-1	0	0	0	Joshua	Roy	2	0	0	0	-1	0	0	0
Connor Brown	1	0	0	0	0	0	0	0	Josh A	nderson	1	0	0	0	0	0	0	0
Sam Carrick	1	0	0	0	0	5	0	0	Sean N	/lonahan	1	0	0	0	-1	0	0	0
Vincent Desharnais	1	0	0	0	0	0	0	0	Alex N	ewhook	1	0	0	0	-1	0	0	0
Adam Erne	1	0	0	0	0	0	0	0	Mitche	ell Stephens	1	0	0	0	0	0	0	0
James Hamblin	1	0	0	0	0	0	0	0	Jayder	1 Struble	1	0	0	0	-1	0	0	0
Philip Kemp	1	0	0	0	0	0	0	0	Colin \	Vhite	1	0	0	0	-2	0	0	0
Ryan McLeod	1	0	0	0	0	2	0	0	Arber	Xhekaj	1	0	0	0	1	0	0	0
Corey Perry	1	0	0	0	1	0	0	0	Jesse '	Ylonen	1	0	0	0	0	0	0	0
Troy Stecher	1	0	0	0	0	0	0	0										
OILERS GOALTEND Stuart Skinner	ERS	GP 1			IN 62		W-L 1-	- 0T 0-0	GA 1	SA 24	S 2	V 3		GAA 0.98			SV % .958	
Calvin Pickard		1			63		1-	0-0	2	25	2	3		1.90			.920	
CANADIENS GOALT Samuel Montembea		GP 2			IN 25		W-L 0-	-0T 0-2	GA 5	SA 73	S 6			GAA 2.40			SV % .932	
GOALS BY PERIOD Oilers	1 1		2 1		3 1	ОТ 2	TC	OTAL 5	SHOTS Oilers	S BY PERIOD	1 16	2 21		3 29		ОТ 7	TO	TAL 73
Canadiens	1		0		2	0		3	Canad	iens	14	19		15		1		49
POWERPLAY			PP			ITT		PCT.		LTY KILLING			P	PK	T	SH		PCT.
Oilers				2		10		20.0	Oilers	•				6		7		5.7
Canadiens				1		7		14.3	Canad	iens				8		10	8	80.



NASHVILLE PREDATORS

BRIDGESTONE ARENA | 501 Broadway | Nashville, TN 37203

0: 615-770-2000 | Website: www.nhl.com/predators | Twitter: @PredsNHL

PR Twitter: @PredsPR | Arena Capacity: 17,159

2024-25 GAMES VS NASHVILLE

AT EDMONTON – Nov. 14 **AT NASHVILLE** – Oct. 17, Oct. 31

CLUB DIRECTORY

General Manager	Barry Trotz
	Jeff Kealty, Brian Poile, Scott Nichol
	Andrew Brunette
Assistant Coaches	
Video Coach	Lawrence Feloney

EDMONTON OILERS VS NASHVILLE PREDATORS

YEARLY RE	ECORI	D 199	8-99	TO 2	023-2	24															
											AT	EDMC	NTON				1	AT NAS			
SEASON	GP	W	L	Т	OTL	GF	GA	PTS	PCT.	W	L	Т	OTL	GF	GA	W	L	T	OTL	GF	GA
1998-99	4	2	1	1	0	11	10	5	0.625	2	0	0	0	7	4	0	1	1	0	4	6
1999-00	5	2	2	0	1	14	14	5	0.500	1	0	0	1	6	5	1	2	0	0	8	9
2000-01	4	3	1	0	0	14	8	6	0.750	1	1	0	0	6	5	2	0	0	0	8	3
2001-02	4	1	2	1	0	10	12	3	0.375	0	2	0	0	4	7	1	0	1	0	6	5
2002-03	4	3	0	0	1	13	10	7	0.875	1	0	0	1	5	5	2	0	0	0	8	5
2003-04	4	1	2	1	0	11	12	3	0.375	1	1	0	0	8	8	0	1	1	0	3	4
2004-05									DI	D NOT PLA	¥Υ										
2005-06	4	3	1	0	0	14	8	6	0.750	2	0	0	0	7	4	1	1	0	0	7	4
2006-07	4	0	4	0	0	8	16	0	0.000	0	2	0	0	3	9	0	2	0	0	5	7
2007-08	4	0	4	0	0	8	19	0	0.000	0	2	0	0	2	9	0	2	0	0	6	10
2008-09	4	1	2	0	1	12	13	3	0.375	1	1	0	0	6	4	0	1	0	1	6	9
2009-10	4	1	3	0	0	15	16	2	0.250	0	2	0	0	6	11	1	1	0	0	9	5
2010-11	4	2	1	0	1	9	7	5	0.625	1	0	0	1	4	4	1	1	0	0	5	3
2011-12	4	3	1	0	0	16	8	6	0.750	1	1	0	0	4	3	2	0	0	0	12	5
2012 -13	3	1	2	0	0	5	11	2	0.333	1	0	0	0	3	2	0	2	0	0	2	9
2013-14	3	3	0	0	0	13	2	6	1.000	2	0	0	0	10	2	1	0	0	0	3	0
2014-15	3	0	2	0	1	3	8	1	0.167	0	1	0	0	1	4	0	1	0	1	2	4
2015-16	3	0	3	0	0	3	9	0	0.000	0	2	0	0	3	7	0	1	0	0	0	2
2016-17	3	0	2	0	1	6	10	1	0.167	0	0	0	1	2	3	0	2	0	0	4	7
2017-18	3	0	3	0	0	3	10	0	0.000	0	2	0	0	2	8	0	1	0	0	1	2
2018-19	3	1	1	0	1	7	9	3	0.500	0	1	0	0	0	3	1	0	0	1	7	6
2019-20	3	3	0		0	15	7	6	1	2	0	-	0	7	4	1	0		0	8	3
2020-21									DI	D NOT PLA	١Y										
2021-22	3	3	0		0	11	4	6	1	2	0		0	7	4	1	0		0	4	0
2022-23	3	2	0		1	16	11	5	0.833	1	0		0	7	4	1	0		1	9	7
2023-24	3	2	1	0	0	12	7	4	0.667	1	1	0	0	6	6	1	0	0	0	6	1
1998-2024	86	37	38	3	8	248	238	85	0.494	20	19	0	4	115	123	17	19	3	4	133	115

EDMONTON OILERS VS NASHVILLE PREDATORS

2023-24 RESULTS & STATISTICS

GOALS BY PERIOD Oilers Predators	1 6 1	4	1	2	<u>2</u>	OT 0	TC	12 7	Oilers Predators	PERIOD	1 31 32	34 43		2: 32		OT 0		OTAL 86 107
									- CUOTO DV									
Juuse Saros		1		1	19		0-	1-0	4	11		7		12.72			.636	
Kevin Lankinen		3		15				1-0	7	74	6			2.64			.905	
PREDATORS GOAL	TENDERS	GP		M	IN		W-L		GA	SA	S			GAA			SV%	
Jack Campbell		2		12	20		1-	1-0	6	78	7	2		3.00			.923	
Stuart Skinner		1			50			0-0	1	29	2			1.00			.966	
OILERS GOALTENI	DERS	GP		M			W-L	-OT	GA	SA	S			GAA			SV%	
									Luke Scher	ın	1	0	0	0	0	0	0	C
Corey Perry	1	0	0	0	0	0	0	0	Michael Mo	Carron	1	0	0	0	0	0	0	(
Raphael Lavoie	1	0	0	0	-1	0	0	0	Denis Guria		1	0	0	0	-1	0	0	(
Sam Gagner	1	0	0	0	0	0	0	0	Liam Foudy		1	0	0	0	0	0	0	C
Adam Erne	1	0	0	0	0	5	0	0	Philip Toma		2	0	0	0	-1	0	0	(
Philip Broberg	1	0	0	0	2	0	0	0	Juuso Parss		2	0	0	0	0	2	0	C
Mattias Janmark-Nylen	2	0	0	0	0	0	0	0	Ryan McDo		2	0	0	0	-2	0	0	(
Vincent Desharnais	2	0	0	0	-1	2	0	0	Cody Glass		2	0	0	0	-1	0	0	(
Connor Brown	2	0	0	0	0	0	0	0	Tyson Barri		2	0	0	0	0	0	0	(
Derek Ryan	3	0	0	0	0	0	0	0	lakov Trenii		3	0	0	0	-3	0	0	(
Brett Kulak	3	0	0	0	0	0	0	0	Kiefer Sher	wood	3	0	0	0	0	0	0	(
Dylan Holloway	3	0	0	0	0	0	0	0	Jeremy Lau	ızon	3	0	0	0	2	6	0	(
Cody Ceci	3	0	0	0	-3	2	0	0	Dante Fabb	ro	3	0	0	0	0	0	0	(
Ryan McLeod	3	0	1	1	-1	2	0	0	Marc Del G	aizo	1	0	1	1	1	0	0	(
Evander Kane	3	0	1	1	-1	4	0	0	Cole Smith		3	0	1	1	-1	5	0	(
Darnell Nurse	3	1	0	1	-2	4	1	0	Gustav Nyq	uist	3	0	1	1	2	0	0	(
Mattias Ekholm	3	0	2	2	3	0	0	0	Roman Josi		3	0	1	1	-2	2	0	(
Warren Foegele	3	1	1	2	0	0	0	0	Colton Siss		3	1	0	1	-3	0	0	(
Evan Bouchard	3	0	4	4	3	0	0	0	Luke Evang		3	0	2	2	0	0	0	
Ryan Nugent-Hopkins	3	2	3	5	1	0	1	0	Alexandre (_	3	0	2	2	0	2	0	
Zach Hyman	3	3	3	6	2	2	1	0	Filip Forsbe		3	1	2	3	3	6	0	(
Connor McDavid	3	2	5	7	1	2	0	0	Thomas No		3	2	1	3	-1	2	1	
OILERS Leon Draisaitl	GP 3	G 3	A 4	P 7	+/ - 2	PIIVI 2	3	о	Ryan O'Rei		GP 3	G 3	A 2	P 5	+/ -	PIWI 0	1	21
OII EDC	OD			_	,	PIM	PP	SH	PREDATOR	nc	GP	0	Δ.		,	PIM	PP	Sł
04 Nov '23	NSH 5						an O'R										,	
27 Jan '24	NSH 1 @	EDM 4	ļ			Leo	n Drai	saitl	17 Oct '23		EDM 6 @	NSH 1				Za	ch Hy	/man



NEW JERSEY DEVILS

PRUDENTIAL CENTER | 25 Lafayette St. | Newark, NJ 07102

0: 973-757-6100 | **F**: 973-757-6399 | **Website**: www.nhl.com/devils

PR Website: www.njdevilspr.com | Twitter: @NJDevils PR Twitter: @NJDevilsPR | Arena Capacity: 16,514

2024-25 GAMES VS NEW JERSEY

AT EDMONTON — Nov. 4 AT NEW JERSEY - Mar. 13

CLUB DIRECTORY

General Manager	Tom Fitzgerald
	Dan MacKinnon, Kate Madigan
	Sheldon Keefe
Assistant Coaches	Jeremy Colliton, Ryan McGill, Chris Taylor, Sergei Brylin, Dave Rogalski
	Jerry Dineen

EDMONTON OILERS VS NEW JERSEY DEVILS

YEARLY R	ECOR	D 197	9-80	TO 2	023-2	24					АТ.	FDMC	NITON					T NIFW	IEDC	ΓV	
CEACON	CD	\A/		-	ОТІ	CE	C A	DTC	DCT	W			NOTIO	CE	CA	W		T N <u>ę</u> w			C A
SEASON	GP	W	L	Ţ	OTL	GF	GA	PTS	PCT.	W	L	Ţ	OTL	GF	GA	W	L	Ţ	OTL	GF	GA
1979-80	4	2	2	0	0	15	13	4	0.500	2	0	0	0	10	5	0	2	0	0	5	8
1980-81	4	<u> </u>	3	1	0	10	14	1	0.125	0	1		0	6	7	0	2	0	0	4	7
1981-82	8	5_	2	1	0	41	32	11	0.688	3	Ţ	0	0	23	16	2	Ţ	1	0	18	16
1982-83	3	3	0	0	0	19	8	6_	1.000	1	0	0	0	10	4_	2	0	0	0	9	4
1983-84	3	2	0	1	0	21	11_	5_	0.833		0	1	0	16	7	1	0	0	0	5_	4
1984-85	3	2	1	0	0	9	9	4	0.667	1	0	0	0	4	2		Ţ	0	0	5_	
1985-86	3	3	0	0	0	16	12	6	1.000	2	0	0	0	10	8	<u>l</u>	0	0	0	6	4
1986-87	3_	2	1	0	0	16	14	4	0.667	11	0	0	0	7_	4	1	1_	0	0	9_	10
1987-88	3_	1	2	0	0	20	19	2	0.333	1	_1_	0	0	15	13	0	1	0	0	5_	6
1988-89	3	1	2	0	0	5	7	2	0.333	0	1	0	0	2	4	1	1	0	0	3	3
1989-90	3	0	1_	2	0	9	12	2	0.333	0	1	1	0	7	10	0	0	1_	0	2	2
1990-91	3	2	1	0	0	11	9	4	0.667	0	1	0	0	2	5	2	0	0	0	9	4
1991-92	3	1	1	1	0	8	8	3	0.500	0	1	1	0	3	5	1	0	0	0	5	3
1992-93	2	1	1	0	0	7	9	2	0.500	1	0	0	0	6	4	0	1	0	0	1	5
1993-94	2	0	1	1	0	5	8	1	0.250	0	0	1	0	3	3	0	1	0	0	2	5
1994-95									DI	D NOT PLAY	Y										
1995-96	2	2	0	0	0	5	2	4	1.000	1	0	0	0	2	1	1	0	0	0	3	1
1996-97	2	0	2	0	0	3	9	0	0.000	0	1	0	0	2	3	0	1	0	0	1	6
1997-98	2	0	1	1	Ō	3	5	1	0.250	0	Ō	1	0	1	1	0	1	0	0	2	4
1998-99	2	Ĭ	1	Ō	Ö	5	6	2	0.500	Ö	Ĭ	Ō	Ö	1	4	1	Ō	Ö	Ö	4	2
1999-00	1	Ī	Ō	Õ	Ö	3	Ť	2	1.000	Ō	Ō	Õ	Ö	Ō	Ó	1	Ö	Ö	Õ	3	1
2000-01	Ī	Ō	Ŏ	Õ	1	5	6	1	0.500	Ō	Õ	Õ	1	5	6	Ō	Ö	Ö	Õ	0	0
2001-02	2	Ö	1	1	0	4	5	- Î	0.250	Ŏ	1	Ö	Ō	1	2	Ŏ	ő	1	Ö	3	3
2002-03	1	1	Ō	Ō	Ŏ	6	3	2	1.000	Ŏ	Ō	ő	Ŏ	Ō	0	1	Ŏ	Ō	Ŏ	6	3
2003-04	1	Ō	ő	ő	1	2	3	1	0.500	0	ő	ő	ő	ŏ	0	Ō	Ö	Ö	1	2	3
2004-05				- 0						D NOT PLAY		- 0									
2005-06	1	0	0	0	1	1	2	1	0.500	0	0	0	0	0	0	0	0	0	1	1	2
2006-07		- 0	- 0	- 0						D NOT PLAY		- 0	- 0	- 0	- 0	U	- 0	- 0			
2007-08	1	0	1	0	0	1	3	0	0.000	0	1	0	0	1	3	0	0	0	0	0	0
2007-08	1	1	0	0	0	2	<u>J</u>	2	1.000	0	Ō	0	0	0	0	1	0	0	0	2	1
2009-10	1	1	0	0	0	2	0	2	1.000	1	0	0	0	2	0	0	0	0	0	0	0
2010-11	1	0	0	0	1	3	4	1	0.500	0	0	0	0	0	0	0	0	0	1	3	4
2010-11	1	0	0	0	1		2	1		0	0	0	1	1	2	0	0	0	0	0	0
2011-12		U	U	U		1		1	0.500	D NOT PLAY		U	1			U	U	U	U	U	U
	2	1	^	Λ	1	c	C	2		D NOI PLAT		Λ	0			^	^	^	1	1	
2013-14	2	1	0	0	1	6	6	3	0.750		0	0	0	5	4	0	0	0	1	1	2
2014-15	2	1	<u> </u>	0	0	2	3	2	0.500	0	1	0	0	0	2	Ţ	0	0	0	2	1
2015-16	2	1	1	0	0	6	3	2	0.500	<u>l</u>	0	0	0	5	1	0	1	0	0	1	2
2016-17	2	2	0	0	0	5	3	4	1.000	<u>l</u>	0	0	0	3	2	<u>l</u>	0	0	0	2	1
2017-18	2	2	0	0	0	9	5	4	1.000	Ţ	0	0	0	6	3	Ţ	0	0	0	3	2
2018-19	2	0	2	0	0	<u>5</u>	11_	0	0.000	0	1	0	0	3	6	0	1	0	0	2	5
2019-20	2	2	0		0	7	3	4	<u> </u>	1	0	-	0	4	0	1	0		0	3	3
2020-21										D NOT PLAY											
2021-22	2	1	0		1	11	9	3	0.75	1	0		0	6	3	0	0		1	5	6
2022-23	2	0	2		0	5	9	0	0	0	1		0	3	4	0	1		0	2	5
2023-24	2	2	0	0	0	10	4	4	1.000	1	0	0	0	4	1	1	0	0	0	6	3
1979-2024	90	44	30	9	7	323	292	104	0.578	22	14	6	2	178	145	22	16	3	5	145	147
NJD 1982-2024		37	23	7	7	257	233	88	0.595	17	12	5	2	139	117	20	11	2	5	118	116
					-																
col 1979-198	2 10	7	7	2	0	66	59	16	0.500	5	2	1	0	39	28	2	5	1	0	27	31

^{*} Franchise in Denver, Colorado from 1979-80 to 1981-82. Moved to New Jersey for 1982-83 season



EDMONTON OILERS VS NEW JERSEY DEVILS

2023-24 RESULTS & STATISTICS

OILERS Connor McDavid Ryan Nugent-Hopkins Sam Gagner Ryan McLeod Leon Draisaitl Evander Kane Mattias Ekholm Evan Bouchard Derek Ryan Adam Erne Brett Kulak Cody Ceci Vincent Desharnais Warren Foegele James Hamblin Zach Hyman Adatias Janmark-Nylen Darnell Nurse Connor Brown OILERS GOALTENDERS Calvin Pickard	G 2 1 0 2 1 1 0 1 1 1 0 0 0 0 0 0 0 0 0 0	A 2 2 3 0 1 1 1 2 0 0 0 0 1 0 0 0 0	P 4 3 3 2 2 2 2 1 1 1 1 1	4 2 3 3 0 -1 2 1 0	PIM 0 0 0 0 0 0 0 0 2 0 0	PP 0 0 0 0 0 0 0 0 0 0 0 0 0 0 0 0 0 0	SH 0 0 0 0	DEVILS Dawson Me Michael Me Jesper Bra Timo Meier Jonas Sieg	cLeod tt	GP 2 2 2 2 2	G 1 0 1 1	A 1 2 0	P 2 2 1 1 1	+/- 0 1 -3	PIM 0 0	PP 0 0	SH 0
Ryan Nugent-Hopkins 2 Sam Gagner 2 Ryan McLeod 2 Leon Draisaitl 2 Evander Kane 2 Mattias Ekholm 2 Evan Bouchard 2 Derek Ryan 2 Adam Erne 1 Brett Kulak 2 Cody Ceci 2 Vincent Desharnais 2 Warren Foegele 2 James Hamblin 2 Zach Hyman 2 Mattias Janmark-Nylen 2 Darnell Nurse 2 Connor Brown 1	1 0 2 1 1 0 1 1 1 0 0 0 0 0	2 3 0 1 1 2 0 0 0 0 1	3 2 2 2 2 1 1	2 3 3 0 -1 2 1 0	0 0 0 0 0 2	0 0 0 0	0 0 0 0	Michael Mo Jesper Bra Timo Meier Jonas Sieg	cLeod tt	2 2 2	0 1 1	2 0 0	2 1	1 -3	0	0	
Sam Gagner 2 Ryan McLeod 2 Leon Draisaitl 2 Evander Kane 2 Mattias Ekholm 2 Evan Bouchard 2 Derek Ryan 2 Adam Erne 1 Brett Kulak 2 Cody Ceci 2 Vincent Desharnais 2 Warren Foegele 2 James Hamblin 2 Zach Hyman 2 Mattias Janmark-Nylen 2 Darnell Nurse 2 Connor Brown 1	0 2 1 1 0 1 1 1 0 0 0 0 0 0	3 0 1 1 2 0 0 0 0	3 2 2 2 2 1 1	3 0 -1 2 1 0	0 0 0 0 0 2	0 0 0 0	0 0 0	Jesper Bra Timo Meier Jonas Sieg	tt ·	2	1	0	1	-3	0		^
Sam Gagner 2 Ryan McLeod 2 Leon Draisaitl 2 Evander Kane 2 Mattias Ekholm 2 Evan Bouchard 2 Derek Ryan 2 Adam Erne 1 Brett Kulak 2 Cody Ceci 2 Vincent Desharnais 2 Warren Foegele 2 James Hamblin 2 Zach Hyman 2 Mattias Janmark-Nylen 2 Darnell Nurse 2 Connor Brown 1	2 1 1 0 1 1 1 1 0 0 0 0 0	0 1 1 2 0 0 0 0	2 2 2 2 1 1	3 0 -1 2 1 0	0 0 0 2 0	0 0	0	Timo Meier Jonas Sieg	•	2	1	0				^	0
Ryan McLeod 2 Leon Draisaitl 2 Evander Kane 2 Mattias Ekholm 2 Evan Bouchard 2 Derek Ryan 2 Adam Erne 1 Brett Kulak 2 Cody Ceci 2 Vincent Desharnais 2 Warren Foegele 2 James Hamblin 2 Zach Hyman 2 Mattias Janmark-Nylen 2 Darnell Nurse 2 Connor Brown 1	1 0 1 1 1 1 0 0 0	1 1 2 0 0 0 0 1	2 2 2 1 1	0 -1 2 1 0	0 0 2 0	0	0	Timo Meier Jonas Sieg	•				1	0	^	0	0
Leon Draisaitl 2 Evander Kane 2 Mattias Ekholm 2 Evan Bouchard 2 Derek Ryan 2 Adam Erne 1 Brett Kulak 2 Cody Ceci 2 Vincent Desharnais 2 Warren Foegele 2 James Hamblin 2 Zach Hyman 2 Mattias Janmark-Nylen 2 Darnell Nurse 2 Connor Brown 1	1 0 1 1 1 1 0 0 0	1 2 0 0 0 1	2 1 1 1	-1 2 1 0	0 2 0	0			enthaler	2	1				0	0	0
Mattias Ekholm 2 Evan Bouchard 2 Derek Ryan 2 Adam Erne 1 Brett Kulak 2 Cody Ceci 2 Vincent Desharnais 2 Warren Foegele 2 James Hamblin 2 Zach Hyman 2 Mattias Janmark-Nylen 2 Darnell Nurse 2 Connor Brown 1	0 1 1 1 0 0 0 0	2 0 0 0 1	2 1 1 1	2 1 0	2		0			_	1	0	1	0	2	0	0
Evan Bouchard 2 Derek Ryan 2 Adam Erne 1 Brett Kulak 2 Cody Ceci 2 Vincent Desharnais 2 Warren Foegele 2 James Hamblin 2 Zach Hyman 2 Mattias Janmark-Nylen 2 Darnell Nurse 2 Connor Brown 1	1 1 0 0 0 0	0 0 0 0 1	1 1 1	1 0	0	0	U	Nico Hisch		2	0	1	1	-4	2	0	0
Evan Bouchard 2 Derek Ryan 2 Adam Erne 1 Brett Kulak 2 Cody Ceci 2 Vincent Desharnais 2 Warren Foegele 2 James Hamblin 2 Zach Hyman 2 Mattias Janmark-Nylen 2 Darnell Nurse 2 Connor Brown 1	1 1 0 0 0 0	0 0 1 0	1 1 1	1 0	0		0	Simon Nem	пес	2	0	1	1	0	2	0	0
Derek Ryan 2 Adam Erne 1 Brett Kulak 2 Cody Ceci 2 Vincent Desharnais 2 Warren Foegele 2 James Hamblin 2 Zach Hyman 2 Mattias Janmark-Nylen 2 Darnell Nurse 2 Connor Brown 1 OILERS GOALTENDERS	1 0 0 0 0	0 1 0	1			1	0	Ondrej Pala	at	2	0	1	1	-2	0	0	0
Adam Erne 1 Brett Kulak 2 Cody Ceci 2 Vincent Desharnais 2 Warren Foegele 2 James Hamblin 2 Zach Hyman 2 Mattias Janmark-Nylen 2 Darnell Nurse 2 Connor Brown 1	1 0 0 0 0	1	1		0	0	0	Kevin Bahl		2	0	0	0	-2	2	0	0
Brett Kulak 2 Cody Ceci 2 Vincent Desharnais 2 Warren Foegele 2 James Hamblin 2 Zach Hyman 2 Mattias Janmark-Nylen 2 Darnell Nurse 2 Connor Brown 1 OILERS GOALTENDERS	0 0 0 0	1		0	0	0	0	Nathan Bas	stian	2	0	0	0	-1	0	0	0
Cody Ceci 2 Vincent Desharnais 2 Warren Foegele 2 James Hamblin 2 Zach Hyman 2 Mattias Janmark-Nylen 2 Darnell Nurse 2 Connor Brown 1 OILERS GOALTENDERS	0 0 0 0			3	0	0	0	Alexander		2	0	0	0	-1	0	0	0
Vincent Desharnais 2 Warren Foegele 2 James Hamblin 2 Zach Hyman 2 Mattias Janmark-Nylen 2 Darnell Nurse 2 Connor Brown 1 OILERS GOALTENDERS	0 0 0		0	1	0	0	0	Luke Hugh		2	0	0	0	-3	0	0	0
Warren Foegele 2 James Hamblin 2 Zach Hyman 2 Mattias Janmark-Nylen 2 Darnell Nurse 2 Connor Brown 1 OILERS GOALTENDERS	0	•	0	2	0	0	0	Jack Hughe		2	0	0	0	-2	0	0	0
James Hamblin 2 Zach Hyman 2 Mattias Janmark-Nylen 2 Darnell Nurse 2 Connor Brown 1 OILERS GOALTENDERS	0	0	0	0	0	0	0	Curtis Laza		2	0	0	0	-1	2	0	0
Zach Hyman 2 Mattias Janmark-Nylen 2 Darnell Nurse 2 Connor Brown 1 OILERS GOALTENDERS	-	0	0	1	0	0	0	John Marin		2	0	0	0	-3	0	0	0
Mattias Janmark-Nylen 2 Darnell Nurse 2 Connor Brown 1 OILERS GOALTENDERS		0	0	3	2	0	0	Tyler Toffol		2	0	0	0	-2	0	0	0
Darnell Nurse 2 Connor Brown 1 OILERS GOALTENDERS	0	0	0	1	0	0	0	Erik Haula		1	0	0	0	-1	0	0	0
Connor Brown 1 OILERS GOALTENDERS	0	0	0	1	2	0	0	Colin Miller	,	1	0	0	0	0	0	0	0
OILERS GOALTENDERS	0	0	0	-1	2	0	0	Brendan Sı		1	0	0	0	-2	0	0	0
	Ü	Ū	Ū	•	-	Ū	Ü	Chris Tiern		1	0	0	0	0	0	0	0
	GP 2		MIN 119			W-L 2-	- OT 0-0	GA 4	SA 52	S 4			GAA 2.02			SV % .923	
DEVILS GOALTENDERS	GP		MIN	ı		W-L	-OT	GA	SA	S	V		GAA			SV%	
Vitek Vanecek	1		55				1-0	4	32	2			4.40			.875	
Akira Schmid	2		64				1-0	5	35	3			4.65			.857	
GOALS BY PERIOD 1	2		3		ОТ	тс	TAL	SHOTS BY	PERIOD	1	2		3		ОТ	TO	TAL
Oilers 3	1		6		0	10	10	Oilers	LINIOD	17	29		22		0	10	68
Devils 1	2		1		0		4	Devils		19	11		22		0		52
POWERPLAY		PPG		AT	т		PCT.	PENALTY F	(ILLING			P	K	T	SH		PCT.
Oilers		1			5		20.0	Oilers	LIIIU				4	- 1	4		0.00
Devils		0			4		0.0	Devils					4		5		30.0



NEW YORK ISLANDERS

UBS ARENA | 2400 Hempstead Turnpike | Elmont, NY 11003

0: 917-618-6100 | Website: www.nhl.com/islanders Twitter: @NYIslanders | PR Twitter: @NYIslandersPR

Arena Capacity: 17,255

2024-25 GAMES VS NY ISLANDERS

AT EDMONTON – Nov. 12 AT NY ISLANDERS – Mar. 14

CLUB DIRECTORY

General Manager	Lou Lamoriello
Asst. General Manager	Chris Lamoriello, Steve Pellegrini
Head Coach	· · · · · · · · · · · · · · · · · · ·
Assistant Coaches	John MacLean, Tommy Albelin, Benoit Desrosiers, Piero Greco
Video Coach	, AA 11 D. AA 1

EDMONTON OILERS VS NEW YORK ISLANDERS

YEARLY RE	COR	D 197	9-80	TO 2	2023-2	24					ΑТ	EDMC	ONTON				ΛТ	NY ISL	VNDI	-DC	
SEASON	GP	W	L	Т	0TL	GF	GA	PTS	PCT.	W	L	T	OTL	GF	GA	W	L		ANDI OTL	GF	GA
1979-80	4	2	ī	i	0	19	17	5	0.625	2	Ō	Ö	012	12	8	0	1	i	0	7	9
1980-81	4	0	2	2	0	15	21	2	0.023	0	2	0	0	2	8	0	0	2	0	13	13
1981-82	3	1	1	1	0	12	12	3	0.500	1	0	0	0	4	3	0	1	1	0	8	9
1982-83	3	0	3	0	0	8	14	0	0.000	Ō	2	Ö	0	6	10	0	1	Ō	Ö	2	4
1983-84	3	0	3	0	0	10	17	0	0.000	0	1	0	0	2	4	0	2	0	0	8	13
1984-85	3	2	0	1	0	16	12	5	0.833	1	Ō	1	0	9	7	1	0	0	0	7	5
1985-86	3	1	0	2	0	14	12	4	0.667	1	Ö	Ō	ő	6	4	Ō	0	2	0	8	8
1986-87	3	2	0	1	0	13	6	5	0.833	1	0	1	0	10	4	1	0	0	0	3	2
1987-88	3	1	2	Ō	0	11	9	2	0.333	1	0	Ō	0	5	i	0	2	0	0	6	8
1988-89	3	2	1	0	0	11	8	4	0.667	2	0	0	0	8	3	0	1	0	0	3	5
1989-90	3	1	0	2	0	15	10	4	0.667	0	0	1	0	5	5	1	0	1	0	10	5
1990-91	3	3	0	0	0	11	3	6	1.000	2	0	Ō	0	5	2	1	0	0	Õ	6	1
1991-92	3	3	0	0	0	13	7	6	1.000	2	0	0	0	9	5	1	0	0	Õ	4	2
1992-93	3	0	2	1	0	8	16	1	0.167	0	0	1	0	5	5	0	2	Ö	0	3	11
1993-94	2	1	0	1	0	9	5	3	0.750	1	Ö	Ō	Ö	5	1	0	0	1	0	4	4
1994-95										D NOT PLA											
1995-96	2	1	1	0	0	4	3	2	0.500	1	. 0	0	0	4	1	0	1	0	0	0	2
1996-97	2	ī	1	0	0	2	8	2	0.500	1	Ö	Ŏ	Ŏ	1	Ō	Ŏ	ī	Ö	Ö	1	8
1997-98	2	Ō	1	1	0	5	7	1	0.250	Ō	1	Ŏ	Ö	1	3	Ö	Ō	1	Ö	4	4
1998-99	1	1	0	0	0	4	2	2	1.000	0	0	0	0	0	0	1	0	0	0	4	2
1999-00	2	ī	Õ	1	0	8	6	3	0.750	0	Ö	1	0	4	4	1	0	Ö	Ŏ	4	2
2000-01	1	0	1	0	0	2	4	0	0.000	0	1	0	0	2	4	0	0	0	0	0	0
2001-02	1	0	1	0	0	1	4	0	0.000	0	0	0	0	0	0	0	1	0	0	1	4
2002-03	2	Ŏ	2	0	0	4	9	Ŏ	0.000	Ö	1	Ŏ	0	2	5	Ö	ī	Ö	Ŏ	2	4
2003-04	1	0	1	0	0	2	3	Ö	0.000	0	0	0	0	0	0	0	1	0	0	2	3
2004-05									DII	D NOT PLA	Υ										
2005-06	1	0	0	0	1	2	3	1	0.500	0	0	0	0	0	0	0	0	0	1	2	3
2006-07									DII	D NOT PLA	Y										
2007-08	1	1	0	0	0	4	0	2	1.000	1	0	0	0	4	0	0	0	0	0	0	0
2008-09	1	1	0	0	0	3	2	2	1.000	1	0	0	0	3	2	0	0	0	0	0	0
2009-10	1	0	1	0	0	1	3	0	0.000	0	0	0	0	0	0	0	1	0	0	1	3
2010-11	1	1	0	0	0	2	1	2	1.000	1	0	0	0	2	1	0	0	0	0	0	0
2011-12	1	Ō	1	0	0	1	4	0	0.000	0	Ō	0	0	0	Ō	0	1	0	Ō	1	4
2012-13									DII	D NOT PLA	Υ										
2013-14	2	1	1	0	0	5	5	2	0.500	1	0	0	0	3	2	0	1	0	0	2	3
2014-15	2	1	1	0	0	7	5	2	0.500	1	0	0	0	5	2	0	1	0	0	2	3
2015-16	2	1	1	0	0	4	9	2	0.500	1	0	0	0	3	1	0	1	0	0	1	8
2016-17	2	1	1	0	0	5	7	2	0.500	0	1	0	0	1	4	1	0	0	0	4	3
2017-18	2	2	0	0	0	4	2	4	1.000	1	0	0	0	2	1	1	0	0	0	2	1
2018-19	2	1	1	0	0	6	8	2	0.500	1	0	0	0	4	3	0	1	0	0	2	5
2019-20	1	1	0		0	5	2	2	1	0	0	-	0	0	0	1	0		0	5	2
2020-21									DII	NOT PLA	Y										
2021-22	2	1	0		1	5	4	3	0.75	1	0		0	3	1	0	0		1	2	3
2022-23	2	1	1		0	4	5	2	0.5	1	0		0	4	2	0	1		0	0	3
2023-24	2	1	1	0	0	5	4	2	0.500	1	0	0	0	4	1	0	1	0	0	1	3
1979-2024	85	37	32	14	2	278	278	90	0.529	27	9	5	0	144	107	10	23	9	2	134	171

EDMONTON OILERS VS NEW YORK ISLANDERS

2023-24 RESULTS & STATISTICS

AT EDMONTON 13 Nov '23	NYI 1 (SCOR DEDM				WINN Za	ING G ich Hy		AT NY ISLA 19 Dec '23		EDM 1	SCORI @ NYI 3				WINN	ING G Bo Ho	
OILERS	GP	G	A	Р	+/-	PIM	PP	SH	ISLANDER	S	GP	G	A	Р	+/-	PIM	PP	SH
Leon Draisaitl	2	2	3	5	2	4	0	0	Mathew Ba	ırzal	2	1	1	2	0	0	0	0
Connor McDavid	2	1	1	2	-2	0	1	0	Bo Horvat		2	1	1	2	-1	0	1	0
Zach Hyman	2	1	0	1	0	4	1	0	Simon Holr	nstrom	2	1	0	1	1	2	0	1
Evander Kane	2	1	0	1	2	0	0	1	Anders Lee	,	2	1	0	1	-1	2	1	0
Mattias Ekholm	2	0	1	1	0	0	0	0	Noah Dobs	on	2	0	1	1	-1	0	0	0
Warren Foegele	2	0	1	1	1	0	0	0	Brock Nels	on	2	0	1	1	-2	2	0	0
Darnell Nurse	2	0	1	1	2	0	0	0	Jean-Gabri		2	0	1	1	1	0	0	0
Evan Bouchard	2	0	0	0	-1	0	0	0	Kyle Palmie		2	0	1	1	-2	0	0	0
Cody Ceci	2	0	0	0	1	0	0	0	Ryan Puloc		1	0	1	1	1	2	0	0
Vincent Desharnais	2	0	0	0	1	0	0	0	Sebastian		2	0	0	0	-1	0	0	0
Sam Gagner	2	0	0	0	-1	2	0	0	Casey Cizik		2	0	0	0	0	0	0	0
James Hamblin	2	0	0	0	0	0	0	0	Cal Clutter		2	0	0	0	0	0	0	0
Brett Kulak	2	0	0	0	0	0	0	0	Pierre Eng		2	0	0	0	-2	0	0	0
Ryan McLeod	2	0	0	0	0	2	0	0	Julien Gaut		2	0	0	0	0	2	0	0
Ryan Nugent-Hopkins	2	0	0	0	-1	2	0	0	Alexander		2	0	0	0	2	0	0	0
Derek Ryan	2	0	0	0	0	0	0	0	Samuel Bo		1	0	0	0	-1	0	0	0
Connor Brown	1	0	0	0	0	0	0	0	Robert Bor		1	0	0	0	0	2	0	0
Dylan Holloway	1	0	0	0	0	0	0	0	Hudson Fa		1	0	0	0	0	0	0	0
Mattias Janmark-Nylen	1	0	0	0	0	0	0	0	Scott Mayf		1	0	0	0	-1	0	0	0
Raphael Lavoie	1	0	0	0	0	0	0	0	Adam Pele		1	0	0	0	0	0	0	0
Napilaei Lavole	1	U	U	U	U	U	U	U	Mike Reilly		1	0	0	0	0	0	0	0
									Oliver Wah		1	0	0	0	0	0	0	0
OILERS GOALTEND	ERS	GP			IN		W-L		GA	SA		SV		GAA			SV%	
Stuart Skinner		2		1	18		1-	1-0	4	54	5	50		2.04			.926	
ISLANDERS GOALT	ENDERS	GP			IN		W-L		GA	SA		SV		GAA			SV%	
Ilya Sorokin		2		12	20		1-	1-0	4	62	5	58		2.00			.935	
GOALS BY PERIOD	1		2		3	ОТ	T	TAL	SHOTS BY	PFRIOD	1		2	•	3	ОТ	тс	OTAL
Oilers	2		0		3	0		5	Oilers		14	15		34		0		63
Islanders	1		3)	0		4	Islanders		20	18		16		0		54
POWERPLAY			PP	G	Δ	TT.		PCT.	PENALTY I	(ILLING			F	PK	т	SH		PCT.
Oilers				2	,	7		28.6	Oilers					5		7		71.4
				2		7		28.6	011013					5		,		71.4



NEW YORK RANGERS

MADISON SQUARE GARDEN | 2 Pennsylvania Plaza, 14th Floor | New York, NY 10121

0: 212-465-6486 | **Website**: www.nhl.com/rangers Twitter: @NYRangers | PR Twitter: @NYRStatsInfo

Arena Capacity: 18,006

2024-25 GAMES VS NY RANGERS

AT EDMONTON — Nov. 23 AT NY RANGERS - Mar. 16

CLUB DIRECTORY

General Manager	iry
Asst. General Manager Ryan Mar	tin
Head Coach	te
Assistant Coaches	lm
Video Coach	

EDMONTON OILERS VS NEW YORK RANGERS

YEARLY RE	CORI	197	9-80	TO 2	023-2	24															
							0.4	DTC	DOT	14/		L EDWO		0.5	0.4	147		NYR			0.4
SEASON	GP	W	L	-	OTL	GF	GA	PTS	PCT.	W	L	T	OTL	GF	GA	W	L	-	OTL	GF	GA
1979-80	4	1	3	0	0	9	22	2	0.250	1	1	0	0	6_	8	0	2	0 1	0	<u>3</u>	14
1980-81 1981-82	3	1 3	2	0	0	14 18	19 10	3	0.375	0	0	0	0	5	12 4	1	0	0	0	10	7
					_			6	1.000	1	_			8	•	2	•	_			6
1982-83	3	3	0	0	0	15	4	6	1.000	2	0	0	0	8	2	1	0	0	0	7	2
1983-84	3	2	1	0 1	0	16	11	4	0.667	0	1	0	0	2	3	2	0 1	0	0	14	8
1984-85 1985-86	3	1 1	1	0		15 9	12 11	3	0.500		0	1 0	0	8 4	4 5	0 1		0	0	7 5	8
1986-87	3	3	0	0	0	20	14	2 6	0.333	0	1	0	0				1	0	0		6 6
		2	1	0	0	15	14	4	0.667	2	0	0	0	12 7	2	1 1	0 1	0	0		12
1987-88	3			0	0					1	1	0			9			_		8	
1988-89	3	2	1			15	10	4	0.667	1	<u>_</u>	0	0	12	4	1	0 1	0	0	3	1
1989-90 1990-91	3	0 1	2 1	11	0	8 9	12 9	1 3	0.167 0.500	0 1	1	0	0	3 7	7	0 0		11	0	5	8
	3			0	0					0	<u>1</u> 1	0	0	1		<u>U</u> 1	0	0		2 4	2
1991-92	2	1	1			5	6	2	0.500						3		0		0		3
1992-93 1993-94	2	1	1	0_ 1	0	<u>4</u> 4	4	2	0.500	0	1_ 1	0	0	0 3	<u>1</u> 5	1 0	0	0	0	4	3_ 1
		U	1	1	U	4	6	1	0.250			U	U	3	<u> </u>	U	U	1	U	1	1
1994-95 1995-96	2	1	1	0	0	7	9	2	0.500	NOT PLA 0	۱۲ 1	0	0	3	8	1	0	0	0	4	1
1995-96	2	11	0	1	0	7	6	3	0.500	1	0	0	0	3	2	0	0	1	0	4	4
					0							1	0			0					
1997-98 1998-99	2	0	0	0	0	<u>5</u> 3	5_	2	0.500	0	0 1		0	3_ 1	3	0	0 1	1	0	2	2
1998-99	2	0	0	1	1	2	<u>5</u> 3	2	0.500	0	0	0 1	0	1	<u>2</u> 1	0	0	0	1	2 1	3_
	1	0	1	0	0	3	34	0	0.000	0	0	0	0	0	0	0	1	0	0	3	4
2000-01 2001-02	1	1	0	0	0	<u>3</u>	1	2	1.000	1	0	0	0	4	1	0	0	0	0	0	0
2001-02	1	0	1	0	0	2	5	0	0.000	0	0	0	0	0	0	0	1	0	0	2	5
2002-03	1	1	0	0	0	5	4	2	1.000	0	0	0	0	0	0	1	0	0	0	5	4
2003-04	1		U	U	U		- 4			NOT PLA		U	U	U	U	1	U	U	U		- 4
2004-03	1	0	0	0	1	4	5	1	0.500	0	0	0	0	0	0	0	0	0	1	4	5
2005-00		U	U	U		- 4				NOT PLA		U	U	U	U	U	U	U		- 4	
2000-07	1	1	0	0	0	3	2	2	1.000	1 1	0	0	0	3	2	0	0	0	0	0	0
2007-08	1	1	0	0	0	3	2	2	1.000	0	0	0	0	0	0	1	0	0	0	3	2
2009-10	1	0	1	0	0	2	4	0	0.000	0	1	0	0	2	4	0	0	0	0	0	0
2010-11	1	0	1	0	0	2	8	0	0.000	0	0	0	0	0	0	0	1	0	0	2	8
2011-12	1	1	0	0	0	2	0	2	1.000	1	0	0	0	2	0	0	0	0	0	0	0
2011-12	1		U	U	U		<u> </u>			NOT PLA		U	- 0		U	U	- 0	U	U		
2012-13	2	1	1	0	0	2	6	2	0.500	0	1	0	0	0	5	1	0	0	0	2	1
2014-15	2	1	1	0	0	3	3	2	0.500	0	1	0	0	0	2	1	0	0	0	3	1
2015-16	2	1	1	0	0	9	9	2	0.500	1	0	0	0	7	5	0	1	0	0	2	4
2015-10	2	0	2	0	0	4	8	0	0.000	0	1	0	0	1	3	0	1	0	0	3	5
2010-17	2	0	2	0	0	4	7	0	0.000	0	1	0	0	2	3	0	1	0	0	2	4
2017-18	2	2	0	0	0	5	3	4	1.000	1	0	0	0	3	2	1	0	0	0	2	1
2010-19	2	2	0		0	11	6	4	1.000	1	0		0	7	5	i	0		0	4	1
2019-20			U		U	11	U	-		NOT PLA			U	,	J	1	U		U	-	
2020-21	2	1	1		0	7	9	2	0.5	1	0		0	6	5	0	1		0	1	4
2022-23	2	1	0		1	8	7	3	0.75	0	0		1	4	4	1	0		0	4	3
2023-24	2	1	1	0	0	4	6	2	0.500	0	1	0	0	0	3	1	0	0	0	4	3
1979-2024	84	39	33	9	3	285	291	90	0.536	18	19	3	1	137	137	21	14	6	2	148	154

EDMONTON OILERS VS NEW YORK RANGERS

2023-24 RESULTS & STATISTICS

AT EDMONTON 26 Oct '23	NYR 3 (SCORI @ EDM (WINN	ING G Adam		AT NY RAN 22 Dec '23	GERS	EDM 4 @	SCORE NYR 3				WINN Rya	ING G an McI	
OILERS	GP	G	A	P	+/-	PIM	PP	SH	RANGERS		GP	G	A	P	+/-	PIM	PP	SH
Warren Foegele	2	1	1	2	1	4	0	0	Adam Fox		2	1	1	2	-1	0	1	0
Ryan McLeod	2	1	1	2	0	0	0	0	Alexis Lafre	niere	2	1	1	2	-1	0	0	0
Zach Hyman	2	1	0	1	-1	0	0	0	Braden Sch		2	1	1	2	0	0	0	0
Evander Kane	2	1	0	1	1	2	0	0	Mika Zibane		2	1	1	2	-2	0	1	0
Cody Ceci	2	0	1	1	0	0	0	0	Chris Kreide		2	0	2	2	0	0	0	0
Mattias Ekholm	2	0	1	1	2	2	0	0	Artemi Pana	arin	2	0	2	2	-1	0	0	0
Derek Ryan	2	0	1	1	1	0	0	0	William Cuy	·lle	2	1	0	1	2	0	0	0
Connor McDavid	1	0	1	1	0	0	0	0	Blake Whee		2	1	0	1	1	4	0	0
Evan Bouchard	2	0	0	0	2	2	0	0	Vincent Tro		2	0	1	1	1	0	0	0
Connor Brown	2	0	0	0	-1	0	0	0	Jimmy Vese		2	0	1	1	1	0	0	0
Vincent Desharnais	2	0	0	0	0	0	0	0	Nick Boning	•	2	0	0	0	0	2	0	0
Leon Draisaitl	2	0	0	0	1	0	0	0	Barclay God		2	0	0	0	-1	0	0	0
Adam Erne	2	0	0	0	0	0	0	0	Erik Gustafs		2	0	0	0	1	0	0	0
Mattias Janmark-Nylen	2	0	0	0	0	0	0	0	Ryan Lindgi		2	0	0	0	-1	2	0	0
Brett Kulak	2	0	0	0	-2	0	0	0	K'Andre Mil		2	0	0	0	0	0	0	0
Ryan Nugent-Hopkins	2	0	0	0	-1	2	0	0	Jacob Trout		2	0	0	0	1	0	0	0
Darnell Nurse	2	0	0	0	-2	0	0	0	Jonny Brod		1	0	0	0	1	0	0	0
Philip Broberg	1	0	0	0	0	0	0	0	Filip Chytil	ZIIIOIII	1	0	0	0	1	0	0	0
James Hamblin	1	0	0	0	0	0	0	0	Kaapo Kakk	(n	1	0	0	0	0	0	0	0
Dylan Holloway	1	0	0	0	-1	0	0	0	Tyler Pitlick		1	0	0	0	-1	0	0	0
OILERS GOALTENE Stuart Skinner	DERS	GP 2			IN 20		W-L 1-	- OT 1-0	GA 6	SA 66	S 6			GAA 3.01			SV % .909	
RANGERS GOALTE Jonathan Quick	INDERS	GP 2			IN 15		W-L 1-	- OT 1-0	GA 4	SA 57	S 5	V 3		GAA 2.09			SV % .930	
GOALS BY PERIOD Oilers	1 0		<u>2</u>		3 1	OT 0	TC	OTAL 4	SHOTS BY	PERIOD	1 12	24	2	3 21		ОТ	TC	OTAL 57
Rangers	1		3		<u>+</u> 2	0		6	Oilers Rangers		18	32		16		0		57 66
POWERPLAY			PP	G	P	TT		PCT.	PENALTY K	ILLING			F	PK	Т	SH		PCT.
Oilers				0		4		0.0	Oilers					4		6		66.7
Rangers				2		6	3	33.3	Rangers					4		4		0.00



OTTAWA SENATORS

CANADIAN TIRE CENTRE | 1000 Palladium Drive | Ottawa, ON K2V 1A5 **0**: 613-599-0100 | **F**: 613-599-5562 | **Website**: www.nhl.com/senators

Twitter: @Senators | PR Twitter: @Media_Sens

Arena Capacity: 18,516

2024-25 GAMES VS OTTAWA

AT EDMONTON – Dec. 22 **AT OTTAWA** – Nov. 19

CLUB DIRECTORY

General Manager	Steve Staios
Asst. General Manager	Ryan Bowness
Head Coach	
	. Daniel Alfredsson, Nolan Baumgartner, Ben Sexton, Mike Yeo, Justin Peters
Video Coach	Michael King

EDMONTON OILERS VS OTTAWA SENATORS

LDMON		/ILLI	.0 10	, 01	17 1107		171101	10													
YEARLY RE	ECORI	D 199	2-93	TO 2	023-2	24					AT	EDMC	NTON					AT OT	TAWA		
SEASON	GP	W	L	Т	0TL	GF	GA	PTS	PCT.	W	L	T	OTL	GF	GA	W	L		OTL	GF	GA
1992-93	2	1	1	0	0	7	5	2	0.500	1	0	0	0	5	2	0	1	0	0	2	3
1993-94	2	0	2	0	0	8	11	0	0.000	0	1	0	0	5	7	0	1	0	0	3	4
1994-95									DII	NOT PLA	٩Y										
1995-96	2	2	0	0	0	6	3	4	1.000	1	0	0	0	3	1	1	0	0	0	3	2
1996-97	2	2	0	0	0	9	2	4	1.000	1	0	0	0	5	2	1	0	0	0	4	0
1997-98	2	2	0	0	0	6	2	4	1.000	1	0	0	0	5	2	1	0	0	0	1	0
1998-99	2	0	0	2	0	3	3	2	0.500	0	0	1	0	2	2	0	0	1	0	1	1
1999-00	2	1	0	1	0	7	5	3	0.750	1	0	1	0	7	5	0	0	0	0	0	0
2000-01	2	2	0	0	0	9	4	4	1.000	1	0	0	0	4	1	1	0	0	0	5	3
2001-02	1	1	0	0	0	4	1	2	1.000	0	0	0	0	0	0	1	0	0	0	4	1
2002-03	2	0	2	0	0	0	4	0	0.000	0	1	0	0	0	2	0	1	0	0	0	2
2003-04	2	1	0	1	0	6	4	3	0.750	1	0	0	0	3	1	0	0	1	0	3	3
2004-05									DII	NOT PLA	Δ Υ										
2005-06	1	0	1	0	0	3	5	0	0.000	0	1	0	0	3	5	0	0	0	0	0	0
2006-07	1	0	0	0	1	3	4	1	0.500	0	0	0	0	0	0	0	0	0	1	3	4
2007-08									DII	NOT PLA	Υ Υ										
2008-09	2	0	2	0	0	4	7	0	0.000	0	1	0	0	2	3	0	1	0	0	2	4
2009-10	2	0	1	0	1	4	8	1	0.250	0	1	0	0	1	4	0	0	0	1	3	4
2010-11	2	1	1	0	0	7	6	2	0.500	0	1	0	0	3	5	1	0	0	0	4	1
2011-12	2	1	1	0	0	6	8	2	0.500	0	1	0	0	2	5	1	0	0	0	4	3
2012-13									DII	NOT PLA	ΔY										
2013-14	2	2	0	0	0	6	3	4	1.000	1	0	0	0	3	2	1	0	0	0	3	1
2014-15	2	0	1	0	1	5	11	1	0.250	0	0	0	1	3	4	0	1	0	0	2	7
2015-16	2	1	1	0	0	8	6	2	0.500	0	1	0	0	1	4	1	0	0	0	7	2
2016-17	2	0	2	0	0	3	7	0	0.000	0	1	0	0	0	2	0	1	0	0	3	5
2017-18	2	1	1	0	0	7	8	2	0.500	0	1	0	0	1	6	1	0	0	0	6	2
2018-19	2	1	0	0	1	7	6	3	0.750	0	0	0	1	3	4	1	0	0	0	4	2
2019-20	1	0	1		0	2	5	0	0	0	1		0	2	5	0	0		0	0	0
2020-21	9	9	0		0	41	18	18	1	5	0		0	28	12	4	0		0	13	6
2021-22	2	0	1		1	6	9	1	0.25	0	1		0	4	6	0	0		1	2	3
2022-23	2	2	0		0	12	6	4	1	1	0		0	6	3	1	0		0	6	3
2023-24	2	1	1	0	0	6	6	2	0.500	1	0	0	0	3	1	0	1	0	0	3	5
1992-2024	59	31	19	4	5	195	165	71	0.602	15	12	2	2	104	96	16	7	2	3	91	69

EDMONTON OILERS VS OTTAWA SENATORS

2023-24 RESULTS & STATISTICS

AT EDMONTON 06 Jan '24	OTT 1 (SCORI @ EDM 3				WINN Za	ING G ch Hy		AT OTT/ 24 Mar		EDM 3 (SCORE @ OTT 5	_				ING G Chycl	
OILERS	GP	G	Α	P	+/-	PIM	PP	SH	SENATO	ORS	GP	G	A	P	+/-	PIM	PP	SH
Evan Bouchard	2	0	6	6	0	2	0	0	Drake B	Batherson	2	1	2	3	0	0	1	0
Zach Hyman	2	4	0	4	0	0	3	0	Tim Stu	etzle	2	1	2	3	2	0	0	0
Connor McDavid	2	0	3	3	0	0	0	0	Brady T	kachuk	2	0	3	3	0	0	0	0
Leon Draisaitl	2	1	0	1	-1	0	1	0	Jakob C	hychrun	2	2	0	2	0	2	2	0
Adam Henrique	1	1	0	1	1	0	0	0	Parker I	Kelly	2	2	0	2	1	0	0	0
Mattias Ekholm	2	0	1	1	0	2	0	0	Erik Bra	innstrom	2	0	2	2	0	2	0	0
Ryan Nugent-Hopkins	2	0	1	1	-1	0	0	0	Claude	Giroux	2	0	1	1	1	0	0	0
Connor Brown	2	0	0	0	0	0	0	0	Mathieu	ı Joseph	1	0	1	1	1	0	0	0
Cody Ceci	2	0	0	0	-1	0	0	0	Jacob B	ernard-Docker	2	0	0	0	0	0	0	0
Vincent Desharnais	2	0	0	0	0	4	0	0	Thomas	Chabot	2	0	0	0	-1	2	0	0
Warren Foegele	2	0	0	0	0	0	0	0	Ridly Gr		2	0	0	0	0	2	0	0
Mattias Janmark-Nylen	2	0	0	0	0	0	0	0	Mark Ka	_	2	0	0	0	0	0	0	0
Brett Kulak	2	0	0	0	-1	0	0	0	Dominil	k Kubalik	2	0	0	0	-1	0	0	0
Ryan McLeod	2	0	0	0	0	0	0	0		nderson	2	0	0	0	1	0	0	0
Darnell Nurse	2	0	0	0	0	0	0	0	Artem Z	'ub	2	0	0	0	1	4	0	0
Derek Ryan	2	0	0	0	-1	2	0	0	Angus (Crookshank	1	0	0	0	0	0	0	0
Sam Carrick	1	0	0	0	0	0	0	0		lamonic	1	0	0	0	1	0	0	0
Adam Erne	1	0	0	0	-1	0	0	0		atchouk	1	0	0	0	0	0	0	0
James Hamblin	1	0	0	0	0	0	0	0	Zack Ma		1	0	0	0	0	0	0	0
Evander Kane	1	0	0	0	-1	4	0	0	Joshua		1	0	0	0	0	0	0	0
Corey Perry	1	0	0	0	0	0	0	0	Shane F		1	0	0	0	-1	0	0	0
, ,										r Tarasenko	1	0	0	0	0	0	0	0
OILERS GOALTENDI	ERS	GP			IN		W-L		GA	SA	S			GAA			SV%	
Stuart Skinner		1			60			0-0	1	30		9		1.00			.967	
Calvin Pickard		1		!	59		0-	1-0	4	15	1	1		4.08			.733	
SENATORS GOALTE	NDERS	GP			IN		W-L		GA	SA	S			GAA			SV%	
Joonas Korpisalo		1			60			0-0	3	36		3		3.00			.917	
Anton Forsberg		1		ļ	58		0-	1-0	3	46	4	3		3.10			.935	
GOALS BY PERIOD	1	-	2	-	3	ОТ	TC	TAL	SHOTS	BY PERIOD	1	2)	3		ОТ	ΤΩ	TAL
Oilers	1		3		2	0		6	Oilers		28	36		18		0		82
Senators	1		2		3	0		6	Senator	'S	13	18		15		0		46
POWERPLAY			DD.	<u> </u>		тт		DCT	DEMAIS	LA KII I IMO				אר	-	СП		DOT
			PP		A	TT		PCT.		TY KILLING			- 1	PK	- 1	SH		PCT.
Oilers				4 3		6 7		66.7	Oilers	•				4		7		7.1
Senators				J		/	2	12.9	Senator	2				2		O	3	3.3



PHILADELPHIA FLYERS

WELLS FARGO CENTER | 3601 S. Broad St. | Philadelphia, PA 19148

0: 215-465-4500 | Website: www.nhl.com/flyers **Twitter:** @NHLFlyers | Arena Capacity: 19,173

2024-25 GAMES VS PHILADELPHIA

AT EDMONTON - Oct. 15AT PHILADELPHIA – Feb. 22

CLUB DIRECTORY

General Manager	
Asst. General Manager	Barry Hanrahan, Brent Flahr, Alyn McCauley
	John Tortorella
Assistant Coaches	Brad Shaw, Rocky Thompson, Darryl Williams, Angelo Ricci, Kim Dillabaugh
	Adam Patterson

EDMONTON OILERS VS PHILADELPHIA FLYERS

LDINIONI							11/4 1	LILIX	3												
YEARLY RE	CORI	D 197	9-80	10 2	2023-2	24					AT	EDMO	NTON				АТ	PHILA	ADFI P	НΙΑ	
SEASON	GP	W	L	Т	OTL	GF	GA	PTS	PCT.	W	Ĺ	T	0TL	GF	GA	W	Ĺ	T	OTL	GF	GA
1979-80	4	0	3	1	0	11	17	1	0.125	0	1	1	0	5	7	0	2	0	0	6	10
1980-81	4	2	2	0	0	13	15	4	0.500	1	1	0	0	7	4	1	1	0	0	6	11
1981-82	3	2	1	0	0	16	17	4	0.667	2	0	0	0	14	9	0	1	0	0	2	8
1982-83	3	1	2	0	0	9	14	2	0.333	0	1	0	0	2	4	1	1	0	0	7	10
1983-84	3	0	2	1	0	9	12	1	0.167	0	1	1	0	6	8	0	1	0	0	3	4
1984-85	3	0	3	0	0	11	17	0	0.000	0	1	0	0	2	5	0	2	0	0	9	12
1985-86	3	2	1	0	0	9	9	4	0.667	2	0	0	0	6	4	0	1	0	0	3	5
1986-87	3	1	2	0	0	9	11	2	0.333	1	0	0	0	6	4	0	2	0	0	3	7
1987-88	3	2	1	0	0	14	7	4	0.667	2	0	0	0	13	4	0	1	0	0	1_	3
1988-89	3	1	0	2	0	8	6	4	0.667	0	0	1	0	1	1	1	0	1	0	7	5
1989-90	3	2	1	0	0	8	9	4	0.667	2	0	0	0	7_	4	0	1	0	0	1_	5
1990-91	3	3	0	0	0	16	10	6	1.000	1_	0	0	0	5	4	2	0	0	0	11	6
1991-92	3	1	2	0	0	10	13	2	0.333	1	0	0	0	4	2	0	2	0	0	6	11
1992-93	2	0	1	1_	0	2	6	1	0.250	0	0	11	0	2	2	0	1	0	0	0	4
1993-94	2	2	0	0	0	5	2	4	1.000	1	0	0	0	3	1	1	0	0	0	2	1
1994-95										NOT PLA											
1995-96	2	1_	_1_	0	0	4	9	2	0.500	1	0	0	0	3	2	0	1	0	0	1_	
1996-97	2	0	2	0	0	8	11	0	0.000	0	1	0	0	4	6	0	1	0	0	4	5_
1997-98	2	0	2	0	0	3_	9	0	0.000	0	1	0	0	1_	3	0	1	0	0	2	6_
1998-99	2	0	0	2	0	5_	5	2	0.500	0	0	1_	0	3	3	0	0	1_	0	2	2
1999-00	1	1	0	0	0	3_	2	2	1.000	0	0	0	0	0	0	1_	0	0	0	3_	2
2000-01	2	0	2	0	0	2	6	0	0.000	0	1	0	0	2	4	0	1	0	0	0	2
2001-02	_1_	1	0	0	0	3	2	2	1.000	0	0	0	0	0	0	1	0	0	0	3	2
2002-03	1	0	0	1	0	2	2	1	0.500	0	0	1	0	2	2	0	0	0	0	0	0
2003-04	1	1	0	0	0	3	0	2	1.000	0	0	0	0	0	0	1_	0	0	0	3	0
2004-05	-	- 1	_	_				_		NOT PLA		_		_					_		
2005-06	1	11	0	0	0	3	2	2	1.000	0	0	0	0	0	0	1	0	0	0	3	2
2006-07										NOT PLA											
2007-08	1	1	0	0	0	5_	3	2	1.000	1	0	0	0	5_	3	0	0	0	0	0_	0
2008-09	1	1	0	0	0	5_	4	2	1.000	0	0	0	0	0	0	1	0	0	0	5	4
2009-10	1	1	0	0	0	1_	0	2	1.000	1	0	0	0	1	0	0	0	0	0	0	0
2010-11	1	0	1	0	0	1	4	0	0.000	0	0	0	0	0	0	0	1	0	0	1	4
2011-12	1	1_	0	0	0	2	0	2	1.000	1 NOT DI	. 0	0	0	2	0	0	0	0	0	0	0
2012-13 2013-14	2	0	1	Λ	1	5	0	1	ווט 0.250	NOT PLA		Λ	1	2	4	0	1	0	0	<u> </u>	4
2013-14	2		1	0	1 0		<u>8</u> 8	2	0.250	0	0	0	1	3	4 4		1	-	0	2	
2014-15	2	1 2	1 0	0	0	6 8	2	4	1.000	<u>1</u> 1	0	0	0	54	2	0 1	1 0	0	0	1 4	<u>4</u>
2015-16	2	1	1	0	0	o 11	9	2	0.500	1	0	0	0	6	3	0	1	0	0	<u>4</u> 5	6
	2	0	2	0	0	3	6	0		0		0	0	2	3		1		0		
2017-18 2018-19	2	1	0	0	1	8	6	3	0.000 0.750	1	0	0	0	4	1	0	0	0	1	14	2 5
2016-19	1	1	0		0	6	3	2	0.750	<u>1</u>	0		0	6	3	0	0		0	0	0
2019-20	1	1	U		U	0	3			NOT PLA		-	U	0	ა	U	U		U		U
2020-21	2	1	1		0	6	5	2	الل 0.5	0 0 0 0 0 0 0	1		0	3	5	1	0		0	3	0
2021-22	2	1	0		1	5	3	3	0.75	1	0		0	4	2	0	0		1	ა 1	1
2022-23	2	1	1	0	0	6		2	0.500	1	0	0	0	5	2	0	1	0	0	<u>1</u> 1	4
							279	85	0.506		10		-			-				116	
1979-2024	84	37	36	8	3	264	2/9	δO	0.506	24	ΤÜ	6	1	148	115	13	26	2	2	110	164

EDMONTON OILERS VS PHILADELPHIA FLYERS

2023-24 RESULTS & STATISTICS

AT EDMONTON 02 Jan '24	PHI 2				Ryan						EDM 1	SCORE @ PHI 4			С	WINN amero	ING G n Atkir	
OILERS	GP	G	Α	P	+/-	PIM	PP	SH	FLYERS		GP	G	A	P	+/-	PIM	PP	SH
Connor McDavid	2 1 5 2 2 1 1 2 2 1 1 2 0 2 2 0 1 2 0 0 2 2 0 0 0 2 2 0 0 0 2 2 0 0 0 2 2 0 0 0 2 2 0 0 0 2 2 0 0 0 2 2 0 0 0 2 2 0 0 0 2 2 0 0 0 2 2 0 0 0 0 2 2 0 0 0 0 2 0	5	6	2	2	0	0	Joel Farab	ee	2	1	2	3	2	0	0	0	
Zach Hyman	2	2	2	4	0	0	2	urier	2	0	3	3	4	0	0	0		
Ryan Nugent-Hopkins	2	2	1	3	-2	2	1	P SH Joel Farabee O O Sean Couturier Cameron Atkinsor O O Wen Tippett O O Marc Staal O O Sean Walker O O O O Sean Walker O O O O O O O O O O O O O O O O O O O	Atkinson	2	2	0	2	2	4	0	0	
Leon Draisaitl	2	1	1	2	-1	0	0	PP SH Joel Farabee O O O Sean Couturier Cameron Atkinson O O Travis Konecny O O O Wen Tippett O O Marc Staal O O Sean Walker O O Bobby Brink Travis Sanheim Tyson Foerster O O Garnet Hathaway O O Scott Laughton O O Ryan Poehling Nick Seeler Cameron York Emil Andrae Noah Cates O O Nicolas Deslaurier O O Morgan Frost Rasmus Ristolaine Yegor Zamula P-L-OT GA S T-0-0 2 3 O-1-0 4 3 SHOTS BY PERIOR Oilers	ecny	2	1	1	2	0	2	0	0	
Cody Ceci	2	0	2	2	1	2	0	PP SH Joel Farabee 0 0 0 Sean Couturier 1 0 Cameron Atkinson Travis Konecny 0 0 Marc Staal 0 0 Sean Walker 0 0 Sean Walker 0 0 Sean Walker 0 0 Travis Sanheim Nico O Travis Sanheim Tyson Foerster Garnet Hathaway Scott Laughton Ryan Poehling Nick Seeler Cameron York Emil Andrae Noah Cates Nicolas Deslauriers Morgan Frost Rasmus Ristolainen Yegor Zamula V-L-OT GA SA 1-0-0 2 37 0-1-0 4 32 TOTAL 6 SHOTS BY PERIOD Oilers	ett	2	0	2	2	0	0	0	0	
Vincent Desharnais	2	0	1	1	-1	0	0	0	Marc Staa		2	1	0	1	1	0	0	0
Evan Bouchard	2	0	0	0	-1	0	0	0	Sean Walk	er	2	1	0	1	-1	0	0	1
Connor Brown	2	0	0	0	0	0	0	0	Bobby Brit	ık	2	0	1	1	0	0	0	0
Mattias Ekholm	2	0	0	0	-2	4	0	0	Travis San	heim	2	0	1	1	0	0	0	0
Adam Erne	2	0	0	0	0	0	0	0	Tyson Foel	ster	2	0	0	0	0	2	0	0
Warren Foegele		0	0	0	0		0	0			2	0	0	0	-1	0	0	0
Mattias Janmark-Nylen	2	0	0	0	0	2	0	0			2	0	0	0	-1	0	0	0
Evander Kane	2	0	0	0	-1		0	0			2	0	0	0	-2	0	0	0
Brett Kulak	2	0	0	0	0		0	0			2	0	0	0	1	0	0	0
Ryan McLeod	2	0	0	0	0	0	0	0	Cameron \	′ork	2	0	0	0	-1	2	0	0
Darnell Nurse	2	0	0	0	2	2	0	0	Emil Andra	ie	1	0	0	0	0	0	0	0
Derek Ryan			0	0	0						1	0	0	0	0	0	0	0
James Hamblin		0	0	0	0	0		0			1	0	0	0	-1	0	0	0
Dylan Holloway		0	0	0	-1			0	Morgan Fr	ost	1	0	0	0	-1	0	0	0
- ,											1	0	0	0	2	0	0	0
									Yegor Zam	ula	1	0	0	0	0	2	0	0
OILERS GOALTENDE	RS										S			GAA			SV%	
Stuart Skinner											3			2.03			.946	
Jack Campbell		1		6	60		0-	1-0	4	32	2	8		4.00			.875	
FLYERS GOALTENDE	RS										S			GAA			SV%	
Carter Hart		2		12	20		1-	1-0	б	59	5	3		3.00			.898	
GOALS BY PERIOD	1	2	2	3	}	ОТ	TC	TAL	SHOTS BY	PERIOD	1	2	2	3	}	ОТ	TO	TAL
Oilers	er 1 59 1-0-0 2 3 ell 1 60 0-1-0 4 3 ALTENDERS GP MIN W-L-OT GA S 2 120 1-1-0 6 5 DD 1 2 3 OT TOTAL SHOTS BY PERIOR 1 3 2 0 6 Oilers		20	23	}	16		0		59								
Flyers	1	2	1	1	•	0		6	Flyers		20	21	•	28	1	0		69
DOWEDDI AV			PPG	<u> </u>	Δ	TT.		PCT.	PFNAITY	KILLING			P	PΚ	T	SH	ı	PCT.
PUWERPLAY			u					• • • •	LEMMENT									
POWERPLAY Oilers			1			6	1	6.7	Oilers					8		8	10	0.00



PITTSBURGH PENGUINS

PPG PAINTS ARENA | 1001 Fifth Ave. | Pittsburgh, PA 15219 **0**: 412-642-1300 | **F**: 412-255-1980 | **Website**: www.nhl.com/penguins Twitter: @penguins | PR Twitter: @PenguinsPR | Arena Capacity: 18,187

2024-25 GAMES VS PITTSBURGH

AT EDMONTON – Oct. 25 AT PITTSBURGH - Jan. 9

CLUB DIRECTORY

General Manager	Kyle Dubas
Asst. General Manager	Jason Spezza
Head Coach	
Video Coach	

EDMONTON OILERS VS PITTSBURGH PENGUINS

YEARLY RI	ECORI	D 197	9-80	TO 2	2023-2	24					ΔΤ	FDMC	ONTON				Δ	T PITT	SBUR	СH	
SEASON	GP	W	L	Т	0TL	GF	GA	PTS	PCT.	W	Ĺ	T	OTL	GF	GA	W	L^	т.	OTL	GF	GA
1979-80	4	3	ī	Ö	0	22	12	6	0.750	2	ō	Ö	0	13	5	ï	$\bar{1}$	Ö	0	9	7
1980-81	4	2	1	1	0	20	18	5	0.625	1	0	1	0	11	10	1	1	0	0	9	8
1981-82	3	3	Ō	0	Ŏ	22	8	6	1.000	2	Ŏ	0	Ö	18	7	1	Ō	Ŏ	0	4	1
1982-83	3	2	1	0	0	21	14	4	0.667	1	0	0	0	7	2	1	1	0	0	14	12
1983-84	3	3	0	Ö	0	23	8	6	1.000	2	Ö	0	0	14	6	1	0	0	0	9	2
1984-85	3	1	1	1	0	12	10	3	0.500	1	0	0	0	- 6	3	0	1	1	0	6	7
1985-86	3	2	1	0	0	17	13	4	0.667	1	1	0	0	9	10	1	0	0	0	8	3
1986-87	3	2	1	0	0	10	9	4	0.667	1	0	0	0	4	2	1	1	0	0	6	7
1987-88	3	3		0		17	8	6	1.000	2					4					6	4
1988-89		2	0		0						0	0	0	11	7	1	0	0	0		-
	3		1	0	0	15	12	4	0.667	0	1	0	0	4		2	0	0	0	11	5_
1989-90	3	1	2	0	0	8	12	2	0.333	1	1	0	0	5	6	0		0	0	3	6_
1990-91	3	2	1	0	0	15	14	4	0.667	1	0	0	0		5	1	1	0	0	8	9
1991-92	3	1	2	0	0	14	14	2	0.333		0	0	0	5_	3	0	2	0	0	9	11_
1992-93	3	2	_1_	0	0	11	<u>11</u>	4	0.667	1_	1_	0	0	6	7	1	0	0	0	5	4
1993-94	2	1	1	0	0	8	7	2	0.500	1	0	0	0	5	3	0	1	0	0	3	4
1994-95									DII	D NOT PL	AY										
1995-96	2	0	2	0	0	8	10	0	0.000	0	1	0	0	4	5	0	1	0	0	4	5
1996-97	2	1	1	0	0	7	7	2	0.500	1	0	0	0	5	2	0	1	0	0	2	5
1997-98	2	1	1	0	0	6	7	2	0.500	1	0	0	0	4	3	0	1	0	0	2	4
1998-99	2	1	0	1	0	6	3	3	0.750	1	0	0	0	4	1	0	0	1	0	2	2
1999-00	2	0	1	1	0	4	5	1	0.250	0	1	0	0	2	3	0	0	1	0	2	2
2000-01	1	0	1	0	0	2	5	0	0.000	0	0	0	0	0	0	0	1	0	0	2	5
2001-02	1	0	1	0	0	0	1	0	0.000	0	1	0	0	0	1	0	0	0	0	0	0
2002-03	ī	Ö	Ō	Ö	1	3	4	1	0.500	Ö	Ō	Ŏ	Ö	Ŏ	Ō	Ö	Ö	Õ	1	3	4
2003-04	1	1	0	0	Ō	4	3	2	1.000	1	0	0	ŏ	4	3	0	0	0	Ō	0	Ö
2004-05										D NOT PL											
2005-06	1	1	0	0	0	3	1	2	1.000	0	0	0	0	0	0	1	0	0	0	3	1
2006-07			U	U	U					D NOT PL		U	U	- 0	<u> </u>		U	U	U		
2007-08	1	0	1	0	0	2	4	0	0.000	0	1	0	0	2	4	0	0	0	0	0	0
2007-08	1	0	1	0	0	4	5	0	0.000	0	0	0	0	0	0	0	1	0	0	4	5
2008-09	1	0		0		2	3	0		0	1	0	0	2	3	0	0	-	0	0	0
			1	_	0				0.000									0			
2010-11	1	0	1	0	0	1_	5_	0	0.000	0	0	0	0	0	0	0	1	0	0	1	5_
2011-12	1	11	0	0	0	2	1	2	1.000	I NOT DI	0	0	0	2	1	0	0	0	0	0	0
2012-13	_			_						D NOT PL								_			
2013-14	2	1	1	0	0	6	6	2	0.500	1	0	0	0	4	3	0	1	0	0	2	3
2014-15	2	0	2	0	0	4	8	0	0.000	0	1_	0	0	0	2	0	1	0	0	4	6
2015-16	2	1	1	0	0	4	4	2	0.500	0	1_	0	0	1_	2	1	0	0	0	3	2
2016-17	2	0	1	0	1	5	7	1	0.250	0	0	0	1	2	3	0	1	0	0	3	4
2017-18	2	0	1	0	1	3	5	1	0.250	0	1	0	0	2	3	0	0	0	1	1	2
2018-19	2	0	1	0	1	6	9	1	0.250	0	0	0	1	5	6	0	1	0	0	1	3
2019-20	2	1	1		0	4	6	2	0.5	0	1	-	0	2	5	1	0		0	2	1
2020-21										O NOT PL	AY				-		-				
2021-22	2	2	0		0	10	3	4	1	1	0		0	5	2	1	0		0	5	1
2022-23	2	2	Ö		Ö	13	5	4	1	1	Ö		Ö	6	3	1	Ö		Ō	7	2
2023-24	2	2	0	0	0	10	1	4	1.000	1	0	0	0	6	1	1	0	0	0	4	0
1979-2024	86	45	33	4	4	352	287	98	0.570	27	13	1	2	186	135	18	20	3	2	166	152

EDMONTON OILERS VS PITTSBURGH PENGUINS

2023-24 RESULTS & STATISTICS

AT EDMONTON 03 Mar '24	PIT 1	SCOR @ EDM				WINN	I ING G Gorey F		AT PITTSE 10 Mar '24		EDM 4	SCORE @ PIT (Conno		
OILERS	GP	G	A	P	+/-	PIM	PP	SH	PENGUIN	<u> </u>	GP	G	A	P	+/-	PIM	PP	SH
Connor McDavid	2	2	3	5	6	0	0	0	Evgeni Ma	kin	2	1	0	1	-1	0	0	0
Mattias Ekholm	2	1	2	3	6	2	0	0	Rickard Ra		2	0	1	1	-1	0	0	0
Leon Draisaitl	2	0	3	3	3	0	0	0	Reilly Smit	h	2	0	1	1	1	0	0	0
Zach Hyman	2	2	0	2	6	0	0	0	Noel Accia	ri	2	0	0	0	-5	0	0	0
Darnell Nurse	2	2	0	2	2	4	0	0	Emil Bems	trom	2	0	0	0	-1	0	0	0
Ryan McLeod	2	1	1	2	2	0	0	0	Jeff Carter		2	0	0	0	-3	2	0	0
Evan Bouchard	2	0	2	2	5	0	0	0	Sidney Cro	sby	2	0	0	0	-6	2	0	0
Warren Foegele	2	0	2	2	3	9	0	0	Lars Eller	•	2	0	0	0	-2	2	0	0
Brett Kulak	2	0	2	2	2	0	0	0	Ryan Grav	es	2	0	0	0	-2	0	0	0
Cody Ceci	2	1	0	1	2	0	0	0	Jonathan (2	0	0	0	-1	0	0	0
Corey Perry	2	1	0	1	4	0	0	0		ier Joseph	2	0	0	0	-5	0	0	0
Evander Kane	2	0	1	1	0	0	0	0	Erik Karlss		2	0	0	0	-1	0	0	0
Ryan Nugent-Hopkins	2	0	1	1	2	2	0	0	Kristopher	Letang	2	0	0	0	-4	2	0	0
Connor Brown	2	0	0	0	0	0	0	0	Marcus Pe		2	0	0	0	-2	0	0	0
Vincent Desharnais	2	0	0	0	1	2	0	0	Valtteri Pu	ustinen	2	0	0	0	0	0	0	0
Mattias Janmark-Nylen	2	0	0	0	-1	2	0	0	Michael B		1	0	0	0	-3	0	0	0
Sam Gagner	1	0	0	0	0	0	0	0	Jansen Ha		1	0	0	0	0	0	0	0
Adam Henrique	1	0	0	0	1	0	0	0	John Ludv	g	1	0	0	0	-2	17	0	0
Dylan Holloway	1	0	0	0	1	0	0	0	Drew O'Co	-	1	0	0	0	-3	0	0	0
Derek Ryan	1	0	0	0	0	0	0	0	Chad Ruhy	vedel	1	0	0	0	-2	0	0	0
ŕ									Bryan Rus	t	1	0	0	0	-2	2	0	0
OILERS GOALTENE	DERS	GP		M	IIN		W-L	-0T	GA	SA	S	SV.		GAA			SV%	
Calvin Pickard		2		1	19		2-	0-0	1	64	6	i3		0.51			.984	
Stuart Skinner		1			1		0-	0-0	0	0		0		0.00			.000	
PENGUINS GOALT	ENDERS	GP		M	IIN		W-L	-0T	GA	SA	S	SV V		GAA			SV%	
Tristan Jarry		1			59		0-	1-0	4	42	3	8		4.05			.905	
Alex Nedeljkovic		1			60		0-	1-0	6	37	3	1		6.00			.838	
GOALS BY PERIOD	1		2		3	ОТ	T	TAL	SHOTS BY	DEBIUD	1	2)		3	ОТ	τc	OTAL
Oilers	3		4		3	0	10	10	Oilers	LINIOD	24	23		32		0	10	79
Penguins	0		0		1	0		1	Penguins		21	18		25		0		64
POWERPLAY			PP	C.	^	ıtt		PCT.	PENALTY	KILLING				PΚ	т	SH		PCT.
Oilers					P				Oilers	MILLING			r	7	- '			00.0
				0		7		0.0								7		0.00
Penguins				0		7		0.0	Penguins					7		7		



SAN JOSE SHARKS

SAP CENTER | 525 W. Santa Clara St. | San Jose, CA 95113

0: 408-287-7070 **F**: 408-999-5797 **Website**: www.nhl.com/sharks

Twitter: @SanJoseSharks | PR Twitter: @SanJoseSharksPR

Arena Capacity: 17,435

2024-25 GAMES VS SAN JOSE

AT EDMONTON – Dec. 21, Apr. 11 AT SAN JOSE - Apr. 3, Apr. 16

CLUB DIRECTORY	AT SAN JOSE – Apr. 3, Apr. 16
General Manager	Mike Grier
	Joe Will, Tom Holy, Ryane Clowe
	Ryan Warsofsky
	Briane Wiseman, Doug Houda, Jeff Ulmer, Thomas Speer
Video Coach	Nick Gialdini

EDMON							HAKK	19													
YEARLY R	ECUK	D 198	12-93	10 2	2023-	24					AT	EDMO	NTON					AT SAI	N JOS	Ε	
SEASON	GP	W	L	Т	OTL	GF	GA	PTS	PCT.	W	L	Т	OTL	GF	GA	W	L	Т	OTL	GF	GA
1991-92	7	3	3	1	0	29	28	7	0.500	3	0	1	0	22	11	0	3	0	0	7	17
1992-93	7	5	2	0	0	26	18	10	0.714	3	0	0	0	14	3	2	2	0	0	12	15
1993-94	6	2	2	2	0	16	17	6	0.500	2	0	1	0	11	8	0	2	1	0	5	9
1994-95	5	3	2	0	0	17	16	6	0.600	2	1	0	0	12	9	1	1	0	0	5	7
1995-96	5	3	1	1	0	20	13	7	0.700	1	0	1	0	5	3	2	1	0	0	15	10
1996-97	6	4	2	0	0	21	13	8	0.667	2	1	0	0	9	6	2	1	0	0	12	7
1997-98	5	3	2	0	0	17	11	6	0.600	2	1	0	0	10	5	1	1	0	0	7	6
1998-99	4	2	1	1	0	16	14	5	0.625	1	1	0	0	8	7	1	0	1	0	8	7
1999-00	4	1	1	1	1	5	6	4	0.500	0	1	1	0	1	2	1	0	0	1	4	4
2000-01	4	0	1	3	0	8	13	3	0.375	0	0	2	0	5	5	0	1	1	0	3	8
2001-02	4	1	2	0	1	11	13	3	0.375	1	1	0	0	4	4	0	1	0	1	7	9
2002-03	4	1	1	2	0	13	13	4	0.500	1	0	1	0	5	4	0	1	1	0	8	9
2003-04	4	2	1	1	0	13	8	5	0.625	1	1	0	0	6	4	1	0	1	0	7	4
2004-05									DII	NOT PL	AY										
2005-06	4	3	1	0	0	10	10	6	0.750	2	0	0	0	5	3	1	1	0	0	5	7
2006-07	4	2	2	0	0	10	14	4	0.500	1	1	0	0	7	9	1	1	0	0	3	5
2007-08	4	3	1	0	0	8	8	6	0.750	1	1		0	3	5	2	0	0	0	5	3
2008-09	4	1	3	0	0	7	12	2	0.250	0	2	0	0	2	6	1	1	0	0	5	6
2009-10	4	1	2	0	1	12	14	3	0.375	1	0	0	1	9	6	0	2	0	0	3	8
2010-11	4	1	3	0	0	10	14	2	0.250	0	2	0	0	4	10	1	1	0	0	6	4
2011-12	4	2	2	0	0	9	9	4	0.500	1	1	0	0	4	4	1	1	0	0	5	5
2012-13	3	0	1	0	2	8	13	2	0.333	0	1	0	1	6	10	0	0	0	1	2	3
2013-14	5	1	4	0	0	11	18	2	0.200	1	2	0	0	6	8	0	2	0	0	5	10
2014-15	5	2	3	0	0	13	17	4	0.400	1	1	0	0	3	4	1	2	0	0	10	13
2015-16	4	2	1	0	1	11	11	5	0.625	1	1	0	0	4	6	1	0	0	1	7	5
2016-17	5	3	1	0	1	16	13	7	0.700	1	1	0	0	6	7	2	0	0	1	10	6
2017-18	4	1	2	0	1	14	18	3	0.375	1	0	0	1	8	7	0	2	0	0	6	11
2018-19	5	1	4	0	0	14	25	2	0.200	0	3	0	0	8	15	1	1	0	0	6	10
2019-20	3	1	2		0	11	14	2	0.333	0	1	-	0	3	6	1	1		0	8	8
2020-21									DII	NOT PL	AY										
2021-22	4	4	0		0	15	7	8	1	2	0		0	10	6	2	0		0	5	1
2022-23	4	4	0		0	23	8	8	1	2	0		0	10	6	2	0		0	13	2
2023-24	3	2	1	0	0	16	5	4	0.667	1	0	0	0	9	2	1	1	0	0	7	3
1991-2024	138	64	54	12	8	423	409	148	0.536	35	24	7	3	216	189	29	30	5	5	207	220

EDMONTON OILERS VS SAN JOSE SHARKS

2023-24 RESULTS & STATISTICS

AT EDMONTON 15 Apr '24	SJS 2 @								AT SAN JOS 28 Dec '23 09 Nov '23	SE	EDM 5 (EDM 2 (_				Rya	ING G an McL ilip Zad	eod
OILERS	GP	G	Α	Р	+/-	PIM	PP	SH	SHARKS		GP	G	Α	Р	+/-	PIM	PP	SH
Darnell Nurse	SJS 2 @ EDM 9 Warren Foegele 28 Dec '23 09 Nov '23 GP G A P +/- PIM PP SH 3 1 5 6 4 2 0 0 3 2 3 5 7 0 0 0 0 3 2 2 4 2 0 0 0 3 2 2 4 6 4 0 0 3 2 2 4 6 4 0 0 3 2 1 3 4 1 2 0 0 3 1 2 3 6 0 0 0 3 1 2 3 6 0 0 0 3 1 1 2 3 6 0 0 0 3 1 1 2 5 0 0 0 3 1 1 2 5 0 0 0 3 1 1 2 5 0 0 0 3 1 1 2 3 0 0 0 3 1 1 2 3 0 0 0 3 1 1 2 3 0 0 0 3 1 1 2 0 0 0 3 1 1 1 0 0 0 0 4 1 1 0 0 0 0 4 1 1 0 0 0 0 5 1 1 0 0 0 0 6 1 0 0 0 0 6 1 0 0 0 0 7 1 0 0 0 7	erlund	3	2	1	3	-3	0	0	0								
Evan Bouchard	SJS 2 @ EDM 9 Warren Foegele 28 Dec '23		2	1	1	2	-1	0	0	0								
Warren Foegele	SJS 2 @ EDM 9 Warren Foegele 28 Dec '23		3	0	2	2	-5	2	0	0								
Zach Hyman	SJS 2 @ EDM 9 Warren Foegele 28 Dec '23		2	1	0	1	-2	0	0	0								
Leon Draisaitl	SJS 2 @ EDM 9 Warren Foegele 28 Dec '23		1	1	0	1	-1	0	0	0								
Ryan Nugent-Hopkins	SJS 2 @ EDM 9 Warren Foegele 28 Dec '23		3	0	1	1	-3	0	0	0								
Connor McDavid	GP G A P +/- PIM PP SH 3		3	0	1	1	-3	2	0	0								
Dylan Holloway	3		2	0	1	1	0	2	0	0								
Adam Henrique											2	0	1	1	-1	2	0	0
Cody Ceci										rdeleau	1	0	1	1	-1	0	0	0
Ryan McLeod											3	0	0	0	-3	0	0	0
Corey Perry											3	0	0	0	-7	0	0	0
Mattias Ekholm	Sample S	•	3	0	0	0	-7	2	0	0								
Brett Kulak										10	3	0	0	0	-2	0	0	0
Connor Brown	GP G A P +/- PIM PP SH	clair	2	0	0	0	-1	0	0	0								
Vincent Desharnais		-				-					2	0	0	0	-1	0	0	0
James Hamblin		-	-				-			uii	2	0	0	0	1	0	0	0
Mattias Janmark-Nylen										h	2	0	0	0	-3	0	0	0
Evander Kane											2	0	0	0	-3	0	0	0
Derek Ryan											2	0	0	0	-1	0	0	0
Sam Carrick											2	0	0	0	-3	0	0	0
Adam Erne											1	0	0	0	0	0	0	0
Sam Gagner		-								•	1	0	0	0	-1	0	0	0
Raphael Lavoie										Jarabanov	1	0	0	0	-2	0	0	0
Ruphuoi Luvoio	-	Ū	Ū	Ū	Ū	Ŭ	Ū	Ū			1	0	0	0	0	0	0	0
	Avid 3			1	0	0	0	0	0	0	0							
											1	0	0	0	-2	0	0	0
OILERS GOALTEND Stuart Skinner	ERS									SA 64	S '			GAA 1.68			SV % .922	
SHARKS GOALTENI	DERS	GP		MI	IN		W-L	-OT	GA	SA	S	V		GAA			SV%	
Mackenzie Blackwo										41	3			2.00			.951	
Kaapo Kahkonen										18	1			1.50			.944	
Georgii Romanov									1	16	1.			2.29			.938	
Magnus Chrona										12		8	1	12.00			.667	
Devin Cooley										22	1	4		14.19			.636	
GOALS BY PERIOD	1		2	3	 }	ОТ	TC	TAL	SHOTS BY I	PERIOD	1	2		3	<u> </u>	ОТ	то	TAL
Oilers										-	36	36		37		0		109
Sharks			2								19	25		20		0		64
POWERPI AY			PP	3	Δ	TT		PCT	PENALTY K	ILLING			P	K	T	Н		7CT
POWERPLAY Oilers					A					ILLING			P	K 6	T	SH 6		PCT. 10.0



SEATTLE KRAKEN

CLIMATE PLEDGE ARENA | 334 1st Ave N | Seattle, WA 98109

Website: www.nhl.com/kraken | Twitter: @SeattleKraken

0: (206) 279-7770 | Arena Capacity: 17,100

2024-25 GAMES VS SEATTLE

AT EDMONTON – Jan. 27, Mar. 22 AT SEATTLE - Jan. 4, Mar. 27

CLUB DIRECTORY	AT SEATTLE – Jan. 4, Mar. 27	
General Manager		Ron Francis
Asst. General Manager		Ricky Olczyk, Alexandra Mandrycky, Jason Botterill
Head Coach		Dan Bylsma
Assistant Coaches		Dave Lowry, Jessica Campbell, Bob Woods, Steve Briere
Video Coach		Tim Ohashi

EDMONTON OILERS VS SEATTLE KRAKEN

YEARLY RE	CORI	D 202	1-22	TO 2	2023-2	24					ΑТ	EDM(ONTON					AT CI	-		
SEASON	GP	w		_	OTL	GF	GA	PTS	PCT.	w	AI	EDINIC	ONTON OTL	GF	CA	W		AI 21	EATTLE OTL	GF	GA
SEASON	ur	VV	L		UIL	uг	GA	F13	PUI.	VV	L	- 1	UIL	uг	GA	VV	L	- 1	UIL	uг	GA
2021-22	3	2	1		0	13	9	4	0.667	1	0		0	5	2	1	1		0	8	7
2022-23	4	3	1		0	20	13	6	0.75	1	1		0	7	7	2	0		0	13	6
2023-24	4	4	0	0	0	14	7	8	1.000	2	0	0	0	8	5	2	0	0	0	6	2
2021-2024	11	9	2	0	0	47	29	18	0.818	4	1	0	0	20	14	5	1	0	0	27	15

EDMONTON OILERS VS SEATTLE KRAKEN

2023-24 RESULTS & STATISTICS

18 Jan '24 15 Nov '23 *	SEA 2 @ SEA 3 @	_					en Foe nder I	egele	AT SEATTL 02 Mar '24 11 Nov '23	EDM 2 (EDM 4 (_				Е	ING G Brett K Ich Hyl	ulak	
OILERS	GP	G	Α	Р	+/-	PIM	PP	SH			GP	G	Α	Р	+/-	PIM	PP	SH
Leon Draisaitl	4	2	6	8	6	2	1	0		en	4	2	2	4	-1	0	1	0
Evander Kane	4	3	4	7	5	0	0	0			4	2	1	3	-2	0	0	0
Zach Hyman	4	4	2	6	6	6	2	0	Vince Dunr	1	3	0	3	3	-2	5	0	0
Evan Bouchard	4	0	4	4	3	0	0	0			4	0	2	2	-1	4	0	0
Ryan Nugent-Hopkins	4	0	4	4	3	4	0	0			3	0	2	2	2	0	0	0
Connor McDavid	4	1	2	3	3	4	0	0			4	1	0	1	-2	4	1	0
Warren Foegele	4	2	0	2	-2	12	0	0			4	1	0	1	-2	0	0	0
Brett Kulak	4	1	0	1	1	2	0	0				1	0	1	0	0	0	0
Dylan Holloway	2	1	0	1	1	11	0	0			4	0	1	1	-5	5	0	0
Cody Ceci	4	0	1	1	3	0	0	0		u 0	4	0	1	1	-2	0	0	0
Mattias Ekholm	4	0	1	1	0	4	0	0		Neksiak	4	0	1	1	-1	2	0	0
Ryan McLeod	4	0	1	1	0	0	0	0			4	0	0	0	-2	16	0	0
Vincent Desharnais	4	0	0	0	1	0	0	0			4	0	0	0	-1	2	0	0
Darnell Nurse	4	0	0	0	2	4	0	0			4	0	0	0	-2	6	0	0
Derek Ryan	4	0	0	0	0	2	0	0			4	0	0	0	-3	0	0	0
Sam Gagner	3	0	0	0	-2	2	0	0			4	0	0	0	-1	0	0	0
James Hamblin	3	0	0	0	-1	0	0	0			3	0	0	0	-1	2	0	0
Connor Brown	2	0	0	0	0	0	0	0			3	0	0	0	-1	0	0	0
Mattias Janmark-Nylen	2	0	0	0	1	0	0	0			2	0	0	0	-1	2	0	0
•	2	0	0	0	-1	0	0	0			1	0	0	0	-1	0	0	0
Raphael Lavoie Adam Erne	1	0	0	0	-1	2	0	0			1	0	0	0	-1	0	0	0
	1	0	0	0	0	0	0	0	-		1	0		0	0		0	
Corey Perry	1	U	U	U	U	U	U	U					0		-	0		0
											1	0	0	0	-1 0	0	0	0
OILERS GOALTENDE	ERS	GP		М	IN		W-L	OT	GA	SA	S	V		GAA			SV%	
Stuart Skinner		4		2	41		4-	-0-0	7	105	9	8		1.74			.933	
KRAKEN GOALTEND	ERS	GP		М	IN		W-L	-0T	GA	SA	S	V		GAA			SV%	
Joel Daccord		3		16	62		0-	1-1	8	76	6	8		2.97			.895	
Philipp Grubauer		2		7	78		0-	2-0	6	41	3	5		4.59			.854	
GOALS BY PERIOD	1		2	3	3	ОТ	T(OTAL	SHOTS BY	PERIOD	1	2		3		ОТ		TAL
Oilers	4		5	4		1		14	Oilers		49	37		28	3	3		117
Kraken	2	3	3	2	2	0		7	Kraken		37	36		31		1		105
POWERPLAY			PP	Ç.	Λ	TT.		PCT.	PENALTY F	(ILLING				PΚ	т	SH		PCT.
Oilers				u 3		13		23.1	Oilers	ALLING				14		3n 16		37.5
Olicia				3 2		16		12.5	Kraken					L4 L0		13		6.9



ST. LOUIS BLUES

ENTERPRISE CENTER | 1401 Clark Ave. at Brett Hull Way | St. Louis, MO 63103 **0**: 314-622-2500 | **F**: 314-622-2582 | **Website**: www.nhl.com/blues

Twitter: @StLouisBlues | Arena Capacity: 18,096

2024-25 GAMES VS ST. LOUIS

AT EDMONTON - Dec. 7, Apr. 9AT ST. LOUIS - Feb. 4

CLUB DIRECTORY

General Manager	Doug Armstrong
Asst. General Manager	Ryan Miller, Tim Taylor
<u> </u>	Drew Bannister
	Steve Ott, Claude Julien, Mike Weber, David Alexander
Video Coach	, , , , , , , , , , , , , , , , , , , ,

EDMONTON OILERS VS ST. LOUIS BLUES

YEARLY R	ECORI	D 197	9-80	TO 2	023-	24					ΔТ	EDMC	NTON					AT ST.	ו חוווי	c	
SEASON	GP	W	L	Т	0TL	GF	GA	PTS	PCT.	W	Ĺ	T	OTL	GF	GA	W	L		OTL	GF	GA
1979-80	4	Ö	3	i	0	11	16	1	0.125	Ö	ī	i	0	8	11	0	2	Ö	0	3	5
1980-81	4	1	2	1	0	22	18	3	0.375	1	1	0	0	13	8	0	1	1	0	9	10
1981-82	3	3	0	0	Ö	19	11	6	1.000	1	Ō	Ö	Ŏ	8	6	2	Ō	Ō	0	11	5
1982-83	3	2	Ŏ	1	0	15	12	5	0.833	1	Ö	1	Ö	8	7	1	Ö	Ö	0	7	5
1983-84	3	1	2	0	0	13	20	2	0.333	0	1	0	Ō	1	7	<u>_</u>	1	0	0	12	13
1984-85	3	3	0	Ö	0	20	9	6	1.000	2	Ō	0	0	12	7	1	Ō	0	0	8	2
1985-86	3	1	1	1	0	14	15	3	0.500	1	0	0	0	6	3	0	1	1	0	8	12
1986-87	3	3	0	0	0	15	5	6	1.000	2	0	0	0	11	3	1	0	0	0	4	2
1987-88	3	3	Ö	Ö	0	17	11	6	1.000	1	Ö	Ö	0	- 5	2	2	0	0	0	12	9
1988-89	3	3	Ö	0	0	14	9	6	1.000	2	Ö	0	0	10	7	1	0	0	0	4	2
1989-90	3	2	0	1	0	17	13	5	0.833	1	0	0	0	8	6	1	0	1	0	9	7
1990-91	3	0	3	0	0	5	11	0	0.000	0	2	0	0	4	9	0	1	0	0	1	2
1991-92	3	1	1	1	0	9	8	3	0.500	1	0	1	0	7	5	0	1	0	0	2	3
1992-93	3	0	2	1	0	6	15	1	0.167	0	1	0	0	1	5	0	1	1	0	5	10
1993-94	4	0	4	0	0	12	19	0	0.000	0	2	0	0	3	7	0	2	0	0	9	12
1994-95	4	2	2	0	0	10	16	4	0.500	2	0	0	0	9	7	0	2	0	0	1	9
1995-96	4	1	3	0	0	14	17	2	0.300	0	2	0	0	6	11	1	1	0	0	8	6
1996-97	4	2	2	0	0	12	9	4	0.230	0	2	0	0	3	6	2	0	0	0	9	3
1997-98	4	4	0	0	0	11	2	8	1.000	2	0	0	0	4	1	2	0	0	0	7	1
1998-99	4	2	2	0	0	12	13	4	0.500		1	0	0		5	1	1	0	0		8
1990-99	4	0		1	1	7	11	2	0.300	1 0	2	0	0	3	6	0	0	1	1	4	<u> </u>
2000-01	4	2	2	0	0	11	12	4	0.230	2	0	0	0		3	0	2	0	0	3	9
2000-01	4	1	2	1	0	6	7	3	0.375	<u>Z</u>	0	1	0	3		0	2	0	0	3	6
2001-02		<u>l</u> 1								<u>l</u> 1		1									
2002-03	4	1	2	11	0	12 10	11 11	3	0.375 0.375	1	1	0	0	6 9	2 9	0	1 1	1	0	6	9
	4	1			U	10	11	<u> </u>		D NOT DI	V/\	U	U	9	9	U	1	1	U	1	
2004-05	1	1	2	Λ	1	1./	12	2		D NOT PLA		0	1	c	9	1	1	0	Λ		
2005-06	4	1	2	0	1	14	13	3	0.375	0	1	0	1	6			1	0	0	8	4
2006-07	4	1	2	0	1	13	15	3	0.375	<u>_</u>	0	0	1	- 8 7	5 7	0	2	0	0	5	10
2007-08	4	3	1	0	0	15	13	6	0.750	1	1	0	0			2	0	0	0	8	6
2008-09	4	4	0	0	0	10	5	8	1.000	2	0	0	0	4	2 9	2	0	0	0	6	3
2009-10	4	1	3	0	0	9	14	2	0.250	0	2	0	0	3		1	1	0	0	6	5_
2010-11	4		3	0	0	5_	15	2	0.250	1	1_	0	0	2	6	0	2	0	0	3	9
2011-12	4	1	3	0	0	9	12	2	0.250	1	1	0	0	6	7	0	2	0	0	3	5
2012-13	3	1	2	0	0	5_	7_	2	0.333	0	1	0	0	0	3	1	1	0	0	5	4
2013-14	3	0	3	0	0	4	17	0	0.000	0	2	0	0	2	11	0	1	0	0	2	6
2014-15	3	0	2	0	1	6	10	1	0.167	0		0	0	Ţ	2	0		0	1	5_	8
2015-16	3	1	2	0	0	9	11_	2	0.333	1	1	0	0	8	8	0	1	0	0	1_	3
2016-17	3	3	0	0	0	8	4	6_	1.000	1	0	0	0	3_	1	2	0	0	0	5_	3_
2017-18	3	1	2	0	0		14	2	0.333	1	1	0	0	4	6	0	1	0	0	3	8
2018-19	3	1_	2	0	0	6	13	2	0.333	0	1	0	0	1	4	1	1	0	0	5_	9
2019-20	3	1_	2		0	7	9	2	0.333	1	1_	-	0	6	7	0	1		0	1	2
2020-21										D NOT PLA											
2021-22	3	2	_1_		0	13	13	4	0.667	1	0		0	6	5	1	1_		0	7_	8
2022-23	3	1	1		1_	6	6	3	0.5	0	1_		1_	3	5	1	0		0	3	1
2023-24	3	1	1	0	1	8	11	3	0.500	1	0	0	0	3	2	0	1	0	1	5	9
1979-2024	149	63	69	11	6	464	502	143	0.480	35	32	4	3	233	242	28	37	7	3	231	260

EDMONTON OILERS VS ST. LOUIS BLUES

2023-24 RESULTS & STATISTICS

AT EDMONTON 28 Feb '24 *	SCORE WINNING GOAL AT ST. LOUIS STL 2 @ EDM 3 Connor McDavid 01 Apr '24 * 15 Feb '24						.*	EDM 2 (Bra	ING G ndon S dan K	Saad			
OILERS	GP	G	Α	Р	+/-	PIM	PP	SH	BLUES		GP	G	Α	Р	+/-	PIM	PP	SH
Connor McDavid	3	1	6	7	-2	0	0	0	Robert The	omas	3	2	3	5	0	0	1	0
Zach Hyman	3	2	1	3	-2	0	1	0	Jordan Kyı	ou	3	1	3	4	2	2	1	0
Mattias Ekholm	3	1	2	3	0	0	0	0	Pavel Bucl		3	2	1	3	2	2	1	0
Ryan Nugent-Hopkins	3	1	2	3	-2	0	0	0	Brayden S		3	2	1	3	2	0	1	0
Leon Draisaitl	3	2	0	2	0	8	1	0		Torey Krug			2	3	2	0	0	0
Evan Bouchard	3	0	2	2	1	2	0	0	Jake Neighbours		3	1 1	2	3	-1	0	0	0
Corey Perry	3	1	0	1	1	5	0	0	Brandon Saad		3	2	0	2	0	0	0	0
Connor Brown	3	0	1	1	1	2	0	0		Kevin Hayes		0	2	2	1	2	0	0
Brett Kulak	3	0	1	1	-1	0	0	0		Nick Leddy		0	1	1	-1	0	0	0
Sam Carrick	1	0	1	1	1	2	0	0		Justin Faulk		0	1	1	2	0	0	0
Cody Ceci	3	0	0	0	-1	2	0	0		Kasperi Kapanen		0	1	1	1	0	0	0
Vincent Desharnais	3	0	0	0	0	8	0	0		Matthew Kessel		0	1	1	1	2	0	0
Warren Foegele	3	0	0	0	0	0	0	0	Colton Par		1 3	0	0	0	-1	0	0	0
Mattias Janmark-Nylen	3	0	0	0	1	0	0	0	Marco Sca		3	0	0	0	-1	5	0	0
Evander Kane	3	0	0	0	-1	7	0	0			3	0	0	0	-2	0	0	0
Ryan McLeod	3	0	0	0	-1	0	0	0	Alexey Toropchenko		3	0	0	0	-1	0	0	0
Darnell Nurse	3	0	0	0	-1 -1	2	0	0		Nathan Walker		0	0	0	-1	2	0	0
						2				Nikita Alexandrov						2		
Dylan Holloway	2	0	0	0	0		0	0		Oskar Sundqvist		0	0	0	1		0	0
Derek Ryan	2	0	0	0	0	0	0	0		Tyler Tucker		0	0	0	0	7	0	0
Adam Henrique	1	0	0	0	0	0	0	0	Samuel Bl		1	0	0	0	-1	0	0	0
									Zachary B		1	0		0	0	0	0	0
									Zach Dear		1	0	0	0	-1	0	0	0
									Calle Rose	n	1	0	0	0	0	0	0	0
OILERS GOALTENDE	RS	GP		M	IN		W-L	-OT	GA	SA	S			GAA			SV%	
Stuart Skinner		3		1	86		1-	1-1	10	92	8	2		3.22			.891	
BLUES GOALTENDE	RS	GP		M	IN		W-L	-OT	GA	SA	S	v		GAA			SV%	
Jordan Binnington		3			86			0-1	8	112	10			2.58			.929	
GOALS BY PERIOD	1		2		3	OT	TC	TAL	SHOTS BY	PERIOD	1	2		3	}	ОТ	TC	OTAL
Oilers	4		1		2	1		8	Oilers		34	38		34		6		112
Blues	3	,	5	1	2	1		11	Blues		22	44		22		5		93
POWERPLAY			PP	G	Д	TT.		PCT.	PENALTY	KILLING			P	K	Т	SH		PCT.
Oilers				2		7		28.6	Oilers					1		15		73.3
Blues				4		15		26.7	Blues					5		7		71.4



CLUB DIRECTORY

TAMPA BAY LIGHTNING

AMALIE ARENA | 401 Channelside Drive | Tampa, FL 33602

0: 813-301-6500 | **F**: 813-301-1480 | **Website**: www.nhl.com/lightning

PR Website: boltspr.tumblr.com | Twitter: @TBLightning

Arena Capacity: 19,092

2024-25 GAMES VS TAMPA BAY

AT EDMONTON - Dec. 10AT TAMPA BAY - Feb. 25

General Manager	Julien BriseBois
Asst. General Manager	
Head Coach	Jon Cooper
Assistant Coaches	Jeff Halpern, Rob Zettler, Jeff Blashill, Frantz Jean
Video Coach	
	S

EDMONTON OILERS VS TAMPA BAY LIGHTNING

YEARLY RI	ECORI	D 199	2-93	TO 2	2023-2	24					ΑТ	EDMC	NATON					NT TA N	IDA DA	v	
SEASON	GP	W	L	Т	OTL	GF	GA	PTS	PCT.	w	AI L	EDINIC	NTON OTL	GF	GA	W	L	AI IAW T	IPA BA Otl	GF	GA
1992-93	4	2	2	0	0	8	13	4	0.500	2	0	0	0	ur 6	4	0	2	0	0	2	9
1992-93	2	1	0	1	0	7	6	3	0.300	1	0	0	0	3	2	0	0	1	0	4	4
1993-94		1	U		U		U	<u> </u>		D NOT PLA		U	U	<u> </u>		U	U	1	U	4	4
1995-96	2	1	1	0	0	4	8	2	0.500	0	1	0	0	0	5	1	0	0	0	4	3
1996-97	2	1	0	1	0	5	3	3	0.750	1	0	0	0	3	1	0	0	1	0	2	2
1997-98	2	2	0	0	0	6	2	4	1.000	1	0	0	0	4	2	1	0	0	0	2	0
1998-99	2	1	1	0	0	5	3	2	0.500	0	1	0	0	1	2	1	0	0	0	4	1
1999-00	2	2	0	0	0	12	4	4	1.000	1	0	0	0	5	1	1	0	0	0	7	3
2000-01	1	1	0	0	0	5	4	2	1.000	0	0	0	0	0	0	1	0	0	0	5	4
2001-02	2	2	0	0	0	5	3	4	1.000	<u>0</u> 1	0	0	0	2	1	1	0	0	0	3	2
2001-02	1	0	1	0	0	2	3	0	0.000	0	0	0	0	0	0	0	1	0	0	2	3
2002-03	1	0	1	0	0	2	3	0	0.000	0	1	0	0	2	3	0	0	0	0	0	0
2003-04		U		U	- 0			U		D NOT PLA		U	U			- 0	U	- 0	U	U	
2005-06										D NOT PLA											
2005-00	1	0	1	0	0	1	3	0	0.000	0	1	0	0	1	3	0	0	0	0	0	0
2007-08	1	0	1	0	0	3	4	0	0.000	0	0	0	0	0	0	0	1	0	0	3	4
2008-09	1	1	0	0	0	5	3	2	1.000	1	0	0	0	5	3	0	0	0	0	0	0
2009-10	1	1	0	0	0	3	2	2	1.000	0	0	0	0	0	0	1	0	0	0	3	2
2010-11	1	1	0	0	0	4	3	2	1.000	1	0	0	0	4	3	0	0	0	0	0	0
2011-12	1	0	0	0	1	2	3	1	0.500	0	0	0	0	0	0	0	0	0	1	2	3
2012-13										D NOT PLA											
2013-14	2	1	1	0	0	7	7	2	0.500	1	0	0	0	5	3	0	1	0	0	2	4
2014-15	2	1	1	0	0	5	5	2	0.500	1	0	0	0	3	2	0	1	0	0	2	3
2015-16	2	0	2	0	0	6	9	0	0.000	0	1	0	0	2	3	0	1	0	0	4	6
2016-17	2	1	1	0	0	4	6	2	0.500	1	0	0	0	3	2	0	1	0	0	1	4
2017-18	2	1	1	0	0	7	5	2	0.500	1	0	0	0	6	2	0	1	0	0	1	3
2018-19	2	0	2	0	0	5	11	0	0.000	0	1	0	0	3	6	0	1	0	0	2	5
2019-20	1	0	1		0	1	3	0	0	0	0	0	0	0	0	0	1		0	1	3
2020-21									DII	D NOT PLA	Υ										
2021-22	2	1	1		0	7	6	2	0.5	1	0		0	4	1	0	1		0	3	5
2022-23	2	2	0		0	8	5	4	1	1	0		0	5	3	1	0		0	3	2
2023-24	2	0	2	0	0	8	13	0	0.000	0	1	0	0	4	7	0	1	0	0	4	6
1992-2024	46	23	20	2	1	135	139	49	0.533	15	7	0	0	69	59	8	13	2	1	66	80

EDMONTON OILERS VS TAMPA BAY LIGHTNING

2023-24 RESULTS & STATISTICS

AT EDMONTON 14 Dec '23	TBL 7 (SCORI @ EDM 4				WINN Steve			AT TAMPA 18 Nov '23	BAY	EDM 4	SCORI @ TBL 6		I	WINNING GO Lucas Glender			
OILERS	GP	G	A	P	+/-	PIM	PP	SH	LIGHTNING	<u> </u>	GP	G	A	P	+/-	PIM	PP	SH
Ryan Nugent-Hopkins	2	1	4	5	1	0	0	0	Steven Star	nkos	2	5	1	6	2	0	2	0
Derek Ryan	2	2	1	3	2	0	0	1	Nikita Kuch	erov	2	3	3	6	0	0	1	0
Evan Bouchard	2	1	2	3	-3	2	0	0	Mikhail Sergachev		2	1	3	4	2	2	0	0
Connor McDavid	2	1	1	2	-3	0	1	0	Brayden Point		2	0	3	3	-2	0	0	0
James Hamblin	2	1	0	1	1	0	0	0	Darren Raddysh		2	0	3	3	2	2	0	0
Zach Hyman	2	1	0	1	-3	2	1	0	Michael Eys	2	0	2	2	2	2	0	0	
Darnell Nurse	2	1	0	1	-1	2	0	1	Nicholas Pa	ıul	2	0	2	2	1	0	0	0
Cody Ceci	2	0	1	1	1	4	0	0	Conor Shea	1	0	2	2	2	0	0	0	
Mattias Ekholm	2	0	1	1	-1	0	0	0	Lucas Gleno	2	1	0	1	1	2	0	0	
Warren Foegele	2	0	1	1	-1	2	0	0	Tanner Jear	2	1	0	1	0	0	0	0	
Connor Brown	2	0	0	0	-2	0	0	0	Tyler Motte	Tyler Motte			0	1	2	0	0	0
Vincent Desharnais	2	0	0	0	-1	5	0	0	Anthony Cir	elli	1	1	0	1	1	0	0	0
Leon Draisaitl	2	0	0	0	-4	2	0	0	Calvin de H	2	0	1	1	2	2	0	0	
Sam Gagner	2	0	0	0	-1	0	0	0	Haydn Fleu	1	0	1	1	2	0	0	0	
Evander Kane	2	0	0	0	-4	0	0	0	Cole Koepk	Cole Koepke			1	1	1	0	0	0
Brett Kulak	2	0	0	0	-2	0	0	0	Alex Barre-	Alex Barre-Boulet			0	0	0	0	0	0
Ryan McLeod	2	0	0	0	-2	0	0	0	Erik Cernak	Erik Cernak			0	0	2	2	0	0
Adam Erne	1	0	0	0	1	0	0	0	Brandon Ha		2	0	0	0	0	4	0	0
Mattias Janmark-Nylen	1	0	0	0	-2	0	0	0	Nicklaus Pe	rbix	2	0	0	0	1	0	0	0
									Victor Hedr	nan	1	0	0	0	-1	2	0	0
									Austin Wats	son	1	0	0	0	0	7	0	0
OILERS GOALTEND	ERS	GP		М	IN		W-L		GA	SA		SV		GAA			SV%	
Stuart Skinner		2		1	15		0-	2-0	10	45	3	35		5.22			.778	
LIGHTNING GOALT	TENDERS GP			MIN		WI		-OT	GA SA		S	SV.					SV%	
Andrey Vasilevskiy		1			60			0-0	4	57		3		GAA 4.00			.930	
Jonas Johansson		1			60			0-0	4	42		8		4.00			.905	
GOALS BY PERIOD	1		2		3	ОТ	TC	TAL	SHOTS BY I	PERION	1	,	2		3	ОТ	Τſ	OTAL
Oilers	2		4		2	0	- 10	8 8	Oilers	LINIOD	34	3		34		0	10	99
Lightning	3		1		9	0		13	Lightning		17	10		21		0		48
POWERPLAY			PP	<u> </u>		ATT		PCT.	PENALTY K	ILLING				PK	т	SH		PCT.
Oilers					F			22.2		ILLING					'			
				2 3		9			Oilers				3 7		9		50.0	
Lightning				J		O	;	50.0	Lightning					/		9	,	77.8



TORONTO MAPLE LEAFS

SCOTIABANK ARENA | 40 Bay St. | Toronto, ON M5J 2X2 Website: www.nhl.com/mapleleafs | Twitter: @MapleLeafs

PR Twitter: @LeafsPR | Arena Capacity: 18,819

2024-25 GAMES VS TORONTO

AT EDMONTON — Feb. 1 AT TORONTO - Nov. 16

CLUB DIRECTORY

General Manager	Brad Treliving
	. Brandon Pridham, Derek Clancey, Dr. Hayley Wickenheiser, Darryl Metcalf, Ryan Hardy
	Lane Lambert, Mike Van Ryn, Marc Savard, Curtis Sanford
	Jordan Bean

EDMONTON OILERS VS TORONTO MAPLE LEAFS

YEARLY R	ECOR	D 197	9-80	TO 2	2023-2	24					ΔΤ	FDMC	NTON					AT TOP	RONTO	1	
SEASON	GP	W	L	Т	OTL	GF	GA	PTS	PCT.	W	Ĺ	T	OTL	GF	GA	W	L		OTL	GF	GA
1979-80	4	2	1	1	0	23	18	5	0.625	1	$\bar{1}$	Ö	0	11	9	1	Ō	1	0	12	9
1980-81	4	2	1	1	0	17	13	5	0.625	1	0	1	0	8	5	1	1	0	0	9	8
1981-82	3	2	1	0	0	12	12	4	0.667	2	0	0	0	11	5	0	1	0	0	1	7
1982-83	3	2	0	1	0	16	10	5	0.833	0	0	1	0	6	6	2	0	0	0	10	4
1983-84	3	2	1	0	0	16	15	4	0.667	2	0	0	0	13	7	0	1	0	0	3	8
1984-85	3	2	0	1	0	19	8	5	0.833	0	0	1	0	3	3	2	Ō	0	0	16	5
1985-86	3	2	1	0	0	25	17	4	0.667	2	0	0	0	16	6	0	1	0	0	9	11
1986-87	3	2	1	0	0	18	10	4	0.667	1	0	0	0	9	2	1	1	0	0	9	8
1987-88	3	2	0	1	0	15	10	5	0.833	1	0	1	0	9	6	1	0	0	0	6	4
1988-89	3	3	Ö	0	Ŏ	23	5	6	1.000	1	Ö	0	0	9	1	2	Ŏ	Ö	Ŏ	14	4
1989-90	3	1	2	0	0	12	12	2	0.333	1	1	0	0	10	9	0	1	0	0	2	3
1990-91	3	2	1	0	0	- 12	6	4	0.667	1	0	0	0	3	2	1	1	ŏ	0	6	4
1991-92	3	1	2	0	0	14	17	2	0.333	Ō	1	0	0	2	5	1	1	ŏ	0	12	12
1992-93	3	0	2	1	0	7	13	1	0.167	0	1	1	0	5	9	0	1	0	0	2	4
1993-94	4	1	2	1	0	15	14	3	0.375	1	1	0	0	- 8	6	0	1	1	0	7	8
1994-95	4	2	2	0	0	17	14	4	0.500	1	1	0	0	10	9	1	1	0	0	7	5
1995-96	4	0	3	1	0	10	19	1	0.125	0	1	1	0	6	7	0	2	0	0	4	12
1996-97	4	3	1	0	0	17	17	6	0.750	2	0	0	0	10	8	1	1	0	0	7	9
1997-98	4	2	2	0	0	11	13	4	0.500	2	0	0	0	6	4	0	2	0	0	5	9
1998-99	3	0	3	0	0	5	11	0	0.000	0	2	0	0	3	8	0	1	0	0	2	3
1990-99	3	0	2	0	1	4	10	1	0.000	0	1	0	1	2	<u>o</u>	0	1	0	0	2	<u>5</u>
	3	1	2	0	0	8	8	2	0.167	1	1	0	0	5	4	0	1	0	0	3	4
2000-01										1					-		1				
2001-02 2002-03	2	1	<u></u>	0	0	5	5	2	0.500	<u>l</u>	1	0	0	5_	5	0	0	0	0	0	0
	3	2	1	0	0	10	9	4	0.667	1	1	0	0	5	5	1	0	0	0	5	4
2003-04	2	1	1	0	0	4	6	2	0.500	NOT DI	0	0	0	3	2	0	1	0	0	1	4
2004-05	1	^	1	^	_	_	2	^		O NOT PLA		^	^	_		^	^	^	^	^	
2005-06	1	0	1	0	0	2	3	0	0.000	0	1	0	0	2	3	0	0	0	0	0	0
2006-07	1	0	1	0	0	3	4	0	0.000	0 NOT DI	0	0	0	0	0	0	1	0	0	3	4
2007-08		-	- 1		_			_		O NOT PL						•	_				
2008-09	2	1	1	0	0	6	6	2	0.500	0	1	0	0	2	5	1	0	0	0	4	1
2009-10	2	1	1	0	0	7		2	0.500	1	0	0	0	3	1	0	1	0	0	4	6
2010-11	2	1	_1_	0	0	6	4	2	0.500	0	Ť	0	0	1	4	1	0	0	0	5	0
2011-12	2	0	1	0	1	6	10	1	0.250	0	0	0	1	3	4	0	1	0	0	3	6
2012-13		_		_			1.0			O NOT PL		_					_				
2013-14	2	0	1	0	1	5_	10	1	0.250	0	1	0	0	0	4	0	0	0	1	5_	6_
2014-15	2	1	1	0	0	5	6	2	0.500	1	0	0	0	4	11	0	1_	0	0	1	5_
2015-16	2	1	1	0	0	5_	5	2	0.500	1	0	0	0	5	2	0	1_	0	0	0	3
2016-17	2	0	1	0	1_	4	7	1	0.250	0	1	0	0	2	4	0	0	0	1_	2	3
2017-18	2	0	2	0	0	4	7	0	0.000	0	1	0	0	4	6	0	1_	0	0	0	1
2018-19	2	0	2	0	0	4	9	0	0.000	0	1	0	0	2	3	0	1	0	0	2	6
2019-20	2	1	1		0	7	8	2	0.5	0	1		0	1	4	1	0		0	6	4
2020-21	9	3	5		1	19	31	7	0.389	1	4		0	8	20	2	1		1	11	11
2021-22	2	0	2		0	3	9	0	0	0	1		0	1	5	0	1		1	2	4
2022-23	2	1	1		0	9	9	2	0.5	1	0		0	5	2	0	1		0	4	7
2023-24	2	1	1	0	0	7	8	2	0.500	1	0	0	0	4	2	0	1	0	0	3	6
1979-2024	119	49	57	8	5	434	435	111	0.466	29	26	6	2	225	208	20	31	2	3	209	227

EDMONTON OILERS VS TORONTO MAPLE LEAFS

2023-24 RESULTS & STATISTICS

AT EDMONTON 16 Jan '24	TOR 2 @	SCORI DEDM 4				WINN Rya	ING G in McI			AT TORON 23 Mar '24		EDM 3	SCORI @ TOR (WINN Pontus		
OILERS	GP	G	Α	Р	+/-	PIM	PP	SH		MAPLE LE	AFS	GP	G	Α	P	+/-	PIM	PP	SH
Evan Bouchard	2	1	3	4	-1	0	0	0		Pontus Hol	mberg	2	2	2	4	4	0	0	0
Connor McDavid	2	0	4	4	0	0	0	0		Auston Ma	tthews	2	2	2	4	2	0	0	0
Leon Draisaitl	2	2	0	2	2	2	0	0		Bobby McN	Mann	2	2	1	3	3	2	0	0
Ryan McLeod	2	1	1	2	0	0	0	0		William Nyl	ander	2	1	1	2	1	0	1	0
Zach Hyman	2	1	0	1	-2	0	1	0		Morgan Rie	elly	2	1	1	2	2	0	0	0
Corey Perry	1	1	0	1	-1	0	1	0		Timothy Lil	jegren	2	0	2	2	2	0	0	0
Derek Ryan	1	1	0	1	1	0	0	0		John Tavar		2	0	2	2	-1	2	0	0
Cody Ceci	2	0	1	1	1	0	0	0		Max Domi		2	0	1	1	0	5	0	0
Mattias Ekholm	2	0	1	1	-1	0	0	0		Mitchell Ma	arner	1	0	1	1	0	0	0	0
Mattias Janmark-Nylen	2	0	1	1	0	5	0	0		Simon Ben		2	0	0	0	-3	0	0	0
Evander Kane	2	0	1	1	0	2	0	0		Noah Grego		2	0	0	0	0	0	0	0
Connor Brown	2	0	0	0	-1	0	0	0		David Kam		2	0	0	0	0	0	0	0
Vincent Desharnais	2	0	0	0	-1	0	0	0		Matthew K		2	0	0	0	-2	2	0	0
Warren Foegele	2	0	0	0	-1	0	0	0		Jake McCa		2	0	0	0	2	0	0	0
Brett Kulak	2	0	0	0	0	0	0	0		Tyler Bertu		1	0	0	0	-2	0	0	0
Ryan Nugent-Hopkins	2	0	0	0	-3	0	0	0		TJ Brodie	 -	1	0	0	0	1	0	0	0
Darnell Nurse	2	0	0	0	-1	16	0	0		Connor Dev	war	1	0	0	0	0	2	0	0
Sam Carrick	1	0	0	0	-1	0	0	0		Joel Edmur		1	0	0	0	0	2	0	0
Adam Erne	1	0	0	0	0	0	0	0		Mark Giord		1	0	0	0	0	0	0	0
James Hamblin	1	0	0	0	0	0	0	0		Calle Jarnk		1	0	0	0	-1	0	0	0
Adam Henrique	1	0	0	0	-1	0	0	0		Ryan Reave		1	0	0	0	0	0	0	0
ridam riomiquo	-	·	Ū	·	-	·	Ū	Ū		Nicholas R		1	0	0	0	0	0	0	0
										Conor Timr		1	0	0	0	1	4	0	0
OILERS GOALTENDE	ERS	GP		М	IN		W-L	-0T		GA	SA	S	SV.		GAA			SV%	
Stuart Skinner		2		9	99		1-	1-0		7	50	4	3		4.23			.860	
Calvin Pickard		1			16		0-	0-0		0	5		5		0.00		1	.000	
MAPLE LEAFS GOAI	LTENDER	S GP			IN		W-L			GA	SA		V		GAA			SV%	
Ilya Samsonov		1			56			0-0		3	34		1		3.19			.912	
Martin Jones		2			62		0-	1-0		3	36	3	3		2.91			.917	
GOALS BY PERIOD	1	-	2	;	3	ОТ	TC	TAL		SHOTS BY	PERIOD	1	-	2	3	3	ОТ	TC	TAL
Oilers	0		L		6	0		7		Oilers		18	2		26		0		71
Maple Leafs	3	2	1		1	0		8		Maple Leaf	S	17	27	7	12	2	0		56
POWERPLAY			PP	r		TT.		PCT.	1	PENALTY P	(ILLING			n	PK	-	SH	1	PCT.
					F						VILLING			P		- 1			
Oilers				2		6		33.3		Oilers	·				3		4		75.0
Maple Leafs				1		4	2	25.0		Maple Leaf	S				4		6	t	66.7



UTAH HOCKEY CLUB

DELTA CENTER | 301 W. S. Temple St. | Salt Lake City, UT 84101

Office: 801-325-2000 | Website: www.nhl.com/utah | Twitter: @UtahHockeyClub

PR Twitter: @UtahHC_PR | Arena Capacity: 11,131

2024-25 GAMES VS UTAH

AT EDMONTON – Dec. 31, Mar. 18 AT UTAH – Nov. 29

CLUB DIRECTORY

General Manager	Bill Armstrong
Asst. General Manager	David Ludwig
Head Coach	Andre Tourigny
	Hunter Cherni

EDMONTON OILERS VS UTAH HOCKEY CLUB

YEARLY RECO	RD 197	79-80	TO 2	023-2	24					ΛТ	EDMO	NTON					AT TOR	ONTO	,	
SEASON GP	w	L	Т	0TL	GF	GA	PTS	PCT.	W	L	EDINIO	OTL	GF	GA	W	L		OTL	GF	GA
1979-1980 4		2	i	011	17	16	3	0.375	1	ī	0	016	12	GA	0	1	1	012	ur 5	10
1980-1981 4		0	0	0	26	9	8	1.000	2	0	0	0	17	6	2	0	0	0	9	3
1981-1982 3		1	0	0	14	7	4	0.667	1	1	0	0	4	5	1	0	0	0	10	2
1982-1983 8		2	0	0	45	31	12	0.750	4	0	0	0	22	7	2	2	ő	ő	23	24
1983-1984 8		0	0	0	53	37	16	1.000	4	0	0	0	24	16	4	0	0	0	29	21
1984-1985 8		3	0	0	40	34	10	0.625	2	2	0	ő	22	21	3	1	0	0	18	13
1985-1986 8		2	ŏ	0	47	34	12	0.750	3	1	ő	ő	22	15	3	1	ŏ	ő	25	19
1986-1987 8		3	ŏ	0	33	27	10	0.625	3	1	Ö	ŏ	16	10	2	2	ŏ	ő	17	17
1987-1988 8		1	3	Ö	32	21	11	0.688	2	Ō	2	ŏ	15	10	2	ī	1	Ö	17	11
1988-1989 8		3	1	Ö	40	35	9	0.563	2	2	0	ŏ	17	17	2	1	i	Ö	23	18
1989-1990 8		3	Ō	0	38	28	10	0.625	4	0	Õ	ő	23	11	1	3	Ō	Õ	15	17
1990-1991 8		4	1	0	21	23	7	0.438	i	2	1	ő	- 9	10	2	2	ő	Õ	12	13
1991-1992 7	3	3	ī	Ŏ	25	27	7	0.500	2	2	Ō	Ö	15	16	ī	1	ĭ	Õ	10	11
1992-1993 9		8	Ō	Ŏ	29	44	2	0.111	0	4	Õ	Ö	13	22	1	4	Ō	Õ	16	22
1993-1994 4		1	Ŏ	Ö	18	11	6	0.750	2	Ö	Õ	Ŏ	11	2	1	1	Ŏ	Ö	7	9
1994-1995 4		ī	1	Ŏ	15	16	5	0.625	0	1	1	Ŏ	4	8	2	Ō	Ŏ	Ö	11	8
1995-1996 4		2	0	0	14	20	4	0.500	2	Ō	Ō	Ö	10	7	0	2	Ö	Õ	4	13
1996-1997 4		1	Ö	0	15	11	6	0.750	1	1	Ö	Ö	-6	7	2	0	Ö	Ŏ	9	4
1997-1998 4		1	Ö	0	17	12	6	0.750	2	ō	Ö	Ö	9	4	1	1	Ö	Õ	8	8
1998-1999 4	2	2	0	0	17	14	4	0.500	1	1	0	Ō	8	10	1	1	Ō	0	9	4
1999-2000 4	3	0	0	1	16	13	7	0.875	2	Ō	0	Ō	7	4	1	Ō	Ō	1	9	9
2000-2001 4	Ō	2	2	Ō	8	13	2	0.250	0	Ō	2	Ō	4	4	Ō	2	0	Ō	4	9
2001-2002 4	4	0	0	0	18	9	8	1.000	2	0	0	0	9	2	2	0	0	0	9	7
2002-2003 4	1	1	0	2	10	15	4	0.500	1	1	0	0	5	8	0	0	0	2	5	7
2003-2004 4	3	0	1	0	19	11	7	0.875	2	0	0	0	9	6	1	0	1	0	10	5
2004-2005							D	D NOT PLAY												
2005-2006 4	2	0	0	2	16	11	6	0.750	1	0	0	1	10	5	1	0	0	1	6	6
2006-2007 4	2	2	0	0	10	13	4	0.500	1	1	0	0	5	5	1	1	0	0	5	8
2007-2008 4	4	0	0	0	22	10	8	1.000	2	0	0	0	13	6	2	0	0	0	9	4
2008-2009 4	3	1	0	0	15	9	6	0.750	2	0	0	0	10	5	1	1	0	0	5	4
2009-2010 4	1	1	0	2	11	13	4	0.500	1	0	0	1	8	5	0	1	0	1	3	8
2010-2011 4	1	2	0	1	8	14	3	0.375	0	1	0	1	4	6	1	1	0	0	4	8
2011-2012 4		3	0	1	7	13	1	0.125	0	1	0	1_	3	5	0	2	0	0	4	8
2012-2013 3	2	1	0	0	5	6	4	0.667	1	1	0	0	3	5	1	0	0	0	2	1
2013-2014 5	1	3	0	1	14	21	3	0.300	0	2	0	0	5	10	1	1	0	1_	9	11
2014-2015 5	0	4	0	1_	9	21	1	0.100	0	3	0	0	4	12	0	11	0	1	5	9
2015-2016 5	1_	3	0	1_	9	19	3	0.300	1_	1	0	0	3	7	0	2	0	1	6	12
2016-2017 5	3	1_	0	1	14	9	7	0.700	2	1	0	0	9	5	1	0	0	1	5	4
2017-2018 4		1	0	0	11	8	6	0.750	2	0	0	0	7_	5_	1	11	0	0	4	3
2018-2019 4		1_	0	1	10	8	5	0.625	0	1	0	1_	4	5	2	0	0	0	6	3
2019-2020 4	2	1	0	1	12	12	5	0.625	1	0	0	1	9	6	1	1	0	0	3	6
2020-2021				_				D NOT PLAY					_			_	_			
2021-2022 3		0	0	0	16	5	6	1.000	1	0	0	0	6	1	2	0	0	0	10	4
2022-2023 3	3	0	0	0	17	9	6	1.000	2	0	0	0	12	5	1	0	0	0	5_	4
2023-2024 3	1	1	0	1_	10	11	3	0.500	0	0	0	1_	2	3	1	1	0	0	8	8
1979-2024 215	117	71	11	16	843	730	261	0.607	63	32	6	7	430	335	54	39	5	9	413	395
ari/phx 1996-2024 104	53	32	3	16	336	310	125	0.601	28	15	2	7	174	146	25	17	1	9	162	164
win 1979-1995 111	64	39	8	0	507	420	136	0.613	35	17	4	0	256	189	29	22	4	0	251	231



VANCOUVER CANUCKS

ROGERS ARENA | 800 Griffiths Way | Vancouver, BC V6B 6G1

0: 604-899-4700 | **Website**: www.nhl.com/canucks

PR Website: www.nhl.com/canucks/mediarelations | Twitter: @Canucks

PR Twitter: @CanucksPR | Arena Capacity: 18,870

2024-25 GAMES VS VANCOUVER

AT EDMONTON – Jan. 23

AT VANCOUVER - Nov. 9, Jan. 18

CLUB DIRECTORY AT V	VANCOUVER – Nov. 9, Jan. 18	
General Manager	F	Patrik Allvin
Asst. General Manager	Èmilie Castonguay, Cammi Granato, Ry	an Johnson
Head Coach	Ri	ck Tocchet
Assistant Coaches	Adam Foote, Yogi Svejkovsky, Sergei Gonchar, Marl	ko Torenius
	Dyla	

EDMONTON OILERS VS VANCOUVER CANUCKS

YEARLY R	RECOR	D 197	9-80	TO 2	023-	24					AT	EDMO	ONTON				A	T VAN	couv	ER	
SEASON	GP	W	L	Т	0TL	GF	GA	PTS	PCT.	W	Ĺ	T	OTL	GF	GA	W	L	T	OTL	GF	GA
1979-80	4	1	2	1	0	11	17	3	0.375	0	1	1	0	6	9	1	1	0	0	5	8
1980-81	4	2	2	0	0	19	13	4	0.500	1	1	0	0	9	7	1	1	0	0	10	6
1981-82	8	5	2	1	0	36	25	11	0.688	4	Ō	0	0	26	10	1	2	1	0	10	15
1982-83	8	5	2	1	0	42	25	11	0.688	2	1	1	0	18	13	3	1	0	0	24	12
1983-84	8	6	1	1	0	51	32	13	0.813	3	0	1	0	29	16	3	1	0	0	22	16
1984-85	8	3	3	2	0	38	28	8	0.500	3	1	Ō	0	22	8	0	2	2	Ö	16	20
1985-86	8	7	0	1	Ö	51	23	15	0.938	3	0	1	0	31	12	4	0	0	0	20	11
1986-87	8	7	0	1	0	44	23	15	0.938	4	0	0	0	19	9	3	0	1	0	25	14
1987-88	8	7	0	1	0	46	27	15	0.938	4	0	0	0	25	15	3	0	1	0	21	12
1988-89	8	3	5	0	0	23	30	6	0.375	2	2	0	0	11	13	1	3	0	0	12	17
1989-90	8	6		1	0	32	19	13	0.373	3	1	0	0	18	13	3	0	1	0	14	
	<u>0</u> 8	5	3	0	0					4	0	0				<u>3</u> 1	3	0	0		6
1990-91						41	34	10	0.625				0	23	14					18	20
1991-92		5	2	0	0	35	26	10	0.714	2	1_	0	0	15	9	3	1	0	0	20	17
1992-93		2	5	0	0	19	32	4	0.286	2	1	0	0	12	9	0_	4	0	0	7_	23
1993-94		3	4	0	0	26	25	6	0.429	2	2	0	0	15	11	<u>l</u>	2	0	0	11	14
1994-95	5	1	3	1	0	14	24	3	0.300	0	2	0	0	3_	10	1	11	1_	0	11	14
1995-96	6_	2	2	2	0	21	20	6	0.500	1	1_	1_	0	10	9	1	1	1	0	11	11_
1996-97	5	2	2	1_	0	19	12	5_	0.500	1	1_	1_	0	8	7	1	1	0	0	11	5
1997-98	5_	1	4	0	0	12	20	2	0.200	1	1	0	0	6	8	0	3	0	0	6	12
1998-99	6	5	0	1	0	20	9	11	0.917	3	0	0	0	12	6	2	0	1	0	8	3
1999-00	6	3	1	1	1	20	19	8	0.667	1	1	1	0	8	8	2	0	0	1	12	11
2000-01	5	2	2	0	1	16	18	5	0.500	1	1	0	1	10	11	1	1	0	0	6	7
2001-02	5	2	1	2	0	12	10	6	0.600	1	1	0	0	6	6	1	0	2	0	6	4
2002-03	5	0	2	1	2	13	20	3	0.300	0	2	0	1	7	13	0	0	1	1	6	7
2003-04	6	2	3	0	1	15	20	5	0.417	1	1	0	1	7	10	1	2	0	0	8	10
2004-05									DII	NOT PL	AY										
2005-06	8	6	1	0	1	31	27	13	0.813	3	1	0	0	13	11	3	0	0	1	18	16
2006-07	8	2	5	0	1	17	24	5	0.313	1	3	0	0	7	14	1	2	0	1	10	10
2007-08	8	4	4	0	0	16	23	8	0.500	2	2	0	0	10	14	2	2	0	0	6	9
2008-09	6	3	3	Ŏ	0	18	19	6	0.500	2	1	Õ	Ö	10	7	1	2	0	Õ	8	12
2009-10	6	2	3	0	1	11	19	5	0.417	2	Ō	0	1	7	6	0	3	0	0	4	13
2010-11	6	2	4	0	0	13	16	4	0.333	1	2	0	Ō	6	6	1	2	0	0	7	10
2011-12	6	1	4	0	1	13	22	3	0.250	1	2	0	0	8	11	0	2	0	1	5	11
2012-13	5	3	1	0	1	16	11	7	0.700	2	0	0	1	13	5	1	1	0	0	3	6
2012-13	5	2	3	0	0	12	16	4	0.400	1	1	0	0	6	4	<u>+</u> 1	2	0	0	6	12
2013-14		0	3	0	2	15	21	2	0.400	_		0	0	6	10		0		2	9	
	5			0		14				0	3					0		0			<u>11</u>
2015-16	5	3	0		2		9	8	0.800	2	0	0	0	8	2	1	0	0	2	6	7
2016-17	5	4	0	0	1	14	7	9	0.900	2	0	0	1	9	5	2	0	0	0	5	2
2017-18	4	2	2	0	0	11	9	4	0.500	2	0	0	0	8	4	0	2	0	0	3	5_
2018-19	4	2	2	0	0	10	12	4	0.500	1	I	0	0	5_	6	1	1	0	0	5_	6
2019-20	4	2	2		0	10	13	4	0.5	1	1		0	5	7	<u> 1</u>	1		0	5_	6
2020-21	10	6	4		0	33	2	12	0.69	2	3		0	16	20	4	1		0	17	9
2021-22	4	4	0		0	9	/	8	1	2	0		0	4	4	2	0		0	5_	3
2022-23	3	2	1		0	11	10	4	0.667	1	1		0		8	1	0		0	4	2
2023-24	4	0	4	0	0	7	21	0	0.000	0	2	0	0	4	7	0	2	0	0	3	14
1979-2024	269	137	98	19	15	950	861	308	0.572	77	45	7	6	504	406	60	53	12	9	446	455

EDMONTON OILERS VS VANCOUVER CANUCKS

2023-24 RESULTS & STATISTICS

AT EDMONTON 13 Apr '24 14 Oct '23		SCORE @ EDM 1 @ EDM 3					IING G Pius S ım Laf	Suter	AT VANCO 06 Nov '23 11 Oct '23	3	EDM 2 (EDM 1 (_				Bro	ING Good Book Book Book	eser
14 001 25	VAIN 4 (@ EDIVI 3)			Sa	IIII Lai	ierty	11 001 23		EDIVI 1 (w vaiv o				DIC	JCK DU	3561
OILERS	GP	G	Α	Р	+/-	PIM	PP	SH	CANUCKS		GP	G	Α	Р	+/-	PIM	PP	SH
Leon Draisaitl	4	3	1	4	-2	16	1	0	Quintin Hu	ghes	4	1	7	8	5	0	0	0
Ryan Nugent-Hopkins	4	1	2	3	-1	0	1	0	Brock Boes	-	4	6	1	7	3	0	3	0
Connor McDavid	3	1	2	3	-4	6	1	0	Jonathan N	Miller	4	2	5	7	3	6	2	0
Evander Kane	4	1	1	2	-7	2	0	0	Elias Pette	rsson	4	1	6	7	3	0	1	0
Evan Bouchard	4	0	2	2	-6	2	0	0	Nils Hoglar	nder	4	2	2	4	4	2	0	0
Mattias Ekholm	3	1	0	1	-3	2	1	0	Sam Laffer	ty	4	2	2	4	5	0	0	0
Warren Foegele	4	0	1	1	-4	0	0	0	Filip Hrone	•	4	0	4	4	6	4	0	0
Zach Hyman	4	0	1	1	-2	4	0	0	Dakota Jos		4	2	1	3	3	11	0	0
Darnell Nurse	4	0	1	1	-2	4	0	0	Andrei Kuz		3	1	2	3	2	0	1	0
Connor Brown	3	0	1	1	-2	0	0	0	Pius Suter		4	2	0	2	2	0	0	0
Sam Gagner	1	0	1	1	0	0	0	0	Conor Garl		4	1	1	2	3	2	0	0
Cody Ceci	4	0	0	0	-1	0	0	0	Tyler Myers		4	0	2	2	6	4	0	0
Dylan Holloway	4	0	0	0	-3	2	0	0	Jack Studr		1	1	0	1	1	0	0	0
Brett Kulak	4	0	0	0	-5	2	0	0	Ian Cole	nona –	4	0	1	1	2	4	0	0
Ryan McLeod	4	0	0	0	-3	0	0	0	Phillip Di G	iusenne	3	0	1	1	2	2	0	0
Vincent Desharnais	3	0	0	0	-2	7	0	0	Noah Juuls		2	0	1	1	0	2	0	0
Mattias Janmark-Nylen	3	0	0	0	-2	0	0	0	Elias Lindh		1	0	1	1	1	0	0	0
Derek Ryan	3	0	0	0	-1	0	0	0	Nikita Zado		1	0	1	1	1	0	0	0
Philip Broberg	2	0	0	0	-3	0	0	0	Anthony B		3	0	0	0	1	2	0	0
Sam Carrick	1	0	0	0	1	0	0	0	Akito Hiros		2	0	0	0	0	0	0	0
Adam Erne	1	0	0	0	0	0	0	0	Ilya Mikhey		2	0	0	0	0	0	0	0
James Hamblin	1	0	0	0	0	0	0	0	Carson Sou		2	0	0	0	3	0	0	0
Adam Henrique	1	0	0	0	-1	0	0	0	Theodor Bl	•	1	0	0	0	0	0	0	0
Raphael Lavoie	1	0	0	0	0	0	0	0	Mark Fried		1	0	0	0	-1	0	0	0
•	1	0	0	0	-3	0	0	0	Vasily Pod		1	0	0	0	-1	0	0	0
Corey Perry	1	U	U	U	-3	U	U	U	Vasily Pour	KUIZIII	1	U	U	U	U	U	U	U
OILERS GOALTENI	DERS	GP		М	IN		W-L	-OT	GA	SA	S	SV		GAA			SV%	
Stuart Skinner		4		20)9		0-	3-0	16	94	7	'8		4.60			.830	
Jack Campbell		1		2	27		0-	1-0	4	16	1	2		8.73			.750	
CANUCKS GOALTE	NDFRS	GP		М	IN		W-L	-OT	GA	SA	S	SV.		GAA			SV%	
Thatcher Demko		2)8			0-0	3	65		2		1.67			.954	
Casey DeSmith		3			32			0-0	4	78		'4		1.82			.949	
GOALS BY PERIOD	1	2	<u> </u>	3	3	ОТ	TO	OTAL	SHOTS BY	PERIOD	1	2		3	<u> </u>	ОТ	ΤΩ	TAL
Oilers	2	5		(0		7	Oilers		48	53		42		0		143
Canucks	8	6			7	0		21	Canucks		34	46		31		0		111
POWERPLAY			DD4	r		тт		DCT	DEMALTY	VII LINO			_	ov.	-	cn.		OCT.
			PP			TT 16		PCT.	PENALTY I	NILLING				PK		SH 17		PCT.
Oilers				4 7		16		25.0	Oilers					10		17		8.8
Canucks				/		17	4	41.2	Canucks				1	12		16	/	5.0



VEGAS GOLDEN KNIGHTS

T-MOBILE ARENA | 3780 S. Las Vegas Blvd. | Las Vegas, NV 89158

0: 702-692-1600 | Website: www.nhl.com/goldenknights Twitter: @GoldenKnights | Arena Capacity: 17,367

2024-25 GAMES VS VEGAS

AT EDMONTON - Nov. 6, Dec. 14 AT VEGAS-Dec. 3, Apr. 1

			ın		OT.	^	D١	
	 IK.	D	IK	ы	CT	u	ĸ	Y
v	 _	$\boldsymbol{\nu}$	ш,	_	~ .	v		

General Manager	
Asst. General Manager	•
Head Coach	
Assistant Coaches	
Video Coach	, , , , , , , , , , , , , , , , , , , ,

EDMONTON OILERS VS VEGAS GOLDEN KNIGHTS

YEARLY RE	COR	D 201	7-18	TO 2	2023-2	24					AT	EDMO	NTON					AT V	EGAS		
SEASON	GP	W	L	T	OTL	GF	GA	PTS	PCT.	W	L	Т	OTL	GF	GA	W	L	T	OTL	GF	GA
2017-18	4	3	1	0	0	16	11	6	0.750	2	0	0	0	12	5	1	1	0	0	4	6
2018-19	4	1	3	0	0	9	16	2	0.250	1	1	0	0	5	7	0	2	0	0	4	9
2019-20	3	1	1		1	6	8	3	0.5	0	0		1	2	3	1	1		0	4	5
2020-21										DID	NOT	PLAY									
2021-22	4	3	1		0	12	9	6	0.75	1	1		0	4	4	2	0		0	8	5
2022-23	4	3	0		1	18	14	7	0.875	1	0		1	7	7	2	0		0	11	7
2023-24	3	2	1	0	0	10	8	4	0.667	2	0	0	0	9	5	0	1	0	0	1	3
2017-2024	22	13	7	0	2	71	66	28	0.636	7	2	0	2	39	31	6	5	0	0	32	35

EDMONTON OILERS VS VEGAS GOLDEN KNIGHTS

2023-24 RESULTS & STATISTICS

AT EDMONTON 10 Apr '24 28 Nov '23 **	VGK 1 @		5			WINN Matti Conno	as Ekl	holm	AT VEGAS 06 Feb '24		EDM 1 @	SCOR VGK			Chai	WINN ndler S	ING G tepher	
OILERS	GP	G	Α	Р	+/-	PIM	PP	SH	GOLDEN K	NIGHTS	GP	G	Α	Р	+/-	PIM	PP	SH
Connor McDavid	2	2	2	4	-1	2	0	1	Nicolas Ro	V	2	1	2	3	2	0	0	0
Leon Draisaitl	3	1	2	3	1	0	1	0	Keegan Ko		3	2	0	2	1	0	0	1
Cody Ceci	3	1	1	2	1	0	0	0	Michael Ar		3	1	1	2	1	0	0	0
Mattias Ekholm	3	1	1	2	0	0	0	0	William Ka	rlsson	3	1	1	2	1	0	0	0
Zach Hyman	2	1	1	2	-1	0	0	0	Chandler S	tephenson	2	1	1	2	1	0	0	0
Ryan McLeod	3	0	2	2	1	0	0	0	Mark Stone		2	1	1	2	0	0	0	0
Ryan Nugent-Hopkins	3	0	2	2	-2	0	0	0	Paul Cotte		3	0	2	2	-1	0	0	0
Mattias Janmark-Nylen	3	1	0	1	-2	0	0	0	Ben Hutto		1	1	0	1	0	0	0	0
Evander Kane	3	1	0	1	-2	4	1	0		udy-Marchess	ault 3	0	1	1	1	0	0	0
Dylan Holloway	2	1	0	1	3	2	0	0	Zach White		3	0	1	1	-4	0	0	0
Sam Gagner	1	1	0	1	0	0	0	0	Jack Eiche		2	0	1	1	-1	4	0	0
Evan Bouchard	3	0	1	1	1	2	0	0	Kaedan Ko		2	0	1	1	1	2	0	0
Vincent Desharnais	3	0	1	1	0	0	0	0	Alex Pietra		2	0	1	1	3	0	0	0
Darnell Nurse	3	0	1	1	0	2	0	0	Noah Hani	_	1	0	1	1	1	0	0	0
Corey Perry	2	0	1	1	2	0	0	0	Ivan Barba		3	0	0	0	-1	0	0	0
James Hamblin	1	0	1	1	0	0	0	0	Nicolas Ha		3	0	0	0	2	2	0	0
Connor Brown	3	0	0	0	0	0	0	0	Brett How	-	3	0	0	0	0	0	0	0
Warren Foegele	3	0	0	0	-3	2	0	0	Brayden M		3	0	0	0	0	2	0	0
Brett Kulak	3	0	0	0	-1	0	0	0	Brendan B		2	0	0	0	-1	0	0	0
Derek Ryan	2	0	0	0	0	0	0	0	Alec Marti		2	0	0	0	-1	0	0	0
Sam Carrick	1	0	0	0	0	0	0	0	William Ca		1	0	0	0	2	2	0	0
Adam Erne	1	0	0	0	0	2	0	0	Pavel Doro		1	0	0	0	-2	0	0	0
Adam Henrique	1	0	0	0	0	0	0	0	Tomas Her		1	0	0	0	-2	0	0	0
Addin Henrique	-	Ü	U	U	Ü	U	Ü	U	Anthony M		1	0	0	0	-2	0	0	0
									Jonas Ron		1	0	0	0	0	0	0	0
									Shea Theo		1	0	0	0	-1	2	0	0
OILERS GOALTEND	ERS	GP 3			IN 83			0T ·1-0	GA 7	SA 70	S			GAA 2.29			SV % .900	
GOLDEN KNIGHTS GO	ALTENDE	RSGP		М	IN		W-L	OT	GA	SA	S	V		GAA			SV%	
Adin Hill		2		12	20		1-	1-0	6	56	5	0		3.00			.893	
Logan Thompson		1		(3 5		0-	0-1	4	34	3	0		3.69			.882	
GOALS BY PERIOD	1	2			3	OT	TO	OTAL	SHOTS BY	PERIOD	1		2	3		OT	TO	TAL
Oilers	3	5			2	0		10	Oilers		27	3		29		1		90
Golden Knights	1	2	2	Ę	5	0		8	Golden Kn	ghts	30	2:	2	16		3		71
DOWEDDI AV			חח	r	,	\TT		DCT	DEMALTY	ZILLING				ov.		СП		DOT.
POWERPLAY			PP		ŀ	ATT 7		PCT.	PENALTY	NILLING			- 1	PK 7	- 1	SH		PCT.
Oilers				2		7		28.6	Oilers	alata.				7		7		0.0
Golden Knights				0		7		0.0	Golden Kni	giils				5		7	/	1.4



WASHINGTON CAPITALS

CAPITAL ONE ARENA | 601 F St. NW | Washington, DC 20004

0: 202-628-3200 | Website: www.nhl.com/capitals | PR Website: www.capitalstoday.com

Twitter: @Capitals | PR Twitter: @CapitalsPR | Arena Capacity: 18,573

2024-25 GAMES VS WASHINGTON

AT EDMONTON – Jan. 21 AT WASHINGTON – Feb. 23

CLUB DIRECTORY

General Manager	Chris Patrick
Asst. General Manager	
Head Coach	
Assistant Coaches	
Video Coach	, , , , , , , , , , , , , , , , , , ,

EDMONTON OILERS VS WASHINGTON CAPITALS

YEARLY RI	ECOR	D 197	9-80	TO 2	2023-2	24					ΔТ	FDMC	NTON				ΔΊ	T WASH	IINGT	ON	
SEASON	GP	W	L	Т	0TL	GF	GA	PTS	PCT.	W	Ĺ	T	OTL	GF	GA	W	L		OTL	GF	GA
1979-80	4	3	ī	Ö	0	22	13	6	0.750	ï	$\bar{1}$	Ö	0	12	8	2	Ō	Ö	0	10	5
1980-81	4	1	2	1	0	14	17	3	0.375	<u>-</u>	0	1	0		5	0	2	0	0	6	12
1981-82	3	2	0	1	0	15	10	5	0.833	1	0	Ō	Ŏ	5	3	1	0	1	0	10	7
1982-83	3	2	Ö	1	0	14	9	5	0.833	1	0	1	0	9	6	ī	ŏ	0	0	5	3
1983-84	3	2	1	Ō	Ö	20	16	4	0.667	1	0	Ō	0	11	3	1	1	0	0	9	13
1984-85	3	1	0	2	0	14	11	4	0.667	Ō	Ö	2	0	6	6	1	Ō	Ö	0	8	5
1985-86	3	Ō	3	0	0	8	15	0	0.000	0	1	0	0	2	5	Ō	2	0	0	6	10
1986-87	3	1	2	0	0	11	13	2	0.333	1	1	0	0	9	8	0	1	0	0	2	5
1987-88	3	1	2	0	0	5	8	2	0.333	1	0	0	0	3	2	0	2	0	0	2	6
1988-89	3	1	2	0	0	9	16	2	0.333	1	1	0	0	6	11	0	1	0	0	3	5
1989-90	3	2	1	0	0	13	11	4	0.333	0	1	0	0	3	4	2	0	0	0	10	7
1909-90	3	0	3	0	0	6	12	0	0.007	0	2	0	0	<u>3</u>	6	0	1	0	0	3	6
																			_		
1991-92	2	0	2	0	0		12	0	0.000	0	1	0	0	5	6	0	1	0	0	2	6
1992-93	2	1	1	0	0	7	6	2	0.500	1	0	0	0	4	2	0	1	0	0	3	4
1993-94	2	0	11	1_	0	4	5	1	0.250	0	1	0	0	2	3	0	0	11	0	2	2
1994-95	_	_	_		_					D NOT PLA	AY	_	_					_			
1995-96	2	0	2	0	0	4	8	0	0.000	0	Ť	0	0	<u>†</u>	2	0	Ţ	0	0	3	6
1996-97	2	2	0	0	0		2	4	1.000		0	0	0	4	1	1	0	0	0	3	1
1997-98	2	1	1	0	0	5	4	2	0.500	1	0	0	0	4	2	0	1	0	0	1_	2
1998-99	2	1	1	0	0	11_	6	2	0.500	1	0	0	0	8	2	0	1	0	0	3_	4
1999-00	1	1	0	0	0	6	2	2	1.000	1	0	0	0	6	2	0	0	0	0	0	0
2000-01	1	0	1	0	0	0	4	0	0.000	0	0	0	0	0	0	0	1	0	0	0	4
2001-02	2	1	1	0	0	6	5	2	0.500	1	0	0	0	4	1	0	1	0	0	2	4
2002-03	1	1	0	0	0	5	3	2	1.000	1	0	0	0	5	3	0	0	0	0	0	0
2003-04	1	0	1	0	0	0	1	0	0.000	0	0	0	0	0	0	0	1	0	0	0	1
2004-05										NOT PLA											
2005-06										D NOT PLA											
2006-07	1	1	0	0	0	4	0	2	1.000	1	0	0	0	4	0	0	0	0	0	0	0
2007-08	1	0	0	0	1	4	5	1	0.500	0	0	0	0	0	0	0	0	0	1	4	5
2008-09	1	1	0	0	0	5	2	2	1.000	0	0	0	0	0	0	1	0	0	0	5_	2
2009-10	1	0	1	0	0	2	4	0	0.000	0	1_	0	0	2	4	0	0	0	0	0	0
2010-11	1	0	1	0	0	0	5	0	0.000	0	0	0	0	0	0	0	1	0	0	0	5
2011-12	1	1	0	0	0	2	1	2	1.000	1	0	0	0	2	1	0	0	0	0	0	0
2012-13									DII	D NOT PLA	AY										
2013-14	2	0	2	0	0	3	8	0	0.000	0	1	0	0	1	4	0	1	0	0	2	4
2014-15	2	2	0	0	0	8	6	4	1.000	1	Ō	0	0	3	2	1	0	Ō	0	5	4
2015-16	2	0	2	0	0	4	8	0	0.000	0	1	0	0	4	7	0	1	Ō	0	0	1
2016-17	2	1	1	0	0	5	3	2	0.500	1	0	0	0	4	1	0	1	0	0	1	2
2017-18	2	Ō	1	Ö	1	3	7	ī	0.250	Ō	1	Ö	0	2	5	Ö	Ō	Ö	1	1	2
2018-19	2	1	ī	Ö	Ō	6	5	2	0.500	1	Ō	Ö	Ö	4	1	0	1	Ö	Ō	2	4
2019-20	1	1	0		0	4	3	2	1	1	0		0	4	3						
2020-21			U		- 0				ווח	NOT PLA					J						
2021-22	2	2	0		0	9	6	4	1	1	0		0	4	3	1	0		0	5	3
2022-23	2	0	2		0	6	8	0	0	0	1		0	2	3	0	1		0	4	5
2023-24	2	2	0	0	0	12	2	4	1.000	1	0	0	0	7	2	1	0	0	0	5	0
1979-2024	83	36	39	6	2	289	280	80	0.482	23	15	4	0	163	127	13	24	2	2	126	153

EDMONTON OILERS VS WASHINGTON CAPITALS

2023-24 RESULTS & STATISTICS

AT EDMONTON 13 Mar '24	WSH 2 (SCOR @ EDM				WINN Za	ING G ich Hy			AT WASHINGTON 24 Nov '23		SCORE EDM 5 @ WSH 0					WINNING G Evander K		
OILERS	GP	G	A	P	+/-	PIM	PP	SH	CA	PITALS	<u> </u>	GP	G	A	P	+/-	PIM	PP	SH
Leon Draisaitl	2	3	4	7	3	0	3	0	Cor	nor Mo	cMichael	2	1	0	1	-1	0	1	0
Connor McDavid	2	1	6	7	3	2	1	0	Ivai	n Miros	hnichenko	1	1	0	1	-1	0	0	0
Zach Hyman	2	3	2	5	3	0	1	0	Ale	x Ovecl	hkin	2	0	1	1	-1	2	0	0
Ryan Nugent-Hopkins	2	1	4	5	2	0	0	0	Ma	x Pacio	retty	1	0	1	1	-1	0	0	0
Evan Bouchard	2	1	2	3	4	0	1	0	Nic	olas Au	ıbe-Kubel	2	0	0	0	-2	0	0	0
Evander Kane	2	1	1	2	2	0	0	0	Joh	n Carls	on	2	0	0	0	-2	2	0	0
Connor Brown	2	1	0	1	1	2	0	0	Nic	Dowd		2	0	0	0	-3	6	0	0
Warren Foegele	2	1	0	1	1	4	0	0	Nic	k Jense	en	2	0	0	0	-2	0	0	0
Vincent Desharnais	2	0	1	1	2	0	0	0	Bed	k Male	enstyn	2	0	0	0	-2	0	0	0
Brett Kulak	2	0	1	1	4	2	0	0		ny Mila		2	0	0	0	0	0	0	0
Ryan McLeod	2	0	1	1	1	2	0	0		Oshie		2	0	0	0	0	2	0	0
Adam Henrique	1	0	1	1	1	0	0	0	Ras	mus Sa	andin	2	0	0	0	-1	0	0	0
Cody Ceci	2	0	0	0	0	0	0	0	Dyl	Dylan Strome		2	0	0	0	0	2	0	0
Mattias Janmark-Nylen	2	0	0	0	-1	0	0	0		Trevor van Riemsdyk		2	0	0	0	-2	0	0	0
Darnell Nurse	2	0	0	0	0	0	0	0	Thomas Wilson		2	0	0	0	-2	2	0	0	
Sam Carrick	1	0	0	0	-1	0	0	0	Ale	Alexander Alexeyev		1	0	0	0	-1	0	0	0
Mattias Ekholm	1	0	0	0	0	2	0	0		Ethan Bear		1	0	0	0	0	0	0	0
Adam Erne	1	0	0	0	1	0	0	0	Joe	Joel Edmundson		1	0	0	0	0	0	0	0
James Hamblin	1	0	0	0	0	0	0	0	Ma	Martin Fehervary		1	0	0	0	-2	0	0	0
Corey Perry	1	0	0	0	-1	0	0	0		Evgeny Kuznetsov		1	0	0	0	-1	0	0	0
Derek Ryan	1	0	0	0	0	0	0	0		Hendrix Lapierre		1	0	0	0	0	0	0	0
Troy Stecher	1	0	0	0	0	4	0	0		hony N	•	1	0	0	0	0	0	0	0
•										ıksei Pı		1	0	0	0	-1	0	0	0
OILERS GOALTENDERS Stuart Skinner		GP 2			II N 20		W-L 2-	. -0T -0-0	G	\ 2	SA 50		SV 48		GAA 1.00			SV % .960	
CAPITALS GOALTI Charlie Lindgren	ENDERS	GP 1			I IN 59		W-L	- OT -1-0	G/	\ 5	SA 35		SV 30		GAA 5.05			SV % .857	
Darcy Kuemper		1			60			1-0	-		37		30		7.02			.811	
GOALS BY PERIOD	1		2		3	ОТ	T	OTAL	CU	OTC DV	PERIOD	1		2		<u> </u>	OT	то	TAL
Oilers	5		5		2	0	10	12	Oile		PERIOD	1 31		2 20	21		0	10	72
Capitals	2		0		0	0		2		oitals		11		21	18		0		50
POWERPLAY			PP	c		ATT		PCT.	DEI	NAITV	KILLING				PK	т	SH		PCT.
Oilers				G 6	F	8		75.0	Oile		MILLING			- 1	8	'	эп 9		88.9
Capitals				1		9		11.1		itals					2		8		25.0
vapitais				1		9	•	11.1	Lar	ภเสเร					۷		0		.J.U



WINNIPEG JETS

CANADA LIFE CENTRE | 300 Portage Ave. | Winnipeg, MB R3C 5S4

0: 204-926-5599 | Website: www.nhl.com/jets | PR Website: www.nhl.com/jets/media

Twitter: @NHLJets | PR Twitter: @WpgJetsPR | Arena Capacity: 15,325

2024-25 GAMES VS WINNIPEG

AT EDMONTON – 0ct. 9, Mar. 20 AT WINNIPEG – Apr. 13

CLUB DIRECTORY

General Manager	Kevin Cheveldayoff
Asst. General Manager	
Head Coach	
Assistant Coaches Marty Jo	
Video Coach	

EDMONTON OILERS VS WINNIPEG JETS

YEARLY R	YEARLY RECORD 1999-00 TO 2023-24 AT EDMONTON AT WINNIPEG																				
				_				D=0		***	AI	FDMC			•		. '	AT WIN		-	
SEASON	GP	W	L	T	OTL	GF	GA	PTS	PCT.	W	L	I	OTL	GF	GA	W	L		OTL	GF	GA
1999-00	2	2	0	0	0	8	4	4	1.000	1	0	0	0	5	4	1	0	0	0	3	0
2000-01	1	0	1	0	0	1	3	0	0.000	0	1	0	0	1	3	0	0	0	0	0	0
2001-02	1	0	1	0	0	2	3	0	0.000	0	0	0	0	0	0	0	1	0	0	2	3
2002-03	2	1	0	1	0	6	3	3	0.750	0	0	1	0	3	3	1	0	0	0	3	0
2003-04	1	1	0	0	0	5	1	2	1.000	1	0	0	0	5	1	0	0	0	0	0	0
2004-05									DII	D NOT PLA	Υ										
2005-06									DII	D NOT PLA	Y										
2006-07	1	1	0	0	0	5	1	2	1.000	1	0	0	0	5	1	0	0	0	0	0	0
2007-08	1	1	0	0	0	4	2	2	1.000	0	0	0	0	0	0	1	0	0	0	4	2
2008-09	1	0	0	0	1	3	4	1	0.500	0	0	0	1	3	4	0	0	0	0	0	0
2009-10	1	0	1	0	0	2	3	0	0.000	0	0	0	0	0	0	0	1	0	0	2	3
2010-11	1	1	0	0	0	5	3	2	1.000	1	0	0	0	5	3	0	0	0	0	0	0
2011-12	1	1	0	0	0	5	3	2	1.000	0	0	0	0	0	0	1	0	0	0	5	3
2012-13									DII	D NOT PLA	Y										
2013-14	3	1	1	0	1	12	10	3	0.500	1	1	0	0	10	7	0	0	0	1	2	3
2014-15	3	0	1	0	2	7	12	2	0.333	0	1	0	0	1	4	0	0	0	2	6	8
2015-16	3	2	0	0	1	6	4	5	0.833	1	0	0	1	4	3	1	0	0	0	2	1
2016-17	3	3	0	0	0	12	5	6	1.000	1	0	0	0	3	2	2	0	0	0	9	3
2017-18	3	0	3	0	0	5	14	0	0.000	0	2	0	0	2	10	0	1	0	0	3	4
2018-19	3	1	1	0	1	12	13	3	0.500	0	1	0	0	3	4	1	0	0	1	9	9
2019-20	3	1	1		1	5	6	3	0.5	1	1		0	5	6	0	0		1	0	0
2020-21	9	7	2		0	34	22	14	0.778	3	1		0	14	11	4	1		0	20	1
2021-22	3	2	1		0	7	8	4	0.667	1	0		0	1	1	1	1		0	6	7
2022-23	3	1	2		0	12	12	2	0.333	1	1		0	7	5	0	1		0	5	7
2023-24	3	2	0	0	1	9	7	5	0.833	0	0	0	1	2	3	2	0	0	0	7	4
1979-2024	52	28	15	1	8	167	141	65	0.625	13	9	1	3	79	74	15	6	0	5	88	67
WPG 2011-202	4 40	21	12	0	7	126	114	49	0.613	9	8	0	2	52	55	12	4	0	5	74	59
ATL 1999-2011	12	7	3	1	1	41	27	16	0.667	4	1	1	1			3	2	0	0		

^{*} Franchise located in Atlanta from 1999-00 to 2010-11. Moved to Winnipeg for 2011-12 season.

EDMONTON OILERS VS WINNIPEG JETS

2023-24 RESULTS & STATISTICS

AT EDMONTON 21 Oct '23 *	WPG 3 @	SCOR EDM				WINN Mark	ING G Sche		AT WINNIPEG 26 Mar '24 * 30 Nov '23		EDM 4 @ EDM 3 @						ING G ch Hy n Drai	man
OILERS	GP	G	Α	Р	+/-	PIM	PP	SH	JETS		GP	G	Α	Р	+/-	PIM	PP	SH
Connor McDavid	3	0	5	5	0	2	0	0	Mark Scheifele	9	3	1	2	3	-1	0	0	0
Leon Draisaitl	3	2	2	4	0	2	1	0	Kyle Connor		3	0	3	3	-1	0	0	0
Darnell Nurse	3	2	0	2	1	7	0	0	Joshua Morris	sev	3	1	1	2	-1	4	1	0
Evan Bouchard	3	1	1	2	0	0	1	0	Neal Pionk		3	0	2	2	0	2	0	0
Zach Hyman	3	1	1	2	1	2	0	0	Mason Appleto	on	3	1	0	1	0	4	0	0
Ryan McLeod	3	1	1	2	1	0	0	0	Brenden Dillor		3	1	0	1	1	12	0	0
Ryan Nugent-Hopkins	3	1	1	2	0	6	1	0	Vladislav Nam	estnikov	3	1	0	1	1	0	0	1
Cody Ceci	3	0	2	2	2	0	0	0	Cole Perfetti		3	1	0	1	-2	0	1	0
Connor Brown	3	1	0	1	0	4	0	0	Sean Monahar	1	1	1	0	1	1	0	0	0
Mattias Ekholm	3	0	1	1	0	0	0	0	Morgan Barroi		3	0	1	1	-1	0	0	0
Warren Foegele	3	0	1	1	-1	0	0	0	Dylan DeMelo		3	0	1	1	-1	0	0	0
Mattias Janmark-Nylen	3	0	1	1	2	4	0	0	Nikolaj Ehlers		3	0	1	1	0	4	0	0
Vincent Desharnais	3	0	0	0	-1	0	0	0	Alex lafallo		3	0	1	1	-2	0	0	0
Evander Kane	3	0	0	0	0	9	0	0	Adam Lowry		3	0	1	1	-1	0	0	0
Brett Kulak	3	0	0	0	0	2	0	0	Nino Niederre	iter	3	0	0	0	0	0	0	0
Derek Ryan	3	0	0	0	1	0	0	0	Nate Schmidt		3	0	0	0	-1	0	0	0
Philip Broberg	1	0	0	0	0	0	0	0	Dylan Samber	g	2	0	0	0	1	2	0	0
Sam Gagner	1	0	0	0	0	0	0	0	David Gustafsson		1	0	0	0	0	0	0	0
James Hamblin	1	0	0	0	0	0	0	0	Axel Jonsson-Fjallby		1	0	0	0	0	0	0	0
Adam Henrique	1	0	0	0	-1	0	0	0	Rasmus Kupar	i	1	0	0	0	0	0	0	0
Dylan Holloway	1	0	0	0	0	0	0	0	Logan Stanley		1	0	0	0	0	5	0	0
Corey Perry	1	0	0	0	0	5	0	0	Tyler Toffoli		1	0	0	0	0	0	0	0
									Gabriel Vilardi		1	0	0	0	0	2	0	0
OILERS GOALTENDI Stuart Skinner	ERS	GP 3			IN 85		W-L 2-	0T -0-1	GA 7	SA 78	S 7			GAA 2.27			SV % .910	
JETS GOALTENDER: Connor Hellebuyck	S	GP 3			I N 84		W-L 1-	0T ·1-1	GA 8	SA 120	S 11			GAA 2.61			SV % .933	
GOALS BY PERIOD Oilers	1 2		2 2		3 4	OT 1	TO	OTAL 9	SHOTS BY PE	RIOD	1 41	2 33		3 42		ОТ 5		OTAL 121
Jets	2		2		2	1		7	Jets		27	27		19		5		78
POWERPLAY			PP	 G	Α	\TT		PCT.	PENALTY KILI	LING			Р	·Κ	T	SH		PCT.
Oilers				3		10		30.0	Oilers	-				.1		13		34.6
Jets				2		13		15.4	Jets					7		10		70.0

EDMONTON OILERS YEARLY AFFILIATES

SEASON	TEAM	LEAGUE	GENERAL MANAGER	HEAD COACH
1979-80	Houston Apollos	CHL	Al Rollins	Al Rollins
1980-81	Wichita Wind	CHL	Larry Gordon	Ace Bailey
1981-82	Wichita Wind	CHL	Larry Gordon	John Muckler
1982-83	Moncton Alpines	AHL	Doug Messier	Doug Messier
1983-84	Moncton Alpines	AHL	Doug Messier	Doug Messier
1984-85	Nova Scotia Oilers	AHL	Larry Kish	Larry Kish
1985-86	Nova Scotia Oilers	AHL	Larry Kish	Larry Kish
1986-87	Nova Scotia Oilers	AHL	Larry Kish	Larry Kish
1987-88	Nova Scotia Oilers	AHL	Dave Andrews	Ron Low
1988-89	Cape Breton Oilers	AHL	Dave Andrews	Ron Low
1989-90	Cape Breton Oilers	AHL	Dave Andrews	Don MacAdam
1990-91	Cape Breton Oilers	AHL	Dave Andrews	Don MacAdam
1991-92	Cape Breton Oilers	AHL	Dave Andrews	Don MacAdam
1992-93*	Cape Breton Oilers	AHL	Dave Andrews	George Burnett
1993-94	Cape Breton Oilers	AHL	Dave Andrews	George Burnett
1994-95	Cape Breton Oilers	AHL	Scott Howson	Peter Mahovlich
1995-96	Cape Breton Oilers	AHL	Scott Howson	Lorne Molleken
1996-97	Hamilton Bulldogs	AHL	Scott Howson	Lorne Molleken
1997-98	Hamilton Bulldogs	AHL	Scott Howson	Lorne Molleken
1998-99	Hamilton Bulldogs	AHL	Scott Howson	Walt Kyle
1999-00	Hamilton Bulldogs	AHL	Scott Howson	Walt Kyle
2000-01	Hamilton Bulldogs	AHL	Scott Howson	Claude Julien
2001-02	Hamilton Bulldogs	AHL	Scott Howson	Claude Julien
2002-03	Hamilton Bulldogs	AHL	Scott Howson	Claude Julien/ Geoff Ward
2003-04	Toronto Roadrunners	AHL	Scott Howson	Geoff Ward
2004-05	Edmonton Road Runners	AHL	Scott Howson	Geoff Ward
2005-06	Hamilton Bulldogs+	AHL	Andre Savard	Don Lever
	Iowa Stars#	AHL	Scott White	Dave Allison
2006-07	Grand Rapids Griffins^	AHL	Bob McNamara	Greg Ireland
	Hamilton Bulldogs*+	AHL	Brian Lewis	Don Lever
	Iowa Stars#	AHL	Scott White	Dave Allison
	Milwaukee Admirals%	AHL	Jon Greenberg	Claude Noel
	Wilkes-Barre/ Scranton Penguins&	AHL	Ray Shero	Todd Richards
2007-08	Springfield Falcons	AHL	Bruce Landon	Kelly Buchberger
2008-09	Springfield Falcons	AHL	Bruce Landon	Jeff Truitt / Rob Daum
2009-10	Springfield Falcons	AHL	Bruce Landon	Rob Daum
2010-11	Oklahoma City Barons	AHL	Bill Scott	Todd Nelson
2011-12	Oklahoma City Barons	AHL	Bill Scott	Todd Nelson
2012-13	Oklahoma City Barons	AHL	Bill Scott	Todd Nelson
2013-14	Oklahoma City Barons	AHL	Bill Scott	Todd Nelson
2014-15	Oklahoma City Barons	AHL	Bill Scott	Todd Nelson/Gerry Fleming
2015-16	Bakersfield Condors	AHL	Bill Scott	Gerry Fleming
2016-17	Bakersfield Condors	AHL	Bill Scott	Gerry Fleming
2017-18	Bakersfield Condors	AHL	Bill Scott	Gerry Fleming
2018-19	Bakersfield Condors	AHL	Craig MacTavish	Jay Woodcroft
2019-20	Bakersfield Condors	AHL	Keith Gretzky	Jay Woodcroft
2020-21	Bakersfield Condors	AHL	Keith Gretzky	Jay Woodcroft
2021-22	Bakersfield Condors	AHL	Keith Gretzky	Jay Woodcroft/Colin Chaulk
2022-23	Bakersfield Condors	AHL	Keith Gretzky	Colin Chaulk
2023-24	Bakersfield Condors	AHL	Keith Gretzky	Colin Chaulk
2024-25	Bakersfield Condors	AHL	Keith Gretzky	Colin Chaulk

AHL Calder Cup Champions

CHL - Central Hockey League AHL - American Hockey League



Shared affiliation with Montreal Canadiens

[#] Shared affiliation with Dallas Stars

[^] Shared affiliation with Detroit Red Wings

[%] Shared affiliation with Nashville

[&]amp; Shared affiliation with Pittsburgh

BAKERSFIELD CONDORS

MEMBER OF THE AHL

PHYSICAL ADDRESS:

Bakersfield Condors Professional Hockey 1001 Truxtun Ave.

Bakersfield, California 93301 TEL: 661-324-PUCK (7825)

Website: www.bakersfieldcondors.com Twitter: @Condors

Facebook: www.facebook.com/bakersfieldcondors


Instagram: @Condors

YouTube: Condors.TV (www.youtube.com/bakersfieldcondors1)

NHL affiliate: Edmonton Oilers ECHL affiliate: Fort Wayne Komets

Arena: Mechanics Bank Arena, opened 1998 - Capacity: 8,751

Ticket office: (661) 324-7825





FORT WAYNE KOMETS

MEMBER OF THE ECHL

PHYSICAL ADDRESS:

Fort Wayne Komets, 1010 Memorial Way, Suite 100

Fort Wayne, IN 46805 TEL: 260-483-0011

Website: www.komets.com Twitter: @FWKomets

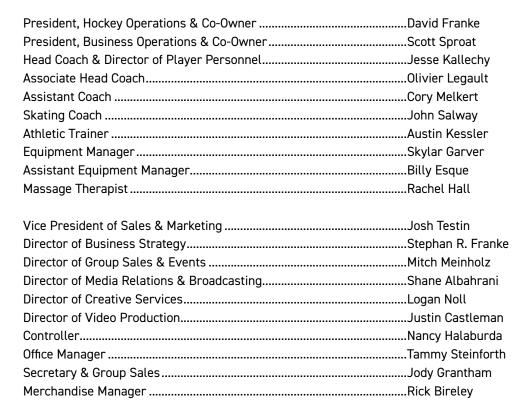
Facebook: https://www.facebook.com/fwkomets YouTube: https://www.youtube.com/user/fwkomets

NHL affiliate: Edmonton Oilers
AHL affiliate: Bakersfield Condors

Arena: Allen County War Memorial Coliseum, opened 1952

Capacity: 13,000

Ticket office: (260) 483-0011





MEDIA INFORMATION

MEDIA ACCREDITATION

All media, photographer and NHL Scout passes issued by the Edmonton Oilers are valid only for the date(s) noted and are non-transferable. Passes may not be used to gain access to Rogers Place or practice facilities for the purpose of obtaining autographs or memorabilia from members of the Edmonton Oilers Hockey Club. The Edmonton Oilers reserve the right to revoke passes at any time. **PASSES MUST BE VISIBLE AT ALL TIMES.**

MEDIA PRESS BOX

The Press Box at Rogers Place is divided into two working areas. On the lower level, you will find the general media area for all reporter, journalists and scouts not involved in play-by-play. Most seats are specifically allocated with appropriate signage, but if there is any confusion, please direct any queries to the Edmonton Oilers communications staff. The upper level of the Press Box is divided into ten separate booths, in which you will find booths for on-air radio and television broadcasts, home and visiting team officials and NHL off-ice officials.

To gain access to the Press Box, there is one stairway entrance and one elevator which is located adjacent to the Media Lounge and will lead you to the west side of the Press Box. You must have a valid pass to enter working areas.

SINGLE GAME MEDIA ACCREDITATION REQUESTS

Requests for media and scouting accreditation should be submitted to Andrew Peard (apeard@edmontonoilers.com) at least 24 hours prior to games or practices. Accreditation will be available for pick up one hour before practices and two hours before games at the Rogers Place Information Desk on 104th Avenue (near the Wayne Gretzky Statue)

MEDIA AND SCOUT ENTRANCE

Rogers Place: Enter through the security checkpoint location next to the Rogers Place Information Desk (104 Avenue, street level)

Practice Arena (RP Downtown Community Arena- DCA): DCA Entrance – (104 avenue, second floor)

Rogers Place is open to the media and scouts at least three hours prior to game time and one hour prior to practices. Practices at the DCA (Downtown Community Arena) are open thirty minutes prior to practices.

PHOTOGRAPHERS

Photography passes are approved by Andy Devlin, Edmonton Oilers Team Photographer (lamedia@telus.net) and those accredited as photo journalists are asked to report to the media workroom at least one hour before the game for individual seat allocation. Andy Devlin will have the final say in terms of seat allocation.

Photographers do not have access to the Press Box.

COMMUNICATIONS

Wireless internet access is available in both the Press Box and media workroom.

Network: ROGERS PLACE PUBLIC No password

Network: RP Visitors Password: Season2425!

OILERS HALL OF FAME / PRESS CONFERENCES

The head coach will be made available to media following all home games and most practices and pre-game skates in the Oilers Hall of Fame, located at street level at the Scotiabank Premium. Media can access this room by using the VIP hallway off the Locker Room corridor. Unless otherwise indicated, most Oilers press conferences will be held in the Oilers Hall of Fame.

OTHER MEDIA SERVICES

The Media Lounge will be open an hour and a half before each game. A media meal is available for accredited media to purchase prior to games. The Media Lounge also functions as a workroom for media with tables and counters prior to, during and after games.

Limited snacks and beverages are offered in the Press Box during the game.

Closed circuit television monitors are located for your convenience throughout the Press Box.

Game statistics will be distributed after each period in the Press Box, while final game sheets will be distributed in the Media Lounge 15 minutes after the game.

For more information, please contact a member of the Hockey Communications Department.

Jamie Cartmell | Edmonton Oilers Hockey Club/ Oilers Entertainment Group | 778-558-0761 | jcartmell@edmontonoilers.com

Andrew Peard | Edmonton Oilers Hockey Club/ Oilers Entertainment Group | 780-262-0090 | apeard@edmontonoilers.com

