

# MEDIA

# GUIDE





2024-2025













## BARNBURNER 2025

# TACOMA





SOUTHERN CALIFORNIA TOYOTA DEALERS
PROUD SPONSOR SINCE 1989




## **2024-25 SEASON**

THE STAFF	All-Time Penalty Shots
Staff Directory 4-7	All-Time Penalty Shots
Ownership	NHL Debuts, Teenagers
Business and Hockey Operations 9-19	All-Time Draft Choices
THE PLAYERS	The Banners
Player Bios	Kings in the Hockey Ha
Players in the System	Kings Hall of Fame
Prospects	
2024 NHL Draft Selections89	MEDIA INFORMATION
	TV/Radio Partners
ALL-TIME RECORDS	Broadcaster, Team Amb
NHL Award Winners 93-94	Spanish Radio Bios
NHL All-Stars	Communications Bios.
Team Award Winners 97-99	NHL Directory
Individual Records 100-102	On Ice Officials
Leaders Year-by-Year	Office Officials
Goaltender Leaders Year-by-Year104	AEG
All-Time Top Ten 105-106	AEG
Season Bests	Crypto.com Arena, Vita
All-Time Hat Tricks 109-110	AEG Community Found
All-Time Shutouts	and Kings Care Found
All-Time Overtime Goal Scorers 114-116	· ·
Overtime Goal Leaders,	AEG Sports
Career Overtime Goal Leaders 116	Ontario Reign
Individual Shootout Records	Bailey/Bavis Tribute

All-Time Penalty Shots For118
All-Time Penalty Shots Against 119
NHL Debuts, Teenagers
All-Time Draft Choices
The Banners
Kings in the Hockey Hall of Fame127
Kings Hall of Fame128
MEDIA INFORMATION
TV/Radio Partners132
Broadcaster, Team Ambassador Bios,
Spanish Radio Bios 133-137
Communications Bios
NHL Directory
On Ice Officials
AEG
AEG146
Crypto.com Arena, Vital Stats 147-150
AEG Community Foundation
and Kings Care Foundation 151-152
AEG Sports
Ontario Reign

For further information on LA Kings' <u>Player</u> and <u>Team All-Time</u> <u>Records</u>, <u>Opponents</u> and <u>Playoffs</u>, please visit <u>LAKings.com/media</u>



The LA Kings organization joins the hockey community in mourning the passing of longtime writer Gann Matsuda.

Gann was a passionate member of the media corps covering the Kings for more than a decade. In addition to being respected at his craft, he was affable and well-liked among his peers and those he worked with.

Gann will always be Frozen Royalty in the LA Kingdom.

#### **EDITORIAL DESIGN & PRODUCTION**

Editor: Justin Cummings
Contributors: Jonathan Kubiak & Shawn May

Contributors: Jonathan Kubiak & Shawn May
Cover Design: LA Kings

Photography: Andrew D Bernstein Associates & Getty Images

Follow the Kings Communications Department on X @LAKingsPR or visit lakings.com/media



2024-2025

## **MEDIA GUIDE**

## THE STAFF

KII/	IGS 2024-25 STAFF DIRECTURY
OWNERSHIP	Owner
EXECUTIVE	President, Alternate Governor . Luc Robitaille Chief Operating Officer, Alternate Governor . Kelly Cheeseman Chief Revenue Officer . Darren Abbott Executive Assistant to President . Kehly Sloane Executive Assistant to Chief Operating Officer . Alicia Briones Office and Family Services Coordinator . Mark Webb
HOCKEY OPERATIONS	Vice President and General Manager      Rob Blake         Assistant General Manager      Nelson Emerson         Senior Advisor to General Manager      Marc Bergevin         Senior Director of Player Personnel      Glen Murray         Senior Director of Hockey Operations      Jake Goldberg         Director, Hockey Operations      Eva Bassett
COACHES	Head CoachJim HillerAssociate CoachD.J. SmithAssistant CoachNewell BrownAssistant CoachDerik JohnsonGoaltending CoachMike BuckleyVideo CoordinatorsSamson Lee, Cole Lussier
PRO SCOUTS	Senior NHL Scout. Rob Laird Pro Scouting Coordinator Dave Torrie NHL Scout Mark Osborne NHL Scout Jason Supryka AHL Scout Eric Weissman AHL Scout/Growth and Inclusion Specialist Blake Bolden AHL Scout Peter White AHL Scout Scott Rex Europe Scout UFA Matjaz Kopitar
AMATEUR SCOUTS	Senior Director of Amateur Scouting
PLAYER DEVELOPMENT	Player Development. Mike Donnelly Player Development Sean O'Donnell Player Development. Jarret Stoll Player Development Matt Grenne Player Development. Jeremy Clark Skating Consultant David Cruikshank Hockey Operations and Prospect Advisor Manon Rheaume
GOALTENDING	Director of Goaltending

nin	IGS SOC4-SS STALL DIVERTOUT
RESEARCH AND DEVELOPMENT	Director, Pro AnalyticsRob VollmanSenior Hockey AnalystHayden SpeakHockey AnalystPaul MarinoData EngineerShane BennettSoftware EngineerAaron Koeppel
MEDICAL AND CONDITIONING	Director, Player Health and Performance. Dr. John Meyer Head Athletic Trainer
EQUIPMENT	Head Equipment Manager.       Darren Granger         Assistant Equipment Manager.       Dana Bryson         Assistant Equipment Manager.       Chris Schornack         Equipment Assistant       Jonathan Villa         Equipment Assistant       Bobby Halfcare
BROADCASTERS	Play-by-Play Announcer         Nick Nickson           Lead Analyst         Jim Fox           Ice-Side Analyst         Daryl Evans           Team Ambassador         Bob Miller           Spanish Radio Play-by-Play Announcer         Francisco. X. Rivera
COMMUNITY RELATIONS AND HOCKEY DEVELOPMENT	Senior Vice President, Community and Hockey Development
FINANCE	Senior Vice President, Finance. Scott Sangrey Controller Joe Rudolf Senior Manager, Finance Yvonne Luong Senior Staff Accountant Madison Mitchell Staff Accountant Elizabeth Bloch Team Finance Consultant Joe Leibfried

HUMAN RESOURCES	Director, Human Resources . Jennifer Zelaya Manager, Human Resources . Sally Chakkou HR Coordinator . Amanda Phou Admin. and Employee Engagement Coordinator . Alyse Pelayo
MARKETING	Vice President, Marketing and Creative Chris Peterson Director, Digital Marketing. Kiley Sullivan Director, Creative Services and Marketing. Matt McElroy Director, Brand Marketing. Michelle Minahen Marketing Campaign Manager Kelsey Lewis Digital Marketing Specialist Kailee Smith Coordinator, Marketing Adam Comuniello
COMMUNICATIONS AND CONTENT	Senior Vice President Communications and Content
OPERATIONS AND STRATEGY	Senior Director, Security
PARTNERSHIP SALES AND ACTIVATION	Chief Operating Officer, Global Partnerships Nick Baker Chief Operating Officer, Global Partnerships Russell Silvers Senior Vice President, Partnership Sales Josh Veilleux Senior Vice President, Partnership Activation . Nam McGrail Vice President, Partnership Sales Scott Emery Senior Director, Partnership Activation . Therese Nguyen

Senior Director, Partnership Sales	
Director, Partnership Development	
Senior Manager, Partnership Sales	Matt Zendejas
Senior Manager, Partnership Sales	Anthony LaFica
Manager, Partnership Activation	Gabrielle Valerio
Account Executive, Partnership Activation	
Sales and Activation Coordinator	
Sales and Activation Coordinator	Noah Mintz

#### **TICKET SALES** AND SERVICE

	ce President les, Services and Operation	าร	. Nate Downer
Senior Di	rector, Membership Service	e	Nick Lamb
VIP Mem	bership Service Manager		Christine Miller
Manager,	Membership Services		Nikki Bonaduce
Senior Ac	count Executive, Members	ship Services	Joe Kang
Account B	Executive, Membership Se	rvice Amanda Caç	gle, JC Torchon
Account E	Executive, Membership Se	rvice Adrian Macias,	, Matt Andrews
Members	hip Sales Representative		Kelly Harris
Coordina	tor, Fan Experience		. Michelle Cho
Senior Ma	anager, Group Sales		Kylie McLogan
	r, Group Sales		
	count Executive, Group Sa		
	Executive, Group Sales		
	les Coordinator		,
	entory Specialist		
	Business Development		
	count Executive, Business		
	Executive, Business Develo	•	
	Executive, Business Develo		
	Development Representati		
	anager, Ticket Sales		
	count Executive, Members		
	Executive, Membership Sal		
	les Account Executive		
Members	hip Sales Representative		. Jack Autricht

#### CRM AND FAN **ENGAGEMENT**

Director, CRM and Email Marketing	Gretchen Kiker
Manager, CRM and Email Marketing	Karina Wilkerson
Database Marketing Coordinator	Brent Gurvis

#### TICKET **OPERATIONS**

Senio	Director, Ticker Operations	Elizabeth Hauck
Direct	or, Ticket Operations	Samantha Lewis
Coord	linator, Ticket Operations	Ryan Van Loo

Crypto.com Arena 1111 South Figueroa Street Los Angeles, CA 90015 213-742-7100

Toyota Sports Performance Center 555 North Nash Street El Segundo, CA 90245 **310-535-4500** 

Building A / AEG Executive Offices 800 W. Olympic Blvd., Suite 305 Los Angeles, CA 90015 213-763-7700

Crypto.com Arena Opened: October, 1999 Seating Capacity: 18,145 (for hockey) Rink Dimensions: 200 feet by 85 feet

Rightsholders:
Televison:
Bally's Sports (select games on KCAL-TV, Ch. 9)
Audio:
ESPN LA' (KSPN 710) /
LA Kings Audio Network
KWKW 1330 AM TU LIGA
(select home games)

Minor League Affiliate: Ontario Reign (AHL); Greenville Swamp Rabits (ECHL)

#### **PHILIP F. ANSCHUTZ**

#### Owner

Philip F. Anschutz assumed ownership of the Los Angeles Kings in October of 1995. Mr. Anschutz is the owner of The Anschutz Corporation, Denver, Colorado. The company's major business interests are in the fields of renewable and natural resources, transportation, real estate development, lodging, entertainment, and communications.



EDWARD P. ROSKI, JR. Owner

As President and Chairman of the Board of one of the oldest and largest privately held real estate companies in the United States, Edward P. Roski, Jr., took over ownership of the Los Angeles Kings with Philip F. Anschutz in October of 1995. Mr. Roski's expertise in real estate development played a key role as he helped lead the L.A. Arena

Company's efforts to create STAPLES Center in Los Angeles.

His company, Southern California-based Majestic Reality Co., was built upon the entrepreneurial vision of his father, Edward P. Roski, Sr., who founded the company in 1948. Majestic, whose corporate offices are in Los Angeles, has long been a top developer in the area, owning 83 million square feet of commercial real estate across the United States.

A graduate of the University of Southern California in 1962 with a Bachelor of Science degree in Finance and Real Estate, Mr. Roski served as an officer in the United States Marines from 1962 to 1966. Ed was raised in Southern California and is a graduate of Loyola High School.

Mr. Roski's other involvements include serving on the Board of Trustees of National Geographic Society and Chairman Emeritus of the Board of Trustees at the University of Southern California.

An avid cyclist and mountain climber, Mr. Roski lives in Los Angeles.

8



**DAN BECKERMAN**President and CEO, AEG and Alternate Governor, Kings

Dan Beckerman is President and Chief Executive Officer of AEG, the world's leading sports and entertainment company, with operations in facilities, music, sports, global partnerships, entertainment districts, ticketing and real estate. On an annual basis, AEG entertains more than 160 million guests, promotes more than 10,000 shows, produces more than 22,000 events and sells more than 50% of all

tickets in the top 10 arenas worldwide.

In addition to his role as President and CEO of AEG, Beckerman represents the LA Kings on the National Hockey League's Board of Governors and the LA Galaxy on Major League Soccer's Board of Governors.

Prior to being named President and CEO in 2013, Beckerman was the Chief Operating Officer and Chief Financial Officer for AEG for more than 15 years. In this capacity, he led the company's day-to-day global operations and oversaw financial planning, budgeting, analysis and reporting for all its divisions. He also was responsible for the financial oversight, long-range planning and financing for AEG's multi-billion-dollar real estate projects such as Crypto.com Arena (Los Angeles, CA), Dignity Health Sports Park (Carson, CA), T-Mobile Center (Kansas City, MO) and Uber Arena (Berlin), as well as its renowned entertainment districts including L.A. LIVE (Los Angeles), The O2 (London) and Uber Platz (Berlin). Because of the success of its pioneering integrated sports and entertainment districts, AEG is credited with revitalizing neighborhoods and communities in some of the world's largest cities.

Beckerman joined AEG in August 1997 as the Chief Financial Officer of the LA Kings, where he oversaw all financial activities for the franchise. Prior to joining AEG, he served as Vice President, Finance for the Los Angeles Clippers. Beckerman began his career as a senior accountant at Arthur Andersen in Los Angeles where he specialized in corporate taxation.

Beckerman received his MBA in Finance from the Anderson School at UCLA, as well as a Bachelor of Arts degree in Economics from UCLA. He serves as the cochairman of the Board of the GRAMMY Museum Foundation and serves on the Board of Advisors of the UCLA Anderson School of Management.

Beckerman lives in Los Angeles with his wife and two daughters.



## **LUC ROBITAILLE**President, Alternate Governor

Luc Robitaille – a member of the Hockey Hall of Fame, the all-time Kings leader in goals and the second-highest goal scoring left wing in NHL history – is in his eighth season as Kings President. He directs and oversees all hockey and business operations.

In April 2017, Robitaille was promoted to President. Robitaille also is an Alternate Governor with the Kings. He is his 18th season overall in the Kings front office after working the previous 10 years

as President, Business Operations. He played 19 seasons in the NHL, including 14 with the Kings.

Since his playing career ended, Robitaille has had a tremendous impact on the Kings

as an executive. For the Kings Business Operations department, revenue has more than doubled as the Kings won their first two Stanley Cups. Additionally, the team enjoyed a record sellout streak of 297 consecutive home games, including 262 straight regular-season contests. The Kings were named the Sports Team of the Year by the Sports Business Journal in 2015.

Robitaille has been a driving force for the growth of hockey in Southern California, launching the Little Kings Learn-to-Play program and the LA Kings High School Hockey League. Robitaille has also helped develop the Kings Care Foundation's principles, values, and strategic direction. He is on the Board of Children's Hospital Los Angeles and Ronald McDonald House, and he and his wife, Stacia, are the co-founders of a non-profit organization, Echoes of Hope.

He has also played a significant role behind organizing such unique events as the 2010 NHL Entry Draft and the 2017 NHL All-Star Game at Crypto.com Arena. In 2014, the Kings hosted the Anaheim Ducks in a regular-season outdoor NHL game at Dodger Stadium in front of 54,099 fans. The Kings played outdoor hockey again in 2015 at Levi's Stadium and in 2020 at the U.S. Air Force Academy and have played overseas on multiple occasions.

Robitaille ranks 13th in overall NHL goal-scoring and 24th in points while playing for the Kings, Penguins, Rangers, and Red Wings, where he won a Stanley Cup in 2002. Among NHL left wingers, Robitaille is second in points (1,394), goals (668), and assists (726). In 1,077 regular season games as a King, Robitaille tallied 557 goals and 597 assists for 1,154 points. With the Kings, he ranks fifth in games played, second in points, first in power-play goals, and fifth in assists.

A ninth-round selection (171st overall) in the 1984 NHL Entry Draft, the Montreal

native became the first Kings player to win the Calder Memorial Trophy in 1987 and was named to the NHL's All-Rookie Team. Later, Robitaille helped lead the Kings to the club's first trip to the Stanley Cup Final in 1993 as he set NHL records for the most goals (63) by a left wing. Robitaille would go on to reach other milestones in a Kings uniform, including his 500th career goal, and saw his No. 20 jersey retired by the Kings. Robitaille was inducted into the Hockey Hall of Fame in 2009, and he has since been named one the NHL's 100 greatest players of all-time.

Luc, 58 (2/17/66), and Stacia have two sons, Steven and Jesse. They reside in Santa Monica.

11



**ROB BLAKE**Vice President and General Manager

Rob Blake, a 2014 Hockey Hall of Fame inductee and two-time Stanley Cup Champion, is in his eighth season as the Kings' Vice President and General Manager and 12th season as an executive with the club. Under Blake's leadership, the Kings have clinched four Stanley Cup Playoff berths (2018, 2022, 2023, 2024) while accumulating a record of 261-213-62 for 584 points in 536 games.

Prior to being named to his current role in 2017, he previously served as the club's Vice President/Assistant General Manager for four seasons, helping the club capture the Stanley Cup in 2014. During this span, he also served as General Manager of the Ontario Reign, the Kings American Hockey League (AHL) affiliate and guided the then-AHL affiliate Manchester Monarchs to the 2015 Calder Cup Championship.

The team's best statistical season under Blake's guidance came in 2022-23 with a record of 47-25-10 and 104 points, marking the sixth time in franchise history the Kings eclipsed the 100-point mark. It also marked the first time since 2013-14 that the Kings earned consecutive playoff berths. On Feb. 13, 2023, Blake became the fastest general manager in franchise history – and fifth Kings GM all-time – to reach 200 regular season wins, doing so in 427 games.

On the ice, Blake played 14 of his 20 NHL seasons with the Kings (1990-01 and 2006-08) after being selected by the club in the fourth round (70th overall) of the 1988 NHL Entry Draft. He served as the Kings captain from 1996-01 and again during the 2007-08 season (six total seasons). In 1993, he helped lead the Kings to the franchise's first Stanley Cup Final appearance and five years later captured the franchise's first Norris Trophy (1998) as the league's best defenseman.

Blake is a two-time winner of the Kings Most Valuable Player Award (1997-98 and 1999-00); a six-time winner of the Kings Outstanding Defenseman Award (1990-91, 1991-92, 1992-93, 1993-94, 1997-98 and 1999-00); a winner of the Most Popular Player Award (1997-98); a winner of the Most Inspirational Award (1997-98); and he is a three-time winner of the Kings Community Service Award (1995-96, 1998-99 and 1900-00).

Blake, who also played with the San Jose Sharks (2008-10) and the Colorado Avalanche (2001-06), made seven trips to the NHL All-Star Game – including four as a King – and captured the Stanley Cup as a player with the Avalanche in 2001. He was also named to the NHL's All-Rookie Team in 1991, the NHL's First All-Star Team in 1998, and the NHL's Second All-Star Team three times. In 1,270 regular-season games, he registered 777 points (240-537=777) and added 73 points (26-47=73) in 146 playoff games to retire as the Kings franchise leader in nearly every defenseman statistical category.

Internationally, the Simcoe, Ontario native represented Team Canada in three Olympic Winter Games (1998, 2002 – gold, 2006), five International Ice Hockey Federation (IIHF) Men's World Championships (1991 – silver, 1994 – gold, 1997 – gold, 1998, 1999) and one World Cup of Hockey (1996 – silver). For his accomplishments, Blake was inducted into the IIHF Hall of Fame as part of the 2018 World Hockey Championship Gold Medal Game in Copenhagen.

Blake played college hockey at Bowling Green State University. He made his NHL debut with the Kings during the 1989-90 season. In January of 2015, he became the sixth former Kings player to have his jersey retired.

Upon retirement as a player, Blake worked in the NHL's Player Safety Department for three years (2010-13). Blake has also served as General Manager of Canada's Men's National Team for the 2014 IIHF Men's World Championship and worked in a Management Staff position on Team Canada's entry in the 2016 World Cup of Hockey.

Rob and his wife, Brandy, live in Manhattan Beach with their children Jack, Brooke and Max.



#### **KELLY CHEESEMAN**

#### **Chief Operating Officer, Alternate Governor**

Kelly Cheeseman serves as Chief Operating Officer (COO) of the Kings and represents the team as an Alternate Governor. In addition, Cheeseman serves as COO for AEG Sports which oversees multiple sports teams and events including the LA Galaxy (five-time MLS

Champions), Ontario Reign (American Hockey League) and Eisbären Berlin of Deutsche Eishockey Liga, where he plays an integral executive role and is a member of that hockey franchise's Board of Directors.

In his 24th year with the organization, Cheeseman's day-to-day role as COO for the Kings includes overseeing the team's various business departments with the goal of maximizing club revenues and growing charitable endeavors. His areas of oversight include Ticket Sales and Service, CRM and Analytics, Marketing, Digital, Game Presentation, Communications and Broadcasting, Hockey Development, Community Relations and Human Resources along with working with AEG Global Partnerships to oversee all sponsorship opportunities for the club.

As part of the senior executive leadership team within the Kings, Cheeseman has played a key role in achieving record organizational success and setting several franchise records in ticket sales, sponsorship and digital metrics. Additionally, the team enjoyed a club-record sellout streak of 297 consecutive home games, including 262 straight regular season contests. In March 2014, he was named to Street and Smith's Sports Business Journal's Forty Under 40 list, and in 2015 the Kings were named the Sports Team of the Year at the Sports Business Journal's Sports Business Awards event

During his tenure at AEG, Cheeseman has been an integral part of the success of numerous highprofile championship teams and events in Los Angeles including championship boxing, tennis, lacrosse, soccer, cycling, track and field, three MLS Cups, two Stanley Cup Championships, two NHL All-Star Games, NHL Entry Draft, 50th Anniversary Celebration, NHL Premiere in Europe and three outdoor NHL Games. In recent years, the Kings made more history by playing the first NHL games in China and Australia. Cheeseman was also a driving force behind Keck Medicine of USC and Meyer Institute of Sport joining the LA Kings Off-Ice Training Center at Toyota Sports Performance Center in El Segundo.

In the community, Cheeseman has been an active board member with both the Kings Care and LA Galaxy Foundations. He helped lead the Kings Care Foundation's five-year pledge to

Children's Hospital Los Angeles (CHLA) that includes a \$1,000,000 commitment to the LA Kings Bloodmobile; the Foundation's five-year, \$500,000 commitment to CHLA's Blood Donor Center; and a \$1,000,000 commitment to the YMCA Metro Los Angeles to implement ball hockey in all 26 locations. Additionally, Cheeseman played a leading role in the Kings' \$1,000,000 donation to Camp Ronald McDonald for Good Times to fund the construction of the Dining Hall and Activity Center in Mountain Center.

In conjunction with the Kings, Cheeseman serves on the following boards: Discovery Cube Los Angeles, Los Angeles Metro YMCA Board, Redondo Beach Police Foundation and the LA Sports and Entertainment Committee. Among the many highlights is the Kings Care Foundation's partnership with Discovery Cube Los Angeles which in 2015 introduced a \$2.5-million Science of Hockey exhibit: a highly interactive, educational and science-based 3,000-plus square foot permanent wing of the museum based in the Hansen Dam Recreational Area.

Before joining the Kings and AEG, Cheeseman worked for the Rancho Cucamonga Quakes (California League) as Marketing Manager with a focus on Marketing and Ticket Sales. A graduate of Northwood University in West Palm Beach, Florida, Cheeseman earned a Bachelor of Arts degree in Marketing Management in 2000. At Northwood, he minored in Advertising and MIS. In 1996, he attended Seton Hall University in South Orange, New Jersey. In school, Cheeseman served as Senior Class President; was a Member of the Men's Varsity Baseball Team at both universities; was the 2000 Student Athlete of the Year (Northwood University) and was a member of Who's Who in College Students in North America in 2000.

Kelly and his wife, Andrea, reside in Redondo Beach with their daughters, Emma and Maisie.



#### **NELSON EMERSON** Assistant General Manager

Nelson Emerson begins his third season as Assistant General Manager and 21st as an executive on the Kings Hockey Operations Staff.

Most recently, Emerson served as Director of Player Personnel, a role he held since 2018. Prior to that, Emerson spent 10 years in the Player Department, during which time the Kings twice captured the Stanley Cup (2012, 2014) while also reaching the Western Conference Final in 2013. Emerson was originally named to the coaching staff on July 10, 2006, and spent two seasons as an Assistant Coach (2006-08) after serving as a Coaches Aide in 2003-04.

A native of Hamilton, Ontario, Emerson appeared in 771 career games, including 124 with the Kings from 2000-02, and recorded 488 points (195-293) overall. Originally selected by the St. Louis Blues in the third round (44th overall) of the 1985 NHL Entry Draft, the forward also had 22 points (7-15) in 40 playoff games.

Emerson, 57 (8/17/67), was a two-time All-American, a three-time CCHA All-Star, a finalist for the Hobey Baker Award three times (1988-90), and a teammate of Rob Blake while at Bowling Green State University of the Central Collegiate Hockey Association (CCHA). He remains the school's all-time leading scorer with 294 points. He also finished as the CCHA's all-time leading scorer and is seventh on the NCAA's all-time points list.

Nelson and his wife, June, reside in Manhattan Beach with their four children: daughters Mackenzie and Madelyn, and sons, Quinn and Blake.



## MARC BERGEVIN Senior Advisor to the General Manager

Marc Bergevin enters his third full season as Senior Advisor to the General Manager with the LA Kings after being named to the position on Jan. 9, 2022.

Bergevin joined the Kings after nine years (2012-21) as General Manager of the Montreal Canadiens, where he built the team that advanced to the 2021 Stanley Cup Final against the Tampa Bay Lightning. Prior to Montreal, he spent seven seasons (2005-12) in various positions with the Chicago Blackhawks, winning a Stanley Cup in 2010 as Director of Player Personnel.

Originally selected by Chicago 59th overall in the second round of the 1983 NHL Draft, Bergevin enjoyed a 20-year NHL career as a defenseman with Chicago (1984-88), New York Islanders (1988-90), Hartford Whalers (1990-92), Tampa Bay (1992-95; 2003), Detroit Red Wings (1995-96), St. Louis Blues (1996-2000; 2001-02), Pittsburgh Penguins (2000-01, 2002-03 and 2003-04) and Vancouver Canucks (2004). He earned 181 points (36-145=181) and 1,090 PIM in 1,191 career regular-season games and added nine points (3-6-9) and 52 PIM in 80 Stanley Cup playoff contests.

A native of Montreal, Quebec, Bergevin is a two-time Calder Cup (AHL) winner with the Springfield Indians (1990, 1991) and earned a gold medal with Canada at the 1994 IIHF Men's World Championship. He played his junior hockey with the Chicoutimi Saquenéens, recording 76 points (13-68=76) in 136 QMJHL games.



## **GLEN MURRAY**Senior Director of Player Development

Glen Murray enters his ninth season with the Kings Player Development Department and third in his role as Senior Director of Player Personnel.

Murray, who played for the Kings for parts of six seasons (1996-2002), first joined the organization's front office in 2011-12 as a part-time consultant before formally joining the Player Development department in 2016-17.

A native of Halifax, Nova Scotia, Murray played 16 seasons in the NHL. In 1,009 regular-season NHL games, he registered 651 points (337-314=651) with Los Angeles, the Boston Bruins (1992-95; 2001-08) and Pittsburgh Penguins (1995-97). He also played in 94 postseason games where he recorded 42 points.

A two-time All-Star, Murray recorded a career-best campaign in 2002-03 with 44 goals, 48 assists and 92 points in 82 games. He scored as many as 28 goals in a season five different times, including a team-high 29 goals with the Kings during the 1997-98 season. His 41 goals in 2001-02 were second-most in the NHL.

Glen and his wife Katie have three children: Parker, Hunter and Payton.



#### JAKE GOLDBERG Senior Director, Hockey Operations

Jake Goldberg enters his fourth season with the organization after spending four years (2017-20) with the Arizona Coyotes. Among his responsibilities as Senior Director, Hockey Operations, Goldberg is involved with negotiating player contracts, overseeing the salary cap, preparation for arbitration and other matters pertaining to the NHL's Collective Bargaining Agreement (CBA). Jake also works with the Research & Development and Goaltending Department to align their strategy with the team's goals.

Prior to his time in Arizona, Goldberg was with the London Knights (OHL) for four seasons in multiple capacities, including Assistant Director of Scouting and then Assistant General Manager and Director of Analytics, winning the Memorial Cup and OHL Championship in 2016.

The Toronto native was previously a corporate lawyer at Cassels Brock & Blackwell LLP and served as an Advanced Statistics Consultant with the Tampa Bay Lightning during the 2012-13 season. Goldberg received his business degree from the Ivey School of Business and his law degree from Western University, where he finished #1 in his graduating class.

Jake and his wife, Carly, reside in Westwood, California, with their two daughters: Shay and Summer.



#### MARK YANNETTI Director of Amateur Scouting

Mark Yannetti is in his 18th season with the Kings and 15th as Director of Amateur Scouting. During the 2006-07 season, he served as a Pro Scout for the Kings before being named to his current position on June 5, 2007.

Since joining the organization, Yannetti and Kings scouting have drafted one Norris Trophy winner (Drew Doughty), two players who have played over 1,000 games (Doughty, Wayne Simmonds), two 30-goal scorers (Adrian Kempe, Tyler Toffoli), and nine Stanley Cup champions,

eight of which did so as an LA King (2012, 2014). Of the 21 players on the Kings 2023-24 seasonopening roster, eight were drafted since Yannetti joined the Kings, including Mikey Anderson, Tobias Bjornfot, Quinton Byfield, Doughty, Kempe, Alex Laferriere, Trevor Lewis and Matt Roy.

Prior to the Kings, the native of Boxford, Massachusetts served as an Amateur Scout with the Toronto Maple Leafs beginning in 2004. He also served as Pro Scout from 2000-04. Prior to that assignment, he was the Advance Scout of potential opponents for the Stanley Cup Playoffs from 1999-04.

Yannetti became a scout after six seasons of professional hockey. He turned pro after earning Second Team All-America honors from the American Hockey Coaches Association following his senior season at Williams College in 1993-94. The defenseman played three seasons with the Ephs after beginning his collegiate career at Brown University in 1990-91.

Mark, 53 (6/7/71), lives in Boston.



## JIM HILLER Head Coach

Jim Hiller, 55, enters his first full season as Head Coach of the LA Kings. Hiller was originally elevated to Kings interim head coach on Feb. 2, 2024, after serving as an assistant coach over the past two seasons. Hiller made his head coaching debut on Feb. 10 against the Edmonton Oilers to become the 18th different head coach in league history to make their coaching debut with the team that originally drafted them, and the first to do so since Phil Housley (6th overall, 1982 by Buffalo).

In 34 games regular-season games, Hiller led the Kings to a 21-12-1 record for 43 points and a .632 points percentage, the 10th-best points percentage in the league during that time, en route to the club's third consecutive trip to the Stanley Cup Playoffs. Under Hiller's guidance, the Kings were statistically the best home team from the All-Star Break through the end of the regular-season, accumulating a league-leading 14 wins (14-3-1), 29 points and .806 points percentage in 18 games at Crypto.com Arena. The club finished the regular-season winning nine of their last 10 home contests, which included eight consecutive victories on home ice from March 11 through April 13 to mark the team's longest home winning streak since their eight-game run (8-0-0; Oct. 12 – Nov. 13) in the 2010-11 campaign.

Hiller joined the Kings as an assistant coach on July 19, 2022, with 20 years of coaching experience, including the last eight spent in the NHL with the New York Islanders (2019-22), Toronto Maple Leafs (2015-19) and Detroit Red Wings (2014-15). Prior to his NHL coaching debut with Detroit, Hiller spent 12 seasons coaching junior hockey in Canada between the Western Hockey League (WHL) and British Columbia Hockey League (BCHL).

Hiller began coaching in 2002 with the Tri-City Americans (WHL), where he spent two seasons before taking the helm behind the bench of the Alberni Valley Bulldogs (BCHL) during the 2005-06 campaign. Hiller returned to the WHL the following year as head coach of the then-expansion Chilliwack Bruins, leading the Bruins to the playoffs in their first season.

Following three seasons with Chilliwack (2006-09), Hiller returned to Tri-City from 2009-14. During the first season of his second stint with Tri-City, Hiller led the Americans to a division title, conference title and WHL Championship Series appearance. In total, he coached Tri-City to two division titles (2009-10, 2011-12) and five consecutive playoff berths over his five seasons. He was awarded the CHL's Brian Kilrea Award and WHL's Dunc McCallum Award for Coach of the Year for 2011-12, leading Tri-City to a 50-18-2-2 record with 104 points.

A native of Port Alberni, British Columbia, Hiller served as an assistant coach for Team Canada at the 2010 Ivan Hlinka Memorial Tournament in Slovakia, helping guide his home country to its third consecutive championship. Hiller was originally selected by the Kings in the 10th round (207th overall) of the 1989 NHL Entry Draft. In total, Hiller appeared in 40 games for the Kings, recording six goals and 12 points. Hiller suited up for 63 career NHL games, registering eight goals, 12 assists and 20 points.



D.J. SMITH Associate Coach

D.J. Smith, 47, enters his first full season as an Assistant Coach for the LA Kings. Smith joined the organization on Feb. 5, 2024, after serving as the Head Coach of the Ottawa Senators for parts of the last five seasons (2019-24). Smith also served as an assistant coach for the Toronto Maple Leafs (2015-19), spending four seasons behind the bench alongside current Kings Head Coach Jim Hiller before being hired by Ottawa.

Prior to his NHL coaching career, the Windsor, Ontario native spent a decade coaching in the Ontario Hockey League (OHL) between his hometown Windsor Spitfires (2005-12) and Oshawa Generals (2012-15). During his time in Windsor as assistant and associate coach, Smith helped guide the Spitfires to back-to-back J. Ross Robertson Cups (OHL championship) and Memorial Cups in 2009 and 2010 as the best team in the Canadian Hockey League (CHL).

Following his time in Windsor, Smith was named Head Coach of the Oshawa General for three seasons. In that time, Smith accumulated a 135-53-16 record, including a 42-20-6 record in the 2013-14 campaign to earn OHL's Coach of the Year honors. In his third and final season with Oshawa, Smith's squad captured both the J. Ross Robertson Cup and the Memorial Cup.

Smith was drafted in the second round (41st overall) by the New York Islanders in the 1995 NHL Entry Draft. Smith skated in 45 NHL games as a defenseman for the Toronto Maple Leafs (1996-97; 99-00) and Colorado Avalanche (2002-03).



## NEWELL BROWN Assistant Coach

Newell Brown, 62, joins Jim Hiller's staff for his first season with the LA Kings after serving as an assistant coach for the Anaheim Ducks for the last three seasons (2021-24). Brown has been an assistant coach in the NHL since the 1996-97 campaign, beginning with a two-year stint behind the bench for the Chicago Blackhawks.

In total, Brown brings 27 seasons of coaching experience at the NHL level to the Kings, including time with Chicago

(1996-98), the Columbus Blue Jackets (2000-04), Vancouver Canucks (2010-13; 2017-21), Arizona Coyotes (2013-17) and Anaheim Ducks (1998-00; 2005-10; 2021-24) where he helped the club to a Stanley Cup championship in 2007. Under Brown's assistance in Vancouver, the Canucks claimed consecutive President's Trophies in 2010-11 and 2011-12 and a Stanley Cup Finals appearance in 2011.

Prior to coaching in the NHL, the Cornwall, Ontario native coached the Adirondack Red Wings in the American Hockey League (AHL) for four seasons from 1992-96. Brown began his coaching career at his alma mater, Michigan State University, where he helped guide the Spartans to back-to-back regular-season and CCHA tournament titles in 1988-89 and 1989-90 before taking the helm as head coach of the Michigan Tech Huskies.

Brown was selected by the Vancouver Canucks in the eighth round (158th overall) of the 1982 NHL Draft. From 1978-80, he skated two seasons for his hometown Cornwall Royals in the Quebec Major Junior Hockey League (QMJHL) where his four points over five tournament games (4-0-4) helped the Royals capture the 1980 Memorial Cup. Brown went on to register 202 points (73-129=202) in 156 collegiate games for the Spartans. He played one season of professional hockey in 1984-85, splitting times between the Fredericton Express of the AHL and the International Hockey League's (IHL) Muskegon Lumberjacks.



## **DERIK JOHNSON**Assistant Coach

Derik Johnson enters his second season as an assistant coach and seventh with the Kings organization, having previously served as a skills coach and assistant video coach after joining the team in 2018. Prior to his time with the Kings, Johnson served as a video coach for the Bakersfield Condors of the American Hockey League (AHL) during the 2017-18 season where he helped the Condors achieve a 31-27-10 record.

Johnson played collegiate hockey as a defenseman at the University of Minnesota-Duluth (NCAA), tallying 17 points (2-15=17) in 108 games over four seasons. In 2011-12, despite playing only 11 games, Johnson tallied five points (1-4=5), good for 0.45 points-pergame, the second-highest PPG among all freshman skaters behind only forward Caleb Herbert (41 GP, 14-19=33). Johnson helped Minnesota-Duluth to two NCAA tournament appearances in 2011 and 2015.

He went on to play professionally in the ECHL from 2014-17, tallying 29 points (8-21=29) in 129 appearances between the Missouri Mavericks and Reading Royals. In 2015-16, he made his AHL debut, skating in four games with the Springfield Falcons, before returning to Reading for one more season in 2016-17, where he was one of only four skaters on the team to play in at least 70 games and established career-highs in goals (7), assists (12) and points (19).

A native of Pittsburgh, Pa., Derik is the son of former NHL defenseman Jim Johnson, who also served as an NHL assistant coach and played hockey at The University of Minnesota-Duluth for four seasons as well.



#### MIKE BUCKLEY Goaltending Coach

Mike Buckley begins his second season with the Kings after being named goaltending coach on June 9, 2023.

Buckley joined the Kings coaching staff after spending eight seasons (2013-21) with the Pittsburgh Penguins as goaltending development coach (2013-17) and head goaltending coach (2017-21). During his time in Pittsburgh, the organization's goaltenders received accolades at both the NHL and AHL level, including two Stanley Cups (2016, 2017), two NHL All-Star Games (2020, 2022), three All-Rookie Teams

(NHL - 2017, AHL - 2015, 2017), three Harry "Hap" Holmes Memorial Awards as the AHL team with the lowest regular-season goals-against-average (2014, 2015, 2017), one Aldedge "Baz" Bastien Memorial Award as AHL Goaltender of the Year (2015), and one Dudley "Red" Garrett Memorial Award as AHL Rookie of the Year (2015).

The first U.S.-born goaltending coach to win multiple Stanley Cups, Buckley also brings nearly eight seasons of collegiate coaching experience to his role, having spent three seasons (2012-13, 2015-17) as goaltending coach for the University of New Hampshire and five seasons (2007-12) with his alma mater, the University of Massachusetts-Amherst.

In addition to his work with teams, Buckley currently sits as President and Head Instructor at Goaltending Development Services, Inc. in North Andover, Mass., where he trains NHL, AHL, collegiate, junior, high school, prep and youth hockey goaltenders throughout the season and summer months.

A native of Haverhill, Massachusetts, Buckley skated four years (1995-2000) of collegiate hockey at UMass-Amherst before playing five seasons (2000-05) of professional hockey, including three campaigns with the Mississippi Sea Wolves and Gwinnett Gladiators of the ECHL.



## **DR. JOHN MEYER**Director, Player Health and Performance

Dr. John Meyer is in his eighth season as the Director of Player Health and Performance for the Kings. As a clinician, Dr. Meyer has practiced in the Los Angeles community for more than 20 years, specializing in biomechanical movement analysis and its relationship with orthopedic and sports injuries.

Dr. Meyer is the President and CEO of the Meyer Institute of Sport in Los Angeles, which is based at the Toyota Sports Performance Center in El Segundo. He and his team provide physical therapy, biomechanical

movement analysis and preventative sports performance programs to the Kings and a variety of elite professional athletes from the NHL, NFL, NBA, MLB, UFC, USA Volleyball and Track and Field.

Dr. Meyer previously served as the Associate Athletic Director of Sports Science and Performance for the Department of Athletic Medicine at the University of Southern California. His interests in spinal disorders, and upper and lower extremity injuries, have led him to serve as an Adjunct Assistant Professor of Clinical Physical Therapy at the University of Southern California in the Departments of Biokinesiology and Physical Therapy. He frequently lectures throughout the country to physical therapists, doctors and other healthcare practitioners on various topics related to movement disorders and sports performance.

He attained his Doctor of Physical Therapy degree and Orthopedic Residency Certificate from the University of Southern California. Dr. Meyer is a Board-Certified Specialist in Orthopedics.

A native of Hutchinson, Kansas, John resides in Manhattan Beach with his wife, Dr. Lisa Meyer, and their two daughters.



## CHRIS KINGSLEY Head Athletic Trainer

Chris Kingsley begins his 19th season as Head Athletic Trainer with the Kings after being named to his position on August 1, 2006.

With the Kings, Kingsley has been a part of a Western Conference Finals berth (2013), the 2017 NHL All-Star Game and two Stanley Cup championships (2012, 2014) on home ice. On March 6, 2024, Kingsley reached the milestone of his 2,000th game in professional hockey.

Before joining the Kings, he held the same role with the Kings' thenprimary American Hockey League (AHL) affiliate, the Manchester Monarchs, where he had worked since the franchise began play in 2001. Prior to the Monarchs, he spent his first three AHL seasons with the Lowell Lock Monsters.

Internationally, Kingsley also served as an athletic trainer for the United States at the 2016 World Cup of Hockey.

Kingsley graduated from North Adams State College in 1990, earning a Bachelor of Arts degree in Biology with a concentration in Sports Medicine. He also attended Indiana State University, where he earned a Master of Science degree in Athletic Training in 1995.

Chris and his wife, Susan, reside in the South Bay. They have two children, Jonathan and Jaclyn.



DARREN GRANGER Head Equipment Manager

Darren Granger is in his 19th season as Head Equipment Manager with the Kings. He was named to his position on June 1, 2006.

Over nearly two decades with the Kings, Granger has been a part of two Stanley Cup Championships (2012, 2014), a Western Conference Final appearance (2013), as well as two NHL All-Star Games (2015, 2017), with the 2017 contest taking place on home ice. In March 2019, Granger was recognized by the Kings for working his 2,000th NHL game.

Granger arrived in Los Angeles with a great deal of experience. Prior to the Kings, he spent 13 seasons as the assistant equipment manager with the Vancouver Canucks, where he worked the 1998 NHL All-Star Game and in 2004 received the Larry Ashley Award from the British Columbia Hockey Hall of Fame for dedication and spirit toward the game of hockey.

Internationally, the Brandon, Manitoba native has represented Team Canada at several international tournaments, including the 2014 Olympic Winter Games (gold medal), 2016 World Cup of Hockey (championship), four IIHF Men's World Championships (1999, 2006, 2008 – silver medal, 2010) and one IIHF World Junior Championship (1992). This coming February, Granger will serve as Team Canada's Head Equipment Manager for the 2025 Four Nations Tournament in Boston and Montreal.

Prior to joining the Canucks, Granger worked for five years as a trainer for the Brandon Wheat Kings of the Western Hockey League.

Darren lives in Redondo Beach with his wife, Cathy, their daughter, Sadie, and their son, Chase.



**MATT PRICE**Director of Strength and Performance Science

Matt Price is in his 11th season with the LA Kings and his fourth as Director of Strength and Performance Sciences. Price was originally hired by the Kings in September 2014 as Head Strength and Conditioning Coach, a position he held until his promotion in 2021.

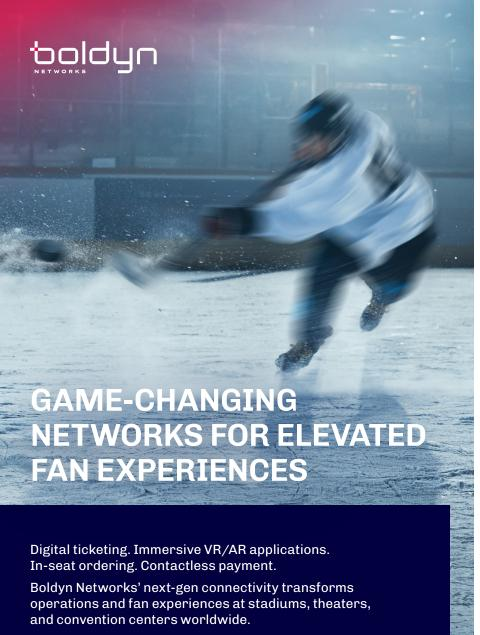
Price brings a wealth of experience to the team's training department. Following his 10-year junior and collegiate hockey career split between the Newmarket Hurricanes (OPJHL), Kingston

Frontenacs (OHL), Sarnia Sting (OHL) and Acadia University (CIAU), he turned his athletic experience and post-graduate education into a successful career as a strength and physiology expert.

Prior to joining the Kings, Price worked for the Canadian Sports Institute Ontario where he served as Lead, Strength and Conditioning for the Institute as well as for Cycling Canada. He had also led Alpine Canada's Strength and Conditioning and Sports Science since 2007, and that group included multiple Olympic and World Championship medals.

In addition to training, the Holland Landing, Ontario native has designed Olympic and professional athlete's health and performance-based supplement programs to support training and competition. He holds an undergraduate degree in Kinesiology (Acadia University) and a master's degree in Kinesiology (University of Calgary).

Matt lives in Marina Del Rey with his wife, Ashley, and their son, Bodin.



Private networks

**boldyn.com** Official DAS infrastructure partner of Crypto.com Arena

Private networks

₩ 5G DAS



2024-2025

## **MEDIA GUIDE**

## THE PLAYERS

## **MIKEY ANDERSON**

## Defense





#### **CAREER HIGHLIGHTS**

#### FIRST NHL GAME:

Feb. 29, 2020 vs. New Jersey

#### FIRST NHL GOAL:

March 9, 2020 vs. Colorado

#### FIRST NHL ASSIST:

Jan. 19, 2021 vs. Colorado

#### MOST POINTS, GAME:

2, 5x's (Last: Jan. 15, 2024 at Carolina)

#### MOST GOALS, GAME:

1, 11x's (Last: March 23, 2024 vs. Tampa Bay)

#### MOST ASSISTS, GAME:

2, 2x's (Last: Jan. 15, 2024 at Carolina)

#### **HIGHEST PLUS/MINUS:**

+4, Nov. 8, 2021 at Toronto

#### HIGHEST TIME ON ICE:

28:54, April 7, 2021 vs. Arizona

#### **MOST SHOTS:**

6, Nov. 11, 2021 at Ottawa

#### LONGEST POINT STREAK:

3 Games, 4x's, (Last: Oct. 24-28, 2023: 1-3=4)

#### **MIKEY ANDERSON**

(MIGH-kee AN-duhr-suhn)

Shoots: Left

Height: 6-0

Weight: 195

**Age:** 25

(May 25, 1999)


Birthplace:

Roseville, Minnesota

**Acquired by Kings:** 

Fourth round (103rd overall) of the 2017

NHL Draft



**2023-24:** Skated in his 200th career NHL game on Oct. 24 vs. Arizona... Recorded his 16th assist of the season on April 6 vs. Vancouver to establish a new single-season career high (15A, 2022-23)... Set career highs in plus/minus (+22) while tying career high in blocked shots (129).

#### LAST AMATEUR CLUB:

Univ. of Minnesota-Duluth, NCAA

**INTERNATIONAL PLAY:** Played for Team USA in the following tournaments: World Junior Championship (2019, 7 GP, 2-3=5, silver medal, captain; 2018, 7 GP, 0-1=1, bronze medal).

	CAREER STATISTICS											
REGULAR SEASON PLAYOFFS												
SEASON	TEAM	LEAGUE	GP	G	Α	PTS	PIM	GP	G	Α	PTS	PIM
2019-20	Los Angeles Kings	NHL	6	1	0	1	0	_	_	_	_	_
2019-20	Ontario Reign	AHL	53	3	12	15	18	-	_	_	_	_
2020-21	Los Angeles Kings	NHL	54	1	10	11	30	-	_	_	_	_
2021-22	Los Angeles Kings	NHL	57	2	6	8	8	7	0	1	1	4
2022-23	Los Angeles Kings	NHL	77	5	15	20	40	6	0	1	1	2
2023-24	Los Angeles Kings	NHL	74	2	16	18	18	5	1	2	3	2
	NHL/KINGS Totals		268	11	47	58	96	18	1	4	5	8

LONGEST GOAL STREAK:

None

LONGEST ASSIST STREAK:

3 Games, 2x's (Last: Oct. 24-28, 2023: 3a)

CAREER

**POWER-PLAY GOALS:** 

1, March 6, 2023 vs. Washington CAREER

SHORT-HANDED GOALS:

None

**CAREER** 

**GAME-WINNING GOALS:** 

4, Last: March 6, 2023 vs. Washington

**CAREER PENALTY SHOTS:** 

None

**CAREER OVERTIME GOALS:** 

None

CAREER SHOOTOUT GOALS/ATTEMPTS:

None

**CAREER PLUS-MINUS:** +52

### **KYLE BURROUGHS**

## **Defense**





#### **CAREER HIGHLIGHTS**

#### FIRST NHL GAME:

April 5, 2021 at Minnesota (with Colorado)

#### FIRST NHL GOAL:

Nov. 19, 2021 vs. Winnipeg (with Vancouver)

#### FIRST NHL ASSIST:

April 7, 2021 at Minnesota (with Colorado)

#### **MOST POINTS, GAME:**

2, 2x's (Last: April 13, 2023 at Arizona; with Vancouver)

#### MOST GOALS, GAME:

1, 5x's (Last: April 11, 2024 at Seattle; with San Jose)

#### MOST ASSISTS, GAME:

2, 2x's (Last: April 13, 2023 at Arizona; with Vancouver)

#### **HIGHEST PLUS/MINUS:**

+4, March 23, 2023 vs. San Jose (with Vancouver)

#### HIGHEST TIME ON ICE:

25:06, March 9, 2023 vs. Ottawa (with San Jose)

#### **MOST SHOTS:**

6, April 11, 2024 at Seattle (with San Jose)

#### **KYLE BURROUGHS**

(KIGHL BUR-ohz)

Shoots: Right

Height: 6-0

Weight: 193


**Age:** 29

(July 12, 1995)

Birthplace:

Vancouver, British Columbia Acquired by Kings:

Via trade from San Jose on June 27, 2024



**2023-24:** Established a new single-season career high in NHL games played, skating in 73 regular season contests for the San Jose Sharks... Skated in his 100th NHL game on Oct. 21 at Nashville... Set new career highs in assists (6) and points (2-6=8) while matching a single-season best two goals from the previous season... Led the Sharks with 233 hits, fourth-most among NHL defensemen...Acquired by the Kings via trade with San Jose on June 27 in exchange for forward Carl Grundstrom.

#### LAST AMATEUR CLUB:

Medicine Hat, WHL

		CARE	ER S	STA	TIS	TIC	S					
			R	EGUL	AR SI	EASO	N		F	LAY	DFFS	
SEASON	TEAM	LEAGUE	GP	G	Α	PTS	PIM	, GI	G	Α	PTS	PIM
2015-16	Missouri Mavericks	ECHL	18	1	6	7	17	-		_	_	_
2015-16	Bridgeport Sound Tigers	AHL	31	2	8	10	30	2	2 1	1	2	4
2016-17	Bridgeport Sound Tigers	AHL	71	3	21	24	116	-		_	_	_
2017-18	Bridgeport Sound Tigers	AHL	75	6	19	25	99	-		_	_	_
2018-19	Bridgeport Sound Tigers	AHL	69	4	11	15	103	!	5 0	3	3	0
2019-20	Bridgeport Sound Tigers	AHL	58	2	6	8	69	-		_	_	_
2020-21	Colorado Avalanche	NHL	5	0	1	1	5	-		_	_	_
2020-21	Colorado Eagles	AHL	11	1	3	4	12	2	2 0	0	0	9
2021-22	Vancouver Canucks	NHL	42	1	4	5	39	-		_	_	_
2022-23	Vancouver Canucks	NHL	48	2	3	5	62	-		_	_	_
2023-24	San Jose Sharks	NHL	73	2	6	8	71	-		_	_	_
	NHL Totals		168	5	14	19	177	Ι-		_	_	

#### LONGEST POINT STREAK:

2 Games, Dec. 7-10, 2023: 0-2=2 (with San Jose)

#### LONGEST GOAL STREAK:

None

#### LONGEST ASSIST STREAK:

2 Games, Dec. 7-10, 2023: 2a (with San Jose)

#### CAREER

**POWER-PLAY GOALS:** 

None

#### CAREER

SHORT-HANDED GOALS: None

#### CAREER

**GAME-WINNING GOALS:** 

1, April 11, 2024 at Seattle (with San Jose)

#### **CAREER PENALTY SHOTS:**

None

#### **CAREER OVERTIME GOALS:**

None

#### CAREER SHOOTOUT GOALS/ ATTEMPTS:

None

**CAREER PLUS-MINUS: -48** 

## QUINTON BYFIELD

#### Center

# 55



#### **CAREER HIGHLIGHTS**

#### FIRST NHL GAME:

April 4, 2021 vs. Anaheim

#### FIRST NHL GOAL:

Jan. 27, 2022 at NY Islanders

#### FIRST NHL ASSIST:

May 5, 2021 at Arizona

#### MOST POINTS, GAME:

3, 4x's (Last: Feb. 10, 2024 vs. Edmonton)

#### MOST GOALS, GAME:

2, 6x's (Last: Feb. 10, 2024 vs. Edmonton)

#### MOST ASSISTS, GAME:

3, Nov. 4, 2023 at Philadelphia

#### **HIGHEST PLUS/MINUS:**

+3, 3x's (Last: Feb. 10, 2024 vs. Edmonton)

#### HIGHEST TIME ON ICE:

22:49, Feb. 29, 2024 at Vancouver

#### **MOST SHOTS:**

8, April 18, 2024 vs. Chicago

#### LONGEST POINT STREAK:

6 Games, Oct. 31 to Nov. 11, 2023: 0-9=9

#### **QUINTON BYFIELD**

(KWIN-tuhn BIGH-feeld)


Shoots: Left Age: 22

Height: 6-5 (Aug. 19, 2003)

**Birthplace:**Weight: 225 Newmarket, Ontario

Acquired by Kings:

First round (2nd overall) of the 2020 NHL Draft



**2023-24:** Established career-highs in games played (80), goals (20), assists (35) and points (55) to become third the LA King in the last 20 years to record 20 goals in a season at age 21 or younger, following Anze Kopitar (32 in 2007-08, 27 in 2008-09 & 20 in 2006-07) and Alex Frolov (24 in 2003-04)... Recorded an assist on Nov. 11 vs. Philadelphia to establish a career-best six-game assist streak (0-9=9), becoming just the fourth skater age 21 or younger in Kings history to establish an assist streak of at least six games... Tallied an assist on March 20 vs. Minnesota for his 50th point (19-31=50) of the season to become the first Kings skater 21 years-of-age or younger to record 50 points in a season since Drew Doughty (16-43=59) in 2009-10... Signed to an five-year contract extension with an AAV of \$6.25M on July 15.

LAST AMATEUR CLUB: Sudbury, OHL

**INTERNATIONAL PLAY:** Played for Team Canada at the following tournaments: World Junior Championship (2021, 7 GP, 2-5=7, plus-7, silver medal), (2020, 7 GP,

0-1=1, gold medal).

	CAREER STATISTICS											
REGULAR SEASON PLAYOFFS												
SEASON	TEAM	LEAGUE	GP	G	Α	PTS	PIM	GP	G	Α	PTS	PIM
2018-19	Sudbury Wolves	OHL	64	29	32	61	38	8	3	5	8	16
2019-20	Sudbury Wolves	OHL	45	32	50	82	44	_	-	_	_	_
2020-21	Los Angeles Kings	NHL	6	0	1	1	2	-	. —	_	_	_
2020-21	Ontario Reign	AHL	32	8	12	20	24	1	0	0	0	0
2021-22	Los Angeles Kings	NHL	40	5	5	10	20	2	0	0	0	4
2021-22	Ontario Reign	AHL	11	4	2	6	10	-	-	_	_	_
2022-23	Los Angeles Kings	NHL	53	3	19	22	30	6	1	3	4	2
2022-23	Ontario Reign	AHL	16	9	6	15	18	_	_	_	_	_
2023-24	Los Angeles Kings	NHL	80	20	35	55	42	5	0	4	4	4
	NHL/KINGS Totals		179	28	60	88	94	13	1	7	8	10

#### LONGEST GOAL STREAK:

2 Games, Jan. 20-22, 2024:

#### LONGEST ASSIST STREAK:

6 Games, Oct. 31 to Nov. 11, 2023: 9a

#### CAREER

POWER-PLAY GOALS:

7, Last: April 18, 2024 vs. Chicago

#### **CAREER**

**SHORT-HANDED GOALS:** None

#### CAREER

**GAME-WINNING GOALS:** 

5, Last: Feb. 15, 2024 at New Jersey

#### **CAREER PENALTY SHOTS:**

None

#### **CAREER OVERTIME GOALS:**

None

### CAREER SHOOTOUT GOALS/ATTEMPTS:

1/4 (25.0%)

**CAREER PLUS-MINUS: +26** 

## **BRANDT CLARKE**

## **Defense**



#### **CAREER HIGHLIGHTS**

#### FIRST NHL GAME:

Oct. 13, 2022 vs. Seattle

#### FIRST NHL GOAL:

Feb. 17, 2024 at Boston

#### FIRST NHL ASSIST:

Oct. 20, 2022 at Pittsburgh

#### **MOST POINTS, GAME:**

2, Feb. 17, 2024 at Boston

#### MOST GOALS, GAME:

1, 2x's (Last: Feb. 29, 2024 at Vancouver)

#### MOST ASSISTS, GAME:

1, 6x's (Last: Feb. 20, 2024 vs. Columbus)

#### **HIGHEST PLUS/MINUS:**

+2, Oct. 17, 2022 at Detroit

#### HIGHEST TIME ON ICE:

18:38, Jan. 26, 2024 at Colorado

#### MOST SHOTS:

5, Jan. 22, 2024 vs. San Jose

#### LONGEST POINT STREAK:

2 Games, Feb. 15-17, 2024: 1-2=3

#### **BRANDT CLARKE**

(BRANT KLAHRK)


Right Shoots: **Age:** 21

(Feb. 9, 2003) Height: 6-2

Birthplace:

Weight: 200 Nepean, Ontario Acquired by Kings:

First round (8th overall) of the 2021 NHL Draft



2023-24: Split time between the Kings and the Ontario Reign of the American Hockey League (AHL)... Established career-highs in games played at both the NHL and AHL levels, skating in 50 games for the Reign and 16 for the Kings... Named AHL Rookie of the Month in December... Finished with career-high 36 assists, the most among all AHL rookies... Led all Reign defensemen with career-best 46 points (10-36=46)... Scored first career NHL goal in overtime at Boston on Feb. 17... Selected to AHL All-Rookie Team, AHL All-Star Game, and AHL Second-All-Star Team.

#### LAST AMATEUR CLUB:

Barrie, OHL

INTERNATIONAL PLAY: Played for Team Canada at the following tournaments: World Junior Championship (2022, 7 GP, 2-6=8, plus-5, gold medal)... World U18 Championship (2021, 7 GP, 2-5=7, plus-12, gold medal, U18 WJC All-Star Team).

CAREER STATISTICS												
			R	EGUL	PLAYOFFS							
SEASON	TEAM	LEAGUE	GP	G	Α	PTS	PIM	GP	G	Α	PTS	PIM
2019-20	Barrie Colts	OHL	57	6	32	38	38	-	_	_	_	_
2020-21	HC Nove Zamky	Slovakia	26	5	10	15	41	-		_	_	_
2021-22	Barrie Colts	OHL	55	11	48	59	29	-		_	_	_
2022-23	Los Angeles Kings	NHL	9	0	2	2	6	-	-	_	_	_
2022-23	Barrie Colts	OHL	31	23	38	61	28	12	? 7	16	23	13
2022-23	Ontario Reign	AHL	5	1	1	2	2	-		_	_	_
2023-24	Los Angeles Kings	NHL	16	2	4	6	10	-	-	_	_	_
2022-23	Ontario Reign	AHL	50	10	36	46	49	8	0	6	6	20
	NHL/KINGS Totals		25	2	6	8	16	Ι _	_	_	_	

LONGEST GOAL STREAK:

None

LONGEST ASSIST STREAK: 2 Games, Feb. 15-17, 2024:

2a

CAREER POWER-PLAY GOALS:

None

CAREER SHORT-HANDED GOALS:

None

CAREER

GAME-WINNING GOALS:

1, Feb. 17, 2024 at Boston

CAREER PENALTY SHOTS:

None

CAREER OVERTIME GOALS:

1. Feb. 17, 2024 at Boston

CAREER SHOOTOUT GOALS/ATTEMPTS: None

**CAREER PLUS-MINUS: -7** 

## PHEONIX COPLEY

## Goaltender



#### **CAREER HIGHLIGHTS**

#### FIRST NHL GAME:

Feb. 27, 2016 at Nashville (with St. Louis)

#### FIRST NHL WIN:

Oct. 27, 2018 at Calgary (with Washington)

#### FIRST NHL SHUTOUT:

Dec. 22, 2018 at Ottawa, 4-0 win (with Washington)

#### **MOST SHOTS, GAME:**

48, Jan. 27, 2023 at Florida

#### MOST SAVES, GAME:

45, Jan. 27, 2023 at Florida

#### LONGEST WINNING STREAK:

4, Dec. 15 to Dec. 22, 2022

#### **CAREER SHUTOUTS:**

3, Last: Feb. 11, 2023 vs. Pittsburgh (6-0 win)

#### **CAREER PENALTY SHOTS:**

1/1, Dec. 6, 2018 at Arizona (vs. Richard Panik) - Save (with Washington)

#### **CAREER SHOOTOUT RECORD:**

6-3

#### **CAREER SHOOTOUT SAVE PERCENTAGE:**

.792 (27/39)

#### CAREER ASSISTS:

2, Last: Dec. 17, 2022 vs. San Jose

#### **CAREER PENALTY MINUTES:**

19, Last: March 20, 2023 vs. Calgary

#### PHEONIX COPLEY

(FEE-nihks KAWP-lee)

Catches: Left

Height: 6-4

Weight: 205

**Age:** 32

(Jan. 18, 1992)


Birthplace:

North Pole, Alaska

Acquired by Kings:

Signed as an unrestricted free agent

on July 13, 2022



**2023-24:** Played eight games for the Kings due to injury, recording a 4-1-2 record, one shutout, a 3.16 goals against average (GAA) and .870 save percentage (SV%)...earned his 25th win with the Kings in his 39th game (25-6-4). In doing so, he required the fewest appearances to reach the 25-win mark by a Kings goaltender, surpassing Kelly Hrudey's record (44 GP).

#### LAST AMATEUR CLUB:

Des Moines Buccaneers, USHL

CAREER STATISTICS												
REGULAR SEASON												
SEASON	TEAM	LEAGUE	GP	MIN	GA	SO	GAA	W	L	OTL	SVS	PCT
2014-15	Hershey Bears	AHL	26	1,520	55	3	2.17	17	4	3	677	.925
2015-16	Chicago Wolves	AHL	37	2,088	97	3	2.79	15	16	3	969	.909
2015-16	St. Louis Blues	NHL	1	24	1	0	2.50	0	0	0	5	.833
2016-17	Chicago Wolves	AHL	25	1,452	56	1	2.31	15	6	2	641	.920
2016-17	Hershey Bears	AHL	16	920	33	1	2.15	11	5	0	443	.931
2016-17	St. Louis Blues	NHL	1	59	5	0	5.09	0	1	0	24	.828
2017-18	Hershey Bears	AHL	41	2,184	106	2	2.91	15	17	4	912	.896
2018-19	Washington Capitals	NHL	27	1,529	74	1	2.90	16	7	3	702	.905
2019-20	Hershey Bears	AHL	31	1,868	77	2	2.47	17	8	6	733	.905
2020-21	Hershey Bears	AHL	15	902	40	2	2.66	10	4	1	346	.896
2021-22	Hershey Bears	AHL	35	2,114	84	2	2.38	18	12	5	882	.913
2021-22	Washington Capitals	NHL	2	97	5	0	3.11	0	1	0	36	.878
2022-23	Los Angeles Kings	NHL	37	2,089	92	1	2.64	24	6	3	855	.903
2022-23	Ontario Reign	AHL	11	630	26	0	2.48	6	4	1	274	.913
2023-24	Los Angeles Kings	NHL	8	436	23	1	3.16	4	1	2	154	.870
	NHL Totals		76	4,234	200	3	2.83	44	16	8	1,776	.899
	KINGS Totals		45	2,525	115	2	2.73	28	7	5	1,009	.898
PLAYOFFS												
SEASON	TEAM	LEAGUE		MIN	GA	SO	GAA	W	L	SVS		
2014-15	Hershey Bears	AHL	- 5	229	7	0	1.83	3	1	12:	.946	
2016-17	Hershey Bears	AHL			19	1	2.13	5	4	263		
2021-22	Hershey Bears	AHL			7	0	2.29	1	2	92		
2022-23	Los Angeles Kings	NHL			2	0	4.26	0	0	- (		
	NHL/KINGS Totals		1	28	2	0	4.26	0	0	-	.750	

## PHILLIP DANAULT

## Center





#### **CAREER HIGHLIGHTS**

#### FIRST NHL GAME:

Nov. 22, 2014 at Edmonton (with Chicago)

#### FIRST NHL GOAL:

Jan. 8, 2015 vs. Buffalo (with Chicago)

#### FIRST NHL ASSIST:

Dec. 20, 2015 vs. San Jose (with Chicago)

**MOST POINTS, GAME:** 4, 2x's (Last: Feb. 7, 2019 vs. Winnipeg; with Montreal)

MOST GOALS, GAME: 3, 2x's (Last: March 3, 2024 vs. New Jersey)

#### MOST ASSISTS, GAME:

3, 7x's (Last: April 18, 2024 vs. Chicago)

#### **HIGHEST PLUS/MINUS:**

+4, 2x's (Last: Jan. 1, 2022 vs. Philadelphia)

HIGHEST TIME ON ICE: 24:38, Dec. 5, 2019 vs. Colorado (with Montreal)

#### **MOST SHOTS:**

7, 4x's (Last: March 24, 2022 vs. Chicago)

#### PHILLIP DANAULT

(FIHL-ihp duh-NOH)

Shoots: Left

Height: 6-1

Weight: 200

**Age:** 31 (Feb. 24, 1993)


Birthplace:

Victoriaville, Quebec

Acquired by Kings:

Signed as an

unrestricted free agent on July 28, 2021



2023-24: Skated in his 200th game as a member of the Kings on Jan. 13 at Detroit, becoming the 13th Quebecborn skater to skate in 200 games for the club... Scored his 10th goal of the campaign in his 600th career NHL game on Jan. 28 at St. Louis to be the 11th different skater in Kings history to score a goal in their 600th career game... Scored his 12th, 13th, and 14th goals of the season—his first three on home ice—to combine for his second career hat trick on March 3 vs. New Jersey, his first hat trick as a King and the first for the team this year... Named Daryl Evans Youth Hockey Service Award winner.

LAST AMATEUR CLUB: Moncton, QMJHL

**INTERNATIONAL:** Played for Team Canada at the following tournaments: World Junior Championship (2012, 6 GP, 0-1=1, minus-2).

CAREER STATISTICS														
				PLAYOFFS										
SEASON	TEAM	LEAGUE	GP	G	Α	PTS	PIM		GP	G	Α	PTS	PIM	
2013-14	Rockford IceHogs	AHL	72	6	20	26	40		_	_	_	_	_	
2014-15	Chicago Blackhawks	NHL	2	0	0	0	0		_	_	_	_	_	
2014-15	Rockford IceHogs	AHL	70	13	25	38	38		8	3	2	5	20	
2015-16	Chicago Blackhawks	NHL	30	1	4	5	6		_	_	_	_	_	
2015-16	Montreal Canadiens	NHL	21	3	2	5	8		_	_	_	_	_	
2015-16	Rockford IceHogs	AHL	6	1	1	2	4		_	_	_	_	_	
2016-17	Montreal Canadiens	NHL	82	13	27	40	35		6	0	2	2	2	
2017-18	Montreal Canadiens	NHL	52	8	17	25	34		_	_	_	_	_	
2018-19	Montreal Canadiens	NHL	81	12	41	53	39		_	_	_	_	_	
2019-20	Montreal Canadiens	NHL	71	1	34	47	32		10	1	2	3	6	
2020-21	Montreal Canadiens	NHL	53	5	19	24	24		22	1	3	4	6	
2021-22	Los Angeles Kings	NHL	79	27	24	51	38		7	3	2	5	2	
2022-23	Los Angeles Kings	NHL	82	18	36	54	63		6	2	3	5	12	
2023-24	Los Angeles Kings	NHL	78	17	30	47	18		5	0	1	1	4	
	NHL Totals KINGS Totals		631 239	117 62	234 90	351 152	297 119		56 18	7 5	13 6	20 11	32 18	

## **LONGEST POINT STREAK:** 7 Games, 2x's, Dec. 17-31,

2022: 5-4=9

#### LONGEST GOAL STREAK: 5 Games April 12-21

5 Games, April 12-21, 2022: 4g

#### LONGEST ASSIST STREAK:

5 Games, 2x's (Last: Dec. 3-11, 2019: 5a; with Montreal)

#### **CAREER**

**POWER-PLAY GOALS:** 

9, Last: Dec. 10, 2023 at NY Rangers

#### CAREER

**SHORT-HANDED GOALS:** 1, Oct. 5, 2017 at Buffalo (with Montreal)

#### CAREER

GAME-WINNING GOALS:

16, Last: March 20, 2024 vs. Minnesota

#### **CAREER PENALTY SHOTS:**

INOI

#### **CAREER OVERTIME GOALS:**

2, Last: Oct. 17, 2022 at Detroit

### CAREER SHOOTOUT GOALS/ATTEMPTS:

0/2 (00.0%)

**CAREER PLUS-MINUS:** +62

## **DREW DOUGHTY**



Shoots: Right

Height: 6-1

Weight: 210

**Age:** 34

(Dec. 8, 1989)

## Defense

Birthplace:

London, Ontario

**Acquired by Kings:** 

First round

(2nd overall) of the 2008 NHL Draft



#### **CAREER HIGHLIGHTS**

FIRST NHL GAME:

Oct. 11, 2008 at San Jose

FIRST NHL GOAL: Oct. 20, 2008 vs. Colorado

FIRST NHL ASSIST:

Nov. 6, 2008 vs. Florida

MOST POINTS, GAME:

4, 2x's (Last: Oct. 14, 2021 vs. Vegas)

MOST GOALS, GAME: 2, 3x's (Last: Oct. 27, 2023 at Arizona)

**MOST ASSISTS, GAME:** 

4, Jan. 4, 2010 at San Jose

**HIGHEST PLUS/MINUS:** 

+4, 7x's (Last: Nov. 21, 2019 vs. Edmonton)

HIGHEST TIME ON ICE:

35:31, Nov. 7, 2017 at Anaheim

**MOST SHOTS:** 


9, Feb. 11, 2010 vs. Edmonton

LONGEST POINT STREAK:

7 Games, Jan. 21 to Feb. 4, 2017: 1-7=8

## DREW DOUGHTY

(DROO DOW-tee)



2023-24: Led all Kings blueliners in scoring for fourth consecutive season with fifth career 50-point season (15-35=50), the most by a defenseman in franchise history... Finished second in league in time-on-ice (25:48), marking 10th consecutive season of top-five in league TOI... Led all Kings defensemen in goals (15), assists (35), power-play goals (7), power-play points (20) and game-winning goals (3)... Skated in his 1,100th career NHL game on Oct. 21 vs. Boston to become the fourth player and first defenseman to play as many contests with the Kings... Skated in his 1,112th career game with the Kings on Nov. 20 at Arizona, surpassing Dave Taylor (1,111) for third-most games played in franchise history...Recorded his 500th career assist on Feb. 29 at Vancouver to become the sixth skater, and first blueliner, to record 500 career helpers with the Kings franchise.

LAST AMATEUR CLUB: Guelph, OHL

INTERNATIONAL PLAY: Played for Team Canada at the following tournaments: World Cup (2016, 6 GP, 0-2=2, plus-5, 1st place)...Olympics (2014, 6 GP, 4-2=6, plus-4, gold medal), (2010, 7 GP, 0-2=2, plus-6, gold medal)...World Championship (2009, 9 GP, 1-6=7, plus-5, silver medal)... World Junior Championship (2008, 7 GP, 0-4-4, gold medal, Top Defenseman of tournament)... World U18 Championship (2007, 6 GP, 2-3=5).

		CARE	ER :	STA	TIS	TIC	S						
			В	EGUI	AR S	EASO	N		PI	LAYO	FFS		
SEASON	TEAM	LEAGUE	GP	G	Α	PTS	PIM	GP	G	Α	PTS	PIM	
2008-09	Los Angeles Kings	NHL	81	6	21	27	56	-	_	_	_	_	
2009-10	Los Angeles Kings	NHL	82	16	43	59	54	6	3	4	7	4	
2010-11	Los Angeles Kings	NHL	76	11	29	40	68	6	2	2	4	8	
2011-12	Los Angeles Kings	NHL	77	10	26	36	69	20	4	12	16	14	
2012-13	Los Angeles Kings	NHL	48	6	16	22	36	18	2	3	5	8	
2013-14	Los Angeles Kings	NHL	78	10	27	37	64	26	5	13	18	30	
2014-15	Los Angeles Kings	NHL	82	7	39	46	56	-	_	_	_	_	
2015-16	Los Angeles Kings	NHL	82	14	37	51	52	5	0	1	1	2	
2016-17	Los Angeles Kings	NHL	82	12	32	44	46	_	_	_	_	_	
2017-18	Los Angeles Kings	NHL	82	10	50	60	54	3	0	0	0	0	
2018-19	Los Angeles Kings	NHL	82	8	37	45	44	-	_	_	_	_	
2019-20	Los Angeles Kings	NHL	67	7	28	35	36	_	_	_	_	_	
2020-21	Los Angeles Kings	NHL	56	8	26	34	26	-	_	_	_	_	
2021-22	Los Angeles Kings	NHL	39	7	24	31	30	-	_	_	_	_	
2022-23	Los Angeles Kings	NHL	81	9	43	52	34	6	0	3	3	4	
2023-24	Los Angeles Kings	NHL	82	15	35	50	44	5	2	1	3	14	
	NHL/KINGS Totals	1,	,177	156	513	669	769	95	18	39	57	84	

#### LONGEST GOAL STREAK:

3 Games, 3x's (Last: Dec. 3-7, 2023: 3g)

#### LONGEST ASSIST STREAK: 7 Games, Jan. 21 to Feb. 4, 2017: 8a

CAREER POWER-PLAY GOALS: 80, Last: April 6, 2024 vs. Vancouver

#### CAREER

SHORT-HANDED GOALS: 2, Last: Oct. 15, 2017 vs. NY Islanders

#### CAREER

**GAME-WINNING GOALS:** 33, Last: Dec. 7, 2023 at Montreal

#### **CAREER PENALTY SHOTS:** None

#### **CAREER OVERTIME GOALS:**

8, Last: Dec. 5, 2023 at Columbus

#### **CAREER SHOOTOUT** GOALS/ATTEMPTS: 2/10 (20.0%)

## JOEL EDMUNDSON

## Defense





#### **CAREER HIGHLIGHTS**

FIRST NHL GAME:

Oct. 8, 2015 vs. Edmonton (with St. Louis)

FIRST NHL GOAL: March 25, 2016 vs. Vancouver (with St. Louis)

FIRST NHL ASSIST: Oct. 18, 2025 at Winnipeg (with St. Louis)

MOST POINTS, GAME: 3, 2x's (Last: Nov. 11, 2019 vs. Ottawa; with Carolina)

MOST GOALS, GAME: 1, 19x's (Last: Dec. 20, 2023 at NY Islanders; with Washington)

MOST ASSISTS, GAME: 3, Dec. 17, 2016 vs. Chicago; with St. Louis)

HIGHEST PLUS/MINUS: +5, Feb. 12, 2019 vs. New Jersey (with St. Louis)

HIGHEST TIME ON ICE: 27:28, March 24, 2018 at Columbus (with Chicago)

MOST SHOTS:

6, Feb. 11, 2021 at Edmonton (with Montreal)

## **JOEL EDMUNDSON**

(JOHL EHD-muhnd-suhn)

Shoots: Left Age: 31

(June 28, 1993) **Height:** 6-5


Birthplace:

Weight: 221 Brandon, Manitoba

Acquired by

**Kings:** Signed as an unrestricted free agent

on July 1, 2<u>024</u>



**2023-24:** Split the season between the Washington Capitals and Toronto Maple Leafs, recording six points (1-5=6) in 53 combined regular-season games...Played in seven Stanley Cup Playoff contests with Toronto, registering one assist. Signed a four-year contract with an AAV of \$3.85M with the Kings on July 1.

LAST AMATEUR CLUB: Kamloops, WHL

**INTERNATIONAL PLAY:** Played for Team Canada at the following tournaments: World Championship (2018, 9 GP, 1-3=4, plus-11).

		CARE	ER S	STA	TIS	TIC	S					
			R	EGUL	AR SI	EASOI	V		PL	AYO	FFS	
SEASON	TEAM	LEAGUE	GP	G	Α	PTS	PIM	GP	G	Α	PTS	PIM
2013-14	Chicago Wolves	AHL	64	4	4	8	108	5	0	0	0	16
2014-15	Chicago Wolves	AHL	30	4	8	12	49	5	2	0	2	2
2015-16	St. Louis Blues	NHL	67	1	8	9	63	16	1	0	1	8
2015-16	Chicago Wolves	AHL	6	0	0	0	15	_	_	_	_	_
2016-17	St. Louis Blues	NHL	69	3	12	15	60	11	3	3	6	14
2017-18	St. Louis Blues	NHL	69	7	10	17	57	_	_	_	_	_
2018-19	St. Louis Blues	NHL	64	2	9	11	68	22	1	6	7	10
2019-20	Carolina Hurricanes	NHL	68	7	13	20	72	4	1	0	1	2
2020-21	Montreal Canadiens	NHL	55	3	10	13	25	22	0	6	6	10
2021-22	Montreal Canadiens	NHL	24	3	3	6	35	_	_	_	_	_
2022-23	Montreal Canadiens	NHL	61	2	11	13	58	_	_	_	_	_
2023-24	Washington Capitals	NHL	44	1	5	6	19	_	_	_	_	_
2023-24	Toronto Maple Leafs	NHL	9	0	0	0	4	7	0	1	1	6
	NHL Totals		530	29	81	110	461	82	6	16	22	50

#### LONGEST POINT STREAK:

6 Games, Nov. 11-23, 2019: 3-1=4 (with Arizona)

#### LONGEST ASSIST STREAK:

3 Games, Nov. 19-23, 2019: 3a (with Arizona)

#### **CAREER**

POWER-PLAY GOALS: None

#### CAREER

Louis)

SHORT-HANDED GOALS:

#### CAREER GAME-WINNING GOALS: 2, Last: Feb. 14, 2019 at Artizona (with St.

CAREER PENALTY SHOTS: None

## CAREER OVERTIME GOALS: None

None

CAREER SHOOTOUT GOALS/ ATTEMPTS: N/A

# ANDREAS ENGLUND

## Defense





#### **CAREER HIGHLIGHTS**

FIRST NHL GAME:

Dec. 3, 2016 vs. Florida (with Ottawa)

FIRST NHL GOAL: Oct. 31, 2023 at Toronto

FIRST NHL ASSIST: Dec. 21, 2019 at Philadelphia (with Ottawa)

MOST POINTS, GAME: 1, 17x's (Last: March 15, 2024 at Chicago)

MOST GOALS, GAME: 1, Oct. 31 at Toronto

MOST ASSISTS, GAME: 1, 16x's (Last: March 15, 2024 at Chicago)

HIGHEST PLUS/MINUS: +2, 8x's (Last: March 15, 2024 at Chicago)

HIGHEST TIME ON ICE: 19:48, March 26, 2023 vs. Vancouver (with Chicago)

MOST SHOTS: 4, Feb. 27, 2023 at Anaheim; with Chicago

LONGEST POINT STREAK:

2 Games, 3x's (Last: Nov. 25-29, 2023: 0-2=2)

## **ANDREAS ENGLUND**

(an-DRAY-uhs EHNG-luhnd)

Shoots: Left **Age:** 28

6-4

Height:

(Jan. 21, 1996)


Birthplace:

Stockholm, Sweden Weight: 200

Acquired by

Kings: Signed as an unrestricted free agent

on July 1, 2023



2023-24: Set single-season career highs in games played (81), goals (1), assists (9) and points (10)... Scored his first career NHL goal on Oct. 31 at Toronto... Skated in his 100th career NHL game on Nov. 29 vs. Washington... Drew 25 penalties, the third-most on the team and tied for fourth-most among all League defensemen.

LAST AMATEUR CLUB: Djurgardens Jr., Swe-Jr

INTERNATIONAL PLAY: Played for Team Sweden in the following tournaments: World Junior Championship (2016, 7 GP, 0-2=2, plus-1, captain), (2015, 7 GP, 0-0=0, minus-1)... World U18 Championship (2014, 7GP, 0-0=0, plus-6, alternate captain).

		CARE	ER S	TA	ris	TIC	S					
			R	EGUL	AR SI	EASOI	V		PI	AYO	FFS	
SEASON	TEAM	LEAGUE	GP	G	Α	PTS	PIM	GP	G	Α	PTS	PIM
2016-17	Ottawa Senators	NHL	5	0	0	0	2	_	_	_	_	_
2016-17	Binghamton Senators	AHL	69	3	7	10	82	_	_	_	_	_
2017-18	Ottawa Senators	NHL	1	0	0	0	0	-	_	_	_	_
2017-18	Binghamton Senators	AHL	69	1	9	10	69	-	_	_	_	_
2018-19	Ottawa Senators	NHL	3	0	0	0	10	-	_	_	_	_
2018-19	Binghamton Senators	AHL	68	3	11	14	77	-	_	_	_	_
2019-20	Ottawa Senators	NHL	24	0	3	3	12	-	_	_	_	_
2019-20	Binghamton Senators	AHL	22	0	0	0	32	-	_	_	_	_
2021-22	Colorado Eagles	AHL	57	2	10	12	103	8	1	1	2	30
2022-23	Colorado Avalanche	NHL	36	0	3	3	26	-	_	_	_	_
2022-23	Chicago Blackhawks	NHL	11	0	1	1	9	-	_	_	_	_
2022-23	Colorado Eagles	AHL	15	1	2	3	47	I -	_	_	_	_
2023-24	Los Angeles Kings	NHL	82	1	9	10	81	5	0	1	1	9
	NHL Totals KINGS Totals		162 82	1	16 9	17 10	140 81	5 5	0	1	1	9

LONGEST GOAL STREAK:

CAREER

**CAREER OVERTIME GOALS:** SHORT-HANDED GOALS:

LONGEST ASSIST STREAK: 2 Games, 3x's (Last: Nov. 25-29, 2023: 2a)

CAREER GAME-WINNING

None

CAREER POWER-PLAY GOALS: GOALS: None

**CAREER SHOOTOUT GOALS/** ATTEMPTS: N/A

**CAREER PENALTY SHOTS:** None

# SAMUEL FAGEMO

# **Right Wing**



#### **CAREER HIGHLIGHTS**

FIRST NHL GAME: Jan. 13, 2022 vs. Pittsburgh

FIRST NHL GOAL: Dec. 3, 2022 vs. Carolina

FIRST NHL ASSIST: Dec. 1, 2022 vs. Arizona

MOST POINTS, GAME: 1, 4x's (Last: Oct. 21, 2023 at San Jose; with Nashville)

MOST GOALS, GAME: 1, 3x's (Last: Oct. 21, 2023 at San Jose; with Nashville)

MOST ASSISTS, GAME: 1, Dec. 1, 2022 vs. Arizona

HIGHEST PLUS/MINUS: +1, 2x's (Last: Dec. 3, 2022 vs. Carolina)

HIGHEST TIME ON ICE: 18:23, Jan. 17, 2022 at San

MOST SHOTS: 4, 2x's (Last: Jan. 22, 2024 vs. San Jose)

LONGEST POINT STREAK: 2 Games, Dec. 1-3, 2023: 1-1=2

## **SAMUEL FAGEMO**

(SAM-yew-ehl FA-geh-moh)

**Shoots:** Right **Age:** 24

6-0


(March 14, 2000)

Height: Birthplace:

Weight: 200 Göteborg, Sweden Acquired by

Kings: Signed as an unrestricted free agent

on June 24, 2024



2023-24: Split time between the Kings and Nashville Predators organizations, playing eight combined NHL games... Played 50 regular-season games with the Ontario Reign in the AHL... Set career highs in assists (19) and points (43-19=62)... Scored 100th career AHL goal on April 12 vs. San Diego... Finished with careerbest 43 goals, the most on the Reign and second-most among all AHL players... Selected to AHL Second All-Star Team.

LAST AMATEUR CLUB: Frolunda, SHL

INTERNATIONAL PLAY: Played for Team Sweden in the following tournaments: World Junior Championship (2019, 7 GP, 8-5=13, plus-3, most goals, most points, U20 WJC All-Star Team, bronze medal; 2018, 5 GP, 0-1=1, plus-3)...World U18 Championship (2018, 7 GP, 0-2=2, even).

		CARE	ER:	STA	TIS	TIC:	5					
			R	EGUL	AR SI	EASO	V		PI	LAYO	FFS	
SEASON	TEAM	LEAGUE	GP	G	Α	PTS	PIM	GP	G	Α	PTS	PIM
2018-19	Frolunda HC J20	SuperElit	8	10	4	14	2	-	_	_	_	_
2018-19	Frolunda HC	SHL	42	14	11	25	6	16	6	4	10	4
2019-20	Frolunda HC	SHL	42	13	9	22	10	-	_	_	_	_
2020-21	Ontario Reign	AHL	32	10	8	18	4	1	0	1	1	0
2021-22	Los Angeles Kings	NHL	4	0	0	0	0	-	_	_	_	_
2021-22	Ontario Reign	AHL	63	27	17	44	38	5	3	0	3	0
2022-23	Los Angeles Kings	NHL	9	2	1	3	0	-	_	_	_	_
2022-23	Ontario Reign	AHL	56	23	9	32	8	1	0	0	0	0
2023-24	Los Angeles Kings	NHL	4	0	0	0	0	-	_	_	_	_
2023-24	Nashville Predators	NHL	4	1	0	1	0	-	_	_	_	_
2023-24	Ontario Reign	AHL	50	43	19	62	26	8	2	3	5	0
	NHL Totals		21	3	1	4	0	T -	_	_	_	_
	KINGS Totals		17	2	1	3	0	_	_	_	_	_

LONGEST GOAL STREAK:

CAREER

SHORT-HANDED GOALS:

**CAREER OVERTIME GOALS:** 

None

LONGEST ASSIST STREAK:

CAREER GAME-WINNING GOALS: None

**CAREER SHOOTOUT GOALS/** ATTEMPTS: N/A

CAREER POWER-PLAY GOALS:

CAREER PENALTY SHOTS: None

**CAREER PLUS-MINUS: -7** 

1, Oct. 21, 2023 vs. San Jose (with Nashville)

LA KINGS

## **KEVIN FIALA**

# Left Wing



#### **CAREER HIGHLIGHTS**

FIRST NHL GAME: March 24, 2015

vs. Montreal (with Nashville)

FIRST NHL GOAL: Jan. 14, 2016

at Winnipeg (with Nashville)

FIRST NHL ASSIST:

42

Dec. 6, 2016 vs. Colorado (with Nashville)

MOST POINTS, GAME: 5, April 22, 2022 vs. Seattle; with Minnesota

MOST GOALS, GAME: 3, 2x's (Last: Jan. 7, 2023 at Vegas)

MOST ASSISTS, GAME: 5, April 22, 2022 vs. Seattle (with Minnesota)

HIGHEST PLUS/MINUS: +4, Nov. 29, 2022 vs. Seattle

HIGHEST TIME ON ICE: 24:18, April 24, 2022 at Nashville (with Minnesota)

**MOST SHOTS:** 

8, 8x's (Last: April 5, 2022 at Nasville; with Minnesota)

LONGEST POINT STREAK: 12 Games, Dec. 20, 2021 to Feb. 2, 2022: 9-7=16 (with

Minnesota)

LONGEST GOAL STREAK: 5 Games, 2x's (Last: Feb. 25 to March 3, 2020: 5g; with Minnesota)

## **KEVIN FIALA**

(KEH-vuhn fee-A-lah)

**Age:** 28

Shoots: Left Height: 6-0

(July 22, 1996)

Weight: 205


Birthplace:

St. Gallen, Switzerland

Acquired by Kings:

Acquired by Kings:

Via trade from Minnesota on June 29, 2022.



**2023-24:** Nominated for 2024 King Clancy Award following third career 70-point (29-44-73) season... Established career-long eight game assist streak (1-11=12) from Oct. 14-21, 2023, becoming first Kings skater since Craig Conroy (2-11=13) in 2005-06 to record assist streak of at least eight games... Skated in his 500th career NHL game on Nov. 8 at Vegas... Tallied 400th career NHL point on Feb. 22 vs. Nashville to become the fourth Swiss-born player in league history to record 400 points... Scored his 25th goal of the season on April 1 at Winnipeg to reach the quarter-century mark for the second time in his career (33G, 2021-22).

LAST AMATEUR CLUB: HV71, SHL

**INTERNATIONAL PLAY:** Played for Team Switzerland in the following tournaments: World Championship (2024, 8 GP, 7-6=13, plus-6; 2019, 8 GP, 4-3=7, plus-4; 2018, 5 GP, 1-4=5, plus-2, silver medal; 2015, 8 GP, 1-2=3)... World Junior Championship (2015, 6 GP, 4-1=5, plus-6; 2014, 7 GP, 0-2=2, plus-3)... World U18 Championship (2014, 5 GP, 4-5=9, plus-4).

		CARE											
			_		AR SI	EASO	_			PI	.AYO		
SEASON	TEAM	LEAGUE	GP	G	Α	PTS	PIM	, 6	P	G	Α	PTS	PIM
2014-15	Milwaukee Admirals	AHL	33	11	9	20	18	.	_	_	_	_	_
2014-15	Nashville Predators	NHL	1	0	0	0	0		1	0	0	0	0
2015-16	Milwaukee Admirals	AHL	66	18	32	50	78		3	0	0	0	2
2015-16	Nashville Predators	NHL	5	1	0	1	0		_	_	_	_	_
2016-17	Milwaukee Admirals	AHL	22	7	12	19	45	.	_	_	_	_	_
2016-17	Nashville Predators	NHL	54	11	5	16	18		5	2	0	2	0
2017-18	Nashville Predators	NHL	80	23	25	48	26	1 1	2	3	1	4	10
2018-19	Nashville Predators	NHL	64	10	22	32	26		_	_	_	_	_
2018-19	Minnesota Wild	NHL	19	3	4	7	10		_	_	_	_	_
2019-20	Minnesota Wild	NHL	64	23	31	54	42		4	3	1	4	10
2020-21	Minnesota Wild	NHL	50	20	20	40	43		7	1	1	2	2
2021-22	Minnesota Wild	NHL	82	33	52	85	52		6	0	3	3	16
2022-23	Los Angeles Kings	NHL	69	23	49	72	52		3	1	5	6	4
2023-24	Los Angeles Kings	NHL	82	29	44	73	62		5	1	1	2	4
	NHL Totals		570	176	252	428	331	4	3	11	12	23	44
	KINGS Totals		151	52	93	145	114		8	2	6	8	8

**LONGEST ASSIST STREAK:** 8 Games, Oct. 14-31, 2023: 11a

CAREER POWER-PLAY GOALS: 44, Last: April 11, 2024 vs. Calgary

CAREER SHORT-HANDED GOALS: 1, April 14, 2022 at Dallas (with Minnesota) CAREER GAME-WINNING GOALS: 27, Last: April 6, 2024 vs. Vancouver

CAREER PENALTY SHOTS: 0/2, Last: Jan. 14, 2023 vs. New Jersey (vs. Blackwood) – Missed

CAREER OVERTIME GOALS: 6, Last: March 7, 2024 vs. Ottawa CAREER SHOOTOUT GOALS/ ATTEMPTS: 10/36 (27.8%)

# WARREN FOEGELE

# Left Wing



#### **CAREER HIGHLIGHTS**

FIRST NHL GAME: March 26, 2018 vs. Ottawa (with Carolina)

FIRST NHL GOAL: March 26, 2018 vs. Ottawa (with Carolina)

FIRST NHL ASSIST: March 26, 2018 vs. Ottawa (with Carolina)

MOST POINTS, GAME: 5, Dec. 31, 2023 at Anaheim (with Edmonton)

MOST GOALS, GAME: 2, 13x's (Last: April 15, 2024 vs. San Jose; with Edmonton)

MOST ASSISTS, GAME: 3, Dec. 31, 2023 at Anaheim (with Edmonton)

HIGHEST PLUS/MINUS: +4, 2x's (Last: Dec. 31, 2023 at Anaheim; with Edmonton)

HIGHEST TIME ON ICE:

20:56, Oct. 26, 2018 vs. San Jose (with Carolina)

MOST SHOTS: 9, 2x's (Last: April 15, 2024 vs. San Jose; with Edmonton)

LONGEST POINT STREAK:

3 Games, 6x's (Last: Jan. 18-23, 2024: 3-2=5; with Edmonton)

## **WARREN FOEGELE**

(WAHR-ihn FOH-gehl)

Shoots: Left Age: 2

Height: 6-2

Weight: 205

**Age:** 28

(April 1, 1996)

Birthplace:


Markham, Ontario

Acquired by

Kings: Signed as an

unrestricted free agent

on July 1, 2024



**2023-24:** Skated in all 82 games for the Edmonton Oilers, matching a career high in games played (2021-22)... Set career marks in goals (20), assists (21) and points (20-21=41)... Recorded a single-game high five points (2-3=5) on Dec. 31 at Anaheim... Played his 400th NHL game on Feb 17. at Dallas... One of five Edmonton skaters to score 20 goals or more... Notched three goals and eight points (3-5=8) in 22 Stanley Cup Playoff games, including five points (2-3=5) in the 2024 Stanley Cup Finals... Signed a three-year contract with an AAV of \$3.50M with the Kings on July 1.

LAST AMATEUR CLUB: Erie, OHL

		CARE	ER S	STA	TIS	TIC	S					
			R	EGUL	AR SI	EASOI	V		1	PLAYO	FFS	
SEASON	TEAM	LEAGUE	GP	G	Α	PTS	PIM	GI	P 6	i A	PTS	PIM
2017-18	Charlotte Checkers	AHL	73	28	18	46	40		8 (	) 3	3	12
2017-18	Carolina Hurricanes	NHL	2	2	1	3	0	-		- —	_	_
2018-19	Carolina Hurricanes	NHL	77	10	5	15	20	1.	5 5	5 4	9	6
2019-20	Carolina Hurricanes	NHL	68	13	17	30	34		B 1	0	1	2
2020-21	Carolina Hurricanes	NHL	53	10	10	20	20	1	0 1	1	2	10
2021-22	Edmonton Oilers	NHL	82	12	14	26	24	1.	3 (	) 1	1	2
2022-23	Edmonton Oilers	NHL	67	13	15	28	28	1.	2 2	2 1	3	16
2023-24	Edmonton Oilers	NHL	82	20	21	41	47	2	2 3	3 5	8	25
	NHL Totals		431	80	83	163	173	8	0 12	12	24	61

LONGEST GOAL STREAK: 2 Games, 10x's (Last: April 14-17, 2024: 3g; with Edmonton)

LONGEST ASSIST STREAK: 2 Games, 11x's (Last: Jan. 20-23, 2024: 2a; with Edmonton)

CAREER POWER-PLAY GOALS: 33, Last: Jan. 23, 2024 vs. Columbus (with Edmonton) CAREER SHORT-HANDED GOALS: 5, Last: March 9, 2024 at Buffalo (with Edmonton)

CAREER GAME-WINNING GOALS: 14, Last: April 15, 2024 vs. San Jose (with Edmonton)

CAREER PENALTY SHOTS:
None

CAREER OVERTIME GOALS: None

CAREER SHOOTOUT GOALS/ ATTEMPTS: None

#### VLADISLAV GAVRIKOV **Defense**





#### **CAREER HIGHLIGHTS**

#### FIRST NHL GAME:

Oct. 5, 2019 at Pittsburgh (with Columbus)

## FIRST NHL GOAL: Nov. 15, 2019

vs. St. Louis (with Columbus)

FIRST NHL ASSIST: Oct. 26, 2019 at Philadelphia (with Columbus)

MOST POINTS, GAME: 2, 15x's (Last: April 1, 2024 at Winnipeg)

MOST GOALS, GAME: 2, 2x's (Last: March 29, 2022 vs. NY Islanders; with Columbus)

MOST ASSISTS, GAME: 2, 10x's (Last: April 1, 2024 at Winnipeg)

HIGHEST PLUS/MINUS: +4, 2x's (Last: Jan. 14, 2023 at Detroit; with Columbus)

# HIGHEST TIME ON ICE: 28:40, Nov. 15, 2022 vs. Philadelphia (with

Columbus)

MOST SHOTS: 5, 3x's (Last: April 17, 2022 at Anaheim; with Columbus)

## VLADISLAV GAVRIKOV

(VLA-dih-slahv GAV-rih-kahv)

Shoots: Left **Age:** 28

(Nov. 21, 1995)


Height: 6-3 Birthplace:

Weight: 220 Yaroslavl, Russia Acquired by

**Kings:** Via trade from

Columbus on March 1,

2023



**2023-24:** Scored his third goal of the season in his 300th career NHL game on Dec. 9 at NY Islanders, becoming the 18th different Kings skater to score in their 300th career game... Scored his fifth goal and 14th assist of season on Mar. 19 vs. Chicago to mark his 100th and 101st career NHL points (23-78=101). By doing so, he became the 10th defenseman selected in the 2015 NHL Draft to record 100 career points... Scored the overtime winner for his sixth goal and 20th point of the season (6-14=20) on March 23 vs. Tampa Bay, marking the second time in his career he has hit the 20-point mark.

LAST AMATEUR CLUB: SKA St. Petersburg, KHL

INTERNATIONAL PLAY: Played for Team OAR in the following tournaments: Olympic Games (2018, 6 GP, 2-1=3, plus-6, gold medal)... Played for Team Russia in the following tournaments: World Championship (2021, 8 GP, 0-2=2, plus-3, alternate captain), (2019, 10 GP, 0-0=0, plus-2, bronze medal), (2018, 8 GP, 0-1=1, plus-7), (2017, 9 GP, 1-1=2, plus-9, bronze medal)...
World Junior Championship (2015, 7 GP, 0-0=0, minus-2, captain, WJC best defenseman, silver medal)... World U18 Championship, (2013, 7 GP,

CADEED CTATICTICS

		CARE	PK S	STA	115	ПU	5					
				EGUL	AR SI				PI	LAYO		
SEASON	TEAM	LEAGUE	GP	G	Α	PTS	PIM	GP	G		PTS	
2014-15	Loko Yaroslav	MHL	16	1	6	7	16	5	0	0	0	2
2014-15	HK Ryazan	VHL	11	1	2	3	4	-	_	_	_	_
2014-15	Lokomotiv Yaroslav	KHL	16	0	1	1	4	4	0	0	0	0
2015-16	Lokomotiv Yaroslav	KHL	42	3	4	7	18	5	1	0	1	2
2016-17	Lokomotiv Yaroslav	KHL	54	3	4	7	38	15	1	4	5	14
2017-18	SKA St. Petersburg	KHL	50	5	9	14	26	15	1	4	5	2
2018-19	SKA St. Petersburg	KHL	60	5	15	20	48	18	1	0	1	6
2018-19	Columbus Blue Jackets	NHL	_	_	_	_	_	2	0	0	0	0
2019-20	Columbus Blue Jackets	NHL	69	5	13	18	18	10	1	2	3	6
2020-21	Columbus Blue Jackets	NHL	55	2	10	12	14	-	_	_	_	_
2021-22	Columbus Blue Jackets	NHL	80	5	28	33	68	_	_	_	_	_
2022-23	Columbus Blue Jackets	NHL	52	3	7	10	30	-	_	_	_	_
2022-23	Los Angeles Kings	NHL	20	3	6	9	8	6	0	1	1	0
2023-24	Los Angeles Kings	NHL	77	6	17	23	28	5	0	2	2	2
	NHL Totals		353	24	81	105	166	23	1	5	6	8 2
	KINGS Totals		97	9	23	32	36	11	0	3	3	2

LONGEST POINT STREAK: 3 Games, 5x's (Last: April 6-10, 2023: 2-1=3)

LONGEST GOAL STREAK: 2 Games, Dec. 21-23, 2019: 2g (with Columbus)

LONGEST ASSIST STREAK: 3 Games, 2x's (Last: Feb. 20-24, 2020: 3a; with Columbus) CAREER POWER-PLAY GOALS: None

CAREER SHORT-HANDED GOALS: 1, April 6, 2023 at Vegas

CAREER GAME-WINNING GOALS: 6, Last: March 23, 2024 vs. Tampa Bay

**CAREER PENALTY SHOTS:** None

**CAREER OVERTIME GOALS:** 3, Last: March 23, 2024 vs. Tampa Bay

**CAREER SHOOTOUT GOALS/** ATTEMPTS: None

## **TANNER JEANNOT**

# Left Wing



#### **CAREER HIGHLIGHTS**

FIRST NHL GAME: March 2, 2021 vs. Carolina (with Nashville)

FIRST NHL GOAL: April 13, 2021 vs. Tampa Bay (with Nashville)

FIRST NHL ASSIST: April 26, 2021 vs. Florida (with Nashville)

MOST POINTS, GAME: 3, March 27, 2022 vs. Philadelphia (with Nashville)

MOST GOALS, GAME: 2, 3x's (Last: Feb. 22, 2022 at Florida; with Nashville)

MOST ASSISTS, GAME: 2, 2x's (Last: March 27, 2022 vs. Philadelphia; with Nashville)

#### **HIGHEST PLUS/MINUS:**

+3, Dec. 16, 2021 vs. Colorado (with Nashville)

HIGHEST TIME ON ICE: 24:10, Dec. 16, 2021 vs. Colorado (with Nashville)

#### **MOST SHOTS:**

5, 2x's (Last: Dec. 31, 2022 at Vegas; with Nashville)

## **TANNER JEANNOT**

(TA-nuhr jan-OH)

Left Shoots: **Age:** 27

6-2


(May 29, 1997)

Height: Birthplace:

Weight: 220 Estevan, Saskatchewan Acquired by Kings:

Via trade from Tampa

Bay on June 29, 2024



2023-24: Played 55 games for the Tampa Bay Lightning in the 2023-24 campaign and recorded 14 points (7-7-14) and 75 penalty minutes (PIM)... Led the Lightning with 211 hits, tied for 25th-most in the NHL... Played four Stanley Cup Playoff games for the Lightning, registering one assist... Acquired by the Kings via trade with Tampa Bay on June 29 in exchange for a fourth-round (118th overall) pick in the 2024 NHL Draft and a secondround pick in the 2025 NHL Draft.

LAST AMATEUR CLUB: Moose Jaw, WHL

		CARE	ER S	STA'	TIS	TIC	S						
			R	EGUL	AR SI	EASOI	V		P	LAYO	FFS		
SEASON	TEAM	LEAGUE	GP	G	Α	PTS	PIM	GP	G	Α	PTS	PIM	
2018-19	Milwaukee Admirals	AHL	37	7	4	11	39	3	3 0	0	0	0	
2019-20	Florida Everblades	ECHL	3	4	1	5	6	-		_	_	_	
2019-20	Milwaukee Admirals	AHL	57	5	15	20	87	-		_	_	_	
2020-21	Florida Everblades	ECHL	5	3	3	6	6	-		_	_	_	
2020-21	Nashville Predators	NHL	15	5	2	7	2	5	0	1	1	2	
2020-21	Chicago Wolves	AHL	13	10	11	21	33	-		_	_	_	
2021-22	Nashville Predators	NHL	81	24	17	41	130	4	0	1	1	0	
2022-23	Nashville Predators	NHL	56	5	9	14	85	-		_	_	_	
2022-23	Tampa Bay Lightning	NHL	20	1	3	4	22	3	0	0	0	5	
2023-24	Tampa Bay Lightning	NHL	55	7	7	14	75	4	0	1	1	2	
	NHL Totals		227	42	38	80	314	16	0	3	3	9	

LONGEST POINT STREAK: 3 Games, 3x's (Last: March 15-19, 2023: 3-0=0; with Nashville)

LONGEST GOAL STREAK: Games, March 15-19 2023: 3g (with Nashville)

LONGEST ASSIST STREAK: 2 Games, 5x's (Last: Oct. 15-17, 2023: 2a; with Tampa Bay)

CAREER **POWER-PLAY GOALS:** 3, Last: Nov. 20, 2023 vs. Pittsburgh (with Tampa Bay)

CAREER SHORT-HANDED GOALS: 2, Last: Feb. 22, 2022 at Florida (with Nashville)

CAREER GAME-WINNING **GOALS:** 6, Last: Jan. 24, 2023 at Winnipeg (with Nashville)

**CAREER PENALTY SHOTS:** 

None

**CAREER OVERTIME GOALS:** 1, Dec. 17, 2021 at Chicago (with Nashville)

CAREER SHOOTOUT GOALS/ ATTEMPTS: None

# ARTHUR KALIYEV

# Right Wing



#### **CAREER HIGHLIGHTS**

#### FIRST NHL GAME:

Feb. 2, 2021 vs. Anaheim

#### FIRST NHL GOAL:

Feb. 2, 2021 vs. Anaheim

#### FIRST NHL ASSIST:

Oct. 22, 2021 at Dallas

#### MOST POINTS, GAME:

2, 8x's (Last: Nov. 4, 2023 at Philadelphia)

#### MOST GOALS, GAME:

2, 3x's (Last: Nov. 27, 2022 vs. Ottawa)

#### MOST ASSISTS, GAME:

2, Nov. 12 2022 vs. Detroit

#### **HIGHEST PLUS/MINUS:**

+3, 2x's (Last: Oct. 17, 2023 at Winnipeg)

#### HIGHEST TIME ON ICE:

20:27, March 13, 2022 vs. Florida

#### **MOST SHOTS:**

7, April 2, 2023 at Vancouver

## ARTHUR KALIYEV

(AWR-thuhr KA-lee-ehv)

Shoots: Left Age: 23

(June 26, 2001)


Height: 6-2
Birthplace:

Weight: 210 Tashkent, Uzbekistan

Acquired by Kings:

Second round (33rd overall) of the 2019

NHL Draft



**2023-24:** Skated in his 150th career game on Nov. 16 vs. FLA... Recorded his third straight 15-point season (7-8=15) with a goal on March 28 at Edmonton, becoming the fourth skater of American nationality selected in the 2019 NHL Draft to reach 15 points in three or more seasons.

#### LAST AMATEUR CLUB:

Hamilton, OHL

#### **INTERNATIONAL PLAY:**

Played for Team USA at the following tournaments: World Junior Championship (2020, 5 GP, 4-2=6, plus-4, gold medal), (2019, 7 GP, 3-5=8, plus-9).

		CARE	ER:	STA	TIS	TIC:	5					
			R	EGUL	AR SI	EASO	N		P	LAYO	FFS	
SEASON	TEAM	LEAGUE	GP	G	Α	PTS	PIM	GP	G	Α	PTS	PIM
2017-18	Hamilton Bulldogs	OHL	68	31	17	48	20	21	3	8	11	6
2018-19	Hamilton Bulldogs	OHL	67	51	51	102	22	4	1	1	2	0
2019-20	Hamilton Bulldogs	OHL	57	44	54	98	28	_	_	_	_	_
2020-21	Los Angeles Kings	NHL	1	1	0	1	0	_	_	_	_	_
2020-21	Ontario Reign	AHL	40	14	17	31	24	1	0	0	0	0
2021-22	Los Angeles Kings	NHL	80	14	13	27	37	7	0	0	0	2
2022-23	Los Angeles Kings	NHL	56	13	15	28	12	2	0	0	0	0
2023-24	Los Angeles Kings	NHL	51	7	8	15	14	-	_	_	_	_
	NHL/KINGS Totals		188	35	36	71	63	9	0	0	0	2

#### LONGEST POINT STREAK:

4 Games, Oct. 31 to Nov. 5, 2022: 2-2=4

#### LONGEST GOAL STREAK:

2 Games, 3x's (Last: Oct. 31 to Nov. 1, 2022: 2g)

#### LONGEST ASSIST STREAK:

2 Games, 6x's (Last: Oct. 17-19, 2022: 2a)

#### CAREER

#### POWER-PLAY GOALS:

17, Last: Nov. 24, 2023 at Anaheim

## CAREER SHORT-HANDED GOALS:

None

#### **CAREER**

#### **GAME-WINNING GOALS:**

3, Last: April 10, 2023 vs. Vancouver

#### **CAREER PENALTY SHOTS:**

None

#### **CAREER OVERTIME GOALS:**

None

## CAREER SHOOTOUT GOALS/ATTEMPTS:

2/5 (40.0%)

## **ADRIAN KEMPE**

# Left Wing





#### **CAREER HIGHLIGHTS**

#### FIRST NHL GAME:

Feb. 16, 2017 vs. Arizona

#### FIRST NHL GOAL: March 11, 2017 vs. Washington

FIRST NHL ASSIST: Feb. 21, 2017 at Colorado

## MOST POINTS, GAME:

4, 3x's (Last: April 13, 2023 at Anaheim)

#### MOST GOALS, GAME: 4, Feb. 11, 2023 vs. Pittsburgh

MOST ASSISTS, GAME: 3, March 19, 2024 vs. Chicago

#### HIGHEST PLUS/MINUS:

+4, Oct. 18, 2017 vs. Montreal

#### **HIGHEST TIME ON ICE:**

25:03, March 30, 2022 at Edmonton

#### MOST SHOTS:

9, 2x's (Last: April 13, 2023 at Anaheim)

#### LONGEST POINT STREAK:

9 Games, Oct. 24 to Nov. 11, 2023: 6-7=14

## ADRIAN KEMPE

(AY-dree-ihn KEHM-pay)


Shoots: Left **Age:** 28

(Sept. 13, 1996)

Height: 6-2 Birthplace:

Weight: 200 Kramfors, Sweden Acquired by Kings:

First round (29th overall) in the 2014 NHL Draft



2023-24: Finished the campaign as the Kings leading point scorer with a career-high 75 points (28-47=75), earning Bill Libby Memorial Award MVP honors... Paced all team skaters in assists (47), points (75), multi-point games (21), shorthanded goals (3) and shots (246)... Skated in his 500th career NHL game on Dec. 19 at San Jose... Scored his 300th career NHL point on Feb. 18 at Pittsburgh, becoming the second Swedish-skater in franchise history to record 300 points, joining Juha Widing (131-211=332), and the 12th player in league history to have a 150 goal, 150 assist breakdown at the time of their 300th career point.

LAST AMATEUR CLUB: MODO J20, J20 SuperElit

INTERNATIONAL PLAY: Played for Team Sweden at the following tournaments: World Championship (2021, 7 GP, 1-4=5), (2019, 11 GP, 3-3=6), (2018, 10 GP, 2-6=8, plus-6, gold medal)... World Junior Championship (2016, 7 GP, 3-5=8), (2015, 6 GP, 4-4=8)... World U18 Championship (2014, 7 GP, 1-6=7)

		CARE	ER :	STA	TIS	TIC	S						
			F	REGUI	AR S	EASO	N			PI	.AYO	FFS	
SEASON	TEAM	LEAGUE	GP	G	Α	PTS	PIM	, GI	P	G	Α	PTS	PIM
2014-15	Manchester Monarchs	AHL	3	0	0	0	2	1	7	8	1	9	2
2015-16	Ontario Reign	AHL	55	11	17	28	27	1.	3	4	1	5	2
2016-17	Ontario Reign	AHL	46	12	8	20	44		5	0	2	2	2
2016-17 2017-18	Los Angeles Kings Los Angeles Kings	NHL NHL	25 81	2 16	4 21	6 37	6 49	-	- 4	_	_	_	
2018-19	Los Angeles Kings	NHL	81	12	16	28	50	-	_	_	_	_	_
2019-20	Los Angeles Kings	NHL	69	11	21	32	29	-	-	_	_	_	_
2020-21	Los Angeles Kings	NHL	56	14	15	29	28	-	_	_	_	_	_
2021-22	Los Angeles Kings	NHL	78	35	19	54	46	:	7	2	4	6	0
2022-23	Los Angeles Kings	NHL	82	41	26	67	55	(	6	5	3	8	2
2023-24	Los Angeles Kings	NHL	77	28	47	75	72	1	6	5	3	8	2
-	NHL/KINGS Totals		549	159	169	328	335	2	2	11	8	19	8

#### LONGEST GOAL STREAK: 4 Games, 3x's (Last: Nov. 4-11, 2023: 4q)

LONGEST ASSIST STREAK: 4 Games, March 19-25,

#### CAREER **POWER-PLAY GOALS:**

2024: 7a)

29, Last: April 6, 2024 vs. Vancouver

#### CAREER

SHORT-HANDED GOALS: 12, Last: April 6, 2024 vs.

Vancouver CAREER GAME-WINNING

**GOALS:** 27, Last: April 18, 2024

vs. Chicago **CAREER PENALTY SHOTS:** 0/2, Last: March 18, 2023

vs. Vancouver (vs. Demko) - Missed

## **CAREER OVERTIME GOALS:**

6, Last: April 18, 2024 vs. Chicago

**CAREER SHOOTOUT** GOALS/ATTEMPTS: 14/31 (45.2%)

## **ANZE KOPITAR**



Shoots: Left

Height: 6-3 Weight: 225

**Age:** 37

(Aug. 24, 1987)

Center

Birthplace:

Jesenice, Slovenia

**Acquired by Kings:** 

First round

(11th overall) of the 2005

NHL Draft



#### **CAREER HIGHLIGHTS**

#### FIRST NHL GAME:

Oct. 6, 2006 at Anaheim

#### **FIRST NHL GOAL:**

Oct. 6, 2006 at Anaheim

#### FIRST NHL ASSIST:

Oct. 7, 2006 vs. St. Louis

#### MOST POINTS, GAME:

5, 2x's (Last: Oct. 14, 2021 vs. Vegas)

#### MOST GOALS, GAME:

4, 2x's (Last: Feb. 28, 2023 at Winnipeg)

#### MOST ASSISTS, GAME:

4, 3x's (Last: Dec. 28, 2016 at Vancouver)

#### **HIGHEST PLUS/MINUS:**

+5, 2x's (Last: March 7, 2020 vs. Minnesota)

#### **HIGHEST TIME ON ICE:**

27:41, Dec. 26, 2015 at Arizona

#### MOST SHOTS:

9, 2x's (Last: Dec. 4, 2010 vs. Detroit)

## **ANZE KOPITAR**

(AHN-zhay KOH-pih-tahr)



2023-24: Skated in his 1,297th game as a member of the Kings on Oct. 21 vs. Boston, surpassing Dustin Brown (1,296) for the Kings franchise record of most games played... Scored his 400th career goal on Nov. 8 at Vegas, becoming the fourth player in Kings history to score 400 goals for the club... Tallied the 758th assist of his career on Dec. 3 vs. Colorado, surpassing Marcel Dionne (757) for the most assists in franchise history... Registered 1,200th career point on March 23 vs Minnesota, becoming the second skater in franchise history to record 1,200 career points, behind Marcel Dionne (550-757=1,307), and joining Alex Ovechkin (WSH), Stan Mikita (CHI) and Evgeni Malkin (PIT) as the fourth player born outside North America to collect 1,200 career points with one franchise... Voted team's Best Defensive Player by the media for franchise-leading seventh time... Eclipsed the 70-point mark (26-44=70) for the ninth time in his career trailing only Marcel Dionne (12) and Luc Robitaille (11) for most such seasons in franchise history...

LAST AMATEUR CLUB: Södertälie SK J20, J20 SuperElit

**INTERNATIONAL PLAY:** Played for Team Slovenia at the following tournaments: Olympics (2014, 5 GP, 2-1=3, plus-4)... World Championship (2019 Division 1, 7 GP, 2-7=9, captain),

(2015, 7 GP, 1-3=4), (2008, 5 GP, 3-1=4), (2007 Division 1, 5 GP, 1-13=14, plus-9, gold medal), (2006, 6 GP, 3-6=9), (2005, 6 GP, 1-0=1)... World Junior Championship (2006 Division 1, 5 GP, 5-1=6, bronze medal), (2005 Division 1, 5 GP 10-3=13, plus-8), (2004 Division 1, 5 GP, 1-1=2)... World U18 Championship (2005 Division 1, 5 GP, 6-5=11, silver medal), (2004 Division 1, 5 GP, 6-2=8, silver medal), (2003 Division 1, 5 GP, 2-1=3, bronze medal)... Played for Team Europe at the following tournament: World Cup (2016, 6 GP, 0-4=4, captain, 2nd place).

		CARE	ER	STA	TIS	TIC	S					
			F	EGUI	AR S	EASO	N		PI	AYO	FFS	
SEASON	TEAM	LEAGUE	GP	G	Α	PTS	PIM	, GP	G	Α	PTS	PIM
2006-07	Los Angeles Kings	NHL	72	20	41	61	24	-	_	_	_	_
2007-08	Los Angeles Kings	NHL	82	32	45	77	22	_	_	_	_	_
2008-09	Los Angeles Kings	NHL	82	27	39	66	32	_	_	_	_	_
2009-10	Los Angeles Kings	NHL	82	34	47	81	16	6	2	3	5	2
2010-11	Los Angeles Kings	NHL	75	25	48	73	20	_	_	_	_	_
2011-12	Los Angeles Kings	NHL	82	25	51	76	20	20	8	12	20	9
2012-13	Los Angeles Kings	NHL	47	10	32	42	16	18	3	6	9	12
2013-14	Los Angeles Kings	NHL	82	29	41	70	24	26	5	21	26	14
2014-15	Los Angeles Kings	NHL	79	16	48	64	10	_	_	_	_	_
2015-16	Los Angeles Kings	NHL	81	25	49	74	16	5	2	2	4	2
2016-17	Los Angeles Kings	NHL	76	12	40	52	28	_	_	_	_	_
2017-18	Los Angeles Kings	NHL	82	35	57	92	20	4	1	1	2	0
2018-19	Los Angeles Kings	NHL	81	22	38	60	30	-	_	_	_	_
2019-20	Los Angeles Kings	NHL	70	21	41	62	16	-	_	_	_	_
2020-21	Los Angeles Kings	NHL	56	13	37	50	10	-	_	_	_	_
2021-22	Los Angeles Kings	NHL	81	19	48	67	14	7	1	3 5 2	4	2
2022-23	Los Angeles Kings	NHL	82	28	46	74	4	6 5	2	5	7	0
2023-24	Los Angeles Kings	NHL	81	26	44	70	22	5	1	2	3	4
	NHL/KINGS Totals		1,373	419	792	1,211	344	97	25	55	80	45

#### LONGEST POINT STREAK:

10 Games, Oct. 26 to Nov. 16, 2017: 3-9=12

#### LONGEST GOAL STREAK:

4 Games, 4x's (Last: Feb. 17-23, 2023: 4g)

#### LONGEST ASSIST STREAK:

7 Games, Oct. 28 to Nov. 12, 2017: 8a

#### CAREER

#### POWER-PLAY GOALS:

120, Last: March 30, 2024 at Calgary

#### CAREER

#### SHORT-HANDED GOALS:

14, Last: Feb. 15, 2024 at New Jersey

#### CAREER

#### GAME-WINNING GOALS:

71, Last: March 25, 2024 at Vancouver

#### **CAREER PENALTY SHOTS:**

1/5, Last: Feb. 8, 2020 at New Jersey (vs. Blackwood) – Missed

#### **CAREER OVERTIME GOALS:**

9, Last: Dec. 17, 2019 at Boston

## CAREER SHOOTOUT GOALS/ATTEMPTS:

43/121 (35.5%)

## DARCY KUEMPER

## Goaltender

# 35



#### **CAREER HIGHLIGHTS**

#### FIRST NHL GAME:

Feb. 12, 2013 at Vancouver (with Minnesota)

#### FIRST NHL WIN:

Feb. 17, 2013 vs. Detroit (with Minnesota)

#### FIRST NHL SHUTOUT:

Jan. 12, 2014 at Nashville, 4-0 win (with Minnesota)

#### MOST SHOTS, GAME:

50, April 9, 2022 at Edmonton (with Colorado)

#### MOST SAVES, GAME:

49, April 9, 2022 at Edmonton (with Colorado)

#### LONGEST WINNING STREAK:

7 Games, 2x's (Last: Dec. 8 - Jan. 6, 2022; with Colorado)

#### **CAREER SHUTOUTS:**

31, Last: Jan. 16, 2024 vs. Anaheim (2-0 win; with Washington)

#### **CAREER PENALTY SHOTS:**

2/3, Last: Oct. 16, 2023 at Calgary (vs. Blake Coleman) - Save (with Washington)

#### **CAREER SHOOTOUT RECORD:**

18-31

#### CAREER SHOOTOUT SAVE PERCENTAGE:

.667 (74/111)

#### **CAREER ASSISTS:**

5, Last: Nov. 8, 2023 vs. Florida (with Washington)

#### **CAREER PENALTY MINUTES:**

36, Last: Oct. 31, 2022 at Carolina (with Washington)

## **DARCY KUEMPER**

(DAHR-see KEHM-puhr)

Catches: Left Age: 34


(May 5, 1990) **Height:** 6-5

Birthplace:

Weight: 215 Saskatoon, Saskatchewan

Acquired by Kings:

Via trade from Washington on June 19, 2024



**2023-24:** Played 33 games for the Washington Capitals, finishing with a 13-14-3 record, a 3.31 goals-against-average (GAA) and .890 save-percentage (SV%) with one shutout... Made 10,000th career save on Feb. 11 vs. Vancouver... Made a season-high 41 saves on March 22 at Carolina... Acquired by the Kings via trade with Washington in exchange for forward Pierre-Luc Dubois on June 19.

#### LAST AMATEUR CLUB:

Red Deer, WHL

INTERNATIONAL PLAY: Played for Team Canada at the following tournaments: World Championship (2021, 8 GP, 5-2-1, 2.17 GAA, .916 SV%, gold medal; 2018, 7 GP, 3-2-0, 1 SO, 2.48 GAA, .867 GAA).

		CAR	133	R ST/	VIII	TT	CS					
				ULAR SI		_						
SEASON		EAGUE	GP	MIN	GA		GAA	w	L	OTL	SVS	PCT
2011-12	Ontario Reign	ECHL	8	484	14	0	1.74	7	1	0	223	.941
2011-12	Houston Aeros	AHL	19	1,070	42	1	2.36	6	6	4	504	.923
2012-13	Orlando Solar Bears	ECHL	3	184	8	0	2.61	0	2	1	105	.929
2012-13	Minnesota Wild	NHL	6	288	10	0	2.08	1	2	0	109	.916
2012-13	Houston Aeros	AHL	21	1,210	38	4	1.88	13	8	0	537	.934
2013-14	Iowa Wild	AHL	17	997	41	1	2.47	7	10	0	538	.929
2013-14	Minnesota Wild	NHL	26	1,480	60	2	2.43	12	8	4	642	.915
2014-15	Minnesota Wild	NHL	31	1,569	68	3	2.60	14	12	2	650	.905
2014-15	Iowa Wild	AHL	5	279	15	1	3.22	2	3	0	122	.891
2015-16	Minnesota Wild	NHL	21	1,055	43	2	2.43	6	7	5	464	.915
2016-17	Minnesota Wild	NHL	18	1,058	55	0	3.13	8	5	3	507	.902
2017-18	Los Angeles Kings	NHL	19	999	35	3	2.10	10	1	3	481	.932
2017-18	Arizona Coyotes	NHL	10	597	32	1	3.22	2	6	2	285	.899
2018-19	Arizona Coyotes	NHL	55	3,251	126	5	2.33	27	20	8	1,551	.925
2019-20	Arizona Coyotes	NHL	29	1,753	65	2	2.22	16	11	2	838	.928
2019-20	Tucson Roadrunners	AHL	1	59	2	0	2.05	0	1	0	26	.929
2020-21	Arizona Coyotes	NHL	27	1,547	66	2	2.56	10	11	3	644	.907
2021-22	Colorado Avalanche	NHL	57	3,259	138	5	2.54	37	12	4	1,616	.921
2022-23	Washington Capitals	NHL	57	3,224	153	5	2.85	22	26	7	1,521	.909
2023-24	Washington Capitals	NHL	33	1,867	103	1	3.31	13	14	3	837	.890
	NHL Totals	;		1,950	955	31	2.61		135	46	11,099	.914
	KINGS Totals		19	999	35	3	2.10	10	1	3	481	.932
				PLAYOF								
SEASON	TEAM	LEAGUE				so	GAA	w	L		a	
	TEAM Houston Aeros	LEAGUE AHI		MIN 119	GA 3	<b>SU</b>	1.51	<b>W</b>	L 1	SV	S PCT 7 .957	
2012-13					_					-		
2012-13	Minnesota Wild	NHL		58	4	0	3.27	0	0		9 .879	
2013-14	Minnesota Wild	NHL		325	11	1	2.03	3	1	11		
2014-15	Minnesota Wild	NHL		23	0	0	0.00	0	0		9 1.000	
2019-20	Arizona Coyotes	NHL		502	29	1	3.47	4	5	30		
2021-22	Colorado Avalanche	NHL		887	38	1	2.57	10	4	34		
	NHL Totals		34	1,810	82	2	2.72	17	10	80	7 .908	

## **ALEX LAFERRIERE**

# **Left Wing**





#### **CAREER HIGHLIGHTS**

#### FIRST NHL GAME:

Oct. 11, 2023 vs. Colorado

#### FIRST NHL GOAL:

Oct. 21, 2023 vs. Boston

#### FIRST NHL ASSIST:

Nov. 4, 2023 at Philadelphia

#### **MOST POINTS, GAME:**

2, 2x's (Last: March 15, 2024 at Chicago)

#### MOST GOALS, GAME:

1, Last: April 6, 2024 vs. Vancouver

#### MOST ASSISTS, GAME:

2, Jan. 4, 2023 vs. Detroit

#### **HIGHEST PLUS/MINUS:**

+2, 2x's (Last: March 15, 2024 at Chicago)

#### **HIGHEST TIME ON ICE:**

17:54, Feb. 29, 2024 at Vancouver

#### MOST SHOTS:

6, Dec. 27, 2023 vs. San Jose

## ALEX LAFERRIERE

(AL-ehk la-fair-ee-AIR)

overall) of the 2020

Right **Shoots: Age:** 22


(Oct. 28, 2001) Height: 6-1

Birthplace:

Weight: 205 Chatham, New Jersey Acquired by Kings:

Third round (83rd

NHL Draft.



2023-24: Scored his first career NHL goal on Oct. 21 vs Boston, becoming the 11th different skater in Kings history to score their first career goal against Boston and first since defenseman Kevin Gravel (Feb. 23, 2017)... Scored his second career goal on his 22nd birthday on Oct. 28 vs. Vegas, becoming just the third rookie in franchise history to score on their birthday, joining Gary Shuchuk (Feb. 17, 1993; 26 y/o) and Bob Berry (Nov. 29, 1970; 27 y/o)... Tallied his seventh goal of the season on Feb. 17 at Boston for goals in back-to-back games against the Bruins, becoming second skater in Kings history to record a two-game goal streak against the Bruins within his rookie season, joining Daryl Sydor (2GP; 2-1=3) in 1992-93.

#### LAST AMATEUR CLUB:

Harvard University, NCAA

		-												
CAREER STATISTICS														
		REGULAR SEASON							PLAYOFFS					
SEASON	TEAM	LEAGUE	GP	G	Α	PTS	PIM	GP	G	Α	PTS	PIM		
2018-19	Des Moines Buccaneers	USHL	12	0	0	0	0	-	_	_	_	_		
2018-19	Kent School	USHS	27	19	34	53		_	_	_	_	_		
2019-20	Des Moines Buccaneers	USHL	42	19	26	45	42	_	_	_	_	_		
2020-21	Des Moines Buccaneers	USHL	49	26	24	50	59	-	_	_	_	_		
2021-22	Harvard University	NCAA	35	14	17	31	12	_	_	_	_	_		
2022-23	Harvard University	NCAA	34	21	21	42	20	_	_	_	_	_		
2022-23	Ontario Reign	AHL	4	1	0	1	0	-	_	_	_	_		
2023-24	Los Angeles Kings	NHL	81	12	11	23	46	5	1	1	2	0		
	NHL/KINGS Totals		81	12	11	23	46	5	1	1	2	0		

LONGEST POINT STREAK:

3 Games, Jan. 24-28, 2024: 0-3=3

LONGEST GOAL STREAK: N/A

LONGEST ASSIST STREAK:

3 Games, Jan. 24-28, 2024: 3a

CAREER

POWER-PLAY GOALS:

None

CAREER SHORT-HANDED GOALS:

None

CAREER

**GAME-WINNING GOALS:** 2, Last: March 3, 2024 vs. New Jersey

**CAREER PENALTY SHOTS:** 

None

**CAREER OVERTIME GOALS:** 

None

CAREER SHOOTOUT **GOALS/ATTEMPTS:** 

0/1 (00/0%)

## **TREVOR LEWIS**

# **Right Wing**





#### **CAREER HIGHLIGHTS**

#### FIRST NHL GAME:

Dec. 19, 2008 at Buffalo

#### FIRST NHL GOAL:

Dec. 20, 2008 at Detroit

#### FIRST NHL ASSIST:

Dec. 23, 2008 at Columbus

#### MOST POINTS, GAME:

3, 2x's (Last: Dec. 29, 2015 at Edmonton)

#### **MOST GOALS, GAME:**

2, 2x's (Last: April 30, 2021 at Montreal; with Winnipeg)

#### **MOST ASSISTS, GAME:**

2, 13x's (Last: Dec. 3, 2021 at Anaheim; with Calgary)

#### **HIGHEST PLUS/MINUS:**

+3, 3x's (Last: Nov. 23, 2016 vs. NY Islanders)

#### HIGHEST TIME ON ICE:

20:15, Dec. 4, 2010 vs. Detroit

#### MOST SHOTS:

7, 2x's (Last: Jan. 12, 2017 vs. St. Louis)

## TREVOR LEWIS

(TREH-vuhr LOO-ihs)

**Shoots:** Right **Age:** 37

(Jan. 8, 1987)

Height: 6-1 Weight: 200

Birthplace:

Salt Lake City, Utah

Acquired by Kings:

Signed as an

unrestricted free agent

on July 1, 2023



2023-24: Scored his second goal of the season in his 900th career NHL game on Oct. 28 vs. Vegas, becoming the sixth Kings player to score in their 900th career game...Skated in his 700th game as a member of the Kings on Dec. 13 vs Winnipeg, becoming the 10th player in franchise history to suit up for 700 games in a Kings uniform, and is just the second U.S.-born skater to do so after Dustin Brown (1,296)...Recorded his 100th assist as a member of the Kings on April 9 at Anaheim... Re-signed with the team to a one-year contract with an AAV of \$800k on July 1.

LAST AMATEUR CLUB: Owen Sound, OHL

INTERNATIONAL PLAY: Played for Team USA at the following tournaments: World Championships (2015, 10 GP, 3-6=9, plus-6, alternate captain, bronze medal)... World Junior Championships (2007, 7 GP, 1-1=2, bronze medal)...Other (2006 Viking Cup, 6 GP, 3-5=8, bronze medal).

		CAREER STATISTICS													
		REGULAR SEASON							PLAYOFFS						
SEASON	TEAM	LEAGUE	GP	G	A		PIM	GP	G	Α	PTS	PIM			
2008-09	Los Angeles Kings	NHL	6	1	2	3	0	<del></del>	_	_	_				
2009-10	Manchester Monarchs	AHL	23	5 0 3 3 5	2	7	6 <b>0</b>	16	5	4	9	10			
2009-10	Los Angeles Kings	NHL	_5	0	.0	0		<del>-</del>	_	_	_	_			
2010-11	Los Angeles Kings	NHL	72	3	10	13	6	6	1	3	4	2			
2011-12	Los Angeles Kings	NHL	72	3	4	7	26	20	3	6	9	2			
2012-13	Utah Grizzlies	ECHL	6	3	6 <b>9</b>	9	4	40	1	2	_	2			
2012-13	Los Angeles Kings	NHL	48	5	2	14	19	18		- 2	3 5				
2013-14	Los Angeles Kings Los Angeles Kings	NHL	73	6	5	11	6	26	4	1	5	6			
2014-15	Los Angeles Kings Los Angeles Kings	NHL	73 75	8	16	25 16	14 20	5	2	0	2	4			
2015-16	Los Angeles Kings	NHL		12	12			5	2	U	2	4			
2016-17 2017-18	Los Angeles Kings	NHL NHL	82 68	14	12	24 26	30 25	4	0	0	0	4			
2017-18	Los Angeles Kings Los Angeles Kings	NHL	44	3	9	12	25 9	4	U	U	U	4			
2019-20	Los Angeles Kings	NHL	56	3		12	16	_	_	_	_	_			
2020-21	Winnipeg Jets	NHL	56	<b>6</b> 5	<b>6</b> 5	10	2	8	_	_	_	0			
2021-22	Calgary Flames	NHL	80	6	10	16	12	12	0	0	0 5	14			
2022-23	Calgary Flames	NHL	82	9	11	20	18	12	2	3	J	14			
2023-24	Los Angeles Kings	NHL	82	, 8	8	16	20	5	0	0	0	0			
2023-24		MILE						_							
	NHL Totals		974	98	127	225	223	104	13	15	28	34			
	KINGS Totals		756	78	101	179	191	84	11	12	23	20			

#### LONGEST POINT STREAK:

4 Games, 2x's (Last: Oct. 27 to Nov. 3, 2015: 2-2=4)

## LONGEST GOAL STREAK:

2 Games, 11x's (Last: Jan. 31-Feb.10, 2024: 2g)

#### LONGEST ASSIST STREAK: 3 Games, Feb. 12-16, 2022:

3a; with Calgary

#### CAREER

POWER-PLAY GOALS: 3, Last: Jan. 14, 2023 at Dallas; with Calgary

#### CAREER SHORT-HANDED GOALS:

11, Last: Dec. 19, 2023 at San Jose

## CAREER

GAME-WINNING GOALS: 24, Last: Jan. 31, 2024 at Nashville

#### **CAREER PENALTY SHOTS:**

1/1, Jan. 23, 2012 vs. Ottawa (vs. Anderson) -Scored

#### CAREER OVERTIME GOALS: None

CAREER SHOOTOUT

#### **GOALS/ATTEMPTS:** 2/7 (28.6%)

# **TREVOR MOORE**

# Left Wing



#### **CAREER HIGHLIGHTS**

#### FIRST NHL GAME:

Dec. 23, 2018 vs. Detroit (with Toronto)

#### FIRST NHL GOAL:

Jan. 5, 2019 vs Vancouver (with Toronto)

#### FIRST NHL ASSIST:

Dec. 23, 2018 vs. Detroit (with Toronto)

#### MOST POINTS, GAME:

4, Jan. 1, 2022 vs. Philadelphia

#### MOST GOALS, GAME:

3, 2x's (Last: April 3, 2024 vs. Seattle)

#### MOST ASSISTS, GAME:

3, Jan. 1, 2022 vs. Philadelphia

#### **HIGHEST PLUS/MINUS:**

+4, Jan. 1, 2022 vs. Philadelphia

#### HIGHEST TIME ON ICE:

22:30, Jan. 22, 2024 vs. San Jose

#### MOST SHOTS:

8, 4x's (Last: Jan. 22, 2024 vs. San Jose

## TREVOR MOORE

(TREH-vuhr MOOR)

Shoots: Left

Height: 5-11

Weight: 195


**Age:** Age: 29 (March 31, 1995)

Birthplace:

Thousand Oaks, California

Acquired by Kings:

Via trade from Toronto on Feb. 5, 2020



2023-24: Led the team with a career-high 31 goals... Netted two assists in his 300th career NHL game on Jan. 9 at Tampa Bay to become the third undrafted California-born player in NHL history to skate in 300 games, behind Chad Ruhwedel (364) and Kevan Miller (352)... Recorded his team-leading 30th goal of the season on April 6 vs. Vancouver, becoming the first California-born skater to score 30 goals for a California based team... Along with Anze Kopitar, became the second pair of teammates in NHL history to each have an 11-game season-opening road point streak, behind only Wayne Gretzky and Jari Kurri (12 GP in 1984-85 w/ Edmonton)... Notched second career hat trick on April 3 vs. Seattle.

LAST AMATEUR CLUB: University of Denver, NCAA

INTERNATIONAL PLAY: Played for Team USA in the following tournaments: World Championship (2021, 10 GP, 5-4=9, plus-7, bronze medal).

CAREER STATISTICS															
		REGULAR SEASON							PLAYOFFS						
SEASON	TEAM	LEAGUE	GP	G	Α	PTS	PIM	GP	G	Α	PTS	PIM			
2016-17	Toronto Marlies	AHL	57	13	20	33	18	11	2	2	4	4			
2017-18	Toronto Marlies	AHL	68	12	21	33	22	20	6	11	17	4			
2018-19	Toronto Marlies	AHL	46	23	16	39	22	10	5	3	8	2			
2018-19	Toronto Maple Leafs	NHL	25	2	6	8	2	7	1	0	1	0			
2019-20	Toronto Maple Leafs	NHL	27	3	2	5	4	_	_	_	_	_			
2019-20	Toronto Marlies	AHL	2	1	1	2	2	_	_	_	_	_			
2019-20	Los Angeles Kings	NHL	15	3	2	5	2	_	_	_	_	_			
2020-21	Los Angeles Kings	NHL	56	10	13	23	18	_	_	_	_	_			
2021-22	Los Angeles Kings	NHL	81	17	31	48	20	7	2	3	5	16			
2022-23	Los Angeles Kings	NHL	59	10	19	29	14	6	1	2	3	0			
2023-24	Los Angeles Kings	NHL	82	31	26	57	28	5	1	0	1	4			
	NHL Totals		345	76	99	175	88	25	5	5	10	20			
	KINGS Totals		293	71	91	162	82	18	4	5	9	20			

LONGEST POINT STREAK: 4 Games, 3x's (Last:Oct. 31-Nov. 8, 2023: 2-3=5)

LONGEST GOAL STREAK: 3 Games, Oct.14-19, 2023,

LONGEST ASSIST STREAK: 3 Games, 5x's (Last: Jan. 28-Feb. 10, 2024: 3a) CAREER **POWER-PLAY GOALS:** 6, Last: Nov. 8, 2023 at Vegas

CAREER SHORT-HANDED GOALS:

10, Last: Jan. 15, 2024 at Carolina

CAREER GAME-WINNING GOALS:

7, Last: April 3, 2024 vs. Seattle

**CAREER OVERTIME GOALS:** None

CAREER SHOOTOUT GOALS/ATTEMPTS: 6/13 (46.2%)

# **JACOB MOVERARE**

# **Defense**





#### **CAREER HIGHLIGHTS**

#### FIRST NHL GAME:

Jan. 6, 2022 vs. Nashville

#### **FIRST NHL GOAL:**

March 7, 2024 vs. Ottawa

#### FIRST NHL ASSIST:

Jan. 30, 2022 at Pittsburgh

#### MOST POINTS, GAME:

1, 3x's (Last: March 7, 2024 vs. Ottawa)

#### MOST GOALS, GAME:

2, March 7, 2024 vs. Ottawa

#### **MOST ASSISTS, GAME:**

1, 2x's (Last: April 27, 2022 at Seattle

#### **HIGHEST PLUS/MINUS:**

+2, 2x's (Last: March 19, 2024 vs. Chicago)

#### **HIGHEST TIME ON ICE:**

21:11, March 24, 2022 vs. Chicago

#### **MOST SHOTS:**

5, 2x's (Last: Nov. 19, 2022 at Seattle)

## **JACOB MOVERARE**

(YAH-kuhb moh-veh-RAHR)

Shoots: Left A

Height: 6-3

Weight: 210

**Age:** 26

(August 31, 1998)

Birthplace:

Osterlund, Sweden

Acquired by Kings:

Fourth round (112th overall) in the 2016 NHL

Draft.



**2023-24:** Scored his first career NHL goal on March 7 vs. Ottawa... Skated in his 20th game of the season on March 30 at Calgary, setting a new single-season career high for games played in a season.

LAST AMATEUR CLUB: Frolunda, SHL

**INTERNATIONAL PLAY:** Played for Team Sweden in the following tournaments: World Junior Championship (2017, 7 GP, 0-0=0, even, alternate captain, silver medal)... World U18 Championship (2016), 7 GP, 1-4=5, even).

	CAREER STATISTICS														
	REGULAR SEASON								PLAYOFFS						
SEASON	TEAM	LEAGUE	GP	G	Α	PTS	PIM	GP	G	Α	PTS	PIM			
2015-16	HV71 J20	SuperElit	41	5	16	21	22	3	0	1	1	4			
2016-17	Mississauga Steelheads	OHL	63	2	30	32	20	20	2	5	7	10			
2017-18	Mississauga Steelheads	OHL	32	3	18	21	8	_	_	_	_	_			
2018-19	Frolunda HC	SHL	42	4	3	7	10	16	3	3	6	4			
2019-20	Frolunda HC	SHL	51	7	12	19	14	_	_	_	_	_			
2020-21	Ontario Reign	AHL	26	1	14	15	0	1	0	0	0	0			
2020-21	SaiPa	Liiga	11	0	5	5	29	_	_	_	_	_			
2021-22	Los Angeles Kings	NHL	19	0	2	2	2	_	_	_	_	_			
2021-22	Ontario Reign	AHL	30	3	7	10	8	_	_	_	_	_			
2022-23	Los Angeles Kings	NHL	2	0	0	0	0	-	-						
2022-23	Ontario Reign	AHL	62	4	22	26	37	2	0	1	1	0			
2023-24	Los Angeles Kings	NHL	24	1	0	1	6	l –	_	_	_	_			
2023-24	Ontario Reign	AHL	34	2	16	18	12	2	0	1	1	0			
	NHL/KINGS Totals		45	1	2	3	8	_	_	_	_	_			

LONGEST POINT STREAK:

4 Games, March 2-9, 2023: (0-4=4)

LONGEST GOAL STREAK: None

LONGEST ASSIST STREAK:

4 Games, March 2-9, 2023: 4a CAREER

POWER-PLAY GOALS:

None

CAREER

SHORT-HANDED GOALS:

None

CAREER

**GAME-WINNING GOALS:** 

None

**CAREER PENALTY SHOTS:** 

None

CAREER OVERTIME GOALS:

None

CAREER SHOOTOUT GOALS/ATTEMPTS:

None

# **DAVID RITTICH**

## Goaltender

# 31



#### **CAREER HIGHLIGHTS**

#### FIRST NHL GAME:

Nov. 25, 2017 at Colorado (with Calgary)

#### FIRST NHL WIN:

Nov. 25, 2017 at Colorado (with Calgary)

#### FIRST NHL SHUTOUT:

Nov. 10, 2018, 1-0 win at Los Angeles (with Calgary)

#### MOST SHOTS, GAME:

48, Feb. 22, 2022 at Florida (with Nashville)

#### **MOST SAVES, GAME:**

44, 2x's (Last: Feb. 22, 2022 at Florida; with Nashville)

#### LONGEST WINNING STREAK:

6 Games, Oct. 30 - Nov. 21, 2018 (with Calgary)

#### **CAREER SHUTOUTS:**

7, Last: March 20, 2024 vs. Minnesota

#### **CAREER PENALTY SHOTS:**

2/4, Last: April 13, 2013 at Colorado (vs. Lars Eller) - Save (with Winnipeg)

#### **CAREER SHOOTOUT RECORD:**

9-16

#### **CAREER SHOOTOUT SAVE PERCENTAGE:**

.704 (38/54)

#### **CAREER ASSISTS:**

1, Dec. 22, 2019 at Dallas (with Calgary)

#### **CAREER PENALTY MINUTES:**

28, Last: Jan. 13, 2023 at Pittsburgh at Detroit (with Winnipeg)

## **DAVID RITTICH**

(DAY-vihd RIH-tihk)

Catches: Left


Height: 6-4

Weight: 205

**Age:** 32 (August 19, 1992)

Birthplace: Jihlava, Czechia Acquired by Kings:

Signed as an unrestricted free agent on July 1, 2023



2023-24: Recorded his first win as a member of the Kings on Dec. 19 at San Jose, becoming the third Czech-born goalie to record a win in franchise history... Stopped all 26 shots faced on Feb. 10 vs. Edmonton to record his fifth career shutout and first as a member of the Kings, joining Roman Cechmanek (5) as the only Czech-born goaltenders in Kings history to record a shutout... Stopped all 31 shots faced on March 20 vs. Minnesota to record his third shutout of the season, setting a new single-season career high for shutouts in a season (2, 2019-20)... Re-signed with the team to a one-year contract with an AAV of \$1.00M on May 15.

#### LAST AMATEUR CLUB:

Mlada Boleslav BK, Czech Extraliga

INTERNATIONAL PLAY: Played for Team Czechia in the following tournaments: World Championship (2018, 3 GP, 2-1-0, 1.98 GAA, .900 SV%)... World U18 Championship (2016, 7 GP, 1-4=5, even).

CAREER STATISTICS												
REGULAR SEASON												
SEASON	TEAM	LEAGUE	GP	MIN	GA	SO	GAA	W	L	OTL	SVS	PCT
2016-17	Calgary Flames	NHL	1	20	1	0	3.00	0	0	0	9	.900
2016-17	Stockton Heat	AHL	31	1,774	67	5	2.27	15	11	5	816	.924
2017-18	Calgary Flames	NHL	21	1,008	49	0	2.92	8	6	3	463	.904
2017-18	Stockton Heat	AHL	12	697	37	2	3.18	7	5	0	296	.889
2018-19	Calgary Flames	NHL	45	2,503	109	1	2.61	27	9	5	1,119	.911
2019-20	Calgary Flames	NHL	48	2,792	138	2	2.97	24	17	6	1,340	.907
2020-21	Calgary Flames	NHL	15	745	36	1	2.90	4	7	1	338	.904
2020-21	Toronto Maple Leafs	NHL	4	221	10	0	2.72	1	1	1	79	.888
2021-22	Nashville Predators	NHL	17	823	49	0	3.57	6	3	4	382	.886
2022-23	Winnipeg Jets	NHL	21	1,122	50	0	2.67	9	8	1	456	.901
2023-24	Los Angeles Kings	NHL	24	1,365	49	3	2.15	13	6	3	572	.921
2024-24	Ontario Reign	AHL	16	914	40	3	2.63	7	6	3	366	.901
	NHL Totals	1	196	10,599	491	7	2.78	92	57	24	4,758	.906
	KINGS Totals		24	1,365	49	3	2.15	13	6	3	572	.921
				PLAYOF	FS							
SEASON	TEAM	LEAGUE	GF	MIN	GA	SO	GAA	W	L	SVS	PCT	
2016-17	Stockton Heat	AHL	. 4	1 167	8	0	2.88	2	1	88	.917	
2019-20	Calgary Flames	NHL	. 1	1 16	3	0	10.85	0	1	6	.667	
2021-22	Nashville Predators	NHL	. 1	1 15	5	0	19.91	0	1	8	.615	
2023-24	Los Angeles Kings	NHL	. 2	2 117	5	0	2.56	0	2	34	.872	
	NHL Totals		4	149	13	0	5.24	0	4	48	.787	_
	KINGS Totals		2	2 117	5	0	2.56	0	2	34	.872	

## **JORDAN SPENCE**

## **Defense**



#### **CAREER HIGHLIGHTS**

#### FIRST NHL GAME:

March 10, 2022 vs. San Jose

#### FIRST NHL GOAL:

March 26, 2022 vs. Seattle

#### FIRST NHL ASSIST:

March 13, 2022 vs. Florida

#### **MOST POINTS, GAME:**

2, 3x's (Last: March 15, 2024 at Chicago)

MOST GOALS, GAME: 1, 4x's (Last: March 20, 2024 vs. Minnesota)

## MOST ASSISTS, GAME:

2, 2x's (Last: Nov. 8, 2023 at Vegas)

#### HIGHEST PLUS/MINUS:

+3, April 6, 2024 vs. Vancouver

#### **HIGHEST TIME ON ICE:**

25:46, March 15, 2022 vs. Colorado

#### **MOST SHOTS:**

3, 13x's (Last: April 11, 2024 vs. Calgary)

#### LONGEST POINT STREAK:

2 Games, 7x's (Last: April 4-6, 2024: 0-2=2)

## **JORDAN SPENCE**

(JOHR-duhn SPEHNS)

**Shoots:** Right **Age:** 23


(Feb. 24, 2001) Height: 5-11

Birthplace:

Manly, Australia Weight: 180

Acquired by Kings:

Fourth round (95th overall) of the 2019 **NHL** Draft



Set single-season career-highs in 2023-24: games played (70), assists (21), points (23), and plus/minus (plus-5)... Skated in his 100th career NHL game on April 15 vs. Minnesota, becoming the sixth defenseman selected in the 2019 NHL Draft to do so... Scored his first career power-play goal on March 20 vs. Minnesota... Re-signed a two-year contract worth an AAV of \$1.50M on Aug. 1.

LAST AMATEUR CLUB: Val d'Or Foreurs, QMJHL INTERNATIONAL PLAY: Played for Team Canada at the following tournaments: World Junior Championship (2021, 2 GP, 1-0=1, plus-1, silver medal)...World U18 Championship (2019, 7 GP, 1-2=3, plus-5).

CAREER STATISTICS																	
			REGULAR SEASON								PLAYOFFS						
SEASON	TEAM	LEAGUE	GP	G	Α	PTS	PIM	, GF	G	Α	PTS	PIM					
2017-18	Summerside Western	MJAHL	50	13	39	52	16	12	2 4	13	17	18					
2018-19	Moncton Wildcats	QMJHL	68	6	43	49	18	4	1 1	3	4	0					
2019-20	Moncton Wildcats	QMJHL	60	9	43	52	28	-		_	_	_					
2020-21	Val-d'Or Foreurs	QMJHL	19	5	19	24	0	15	5 2	18	20	6					
2020-21	Moncton Wildcats	QMJHL	13	5	11	16	14	-		_	_	_					
2021-22	Los Angeles Kings	NHL	24	2	6	8	2	3	0	0	0	0					
2021-22	Ontario Reign	AHL	46	4	38	42	28	_		_	_	_					
2022-23	Los Angeles Kings	NHL	6	0	1	1	0	-	- –	_	_	_					
2022-23	Ontario Reign	AHL	56	4	41	45	34	2	2 0	1	1	2					
2023-24	Los Angeles Kings	NHL	71	2	22	24	12		0	1	1	0					
2023-24	Ontario Reign	AHL	1	0	0	0	2	-		_	_	_					
	NHL/KINGS Totals		101	4	29	33	14	8	0	1	1	0					

LONGEST GOAL STREAK: None

LONGEST ASSIST STREAK: 2 Games, 6x's (Last: April 4-6, 2024: 2a

CAREER **POWER-PLAY GOALS:** 1, March 20, 2024 vs. Minnesota

CAREER SHORT-HANDED GOALS: None

CAREER **GAME-WINNING GOALS:** 1. March 26, 2022 vs. Seattle

**CAREER PENALTY SHOTS:** None

**CAREER OVERTIME GOALS:** None

CAREER SHOOTOUT GOALS/ATTEMPTS:

# **AKIL THOMAS**

## Center



#### **CAREER HIGHLIGHTS**

#### FIRST NHL GAME:

April 1, 2024 at Winnipeg

#### FIRST NHL GOAL:

April 4, 2024 at San Jose

#### FIRST NHL ASSIST:

April 13, 2024 vs. Anaheim

#### **MOST POINTS, GAME:**

1, 4x's (Last: April 13, 2024 vs. Anaheim)

#### MOST GOALS, GAME:

1, 3x's (Last: April 11, 2024 vs. Calgary)

# MOST ASSISTS, GAME: 1, April 13, 2024 vs.

Anaheim HIGHEST PLUS/MINUS:

+1, 3x's (Last: April 13, 2024 vs. Anaheim)

#### **HIGHEST TIME ON ICE:**

11:23, April 6, 2024 vs. Vancouver

MOST SHOTS: 4, April 9, 2024 at Anaheim

#### LONGEST POINT STREAK:

3 Games, April 9-13, 2024: 2-1=3

#### LONGEST GOAL STREAK: N/A

## **AKIL THOMAS**

(A-kihl TAW-muhs)

**Age:** 24

(Jan. 2, 2000)

Height: 6-0

Right

**Shoots:** 

(0 a... \_ / \_

Weight: 195

Birthplace:

Toronto, Ontario

**Acquired by Kings:** 

Second round (51st overall) of the 2018

NHL Draft



2023-24: Split time with the Kings and Ontario Reign of the American Hockey League (AHL)...Served as alternate captain for the Reign... Set AHL career-highs in games played (64), goals (22), assists (24), and points (46)... Finished second on the Reign in goal scoring... Played first career NHL game on April 1 at Winnipeg... Scored first NHL goal and first game-winning goal on April 4 at San Jose... Notched his third goal in fifth career game on April 11 vs. Calgary to become the fifth different skater in Kings history to score at least three goals within the first five games of his career, and first to do so since Brian Boyle (3-1=4 in 5GP) in 2008.

LAST AMATEUR CLUB: Peterborough, OHL

**INTERNATIONAL PLAY:** Played for Team Canada in the following tournaments: World Junior Championship (2019, 7 GP, 1-1=2, plus-2, gold-medal)...World U18 Championship (2018, 4 GP, 1-1=2, even; 2017, 5 GP, 0-0=0, plus-2).

		CARE	ER	STA	TIS	TIC:	5					
				EGUL					PI	AYO	FFS	
SEASON	TEAM	LEAGUE	GP	G	Α	PTS	PIM	GP	G	Α	PTS	PIM
2016-17	Niagara IceDogs	OHL	61	21	27	48	17	4	0	0	0	0
2017-18	Niagara IceDogs	OHL	68	22	59	81	36	10	5	6	11	6
2018-19	Niagara IceDogs	OHL	63	38	64	102	40	8	3	3	6	4
2019-20	Niagara IceDogs	OHL	27	15	29	44	30	_	_	_	_	_
2019-20	Peterborough Petes	OHL	22	9	31	40	26	_	_	_	_	_
2020-21	Ontario Reign	AHL	40	11	15	26	12	1	1	0	1	0
2021-22	Ontario Reign	AHL	40	8	5	13	13	4	4	0	4	4
2022-23	Ontario Reign	AHL	13	5	3	8	8	_	_	_	_	_
2023-24	Los Angeles Kings	NHL	7	3	1	4	2	l –	_	_	_	_
2023-24	Ontario Reign	AHL	64	22	24	46	41	8	2	3	5	4
	NHL/KINGS Totals		7	3	1	4	2	T _	_	_	_	_

LONGEST ASSIST STREAK: 2 Games, April 9-11, 2024:

CAREER
POWER-PLAY GOALS:
None

CAREER SHORT-HANDED GOALS: None CAREER

**GAME-WINNING GOALS:** 1, April 4, 2024 at San Jose

CAREER PENALTY SHOTS: None

CAREER OVERTIME GOALS: None CAREER SHOOTOUT
GOALS/ATTEMPTS:
None

**CAREER PLUS-MINUS:** +0

## **ALEX TURCOTTE**

## Center



## **CAREER HIGHLIGHTS**

FIRST NHL GAME:

Dec. 28, 2021 vs. Vegas

FIRST NHL GOAL:

Jan. 31,2024 at Nashville

FIRST NHL ASSIST:

72

Jan. 31, 2024 at Nashville

MOST POINTS, GAME: 2, Jan. 31, 2024 at Nashville

MOST GOALS, GAME:

1, Jan. 31, 2024 at Nashville

MOST ASSISTS, GAME:

1, 3x's (Last: March 13, 2024 at St. Louis)

**HIGHEST PLUS/MINUS:** 

+3, Jan. 31, 2024 at Nashville

HIGHEST TIME ON ICE:

16:39, Jan. 17, 2022 at San Jose

**MOST SHOTS:** 

5, Jan. 10, 2022 vs. NY

LONGEST POINT STREAK: N/A

LONGEST GOAL STREAK: N/A

## **ALEX TURCOTTE**

(AL-ehx TUHR-kawt)

Right Age: 23

(Feb. 26, 2001) **Height:** 5-11


**Shoots:** 

Birthplace:

Weight: 185 Elk Grove, Illinois

Acquired by Kings:

First round (5th overall)
of the 2019 NHL Draft



**2023-24:** Split the season between the Kings and Ontario Reign (AHL), setting career highs in both NHL games played (20) and AHL games played (35)... Established new AHL career bests in goals (10), assists (19), and points (29)... Scored both his first career NHL goal and assist for his first multi-point game in the NHL on Jan. 31 at Nashville... Recorded two goals and two assists in eight Playoff games played for Ontario.

LAST AMATEUR CLUB: Wisconsin, NCAA

INTERNATIONAL PLAY: Played for Team United States in the following tournaments: World Junior Championship (2020, 7 GP, 3-5=8, plus-8, alternate captain, gold medal; 2019, 5 GP, 0-2=2, minus-1)... World U18 Championship (2019, 7 GP, 4-5=9, plus-4, bronze medal; 2018, 7 GP, 2-3=5, plus-3, silver medal)

		CARE	ER:	STA	TIS	TIC:	5					
			R	EGUL.	AR SI	EASOI	V		P	AYO	FFS	
SEASON	TEAM	LEAGUE	GP	G	Α	PTS	PIM	GP	G	Α	PTS	PIM
2017-18	U.S. National U17 Team	USDP	39	15	32	47	14	l —	_	_	_	_
2017-18	U.S. National U18 Team	USDP	19	3	13	16	8	_	_	_	_	_
2018-19	U.S. National U18 Team	USDP	37	27	35	62	22	—	_	_	_	_
2019-20	University of Wisconsin	NCAA	29	9	17	26	20	—	_	_	_	_
2020-21	Ontario Reign	AHL	32	6	15	21	20	—	_	_	_	_
2021-22	Los Angeles Kings	NHL	8	0	0	0	2	l —	_	_	_	_
2021-22	Ontario Reign	AHL	27	6	12	18	20	3	0	2	2	2
2022-23	Los Angeles Kings	NHL	4	0	0	0	5	l —	_	_	_	_
2022-23	Ontario Reign	AHL	32	6	11	17	18	2	0	1	1	0
2023-24	Los Angeles Kings	NHL	20	1	3	4	6	—	_	_	_	_
2023-24	Ontario Reign	AHL	35	10	19	29	12	8	2	2	4	4
	NHL/KINGS Totals		32	1	3	4	13	_	_	_	_	

LONGEST ASSIST STREAK:

N/A

**CAREER** 

POWER-PLAY GOALS:

None

CAREER SHORT-HANDED GOALS:

None

CAREER

**GAME-WINNING GOALS:** 

None

CAREER PENALTY SHOTS:

None

**CAREER OVERTIME GOALS:** 

None

CAREER SHOOTOUT GOALS/ATTEMPTS: None

**CAREER PLUS-MINUS: +3** 

## ANGUS BOOTH (AN-guhs BU-ehth)



Position: Defense Shoots: Left
Height: 6-1 Weight: 190

**Age:** 20 (April 27, 2004)

Birthplace: Montreal, Quebec

**ACQUIRED BY KINGS:** 

Selected in the fourth round (166th overall) of the 2022 NHL

Draf

**2023-24:** Split the season between the Shawinigan Cataractes and Baie-Comeau Drakkar in the Quebec Maritime Junior Hockey League (QMJHL)....Recorded career highs in assists (25) and points (3-25=28) while matching his single-season best with three goals (last: 2022-23).

		CARE	ER :	STA	TIS	TICS	5						
			R	EGUL/	AR SI	EASO	V		PL	AYO	FFS		
SEASON	TEAM	LEAGUE	GP	G	Α	PTS	PIM	GP	G	Α	PTS	PIM	
2020-21	Shawinigan Cataractes	QMJHL	33	0	3	3	6	5	0	2	2	0	
2021-22	Shawinigan Cataractes	QMJHL	42	1	22	23	32	16	2	2	4	12	
2022-23	Shawinigan Cataractes	QMJHL	62	3	16	19	62	5	1	4	5	6	
2023-24	Shawinigan Cataractes	QMJHL	31	2	13	15	26	_	_	_	_	_	
2023-24	Baie-Comeau Drakkar	QMJHL	30	1	12	13	31	17	0	3	3	10	

## JAKUB DVORAK (YA-kuhb d'VOHR-ak)



Position: Defense Shoots: Left
Height: 6-5 Weight: 205

**Age:** 19 (May 25, 2005)

Birthplace: Liberic, Czechia

ACQUIRED BY KINGS:

Selected in the second round (54th overall) of the 2023 NHL

Draft


**2023-24:** Made his North American debut with the Swift Current Broncos of the Western Hockey League (WHL) after beginning the year with Bílí Tygri Liberec in Czechia...Tallied 10 points (2-8=10) in 21 games and finished with a plus-19 rating.

**INTERNATIONAL PLAY:** Played for Team Czechia in the following tournaments: World U18 Championship (2022, 6 GP, 0-0=0, minus-4; 2023, 5 GP, 1-2=3, minus-2).

		CARE	ER S	TAT	ris <sup>-</sup>	TIC:	5					
			RI	EGULA	\R SI	EASO	V		PL	.AYO	FFS	
SEASON	TEAM	LEAGUE	GP	G	Α	PTS	PIM	GP	G	Α	PTS	PIM
2022-23	Bílí Tygri Liberec	Czechia	24	0	2	2	6	_	_	_	_	_
2023-24	Bílí Tygri Liberec	Czechia	19	2	1	3	20	_	_	_	_	_
2023-24	Swift Current Broncos	WHL	21	2	8	10	12	9	0	2	2	2

74 LA KINGS

## MARTIN CHROMIAK (MAHR-tihn KROH-mee-ak)



**Position:** Right Wing **Shoots:** Right

**Height:** 6-0 **Weight:** 187

**Age:** 22 (Aug. 20, 2002)

Birthplace: Ilava, Sovakia

**ACQUIRED BY KINGS:** 

Selected in the fifth round (128 overall) of the 2020 NHL Draft

**2023-24:** Played his second full season for the Ontario Reign, setting single-season career highs in assists (17) and points (15-17=32). His 15 goals were tied for the fourth-most on the Reign last season.

INTERNATIONAL PLAY: Played for Team Slovakia in the following tournaments: World Championship (2023, 5 GP, 1-0=1, minus-3)... World Junior Championships (2021, 5 GP, 1-0=1, minus-7)... World U18 Championship (2019, 7 GP, 2-1=3, minus-8).

		CARE											
				EGUL						.AYO			
SEASON	TEAM	LEAGUE	GP	G	Α	PTS	PIM	GP	G	Α	PTS	PIM	
2018-19	HK Dukla Trencin U20	Slovakia U20	39	22	24	46	8	15	9	8	17	4	
2018-19	HK Dukla Trencin	Slovakia	2	0	1	1	0	_	_	_	_	_	
2019-20	HK Dukla Trencin	Slovakia	32	5	1	6	12	_	_	_	_	_	
2019-20	Kingston Frontenacs	OHL	28	11	22	33	2	_	_	_	_	_	
2020-21	HK Dukla Trencin	Slovakia	32	7	12	19	0	_	_	_	_	_	
2020-21	Ontario Reign	AHL	2	0	0	0	0	_	_	_	_	_	
2021-22	Kingston Frontenacs	OHL	60	44	42	86	8	11	7	5	12	4	
2022-23	Ontario Reign	AHL	55	15	13	28	12	2	0	1	1	0	
2023-24	Ontario Reign	AHL	70	15	17	32	38	1	0	0	0	0	

## GLENN GAWDIN (GLEHN GAW-dihn)



Position:CenterShoots:RightHeight:6-1Weight:195

**Age:** 27 (March 25, 1997)

Birthplace: Richmond, British Columbia

**ACQUIRED BY KINGS:** 

Signed as a free agent on July 1, 2024.

**2023-24:** Served as an alternate captain for the San Diego Gulls in the American Hockey League (AHL)...Set career highs in goals (22) and points (22-33=55), finishing second in both categories on the Gulls in 70 games played.

		CARE	ER:	STA	TIS	TICS	5					
			R	EGUL.	AR SI	EASO	V		P	LAYO	FFS	
SEASON	TEAM	LEAGUE	GP	G	Α	PTS	PIM	. GF	G	Α	PTS	PIM
2018-19	Stockton Heat	AHL	64	11	27	38	59	-	_	_	_	_
2019-20	Stockton Heat	AHL	53	16	31	47	28	-	_	_	_	_
2020-21	Calgary Flames	NHL	7	0	1	1	0	-	_	_	_	_
2020-21	Stockton Heat	AHL	22	4	9	13	23	-	_	_	_	_
2021-22	Calgary Flames	NHL	2	0	0	0	0	-	_	_	_	_
2021-22	Stockton Heat	AHL	62	15	35	50	75	10	3	3	6	4
2022-23	Anaheim Ducks	NHL	3	0	0	0	0	-	_	_	_	_
2022-23	San Diego Gulls	AHL	57	17	16	33	49	-	_	_	_	_
2023-24	Anaheim Ducks	NHL	1	0	0	0	0	-	_	_	_	_
2023-24	San Diego Gulls	AHL	70	22	33	55	53	-	-	_	_	_
	NHL Totals		13	0	1	1	4	T =	_	_	_	_

## **SAMUEL HELENIUS** (SAM-yew-ehl heh-LEHN-ee-uhs)



Position:CenterShoots:LeftHeight:6-6Weight:201

**Age:** 21 (Nov. 26, 2002) **Birthplace:** Järvenpää, Finland

**ACQUIRED BY KINGS:** 

Selected in the second round (59th overall) of the 2021 NHL


Draft

**2023-24:** Played his second full season for the Ontario Reign, registering career highs in games played (69), goals (8) and points (8-11=19)...Skated in eight Calder Cup Playoff games, registering one assist and a plus-5 rating, second among all Reign players.

**INTERNATIONAL PLAY:** Played for Team Finland at the following tournaments: World Junior Championship (2022, 6 GP, 1-0=1, silver medal), (2021, 7 GP, 2-2=4, bronze medal).

		CARE	ER	STA'	TIS:	TIC	5							
			R	EGUL/	AR SI	EASO	M			PL	.AYO	FFS		
SEASON	TEAM	LEAGUE	GP	G	Α	PTS	PIM	(	GΡ	G	Α	PTS	PIM	
2019-20	Jokerit U20	U20 SM-Liiga	51	13	11	24	40		1	0	0	0	0	
2020-21	JYP	Liiga	54	7	7	14	61		_	_	_	_	_	
2021-22	JYP	Liiga	48	3	6	9	76		_	_	_	_	_	
2021-22	Ontario Reign	AHL	12	1	0	1	6		_	_	_	_	_	
2022-23	Ontario Reign	AHL	61	2	12	14	59		_	_	_	_	_	
2023-24	Ontario Reign	AHL	69	8	11	19	53		8	0	1	1	14	

## **AATU JAMSEN** (AH-too YAHM-sehn)



Position: Right Wing Shoots: Left
Height: 6-1 Weight: 160

**Age:** 22 (July 22, 2002)

Birthplace: Lahti, Finland

ACQUIRED BY KINGS:

Selected in the seventh round (190th overall) of the 2020

√NHL Draft

**2023-24:** Completed his third full campaign with Pelicans in Finland's Liiga, recording 25 points (14-11=25) and a plus-7 rating in 36 games played...Scored five game-winning goals, the most on his team and tied for eighth-most among all skaters in Liiga.

		CARE	ER :	STA	TIS'	TICS	5						
			R	EGUL!	AR SI	EASO	V		PI	AYO	FFS		
SEASON	TEAM	LEAGUE	GP	G	Α	PTS	PIM	GP	G	Α	PTS	PIM	
2018-19	Pelicans U18	U18 SM-sarja	36	9	14	23	14	2	1	1	2	0	
2019-20	Pelicans U18	U18 SM-sarja	24	21	26	47	10	l —	_	_	_	_	
2019-20	Pelicans U20	Jr. A SM-liiga	2	0	0	0	0	l —	_	_	_	_	
2020-21	Pelicans U20	U20 SM-sarja	36	18	38	56	40	_	_	_	_	_	
2021-22	Pelicans U20	U20 SM-sarja	11	6	12	18	6	3	2	1	3	5	
2021-22	Pelicans	Liiga	34	1	5	6	4	l —	_	_	_	_	
2022-23	Pelicans	Liiga	43	14	18	32	12	15	3	5	8	8	
2023-24	Pelicans	Liiga	36	14	11	25	16	14	2	0	2	6	

## JOE HICKETTS (JOH HIH-kehts)



Position:DefenseShoots:LeftHeight:5-8Weight:176

**Age:** 28 (May 4, 1996)

Birthplace: Kamloops, British Columbia

ACQUIRED BY KINGS:

Signed as a free agent on July 2, 2023.

**2023-24:** Played 30 regular season games for the Ontario Reign, notching 20 points (1-19=20) and maintaining a plus-10 rating. In eight post-season appearances, he registered six points (1-5=6) and a plus-4 rating.

		CARE	ER:	STA	TIS	TICS	5					
			R	EGUL/	AR SI	EASO	V		P	LAYO	FFS	
SEASON	TEAM	LEAGUE	GP	G	Α	PTS	PIM	GP	G	Α	PTS	PIM
2016-17	Grand Rapids Griffins	AHL	73	7	27	34	40	19	1	7	8	8
2017-18	Detroit Red Wings	NHL	5	0	3	3	2	_	_	_	_	_
2017-18	Grand Rapids Griffins	AHL	67	3	9	12	32	5	0	2	2	2
2018-19	Detroit Red Wings	NHL	11	0	0	0	0	_	_	_	_	_
2018-19	Grand Rapids Griffins	AHL	64	3	24	27	67	5	0	1	1	8
2019-20	Detroit Red Wings	NHL	6	0	2	2	2	_	_	_	_	_
2019-20	Grand Rapids Griffins	AHL	50	2	25	27	19	_	_	_	_	_
2020-21	Grand Rapids Griffins	AHL	32	1	17	18	19	_	_	_	_	_
2021-22	Iowa Wild	AHL	61	12	19	31	35	_	_	_	_	_
2022-23	Iowa Wild	AHL	72	6	42	48	69	2	0	1	1	2
2023-24	Ontario Reign	AHL	30	1	19	20	10	8	1	5	6	4
	NHL Totals		22	0	5	5	4	_	_	_	_	_

## **CALEB JONES** (KAY-lehb JOHNZ)



Position:DefenseShoots:LeftHeight:6-1Weight:195

**Age:** 27 (March 25, 1997)

Birthplace: Richmond, British Columbia

**ACQUIRED BY KINGS:** 

Signed as a free agent on July 1, 2024.

**2023-24:** Split time between the Colorado Avalanche and the Colorado Eagles in the American Hockey League (AHL). In 25 NHL contests, Jones notched five assists and maintained a plus-4 rating

**INTERNATIONAL PLAY:** Played for Team USA at the following tournaments: World U18 (2015, 0-5=5, plus-6, gold medal)...Championship World Junior Championship (2016, 7 GP, 0-2=2, plus-2, gold medal).

		CARE	ER:	STA	TIS	TICS	5						
						EASOI				LAYO			
SEASON	TEAM	LEAGUE	GP	G	Α	PTS	PIM	GI	' G	Α	PTS :	PIM	
2017-18	Bakersfield Condors	AHL	58	2	15	17	43	-		_	_	_	
2018-19	Edmonton Oilers	NHL	17	1	5 23	6	6	-		_	_	_	
2018-19	Bakersfield Condors	AHL	50	6	23	29	28	1 10	0 0	3	3	6	
2019-20	Edmonton Oilers	NHL	43	4	5	9	10	2	2 0	0	0	0	
2019-20	Bakersfield Condors	AHL	14 33	3	8	11	4	-		_	_	_	
2020-21	Edmonton Oilers	NHL	33	0	4	4	6	-		_	_	_	
2021-22	Chicago Blackhawks	NHL	51	5	10	15	18	-		_	_	_	
2022-23	Chicago Blackhawks	NHL	73 25	4	12	16	40	_		_	_	_	
2023-24	Colorado Avalanche	NHL		0	5	5	8	-		_	_	_	
2023-24	Colorado Eagles	AHL	12	0	6	6	8	-		_	_	_	
	NHL Totals		242	14	41	55	88	- 1	5 0	0	0	0	

## COLE KRYGIER (KOHL KREE-guhr)



Position:DefenseShoots:LeftHeight:6-3Weight:205

Age: 24 (May 5, 2000) Birthplace: Novi, Michigan ACQUIRED BY KINGS:

Traded from Florida to Los Angeles for Future Considerations

on March 20, 2023.

**2023-24:** Played his first full season for the Ontario Reign, skating in 55 games...Recorded 11 points (1-10=11) and finished with a minus-7 rating.

													_
		CARE	ER:	STA	TIST	TIC:	5						
			R	EGUL.	AR SE	ASO	N		PI	.AYO	FFS		
SEASON	TEAM	LEAGUE	GP	G	Α	PTS	PIM	GP	G	Α	PTS	PIM	
2018-19	Michigan State	NCAA	26	1	4	5	16	-	_	_	_	_	
2019-20	Michigan State	NCAA	36	3	3	6	20	-	_	_	_	_	
2020-21	Michigan State	NCAA	25	2	1	3	25	_	_	_	_	_	
2021-22	Michigan State	NCAA	35	4	7	11	72	-	_	_	_	_	
2022-23	Michigan State	NCAA	38	10	6	16	60	_	_	_	_	_	
2022-23	Ontario Reign	AHL	8	1	1	2	6	2	0	1	1	0	
2023-24	Ontario Reign	AHL	55	1	10	11	29	1	0	0	0	0	
	· ·												

## ANDRE LEE (AWN-dray LEE)



Position:Left WingShoots:LeftHeight:6-5Weight:206

**Age:** 24 (July 26, 2000) **Birthplace:** Karlstad, Sweden

ACQUIRED BY KINGS:

Selected in the seventh round (188th overall) of the 2019 NHL

Draft

**2023-24:** Set career highs in goals (8), assists (5), and points (13) in his second full campaign with the Ontario Reign...Skated in 36 regular season games and finished the season with a plus-2 rating...Notched four goals and a plus-5 rating in eight Calder Cup Playoff contests.

		CARE	ER	STA	TIS	TIC:	5					
			R	EGUL	AR SI	EASO	N	1	PI	AYO	FFS	
SEASON	TEAM	LEAGUE	GP	G	Α	PTS	PIM	GP	G	Α	PTS	PIM
2017-18	Farjestad BK J20	SuperElit	8	1	0	1	2	1	0	0	0	0
2018-19	Sioux Falls Stampede	USHL	61	20	15	35	59	12	6	5	11	10
2019-20	Univ. of Massachusetts-Lowel	I NCAA	33	8	12	20	30	_	_	_	_	_
2020-21	Univ. of Massachusetts-Lowel	I NCAA	20	7	9	16	18	-	_	_	_	_
2021-22	Univ. of Massachusetts-Lowel	I NCAA	34	16	12	28	50	_	_	_	_	_
2021-22	Ontario Reign	AHL	11	0	2	2	10	_	_	_	_	_
2022-23	Ontario Reign	AHL	58	6	3	9	38	2	0	0	0	2
2023-24	Ontario Reign	AHL	36	8	5	13	23	8	4	0	4	4

## KALEB LAWRENCE (KAY-lehb LOHR-ehnce)



Position:CenterShoots:LeftHeight:6-6Weight:225

Age: 21 (Jan. 10, 2003)
Birthplace: Novi, Michigan
ACQUIRED BY KINGS:

Selected in the seventh round (215th overall) of the 2022

NHL Draft.

**2023-24:** Split the campaign between the Ottawa 67's and London Knights in the Ontario Hockey League (OHL)...Registered junior career highs in games played (58) and goals (20), finishing with a total of 37 points (20-17=37), matching a single-season best set the year prior...Recorded nine points (5-4=9) and a plus-7 rating in eight OHL playoff contests.

		CARE	ER S	STA	TIS'	TICS	5							
		O A III		EGUL/						PI	.AYO	FFS		
SEASON	TEAM	LEAGUE	GP	G		PTS	_	ī	GP	G		PTS	PIM	
2019-20	Owen Sound Attack	OHL	39	5	3	8	6		_	_	_	_	_	
2021-22	Owen Sound Attack	OHL	2	0	0	0	0		_	_	_	_	_	
2022-23	Owen Sound Attack	OHL	50	16	21	37	75		3	0	0	0	15	
2023-24	Ottawa 67's	OHL	30	10	8	18	41		_	_	_	_	_	
2023-24	London Knights	OHI	28	10	9	19	48		8	5	4	9	20	

## TYLER MADDEN (TIGH-luhr MAD-uhn)



Position:CenterShoots:RightHeight:5-11Weight:170

**Age:** 24 (Nov. 9, 1999)

Birthplace: Albany, New York

**ACQUIRED BY KINGS:** 


From VAN with Tim Schaller, a second round pick in the 2020 NHL Draft and a conditional fourth round pick in the 2022 NHL Draft in exchange for Tyler Toffoli

**2023-24:** Played his third full season for the Ontario Reign, appearing in 71 games...Recorded career highs in assists (19) and points (34), finishing sixth on the Reign in both categories...Scored five goals and added two assists for seven points (2-5=7) in eight Calder Cup Playoff games.

**INTERNATIONAL PLAY:** Played for Team USA at the following tournaments: World Junior Championship (2019, 7 GP, 3-1=4, silver medal).

		CARE	ER:	STA	TIS	TICS	5							
			R	EGUL!	AR SI	EASO	V			PI	.AYO	FFS		
SEASON	17-18 Central Illinois Flying Aces USHL 18 6 8 14 20											PTS	PIM	
2017-18			18	6	8	14	20	.	_	_	_	_	_	
2017-18	Tri-City Storm	USHL	32	9	11	20	24	.	_	_	_	_	_	
2018-19	Northeastern University	NCAA	36	12	16	28	8		_	_	_	_	_	
2019-20	Northeastern University	NCAA	27	19	18	37	34		_	_	_	_	_	
2020-21	Ontario Reign	AHL	14	1	4	5	2		1	0	0	0	0	
2021-22	Ontario Reign	AHL	48	14	17	31	12		3	0	0	0	0	
2022-23	Ontario Reign	AHL	71	20	13	33	12		2	0	0	0	0	
2023-24	Ontario Reign	AHL	71	15	19	34	16		8	5	2	7	0	

## JEFF MALLOTT (JEHF ma-LAWT)



Position:Left WingShoots:LeftHeight:6-5Weight:208

**Age:** 28 (August 7, 1996) **Birthplace:** Burlington, Ontario


**ACQUIRED BY KINGS:** 

Signed as a free agent on July 1, 2024

**2023-24:** Recorded a career-best 52 points (22-30=52) in his third season with the Manitoba Moose in the American Hockey League (AHL)...Finished second in goalscoring on the Moose with 22 and finished tied for the third-most assists with 30 helpers.

		CARE	ER :	STA	TIS'	TICS	5					
				EGUL	AR SI	EASO	V		PL	AYO		
SEASON	TEAM	LEAGUE	GP	G	Α	PTS	PIM	GP	G	Α :	PTS	PIM
2016-17	Cornell University	ECAC	30	6	3	9	40					
2017-18	Cornell University											
2018-19	18-19 Cornell University											
2019-20	Cornell University											
2020-21	Manitoba Moosé	AHL	34	14	6	20	35					
2020-21	Florida Everblades	ECHL	4	1	0	1	0					
2021-22	Winnipeg Jets	NHL	1	0	0	0	2					
2021-22	Mantioba Moose	AHL	62	23	18	41	55	5	1	0	1	0
2022-23	Mantioba Moose	AHL	71	23	21	44	82	5	1	0	1	14
2023-24	Mantioba Moose	AHL	70	22	30	52	66	2	0	0	0	0
-	NHL Totals		1	0	0	0	2		-	-	-	_

## ERIK PORTILLO (AIR-ihk pohr-TIHL-oh)



Position: Goaltender Catches: Left
Height: 6-6 Weight: 210

**Age:** 24 (Sept. 3, 2000) **Birthplace:** Göteborg, Sweden

**ACQUIRED BY KINGS:** 

Traded by Buffalo to Los Angeles for a third-round pick in the 2023 NHL Draft on March 1. 2023.

**2022-23:** Played his first professional season with the Ontario Reign, playing in 39 games... Recorded a 24-11-3 record with a 2.50 goals against average (GAA), .918 save percentage (SV%) and two shutouts... His 24 wins were the most by a rookie netminder in Reign history.

INTERNATIONAL PLAY: Played for Team Sweden at the following tournaments: World Junior Championship (2020, 4 GP, 2-2-0, 3.25 GAA, .869 SV%, bronze medal)

	CA	RE	ER ST	ATIS	TIC	:S					
		RE	GULAR S	EASO	N						
TEAM	LEAGUE	GP	MIN	GA	SO	GAA	w	L	OTL	SVS	PCT
Dubuque Fighting Sa	ints USHL	27	1,536	54	1	2.11	19	5	1	582	.915
Univ. of Michigan	NCAA	7	359	10	0	1.67	4	1	0	144	.935
Univ. of Michigan	NCAA	42	2,499	89	3	2.14	31	10	1	1,111	.926
Univ. of Michigan	NCAA	38	2,300	115	0	3.00	25	11	2	1,136	.908
Ontario Reign	AHL	39	2,307	96	2	2.50	24	11	3	1,076	.918
	Dubuque Fighting Sa Univ. of Michigan	TEAM LEAGUE Dubuque Fighting Saints USHL Univ. of Michigan NCAA Univ. of Michigan NCAA Univ. of Michigan NCAA	TEAM LEAGUE GP Dubuque Fighting Saints USHL 27 Univ. of Michigan NCAA 7 Univ. of Michigan NCAA 42 Univ. of Michigan NCAA 38	TEAM         LEAGUE         GP         MIN           Dubuque Fighting Saints USHL         27         1,536           Univ. of Michigan         NCAA         7         359           Univ. of Michigan         NCAA         42         2,499           Univ. of Michigan         NCAA         38         2,300	TEAM         LEAGUE         GP         MIN         GA           Dubuque Fighting Saints USHL         27         1,536         54           Univ. of Michigan         NCAA         42         2,499         89           Univ. of Michigan         NCAA         38         2,300         115	TEAM         LEAGUE         GP         MIN         GA         SO           Dubuque Fighting Saints USHL         27         1,536         54         1           Univ. of Michigan         NCAA         7         359         10         0           Univ. of Michigan         NCAA         42         2,499         89         89         3           Univ. of Michigan         NCAA         38         2,300         115         0	TEAM         LEAGUE         GP         MIN         GA         SO         GAA           Dubuque Fighting Saints         USHL         27         1,536         54         1         2.11           Univ. of Michigan         NCAA         7         359         10         0         1.67           Univ. of Michigan         NCAA         42         2,499         89         8         2.30         2.14           Univ. of Michigan         NCAA         38         2,300         115         0         3.00	TEAM         REULAR SEASON           TEAM         LEAGUE         GP         MIN         GA         SO         GAA         W           Dubuque Fighting Saints         USHL         27         1,536         54         1         2.11         19           Univ. of Michigan         NCAA         3.59         10         0         1.67         4           Univ. of Michigan         NCAA         42         2,499         89         3         2.14         31           Univ. of Michigan         NCAA         38         2,300         115         0         3.00         25	TEAM         REULAR SEASUN           TEAM         LEAGUE         GP         MIN         GA         SO         GAA         W         L           Dubuque Fighting Saints         USHL         27         1,536         54         1         2.11         19         5           Univ. of Michigan         NCAA         37         359         10         0         1.67         4         1           Univ. of Michigan         NCAA         42         2,499         89         38         2.14         31         10           Univ. of Michigan         NCAA         38         2,300         115         0         3.00         25         11	TEAM         LEAGUE         ERGULAR SEASUN           TEAM         LEAGUE         GP         MIN         GA         SO         GAA         W         L         OTL           Dubuque Fighting Saints         USHL         27         1,536         54         1         2.11         19         5         1           Univ. of Michigan         NCAA         42         2,499         89         3         2.14         31         10         1           Univ. of Michigan         NCAA         38         2,300         115         0         3.00         25         11         2	TEAM         LEAGUE         ERGULAR SEASON           TEAM         LEAGUE         GP         MIN         GA         SO         GAA         W         L         OTL         SVS           Dubuque Fighting Saints         USHL         27         1,536         54         1         2.11         19         5         1         582           Univ. of Michigan         NCAA         42         2,499         89         3         2.14         31         10         1         1,111           Univ. of Michigan         NCAA         42         2,499         89         3         2.14         31         10         1         1,111           Univ. of Michigan         NCAA         38         2,300         115         0         3.00         25         11         2         1,136

## FRANCESCO PINELLI (fran-CHEHS-koh pih-NEHL-ee)



Position:CenterShoots:LeftHeight:6-1Weight:185

Age: 21 (April 11, 2003)

Birthplace: Stoney Creek, Ontario

**ACQUIRED BY KINGS:** 

Selected in the second round (42nd overall) of the 2021 NHL

Draft

**2023-24:** Made his professional debut with the Ontario Reign, playing in 67 regular season games...Scored 13 goals and added seven assists for 20 points (13-7=20).

**INTERNATIONAL PLAY:** Played for Team Canada at the following tournaments: World U18 Championship (2021, 7 GP, 4-7=11, plus-8, gold medal).

		CARE	ER :	STA	TIS	TICS	5					
SEASON	TEAM	NI PIM	. GP	PL G	AYO	FFS PTS	РІМ					
2019-20	Kitchener Rangers	<b>LEAGUE</b> OHL	<b>GP</b> 59	<b>G</b> 18	<b>A</b> 23	41	18					
2020-21	HDD Jesenice	AlpsHL	13	5	6	11	8					
2021-22	Kitchener Rangers	OHL	55	22	38	60	31	12	3	7	10	6
2022-23	Kitchener Rangers	OHL	60	41	49	90	56	6	4	3	7	9
2023-24	Ontario Reign	AHL	67	13	7	20	24	1	0	0	0	0

## JACK STUDNICKA (JAK stuhd-NEE-ka)



Position:CenterShoots:RightHeight:6-1Weight:187

**Age:** 25 (Feb. 18, 1999) **Birthplace:** Windsor, Ontario

**ACQUIRED BY KINGS:** 

Signed as a free agent on July 1, 2024

**2023-24:** Split time between the Vancouver Canucks and San Jose Sharks organizations, playing with both NHL teams and their respective AHL affiliates in Abbotsford and San Jose...Registered one goal in 22 total NHL games and added 21 points (7-14=21) in 36 combined AHL contests with the Canucks and Barracuda.

**INTERNATIONAL PLAY:** Played for Team Canada at the following tournaments: World U18 Championship (2017, 3 GP, 3-0=3, minus-1)...World Junior Championship (2018, 5 GP, 1-3=4, plus-4).

		CARE				_						
				REGUL						LAYO		
SEASON	TEAM	LEAGUE	GP	G	Α	PTS	PIM	, GP	G	Α	PTS	PIM
2019-20	Boston Bruins	NHL	2	0	1	1	2	5	0	0	0	2
2019-20	Providence Bruins	AHL	60	23	26	49	30					
2020-21	Boston Bruins	NHL	20	1	2	3	0					
2020-21	Providence Bruins	AHL	11	0	7	7	15					
2021-22	Boston Bruins	NHL	15	0	3	3	4					
2021-22	Providence Bruins	AHL	41	10	25	35	36	2	0	1	1	0
2022-23	Boston Bruins	NHL	1	0	0	0	4					
2022-23	Vancouver Canucks	NHL	47	4	4	8	12					
2023-24	Vancouver Canucks	NHL	5	1	0	1	0					
2023-24	San Jose Sharks	NHL	17	0	0	0	6					
2023-24	Abbotsford Canucks	AHL	9	1	6	7	6					
2023-24	San Jose Barracuda	AHL	27	6	8	14	12					
	NHL Totals		107	6	10	16	28	5	0	0	0	2

## REILLY WALSH (RIGH-lee WAHLSH)



Position:DefenseShoots:RightHeight:5-11Weight:192

**Age:** 25 (April 21, 1999)

Birthplace: Framingham, Massachusetts

**ACQUIRED BY KINGS:** 

Signed as a free agent on July 1, 2024

**2023-24:** Played his third full American Hockey League (AHL) season, appearing in 60 contests for the Providence Bruins...Matched career-high in goals (9)...Registered his 100th career AHL point on Oct. 13 vs. Hartford (0-1=1).

		CARE	ER :	STA	TIS	TICS	5					
			R	EGUL	AR SI	EASO	V		PL	AYO	FFS	
SEASON	TEAM	LEAGUE	GP	G	Α	PTS	PIM	GP	G	Α	PTS	PIM
2017-18	Harvard University	ECAC	33	7	13	20	16					
2018-19	Harvard University	ECAC	33	12	19	31	12					
2019-20	Harvard University	ECAC	30	8	19	27	8					
2020-21	Binghamton Devils	AHL	33	5	10	15	12					
2021-22	New Jersey Devils	NHL	1	0	1	1	0					
2021-22	Utica Comets	AHL	70	9	34	43	16	1	0	2	2	0
2022-23	Utica Comets	AHL	71	9	32	41	40	6	4	1	5	0
2023-24	Providence Bruins	AHL	60	9	19	28	14	4	0	2	2	0
	NHL Totals		1	0	1	1	0	-	-		-	-

## KOEHN ZIEMMER (KOH-ehn ZEE-muhr)



Position:Right WingShoots:RightHeight:6-1Weight:205

Age: 31 (Aug. 19, 1992)
Birthplace: Jihlava, Czechia
ACQUIRED BY KINGS:

Selected in the third round (78th overall) of the 2023 NHL

Draft

**2023-24:** Served as alternate captain in his fourth and final campaign with the Prince George Cougars in the Western Hockey League (WHL)...Finished with 31 points (11-20=31) in 23 regular season games played...Notched 10 points (4-6=10) and a plus-7 rating in 15 postseason appearances.

		CARE	ER:	STA	TIS	TICS	5						
			R	EGUL/	AR SI	EASO	V			PI	.AYO	FFS	
SEASON	TEAM	LEAGUE	GP	G	Α	PTS	PIM	1	GP	G	Α	PTS	PIM
2019-20	Prince George Cougars	WHL	2	0	0	0	0		_	_	_	_	_
2020-21	Prince George Cougars	WHL	22	9	3	12	4		_	_	_	_	_
2021-22	Prince George Cougars	WHL	68	30	27	57	32		4	0	2	2	11
2022-23	Prince George Cougars	WHL	68	41	48	89	43		10	3	4	7	7
2023-24	Prince George Cougars	WHL	23	11	20	31	11		15	4	6	10	12

## TAYLOR WARD (TAY-luhr WOHRD)



Position:Right WingShoots:RightHeight:6-2Weight:207

**Age:** 26 (March 31, 1998)

Birthplace: Kelowna, British Columbia

**ACQUIRED BY KINGS:** 

Signed as a free agent on March 19, 2022

**2023-24:** Played his second full professional season with the Ontario Reign (AHL), recording career bests in goals (11), assists (21), and points (11-21=32) in 71 games played...Finished the regular season with a team-best plus-23 rating...Registered seven points (2-5=7) and a plus-6 rating in eight Calder Cup Playoff games.

		CARE	ER:	STA	TIS	TIC	5						
			R	EGUL	AR SI	EASO	V		PI	AYO	FFS		
SEASON	TEAM	PIM	GP	G	Α	PTS	PIM						
2018-19	Univ. of Nebraska-Omah	na NCAA	35	9	18	27	18	_	_	_	_	_	
2019-20	Univ. of Nebraska-Omah	na NCAA	32	16	11	27	42	_	_	_	_	_	
2020-21	Univ. of Nebraska-Omah	na NCAA	26	13	9	22	20	_	_	_	_	_	
2021-22	Univ. of Nebraska-Omah	a NCAA	38	19	20	39	39	_	_	_	_	_	
2021-22	Ontario Reign	AHL	16	3	7	10	9	5	0	1	1	0	
2022-23	Ontario Reign	AHL	71	9	17	26	46	1	0	0	0	0	
2023-24	Ontario Reign	AHL	71	11	21	32	60	8	2	5	7	2	

## **RYAN CONMY**



Position:CenterShoots:RightHeight:5-10Weight:188

Age: 19 (Oct. 23, 2004)
Birthplace: Alexandria, Va.
ACQUIRED BY KINGS:

Selected in the sixth round (182nd overall) of the 2023 NHL Draft

		<b>CARE</b>	ER :	STA	TIST	TIC:	5						
			P	LAYO	FFS								
SEASON	TEAM	LEAGUE	GP	G	Α	PTS	PIM	GP	G	Α	PTS	PIM	
2022-23	Sioux City Musketeers	USHL	60	33	29	62	14	2	1	1	2	2	
2023-24	Univ. of New Hampshire	NCAA	34	14	17	31	14	_	_	_	_	_	

## **KENNY CONNORS**



Position:CenterShoots:LeftHeight:6-1Weight:199

Age: 21 (March 10, 2003)
Birthplace: Glen Mills, Pa.
ACQUIRED BY KINGS:

Selected in the fourth round (103rd overall) of the 2022 NHL Draft

		CARE	ER:	STA	ΓIST	rics	5						
				REGUL	AR SE	ASON			P	LAYO	FFS		
SEASON	TEAM	LEAGUE	GP	G	Α	PTS	PIM	GP	G	Α	PTS	PIM	
2019-20	U.S. National U17 Team	USDP	2	0	0	0	0	—	_	_	_	_	
2020-21	Dubuque Fighting Saints	USHL	50	3	15	18	16	2	1	0	1	0	
2021-22	Dubuque Fighting Saints	USHL	61	25	31	56	45	2	0	1	2	0	
2022-23	UMass - Amherst	NCAA	32	9	17	26	8	—	_	_	_	_	
2023-24	UMass - Amherst	NCAA	37	7	15	22	14	_	_	_	_	_	

## **BRADEN DOYLE**



Position:DefenseShoots:LeftHeight:5-11Weight:162

Age: 23 (Aug. 24, 2001)

Birthplace: Lynnfield, Massachusetts

ACQUIRED BY KINGS:

Selected in the sixth round (157th overall) of the 2019 NHL Draft

				PI	LAYO	FFS								
SEASON	TEAM	(	iP	G	Α	PTS	PIM							
2016-17	Lawrence Academy	USHS	27	4	14	18	_		_	_	_	_	_	
2017-18	Lawrence Academy	USHS	31	5	19	24	_		_	_	_	_	_	
2018-19	Lawrence Academy	USHS	28	5	24	29	12		_	_	_	_	_	
2018-19	Dubuque Fighting Saints	USHL	5	0	1	1	0		_	_	_	_	_	
2019-20	Dubuque Fighting Saints	USHL	48	7	25	32	14		_	_	_	_	_	
2020-21	Dubuque Fighting Saints	USHL	51	5	19	24	18		2	1	0	1	0	
2021-22	Boston University	NCAA	8	0	1	1	0		_	_	_	_	_	
2021-22	Penticton Vees	BCHL	27	3	24	27	10		17	0	7	7	2	
2022-23	Northeastern University	NCAA	23	1	7	8	6		_	_	_	_	_	
2022-23	Northeastern University	NCAA	13	1	0	1	0		_	_	_	_	_	

## **CARTER GEORGE**



Position:GoaltenderCatches:LeftHeight:6-1Weight:195


**Age:** 18 (May 20, 2006) **Birthplace:** Thunder Bay, Ontario

ACQUIRED BY KINGS:

Selected in the second round (57th overall) of the 2024 NHL Draft

		CA		ER ST		TIC	S						
			RI	EGULAR SI	EASON								
SEASON	TEAM	LEAGUE	GP	MIN	GA	SO	GAA	W	L	OTL	SVS	PCT	
2022-23	St. Mary's Lincolns	GOJHL	17	965	44	1	2.74	13	2	1	446	.924	
2022-23	Owen Sound Attack	OHL	10	573	23	0	2.41	7	3	0	280	.910	
2023-24	Owen Sound Attack	OHL	56	3,250	179	4	3.30	23	21	6	1,744	.907	

## **LIAM GREENTREE**



Position:Right WingShoots:LeftHeight:6-2Weight:210

Age: 18 (Jan. 1, 2006)
Birthplace: Oshawa, Ontario

ACQUIRED BY KINGS: Selected in the first round (26th overall) of the

2024 NHL Draft

		CARE	EK :	SIA	115	HCS	•							
				REGUL	AR SE	ASON				P	LAYO	FFS		
SEASON	TEAM	LEAGUE	GP	G	Α	PTS	PIM	- 1	GP	G	Α	PTS	PIM	
2022-23	Windsor Spitfires	OHL	61	25	20	45	26		4	0	1	1	0	
2023-24	Windsor Spitfires	OHL	64	36	54	90	33		_	_	-	_	_	

## **JACK HUGHES**



Position:CenterShoots:LeftHeight:5-11Weight:170

**Age:** 20 (Nov. 2, 2003)

Birthplace: Westwood, Massachusetts

ACQUIRED BY KINGS: Selected in the second round (51st overall) of the

2022 NHL Draft

ı			CARE	ER:	STA'	TIST	rics	5						
					REGUL	AR SE	ASON			1	PLAYO	FFS		
	SEASON	TEAM	LEAGUE	GP	G	Α	PTS	PIM	GP	G	Α	PTS	PIM	
	2019-20	U.S. National U17 Team	USDP	49	14	24	38	28	-	_	_	_	_	
	2020-21	U.S. National U18 Team	USDP	38	8	26	34	24	-	_	_	_	_	
	2021-22	Northeastern University	NCAA	39	7	9	16	28	-	_	_	_	_	
	2022-23	Northeastern University	NCAA	32	5	11	16	16	-	_	_	_	_	
	2023-24	Boston University	NCAA	38	7	12	19	12	_	_	_	_	_	
		•												

85

## KIRILL KIRSANOV



Position:DefenseShoots:LeftHeight:6-2Weight:180

**Age:** 22 (Sept. 19, 2002)

**Birthplace:** Tver, Russia **ACQUIRED BY KINGS:** 

Selected in the third round (84th overall) of the 2021 NHL Draft

		O TILL		7117									
				P	LAYO	FFS							
SEASON	TEAM	LEAGUE	GP	G	Α	PTS	PIM	GP	G	Α	PTS	PIM	
2020-21	SKA St. Petersburg	KHL	29	0	3	3	0	6	0	1	1	2	
2020-21	SKA-1946 St. Petersburg	MHL	8	0	4	4	4	2	1	0	1	4	
2021-22	SKA St. Petersburg	KHL	24	0	4	4	4	-	_	_	_	_	
2021-22	SKA-Necva St. Petersburg	VHL	4	1	1	2	2	17	3	2	5	2	
2021-22	SKA-1946 St. Petersburg	MHL	3	1	2	3	2	7	1	1	2	4	
2022-23	SKA St. Petersburg	KHL	9	0	1	1	4	-	_	_	_	_	
2022-23	SKA-Necva St. Petersburg	VHL	31	4	10	14	14	-	_	_	_	_	
2023-24	Torpedo Nizhny Novaorod	KHL	22	2	2	4	1	_	_	_	_	_	

CAREER STATISTICS

## **MATTHEW MANIA**



Position:DefenseShoots:RightHeight:6-1Weight:190

**Age:** 19 (Jan. 11, 2005) **Birthplace:** Brandon, Florida

**ACQUIRED BY KINGS:** 

Selected in the fifth round (150th overall) of the 2023 NHL Draft

		CARE	ER:	STA	TIST	rics	5							
				REGUL	AR SE	ASON				P	LAYO	FFS		
SEASON	TEAM	LEAGUE	GP	G	Α	PTS	PIM	- 1	GP	G	Α	PTS	PIM	
2021-22	Fargo Force	USHL	4	0	0	0	2		_	_	_	_	_	
2021-22	Sudbury Wolves	OHL	49	2	11	13	24		_	_	_	_	_	
2022-23	Sudbury Wolves	OHL	67	10	28	38	42		4	1	1	2	6	
	Sudbury Wolves	OHL	45	4	19	23	28		9	1	2	3	2	

## **JAMES REEDER**



Position:Riught WingShoots:RightHeight:5-10Weight:230

Age: 19 (Oct. 6, 2005)
Birthplace: Glenview, Illinois

**ACQUIRED BY KINGS:** 

Selected in the seventh round (198th overall) of the 2024 NHL Draft

	CAREER STATISTICS REGULAR SEASON												
											FFS		
SEASON	TEAM	LEAGUE	GP	G	Α	PTS	PIM	GP	G	Α	PTS	PIM	
2022-23	Dubuque Fighting Saints	USHL	61	15	19	34	8	5	1	0	1	0	
2023-24	Dubuque Fighting Saints	USHL	53	20	40	60	30	11	1	4	5	2	

86 LA KINGS

## **OTTO SALIN**



Position:DefenseShoots:RightHeight:5-11Weight:187

Age: 20 (March 7, 2004)
Birthplace: Helsinki, Finland
ACQUIRED BY KINGS:

Selected in the fifth round (148th overall) of the 2022 NHL Draft

		CARE	ER:	STAT	ΓIST	rics	;							
				REGUL <i>i</i>	IR SE	ASON				P	LAYO	FFS		
SEASON	TEAM	LEAGUE	GP	G	Α	PTS	PIM	1	GP	G	Α	PTS	PIM	
2021-22	HIFK Helsinki	SM-Liiga	6	0	1	1	2		_	_	_	_	_	
2022-23	HIFK Helsinki	SM-Liiga	27	2	6	8	10		8	0	2	2	2	
2022-23	Kiekko-Vanta	Mestis	3	2	2	4	0		_	_	_	_	_	
2023-24	HIFK Helsinki	SM-Liiga	29	0	6	6	8		_	_	_	_	_	
2023-24	TPS Turku	SM-Liiga	15	3	3	6	0		9	0	2	2	0	

## **BULAT SHAFLIGULLIN**



Position:Left WingShoots: LeftHeight:6-1Weight: 165

Age: 24 (Dec. 29, 1998)

Birthplace: Nizhnekamsk, Russia

**ACQUIRED BY KINGS:** 

Selected in the third round (82nd overall) of the 2018 NHL Draft

	(	CARE	ER :	STA	ΓIST	rics							
				REGUL	AR SE	ASON			P	LAYO	FFS		
SEASON	TEAM	LEAGUE	GP	G	Α	PTS	PIM	GP	G	Α	PTS	PIM	
2017-18	Neftekhimik Nizhnekamsk	KHL	17	0	2	2	0	1	0	0	0	27	
2018-19	Neftekhimik Nizhnekamsk	KHL	31	0	2	2	14	_	_	_	_	_	
2018-19	Reaktor Nizhnekamsk	MHL	24	14	18	32	34	4	0	3	3	2	
2019-20	Reaktor Nizhnekamsk	MHL	16	11	11	22	12	_	_	_	_	_	
2020-21	Neftekhimik Nizhnekamsk	KHL	56	7	7	14	41	_	_	_	_	_	
2021-22	Neftekhimik Nizhnekamsk	KHL	49	5	10	15	26	4	0	0	0	6	
2022-23	Neftekhimik Nizhnekamsk	KHL	30	4	9	13	27	6	0	2	2	4	
2023-24	Neftekhimik Nizhnekamsk	KHL	56	11	15	26	36	_	_	_	_	_	

## **HAMPTON SLUKYNSKY**



Position:GoaltenderCatches:LeftHeight:6-1Weight:179

Age: 18 (July 2, 2005)

Birthplace: Warroad, Minnesota

ACQUIRED BY KINGS:

Selected in the fourth round (118th overall) of the 2023 NHL Draft

		CA		ER ST		TIC	S					
			RI	EGULAR SI	EASON							
SEASON	TEAM	LEAGUE	GP	MIN	GA	SO	GAA	W	L	OTL	SVS	PCT
2021-22	Warroad High	USHS-MN	31	_	_	_	1.59	26	4	1	_	.925
2022-23	Warroad High	USHS-MN	30	_	_	_	1.47	28	1	1	_	.941
2022-23	U.S. National U18 Tea	m NTDP	2	39	0	_	.000	26	4	1	27	1.000
2023-24	Fargo Force	USHL	33	1,938	60	5	1.86	28	3	0	715	.923

## **JACK SPARKES**



Position:DefenseShoots:RightHeight:6-7Weight:227

Age: 20 (Oct. 20, 2003)
Birthplace: Ottawa, Ontario
ACQUIRED BY KINGS:

Selected in the sixth round (180th overall) of the 2022 NHL Draft

		CARE	ER S	STAT	ΠSΤ	TIC:	;						
			1	REGUL <i>i</i>	AR SE	ASON			P	LAYO	FFS		
SEASON	TEAM	LEAGUE	GP	G	Α	PTS	PIM	GP	G	Α	PTS	PIM	
2021-22	St. Michael's Buzzers	OJHL	37	5	7	12	22	3	0	1	1	2	
2022-23	Lincoln Stars	USHL	11	0	1	1	33	_	_	_	_	_	
2022-23	Muskegon Lumberjacks	USHL	42	1	6	7	100	_	_	_	_	_	
2023-24	Muskegon Lumberjacks	USHL	14	1	2	3	23	_	_	_	_	_	
2023-24	Chilliwack Bruins	BCHL	30	2	7	9	66	7	0	0	0	25	

## **JARED WOOLLEY**



Position:DefenseShoots:RightHeight:6-4Weight:210

Age: 18 (Feb. 27, 2006)
Birthplace: Oshawa, Ontario
ACQUIRED BY KINGS:

Selected in the sixth round (164th overall) of the 2024 NHL Draft

		CARE	ER :	STA	ΓIST	TIC:	;							
			REGULAR SEASON LEAGUE GP G A PTS PIM									FFS		
SEASON	TEAM	LEAGUE	GP	G	Α	PTS	PIM		GP	G	Α	PTS	PIM	
2023-24	St. Thomas Stars	GOJHL	19	6	15	21	32		_	_	_	_	_	
2023-24	London Knights	OHL	37	3	2	5	21		16	1	2	3	4	

## **JARED WRIGHT**



Position:Right WingShoots:RightHeight:6-1Weight:178

Age: 21 (Nov. 22, 2002)

Birthplace: Burnsville, Minnesota

**ACQUIRED BY KINGS:** 

Selected in the sixth round (169th overall) of the 2022 NHL Draft

I			CARE	ER :	STA	ΓIST	TIC:	5						
					REGUL	AR SE	ASON			P	LAYO	FFS		
	SEASON	TEAM	LEAGUE	GP	G	Α	PTS	PIM	GP	G	Α	PTS	PIM	
	2020-21	Minot Minotauros	NAHL	6	0	0	0	0	_	_	_	_	_	
	2021-22	Omaha Lancers	USHL	59	15	19	34	6	4	1	2	3	0	
	2022-23	Univ. of Denver	NCAA	34	8	4	12	2	_	_	_	_	_	
	2023-24	Univ. of Denver	NCAA	44	15	10	25	8	_	_	_	_	_	

88 **LA KINGS** 

## 2024 NHL DRAFT



# KINGS 2024 NHL DRAFT SELECTIONS

RD/PICK	K PLAYER	PO	S HT	WT	AGE	:* 2023-24 CLUB	GP	G	A	PTS	PIM
1/26th	Liam Greentree	F	6-2	210	18	Windsor Spitfires (OHL)	64	36	54	90	26
2/57th	Carter George	G	6-1	195	18	Owen Sound Attack (OHL)	56				
6/164th	Jared Woolley	D	6-4	210	18	London Knights (OHL)	37	3	2	5	21
						St. Thomas Stars (GOJHL)	19	6	15	21	32
7/198th	James Reeder	F	5-10	170	18	Dubuque Fighting Saints (USHL)	53	20	40	60	30

<sup>\*</sup>Age at time of Draft.









2024-2025

# **MEDIA GUIDE**

# ALL-TIME RECORDS

## **KINGS NHL AWARD WINNERS**

#### HART TROPHY

Anze Kopitar	2018	Finalist
Jonathan Quick	2012	Finalist
Wayne Gretzky	1991	Finalist
Wayne Gretzky	1990	Finalist
Wayne Gretzky	1989	Winner
Marcel Dionne	1981	Finalist
Marcel Dionne	1980	Finalist
Marcel Dionne	1979	Finalist
Rogie Vachon	1977	Finalist
Rogie Vachon	1975	Finalist

#### **ART ROSS TROPHY**

Wayne Gretzky	1994	Winner
Wayne Gretzky	1991	Winner
Wayne Gretzky	1990	Winner
Wayne Gretzky	1989	Finalist
Marcel Dionne	1981	Finalist
Marcel Dionne	1980	Winner
Marcel Dionne	1979	Finalist
Marcel Dionne	1977	Finalist

#### **CALDER MEMORIAL TROPHY**

Drew Doughty	2009	Finalist
Anze Kopitar	2007	Finalist
Lubomir Visnovsky	2001	Finalist
Rob Blake	1991	Finalist
Luc Robitaille	1987	Winner
Jimmy Carson	1987	Finalist
Larry Murphy	1981	Finalist
Mario Lessard	1979	Finalist
Butch Goring	1970	Finalist
Gerry Desjardins	1969	Finalist
Bill Flett	1968	Finalist

#### JAMES NORRIS MEMORIAL TROPHY

Drew Doughty	2018	Finalist
Drew Doughty	2016	Winner
Drew Doughty	2015	Finalist
Drew Doughty	2010	Finalist
Rob Blake	2000	Finalist
Rob Blake	1998	Winner
Steve Duchesne	1989	Finalist

#### **LADY BYNG MEMORIAL TROPHY**

Anze Kopitar	2023	Winner
Anze Kopitar	2016	Winner
Anze Kopitar	2015	Finalist
Anze Kopitar	2010	Finalist
Ziggy Palffy	2001	Finalist
Wayne Gretzky	1994	Winner
Wayne Gretzky	1992	Winner
Wayne Gretzky	1991	Winner
Wayne Gretzky	1990	Finalist
Wayne Gretzky	1989	Finalist
Jimmy Carson	1988	Finalist
Marcel Dionne	1983	Finalist
Marcel Dionne	1980	Finalist
Marcel Dionne	1979	Finalist
Butch Goring	1978	Winner
Marcel Dionne	1977	Winner
Butch Goring	1976	Finalist
Butch Goring	1975	Finalist
Bob Nevin	1975	Finalist
Butch Goring	1974	Finalist

#### FRANK J. SELKE TROPHY

Anze Kopitar	2018	Winner
Anze Kopitar	2016	Winner
Anze Kopitar	2015	Finalist
Anze Kopitar	2014	Finalist
Anze Kopitar	2013	Finalist

#### **VEZINA TROPHY**

Jonathan Quick	2016	Finalist
Jonathan Quick	2014	Finalist
Jonathan Quick	2012	Finalist
Kelly Hrudey	1991	Finalist
Rogie Vachon/		
Gary Edwards	1975	Finalist

#### **WILLIAM M. JENNINGS TROPHY**

Jonathan Quick	2018	Winner
Jonathan Quick	2014	Winner
Jonathan Quick	2012	Finalist

#### NHL GENERAL MANAGER OF THE YEAR

Dean Lombardi 2014 Finalist

### **KINGS NHL AWARD WINNERS**

#### **JACK ADAMS AWARD**

Bob Pulford	1975	Winner
Bob Berry	1981	Finalist
Pat Quinn	1985	Finalist
Tom Webster	1991	Finalist
Larry Robinson	1998	Finalist
Andy Murray	2000	Finalist
Terry Murray	2010	Finalist

## MAURICE "ROCKET" RICHARD TROPHY

(No Winners or Finalists)

#### BILL MASTERTON MEMORIAL TROPHY

Dave Taylor	1991	Winner	
Bob Bourne	1988	Winner	
Butch Gorina	1978	Winner	

#### **CONN SMYTHE TROPHY**

Justin Williams	2014	Winner
Jonathan Quick	2012	Winner

#### KING CLANCY MEMORIAL TROPHY

Dave Taylor 1991 Winner

#### **TED LINDSAY AWARD**

Marcel Dionne	1980	Winner
Marcel Dionne	1070	Winner

#### MARK MESSIER NHL LEADERSHIP AWARD

Anze Kopitar 2022 Winner Dustin Brown 2014 Winner

#### NHL FOUNDATION PLAYER AWARD

Dustin Brown 2011 Winner

#### KINGS FIRST TEAM NHL ALL-STARS

NAME	YEAR
Drew Doughty	2017-18
Drew Doughty	2015-16
Rob Blake	1997-98
Luc Robitaille	1992-93
Wayne Gretzky	1990-91
Luc Robitaille	1990-91
Luc Robitaille	1989-90
Luc Robitaille	1988-89
Luc Robitaille	1987-88
Charlie Simmer	1980-81
Marcel Dionne	1979-80
Charlie Simmer	1979-80
Marcel Dionne	1976-77

#### KINGS SECOND TEAM NHL ALL-STARS

NAME	YEAR
Drew Doughty	2014-15
Jonathan Quick	2011-12
Drew Doughty	2009-10
Luc Robitaille	2000-01
Rob Blake	1999-00
Wayne Gretzky	1993-94
Luc Robitaille	1991-92
Wayne Gretzky	1989-90
Wayne Gretzky	1988-89
Luc Robitaille	1986-87
Marcel Dionne	1980-81
Mario Lessard	1980-81
Dave Taylor	1980-81
Marcel Dionne	1978-79
Rogie Vachon	1976-77
Rogie Vachon	1974-75

#### KINGS NHL ALL-ROOKIE SELECTIONS

NAME	YEAR
Drew Doughty	2008-09
Lubomir Visnovsky	2000-01
Jamie Storr	1998-99
Jamie Storr	1997-98
Rob Blake	1990-91
Jimmy Carson	1986-87
Steve Duchesne	1986-87
Luc Robitaille	1986-87

## KINGS IN THE NHL ALL-STAR GAME

Year	Venue	Representative(s)
1968	Toronto	Joyal <sup>1</sup> , Sawchuk
1969	Montreal	White
1970	St. Louis	White
1971	Boston	Flett
1972	Minnesota	Lonsberry
1973	New York Rangers	Berry, Harper, Marotte, Vachon
1974	Chicago	Berry
1975	Montreal	Harper, Murdoch, Vachon
1976	Philadelphia	Dionne
1977	Vancouver	Dionne
1978	Buffalo	Dionne, Vachon
1979	Challenge Cup*	Dionne
1980	Detroit	Dionne, Goring <sup>2</sup> , Murphy <sup>3</sup>
1981	Los Angeles	Dionne, Lessard, Simmer, Taylor
1982	Washington	Taylor
1983	New York Islanders	Dionne
1984		Nicholls <sup>4</sup> , Simmer <sup>5</sup>
	New Jersey	
1985	Calgary Hartford	Dionne
1986	Rendez-Vous '87**	Taylor
1987		D-l-ta-til-
1988	St. Louis	Robitaille
1989	Edmonton	Duchesne, Gretzky*, Nicholls, Robitaille
1990	Pittsburgh	Duchesne, Gretzky, Nicholls, Robitaille
1991	Chicago	Gretzky, Robitaille, Sandstrom
1992	Philadelphia	Gretzky, Robinson, Robitaille
1993	Montreal	Gretzky, Kurri, Robitaille
1994	New York Rangers	Blake, Gretzky, Taylor
1995	No Game Played - Lockout	
1996	Boston	Gretzky
1997	San Jose	Khristich <sup>6</sup>
1998	Vancouver	
1999	Tampa Bay	Blake, Norstrom, Robitaille
2000	Toronto	Blake
2001	Colorado	Blake, Palffy, Robitaille
2002	Los Angeles	Modry, Palffy
2003	Florida	Schneider_
2004	Minnesota	Norstrom <sup>7</sup>
2005	No Game Played - Lockout	
2006	No Game Played - Olympics	
2007	Dallas	Visnovsky
2008	Atlanta	Kopitar
2009	Montreal	Brown
2010	No Game Played - Olympics	
2011	Raleigh	Kopitar
2012	Ottawa	Quick
2013	No Game Played - Lockout	
2014	No Game Played - Olympics	
2015	Columbus	Doughty, Kopitar
2016	Nashville	Doughty, Quick
2017	Los Angeles	Carter, Doughty
2018	Tampa Bay	Doughty, Kopitar
2019	San Jose	Doughty
2020	St. Louis	Kopitar
2021	No Game Played - COVID 19	-
2022	Las Vegas	Kempe
2023	Florida	Fiala
2024	Toronto	Talbot
	ge Cup - a series between the Soviet Un	

- In 1979, the Challenge Cup a series between the Soviet Union and Team NHL replaced the All-Star Game.
- $^{\star\star}$  In 1987, Rendez-Vous '87 two games between the Soviet Union and Team NHL replaced the All-Star Game.
- # Named the All-Star Game MVP.
- 1 Selected for the game but did not play.
- 2 Replaced injured Charlie Simmer.
- 3 Replaced injured Dave Taylor.
- 4 Replaced injured Marcel Dionne.
- 5 Replaced injured Jari Kurri.
- 6 Replaced injured Rob Blake.
- 7 Replaced injured Ziggy Palffy.

#### NHL ALL-STAR NOTES

#### 2023 Notes:

- Kevin Fiala represented the Kings for his first career All-Star appearance.
- Fiala became the seventh different player to represent Los Angeles at the All-Star Game since 2008.
- Fiala finished second in the faster skater competition with a time of 14.115 seconds

#### 2022 Notes:

- Adrian Kempe represented the Kings for his first career All-Star appearance.
- Kempe became the sixth different player to represent Los Angeles at the All-Star Game since 2008.
- Kempe finished second in the faster skater competition with a time of 13.585 seconds.

#### 2020 Notes:

- Anze Kopitar represented the Kings for the fifth time in his career.
- Kopitar recorded four assists in the 2 games he played for the Pacific Division All-Stars.
- Kopitar and the Pacific Division All-Stars won for the third time since the format changed to a 3-on-3, single elimination tournament in 2016.

#### 2019 Notes:

- · Drew Doughty represented the Kings while appearing in his fifth straight All-Star Game and fifth overall.
- Doughty and the Pacific Division All-Stars lost to the Central Division 10-4 in the first semifinal game.
- Doughty also placed third in accuracy shooting during the skills competition.

- Drew Doughty and Anze Kopitar helped the Pacific Division All-Stars win a second NHL All-Star Game in the past three seasons as the Pacific Division beat the Atlantic Division 5-2 in the Final.
- Since 2016, the traditional NHL All-Star Game format has been replaced by a four-team, 3-on-3, single elimination tournament, with one team representing each of the league's four divisions.
- · For Doughty, it was his fourth straight appearance in the All-Star Game and his fourth appearance overall.
- For Kopitar, it was his fourth appearance in the All-Star Game. He was also an All-Star in 2015, 2011 and
- Jonathan Quick was also named a 2018 NHL All-Star but missed the game because of injury.

- Los Angeles and STAPLES Center served as hosts for the 2017 NHL All-Star Weekend (January 28-29, 2017). This was the city's third time as a host city and first time since 2002.
- The Kings also hosted the 2002 event at STAPLES Center and the 1981 event at the Great Western Forum.
- · For Drew Doughty, 2017 marked both his third career All-Star appearance and his third straight All-Star appearance (all with the Kings).
- For Jeff Carter, his 2017 All-Star appearance was his first as a King and second overall (2009 with Philadelphia).
- Doughty and Carter, representing the Pacific Division, lost to the Metropolitan Division by a score of 4-3 in the Final after beating the Central Division 10-3 in the opening round of inter-divisional play.

#### 2016 Notes:

- Drew Doughty and Jonathan Quick represented the Pacific Divison in 2016 as did Kings head coach Darryl Sutter - as a new 3-on-3 tournament to determine a winner was introduced for the All-Star Game.
- The new format divided the All-Star Game into three 20-minute games, with star players from each division making up the four All-Star teams: Pacific. Central, Atlantic, and Metropolitan.
- The players faced off in a winner-take-all \$1 million inter-division tournament, with the Pacific Division beating the Atlantic Division 1-0 in the Final.

- Drew Doughty and Anze Kopitar both played for Team Foligno in 2015, and that team was coached by Kings head coach Darryl Sutter.
- The 2015 All-Star Game featured a draft format where first captains were selected for each team (Team Foligno and Team Toews), and then those captains drafted their respective teams from the remaining All-Stars.
- Team Toews beat Team Foliano 17-12 to win the 2015 All-Star Game.

## KINGS IN THE NHL YOUNGSTARS GAME

Year	Venue	Representative(s)
2002	Los Angeles	
2003	Florida	Frolov
2004	Minnesota	
2005	No Game Played - Lockout	
2006	No Game Played - Olympics	
2007	Dallas	Kopitar
2008	Atlanta	Johnson
2009	Montreal	Doughty, Ersberg <sup>1</sup>
2010	No Game Played - Olympics	

<sup>&</sup>lt;sup>1</sup> Selected for the game but did not play because of an injury.

The NHL eliminated the YoungStars Game in 2011 choosing instead to have rookies participate in the Super Notes: Skills Competition.

#### KINGS ANNUAL TEAM AWARD WINNERS

#### MOST VALUABLE PLAYER "BILL LIBBY MEMORIAL AWARD"

The Bill Libby Memorial Award is named after former Los Angeles sportswriter Bill Libby, who passed away on June 18, 1984. The media annually determines which player was the team's Most Valuable Player at the conclusion of each season.

at the con	clasion of cach scaso
1967-68	Eddie Joyal
1968-69	Gerry Desjardins
1969-70	Ross Lonsberry
1970-71	Juha Widing
1971-72	Gilles Marotte
1972-73	Rogie Vachon
1973-74	Rogie Vachon (2)
1974-75	Rogie Vachon (3)
1975-76	Marcel Dionne
1976-77	Marcel Dionne (2)
1977-78	Butch Goring
1978-79	Marcel Dionne (3)
1979-80	Marcel Dionne (4)
1980-81	Mario Lessard
1981-82	Marcel Dionne (5) Dave Taylor
1982-83	Marcel Dionne (6)
1983-84	Charlie Simmer
1984-85	Marcel Dionne (7)
1985-86	Marcel Dionne (8)
1986-87	Roland Melanson
1987-88	Jimmy Carson
1988-89	Wayne Gretzky
1989-90	Wayne Gretzky (2)
1990-91	Wayne Gretzky (3)
1991-92	Kelly Hrudey
1992-93	Luc Robitaille
1993-94	Wayne Gretzky (4)
1994-95	Kelly Hrudey (2)
1995-96	Dimitri Khristich
1996-97	Dimitri Khristich (2)
1997-98	Rob Blake
1998-99	Luc Robitaille (2)
1999-00	Rob Blake (2)
2000-01	Luc Robitaille (3)
2001-02	Jason Allison
2002-03	Ziggy Palffy
2003-04	Luc Robitaille (4)
2004-05	DNP – Lockout
2005-06	Lubomir Visnovsky
2006-07	Michael Cammalleri
2007-08	Anze Kopitar
2008-09	Dustin Brown
2009-10	Anze Kopitar (2)
2010-11	Anze Kopitar (2)
2011-12	Jonathan Quick
2012-13	Jeff Carter
2012-13	Anze Kopitar (4)
2013-14	Drew Doughty
	Anze Kopitar (5)
2015-16 2016-17	Jeff Carter (2)
	Anze Kopitar (6)
2017-18	
2018-19	Dustin Brown (2)
2019-20	Anze Kopitar (7)
2020-21	Anze Kopitar (8)
2021-22	Phillip Danault
2022-23	Anze Kopitar (9)
2023-24	Adrian Kempe

#### **OUTSTANDING DEFENSEMAN**

The media also votes on whom nas Most man over the

Outstandi	o be the Kings Most ng Defenseman over th each season.
1976-77	Gary Sargent
1977-78	Randy Manery
1978-79	Randy Manery (2)
1979-80	Doug Halward
1980-81	Dave Lewis
1981-82	Larry Murphy
1982-83	Jay Wells
1983-84	Jay Wells (2)
1984-85	Mark Hardy
1985-86	Jay Wells (3)
1986-87	Mark Hardy (2)
1987-88	Tom Laidlaw
1988-89	Steve Duchesne
1989-90	Tim Watters
1990-91	Rob Blake
1991-92	Rob Blake (2)
1992-93	Rob Blake (3)
1993-94	Rob Blake (4)
1994-95	Darryl Sydor
1995-96	Steven Finn
1996-97	Mattias Norstrom
1997-98	Rob Blake (5)
1998-99	Mattias Norstrom (2)
1999-00	Rob Blake (6)
2000-01	Mattias Norstrom (3)
2001-02	Aaron Miller
2002-03	Mattias Norstrom (4)
2003-04	Lubomir Visnovsky
2004-05	DNP – Lockout
2005-06	Lubomir Visnovsky (2)
2006-07	Lubomir Visnovsky (3)
2007-08	Jack Johnson
2008-09	Drew Doughty
2009-10	Drew Doughty (2)
2010 11	Deare Davishty (2)

#### 2010-11 Drew Doughty (3) 2011-12 Willie Mitchell 2012-13 Drew Doughty (4) 2013-14 Drew Doughty (5)

2014-15 Drew Doughty (6) 2015-16 Drew Doughty (7) 2016-17 Drew Doughty (8) 2017-18 Drew Doughty (9) 2018-19 Drew Doughty (10) 2019-20 Matt Roy

2020-21 Drew Doughty (11) 2021-22 Matt Roy (2) 2022-23 Drew Doughty (12) 2023-24

Drew Doughty (13)

#### DEFENSIVE PLAYER

The Best Defensive Player Award is given out to any player (forward, defenseman or goaltender) whom the media feels exhibits the best prowess on the defensive end of the ice.

1988-89 Tom Laidlaw 1989-90 Steve Kasper 1990-91 Steve Kasper (2) 1991-92 John McIntvre 1992-93 Jari Kurri 1993-94 Jari Kurri (2) 1994-95 Pat Conacher 1995-96 Kevin Todd 1996-97 Ian Laperriere 1997-98 Ian Laperriere (2) 1998-99 Ian Laperriere (3) 1999-00 Mattias Norstrom 2000-01 Mattias Norstrom (2) 2001-02 Aaron Miller 2002-03 Mattias Norstrom (3) 2003-04 Mattias Norstrom (4) 2004-05 DNP - Lockout 2005-06 Mattias Norstrom (5) 2006-07 Derek Armstrona 2007-08 Patrick O'Sullivan 2008-09 Michal Handzus 2009-10 Michal Handzus (2) 2010-11 Anze Kopitar 2011-12 Jonathan Quick 2012-13 Anze Kopitar (2) 2013-14 Anze Kopitar (3) 2014-15 Anze Kopitar (4) 2015-16 **Drew Doughty** Jonathan Quick (2) 2016-17 Drew Doughty (2) 2017-18 Anze Kopitar (5) 2018-19 Jack Campbell 2019-20 Matt Roy 2020-21 Drew Doughty (3) 2021-22 Trevor Moore 2022-23 Anze Kopitar (6) 2023-24 Anze Kopitar (7)

#### **MOST POPULAR PLAYER**

The Most Popular Player Award is determined annually by the Kings Booster Club.

1968-69 Eddie Joyal 1969-70 Eddie Joyal (2) 1970-71 Gilles Marotte 1971-72 Ralph Backstrom 1972-73 Butch Goring 1973-74 Dan Maloney 1974-75 Butch Goring (2) 1975-76 Butch Goring (3) 1976-77 Rogie Vachon 1977-78 Butch Goring (4) 1978-79 Marcel Dionne 1979-80 Marcel Dionne (2) 1980-81 Charlie Simmer 1981-82 Dave Taylor 1982-83 No vote 1983-84 Bernie Nicholls 1984-85 Marcel Dionne (3) 1985-86 Marcel Dionne (4) 1986-87 Jimmy Carson 1987-88 Luc Robitaille 1988-89 Wayne Gretzky 1989-90 Marty McSorley 1990-91 Marty McSorley (2) 1991-92 Luc Robitaille (2)

Marty McSorley (3)

Wayne Gretzky (2)

Kelly Hrudey

Eric Lacroix

1992-93

1993-94

1994-95

1995-96

## **KINGS ANNUAL TEAM AWARD WINNERS**

	IIIIAAD WIAIA
1996-97	Dan Bylsma Ian Laperriere
MOST PO	PULAR PLAYER (Cont'd.)
1997-98	Rob Blake
1998-99	Luc Robitaille (3)
1999-00	lan Laperriere (2)
2000-01	lan Laperriere (3)
2001-02	Adam Deadmarsh
2002-03	lan Laperriere (4)
2003-04	Alexander Frolov
2004-05	DNP – Lockout
2005-06	Luc Robitaille (4)
2006-07	Anze Kopitar
2007-08	Dustin Brown
2008-09	Dustin Brown (2)
2009-10	Dustin Brown (3)
2010-11	Anze Kopitar (2)
2011-12	Jonathan Quick
2012-13	Dustin Brown (4)
2013-14	Drew Doughty
2014-15	Jonathan Quick (2)
2015-16	Jonathan Quick (3)
2016-17	Jeff Carter
2017-18	Jonathan Quick (4)
2018-19	Dustin Brown (5)
2019-20	Blaze Lizotte
2020-21	Anze Kopitar (2)
2021-22	Adrian Kempe
2022-23	Adrian Kempe (2)
2023-24	Kevin Fiala

# MOST INSPIRATIONAL PLAYER "ACE BAILEY MEMORIAL AWARD"

The Ace Bailey Memorial Award is given out to the Kings Most Inspirational Player and is named after the late Garnet "Ace" Bailey, who spent seven years as the Kings Director of Pro Scouting before passing tragically on Sept. 11, 2001, aboard United Airlines Flight 175 with fellow Kings scout Mark Bavis. The award was first given out following the 1972-73 season and was dedicated to Ace Bailey in 2002. The players vote for the winner of this award.

1972-73 Rogie Vachon

17/2-/3	Rogie vacrion
1973-74	Terry Harper
1974-75	Bob Nevin
1975-76	Bob Nevin (2)
1976-77	Butch Goring
1977-78	Butch Goring (2)
1978-79	Dave Taylor
1979-80	Charlie Simmer
1980-81	Dave Taylor (2)
1981-82	Dave Taylor (3)
1982-83	Terry Ruskowski
1983-84	Anders Hakansson
1984-85	Dave Taylor (4)
1985-86	Dave Williams
1986-87	Dave Williams (2)
1987-88	Dave Taylor (5)
1988-89	John Tonelli
1989-90	John Tonelli (2)
1990-91	Larry Robinson
1991-92	Tony Granato
1992-93	Dave Taylor (6)

98

JAL .	LEAIVI AVVA	Th AA1
1993-94	Pat Conacher	2008-09
1994-95	Kelly Hrudey	2009-10
1995-96	Tony Granato (2)	2010-11
1996-97	lan Laperriere	2011-12
1997-98	Rob Blake	2012-13
1998-99	Mattias Norstrom	2013-14
1999-00	Garry Galley	2014-15
2000-01	lan Laperriere (2)	2015-16
2001-02	Ziggy Palffy	2016-17
2002-03	lan Laperriere (3)	2017-18
2003-04	Luc Robitaille	2018-19
2004-05	DNP – Lockout	2019-20
2005-06	Mattias Norstrom (2)	2020-21
2006-07	Tom Kostopoulos	2021-22
2007-08	Dustin Brown	2022-23
2008-09	Sean O'Donnell	2023-24
2009-10	Matt Greene	
2010-11	Matt Greene (2)	L
2011-12	Jonathan Quick	This awar
2012-13	Matt Greene (3)	team lead
2013-14	Matt Greene (4)	1967-68
2014-15	Matt Greene (5)	1707-00
2015-16	Vincent Lecavalier	1968-69
2016-17	Matt Greene (6)	
2017-18	Dustin Brown (2)	1969-70

# BEST NEWCOMER "MARK BAVIS MEMORIAL AWARD"

Dustin Brown (3)

Anze Kopitar (2)

Phillip Danault

Pheonix Copley

Viktor Arvidsson

Kyle Clifford

Anze Kopitar

2018-19

2019-20

2020-21

2021-22

2022-23

2023-24

This award is voted on by the media and given to the member of the organization that makes the greatest impact as a newcomer. The first winner of the award was former Kings owner Bruce McNall, who is the only non-player to ever win the award. In 2002, the award was named after the late Mark Bavis, a first-year Kings scout who passed away tragically aboard United Airlines Flight 175 from Boston's Logan Airport on Sept. 11, 2001. 1988-89 Bruce McNall 1989-90 Todd Elik

170770	TOGG LIIK
1990-91	Daniel Berthiaume
1991-92	Corey Millen
1992-93	Darryl Sydor Alexei Zhitnik
1993-94	Robert Lang
1994-95	Rick Tocchet
1995-96	Vitali Yachmenev
1996-97	Stephane Fiset
1997-98	Jozef Stumpel
1998-99	Donald Audette
1999-00	Ziggy Palffy
2000-01	Lubomir Visnovsky
2001-02	Jason Allison
2002-03	Alexander Frolov
2003-04	Trent Klatt
2004-05	DNP - Lockout
2005-06	Pavol Demitra
2006-07	Anze Kopitar
2007-08	Jack Johnson

2008-09	Drew Doughty
2009-10	Ryan Smyth
2010-11	Willie Mitchell
2011-12	Jeff Carter
2012-13	Jake Muzzin
2013-14	Martin Jones
2014-15	Brayden McNabb
2015-16	Milan Lucic
2016-17	Derek Forbort
2017-18	Alex Iafallo
2018-19	Austin Wagner
2019-20	Matt Roy
2020-21	Mikey Anderson
2021-22	Phillip Danault
2022-23	Kevin Fiala
2023-24	Cam Talbot
L	EADING SCORER

This award is given annually to the team leader in points scored.

1967-68 Eddie Joyal
(23-34=57)

Eddie Joyal (2) (33-19=52)

Ross Lonsberry

(20-22=42)

	(20-22-42)
1970-71	Juha Widing (25-40=65)
1971-72	Juha Widing (2) (27-28=55)
1972-73	Juha Widing (3) (16-54=70)
1973-74	Butch Goring (28-33=61)
1974-75	Bob Nevin (31-41=72)
1975-76	Marcel Dionne (40-54=94)
1976-77	Marcel Dionne (2) (53-69=122)
1977-78	Marcel Dionne (3) (36-43=79)
1978-79	Marcel Dionne (4) (59-71=130)
1979-80	Marcel Dionne (5) (53-84=137)
1980-81	Marcel Dionne (6) (58-77=135)
1981-82	Marcel Dionne (7) (50-67=117)
1982-83	Marcel Dionne (8) (56-51=107)
1983-84	Bernie Nicholls (41-54=95)
1984-85	Marcel Dionne (9) (46-80=126)
1985-86	Bernie Nicholls (2) (36-61=97)
1986-87	Luc Robitaille (45-39=84)
1987-88	Luc Robitaille (2) (53-58=111)
1988-89	Wayne Gretzky (54-114=168)
1989-90	Wayne Gretzky (2) (40-102=142)
1990-91	Wayne Gretzky (3) (41-122=163)
1991-92	Wayne Gretzky (4) (31-90=121)
1992-93	Luc Robitaille (3) (63-62=125)

## INUAL TEAM AWARD WINNERS

	KINGS ANN
1993-94	Wayne Gretzky (5)
1994-95	(38-92=130) Wayne Gretzky (6)
1995-96	(11-37=48) Dimitri Khristich
	(27-37=64)
with 81 po traded to	'95-96, Gretzky led LA pints (15-66=81), but was St. Louis after 62 games.
1996-97	Dimitri Khristich (2) (19-37=56)
1997-98	Jozef Stumpel (21-58=79)
1998-99	Luc Robitaille (4) (39-35=74)
1999-00	Luc Robitaille (5) (36-38=74)
2000-01	Ziggy Palffy (38-51=89)
2001-02	Jason Allison (19-55=74)
2002-03	Ziggy Palffy (2) (37-48=85)
2003-04	Luc Robitaille (6) (22-29=51)
2004-05	DNP – Lockout
2005-06	Lubomir Visnovsky (17-50=67)
2006-07	Michael Cammalleri (34-46=80)
2007-08	Anze Kopitar (32-45=77)
2008-09	Anze Kopitar (2) (27-39=66)
2009-10	Anze Kopitar (3) (34-47=81)
2010-11	Anze Kopitar (4) (25-48=73)
2011-12	Anze Kopitar (5) (25-51=76)
2012-13	Anze Kopitar (6) (10-32=42)
2013-14	Anze Kopitar (7) (29-41=70)
2014-15	Anze Kopitar (8) (16-48=64)
2015-16	Anze Kopitar (9) (25-49=74)
2016-17	Jeff Carter (32-34=66)
2017-18	Anze Kopitar (10) (35-57=92)
2018-19	Anze Kopitar (11) (22-38=60)
2019-20	Anze Kopitar (12)
2020-21	(21-41=62) Anze Kopitar (13)
2021-22	(13-37=50) Anze Kopitar (14) (19-48=67)
2022-23	Anze Kopitar (15)
2023-24	(28-46=74) Adrian Kempe

#### **UNSUNG HERO**

This award is determined by the players and awarded to the player that contributed the most to the team yet did not get the proper recognition for his contributions.

(28-47=75)

1968-69 Brent Hughes 1969-70 Jimmy Peters

1970-71	Paul Curtis
1971-72	Norm Mackie (trainer)
1972-73	Larry Brown
1973-74	Frank St. Marseille
1974-75	Gary Edwards
1975-76	Neil Komadoski
1976-77	Mike Murphy
1977-78	Pete Stemkowski
1978-79	Rob Palmer
1979-80	Mike Murphy (2)
1980-81	Larry Murphy
1981-82	John Paul Kelly
1982-83	John Paul Kelly (2)
1983-84	Anders Hakansson
1984-85	Phil Sykes
1985-86	Bryan Erickson
	Phil Sykes (2)
1986-87	Roland Melanson
1987-88	Tom Laidlaw
1988-89	Tim Watters
1989-90	
	Dave Taylor
1990-91	Dave Taylor (2)
1991-92	Charlie Huddy
1992-93	Pat Conacher
1993-94	Kelly Hrudey
1994-95	Pat Conacher (2)
1995-96	Steven Finn
1996-97	Byron Dafoe
1997-98	Mattias Norstrom
1998-99	Mattias Norstrom (2)
1999-00	Mattias Norstrom (3)
2000-01	Jaroslav Modry
2001-02	Aaron Miller
2002-03	Derek Armstrong
2003-04	Trent Klatt
2004-05	DNP – Lockout
2005-06	Craig Conroy
2006-07	Tom Kostopoulos
2007-08	Jeff Giuliano
2008-09	Michal Handzus
2009-10	Michal Handzus (2)
2010-11	Matt Greene
2011-12	Trevor Lewis
2011 12	Rob Scuderi
2012-13	Trevor Lewis (2)
2013-14	Trevor Lewis (3)
2013-14	
2014-13	Trevor Lewis (4) Tyler Toffoli
2015 17	
2015-16	Trevor Lewis (5)
2016-17	Trevor Lewis (6)
2017-18	Trevor Lewis (7)
2018-19	Jack Campbell
2019-20	Matt Roy
2020-21	Trevor Moore
2021-22	Blake Lizotte
2022-23	Matt Roy
2023-24	Blake Lizotte (2)

#### JIM FOX COMMUNITY SERVICE

The Jim Fox Community Service Award is determined by the Kings Care Foundation and given annually to the player that best exemplifies strong community outreach by actively working with local youth organizations and community groups to increase awareness and raise funds to support the Kings community signature initiatives - education, health-related causes and recreation.

TD AA1	MAINEUS
1988-89	Jim Fox
1989-90	Dave Taylor
1990-91	Dave Taylor (2)
1991-92	Luc Robitaille
1992-93	Tony Granato
	Marty McSorley Luc Robitaille (2)
	Dave Taylor (3)
1993-94	Dave Taylor (4)
1994-95	Tony Granato (2)
1995-96	Rob Blake
	Eric Lacroix
1996-97	Dan Bylsma
4007.00	Byron Dafoe
1997-98	Luc Robitaille (3)
1998-99	Rob Blake (2) Sean O'Donnell
1999-00	Rob Blake (3)
2000-01	Kelly Buchberger
	Stu Grimson
2001-02	Jamie Storr
2002-03	Craig Johnson
2003-04	Jamie Storr (2) Ian Laperriere
2003-04	DNP – Lockout
2005-06	Jeremy Roenick
2006-07	Derek Armstrong
2007-08	Derek Armstrong (2
2008-09	Dustin Brown
2009-10	Dustin Brown (2)
2010-11	Dustin Brown (3)
2011-12	Jonathan Bernier
2012-13	Jonathan Quick
2013-14	Jonathan Quick (2)
2014-15	Tyler Toffoli
2015-16	Tyler Toffoli (2)
2016-17	Alec Martinez
2017-18	Drew Doughty
2018-19 2019-20	Austin Wagner
2019-20	Austin Wagner (2) Not Awarded -
2020-21	COVID-19
2021-22	Dustin Brown (4)
2022-23	Kevin Fiala
2023-24	Kevin Fiala (2)

#### **DARYL EVANS** YOUTH HOCKEY SERVICE

The winner of the Daryl Evans Youth Hockey Service Award is selected by the Kings Hockey Development Department and given annually to the player that is determined to continue the club's efforts in growing the game of hockey in our area.

the game	or nockey in our area.
2014-15	Jarret Stoll
2015-16	Kyle Clifford
2016-17	Tyler Toffoli
2017-18	Tyler Toffoli (2)
2018-19	Tyler Toffoli (3)
2019-20	Trevor Lewis
2020-21	Not Awarded - COVID
	19
2021-22	Dustin Brown

2022-23 Quinton Byfield 2023-24 Phillip Danault

## KINGS INDIVIDUAL PLAYER RECORDS

#### GOALS

**MOST CAREER:** 557

Luc Robitaille, 1986-94, 1997-01, 2003-06

MOST CAREER, CENTER: 550 Marcel Dionne, 1975-87

MOST CAREER, LEFT WING: 557

Luc Robitaille, 1986-94, 1997-01, 2003-06

MOST CAREER, RIGHT WING: 431

Dave Taylor, 1977-94

MOST CAREER, DEFENSEMAN: 161

Rob Blake, 1988-01, 2006-08

MOST ONE SEASON: 70 Bernie Nicholls, 1988-89

**MOST ONE SEASON, CENTER: 70** 

Bernie Nicholls, 1988-89
MOST ONE SEASON, LEFT WING: 63

Luc Robitaille, 1992-93

MOST ONE SEASON, RIGHT WING: 47 Dave Taylor, 1980-81

MOST ONE SEASON, DEFENSEMAN: 25 Steve Duchesne, 1988-89

MOST ONE SEASON, ROOKIE: 45 Luc Robitaille, 1986-87

MOST ONE SEASON, ROOKIE DEFENSEMAN: 16 Larry Murphy, 1980-81

MOST ONE SEASON, ONE LINE: 146

Marcel Dionne (53), Charlie Simmer (56), Dave Taylor (37), 1979-80

MOST, ONE MONTH: 17

Bernie Nicholls, November of 1988 (14 Games)

#### MOST ONE GAME: 4

2/28/23, Anze Kopitar at Winnipeg 2/11/23, Adrian Kempe vs. Pittsburgh 4/5/18, Dustin Brown vs. Minnesota 3/22/18, Anze Kopitar at Colorado 11/25/93, Luc Robitaille at Quebec 2/6/92, Luc Robitaille vs. Hartford 3/30/88, Jimmy Carson vs. Calgary 11/13/84, Bernie Nicholls at Quebec 11/3/83, Brian MacLellan at Philadelphia 10/20/83, Bernie Nicholls vs. Edmonton 12/12/81, Ian Turnbull vs. Vancouver 11/18/81, Marcel Dionne vs. Detroit 3/14/81, Dave Taylor vs. Minnesota 11/1/80, Charlie Simmer at NY Islanders 10/27/79, Mike Murphy vs. Toronto 10/23/79, Marcel Dionne at Colorado 1/13/79, Marcel Dionne at Detroit 12/21/77, Syl Apps, Jr. vs. Minnesota 1/22/76, Mike Murphy vs. Toronto 3/1/75, Butch Goring vs. Minnesota 12/24/72, Serge Bernier at California

**MOST ONE PERIOD: 3** 

2/28/23, Anze Kopitar at Winnipeg 2/11/23, Adrian Kempe vs. Pittsburgh 10/18/17, Adrian Kempe vs. Montreal 1/12/06, Alexander Frolov at Boston 11/13/05, Alexander Frolov at Columbus 4/3/95, Tony Granato vs. Edmonton 3/10/90, Luc Robitaille vs. Pittsburgh 3/2/89, Steve Duchesne at St. Louis 2/4/89, Wayne Gretzky vs. Buffalo 1/12/2/88, Bernie Nicholls at Philadelphia 3/17/86, Jim Fox at Toronto 10/25/83, Bernie Nicholls vs. Hartford 11/18/81, Marcel Dionne vs. Detroit 10/16/80, Charlie Simmer vs. Quebec 2/17/8, Butch Goring vs. Washington 1/14/78, Dave Taylor at Atlanta 2/21/77, Syl Apps, Jr. vs. Minnesota 2/11/76, Mike Murphy vs. Toronto 1/12/76, Mike Murphy vs. Montreal

FASTEST 50 GOALS: 51 Games Bernie Nicholls, 1988-89 Charlie Simmer, 1980-81

FASTEST 40 GOALS: 42 Games Charlie Simmer, 1980-81

FASTEST 30 GOALS: 26 Games Bernie Nicholls, 1988-89

FASTEST 20 GOALS: 19 Games Bernie Nicholls, 1988-89 Marcel Dionne, 1981-82

MOST POWER-PLAY GOALS, CAREER: 210 Luc Robitaille, 1986-94, 1997-01, 2003-06

MOST POWER-PLAY GOALS, ONE SEASON: 26 Luc Robitaille, 1991-92

MOST POWER-PLAY GOALS, ONE GAME: 4

11/25/93, Luc Robitaille at Quebec (Tied NHL Record)

MOST SHORT-HANDED GOALS, CAREER: 25 Bernie Nicholls, 1981-90

MOST SHORT-HANDED GOALS, ONE SEASON: 8 Bernie Nicholls, 1988-89

MOST SHORT-HANDED GOALS, ONE GAME: 2 10/12/98, Yanic Perreault at Vancouver 12/11/93, Shawn McEachern vs. St. Louis

3/22/75, Bob Nevin vs. Pittsburgh
MOST GAME-WINNING GOALS, CAREER: 73
Luc Robitaille, 1986-94, 1997-01, 2003-06

MOST GAME-WINNING GOALS, ONE SEASON: 10 Charlie Simmer, 1980-81

MOST OVERTIME GOALS, CAREER: 11 Jeff Carter, 2011-20

MOST OVERTIME GOALS, ONE SEASON: 4 Jeff Carter, 2016-17

Anze Kopitar, 2015-16

MOST 50+ GOAL SEASONS: 6

Marcel Dionne, 1976-77, 1978-79, 1979-80, 1980-81, 1981-82, 1982-83

MOST CONSECUTIVE 50+ GOAL SEASONS: 5 Marcel Dionne, 1978-83

MOST 40+ GOAL SEASONS: 8

Luc Robitaille, 1986-87, 1987-88, 1988-89, 1989-90, 1990-91, 1991-92, 1992-93, 1993-94 Marcel Dionne, 1975-76, 1976-77, 1978-79, 1979-80, 1980-81, 1981-82, 1982-83, 1984-85

MOST CONSECUTIVE 40+ GOAL SEASONS: 8 Luc Robitaille, 1986-94

MOST 30+ GOAL SEASONS: 11 Luc Robitaille, 1986-94, 1998-01 Marcel Dionne, 1975-86

MOST CONSECUTIVE 30+ GOAL SEASONS: 11 Marcel Dionne, 1975-86

MOST 20+ GOAL SEASONS: 12

Luc Robitaille, 1986-94, 1998-01, 2003-04 Dave Taylor, 1977-86, 1987-89, 1990-91 Marcel Dionne, 1975-87

MOST CONSECUTIVE 20+ GOAL SEASONS: 12 Marcel Dionne, 1975-87

MOST GOALS VS. ONE OPPONENT, ONE SEASON: 12

Marcel Dionne vs. Detroit, 1978-79 (8 Games)

## KINGS INDIVIDUAL PLAYER RECORDS

#### **ASSISTS**

**MOST CAREER: 792** 

Anze Kopitar, 2006-Present

**MOST CAREER, CENTER: 792** 

Anze Kopitar, 2006-Present **MOST CAREER, LEFT WING: 597** 

Luc Robitaille, 1986-94, 1997-01, 2003-06

**MOST CAREER, RIGHT WING: 638** 

Dave Taylor, 1977-94

**MOST CAREER, DEFENSEMAN: 513** 

Drew Doughty, 2008-Present **MOST ONE SEASON: 122** 

Wavne Gretzky, 1990-91

**MOST ONE SEASON, CENTER: 122** 

Wayne Gretzky, 1990-91 **MOST ONE SEASON, LEFT WING: 63** 

Luc Robitaille, 1991-92

**MOST ONE SEASON, RIGHT WING: 67** 

Dave Taylor, 1981-82

**MOST ONE SEASON, DEFENSEMAN: 60** 

Larry Murphy, 1980-81

**MOST ONE SEASON, ROOKIE: 60** 

Larry Murphy, 1980-81

**MOST ONE SEASON, ROOKIE DEFENSEMAN: 60** 

Larry Murphy, 1980-81 (NHL Record) **MOST ONE SEASON, ONE LINE: 182** 

Marcel Dionne (84), Charlie Simmer (45),

Dave Taylor (53), 1979-80

MOST, ONE MONTH: 29

Wayne Gretzky, March of 1991 (14 Games)

**MOST ONE SEASON, GOALTENDER:** 6

Roland Melanson, 1986-87

**MOST ONE GAME:** 6

10/9/93, Tomas Sandstrom vs. Detroit

12/1/88, Bernie Nicholls vs. Toronto

MOST ONE PERIOD: 4

11/13/05, Pavol Demitra at Columbus 1/29/98, Rob Blake vs. Calgary

10/9/93, Tomas Sandstrom vs. Detroit

3/4/89, Wayne Gretzky vs. Philadelphia

MOST ASSISTS VS. ONE OPPONENT,

ONE SEASON: 16

Wayne Gretzky vs. Winnipeg, 1990-91 (8 Games)

#### POINTS

MOST CAREER: 1,307

Marcel Dionne, 1975-87

**MOST CAREER, CENTER: 1,307** 

Marcel Dionne, 1975-87

**MOST CAREER, LEFT WING: 1,154** 

Luc Robitaille, 1986-94, 1997-01, 2003-06

**MOST CAREER, RIGHT WING: 1,069** 

Dave Taylor, 1977-94

**MOST CAREER, DEFENSEMAN: 669** Drew Doughty, 2008-Present

**MOST ONE SEASON: 168** 

Wayne Gretzky, 1988-89

**MOST ONE SEASON, CENTER: 168** 

Wayne Gretzky, 1988-89

**MOST ONE SEASON, LEFT WING: 125** 

Luc Robitaille, 1992-93 (NHL Record)

**MOST ONE SEASON, RIGHT WING: 112** 

Dave Taylor, 1980-81

**MOST ONE SEASON, DEFENSEMAN: 76** 

Larry Murphy, 1980-81

**MOST ONE SEASON, ROOKIE: 84** 

Luc Robitaille, 1986-87

**MOST ONE SEASON, ROOKIE DEFENSEMAN: 76** 

Larry Murphy, 1980-81 (NHL Record)

**MOST ONE SEASON, ONE LINE: 328** 

Marcel Dionne (137), Charlie Simmer (101), Dave Taylor (90), 1979-80

MOST, ONE MONTH: 33

Wayne Gretzky, March of 1991

(14 Games)

**MOST ONE GAME: 8** 

12/1/88, Bernie Nicholls vs. Toronto (2-6=8)

**MOST ONE PERIOD: 4** 

10/18/17, Adrian Kempe vs. Montreal (3-1=4) 2/21/08, Patrick O'Sullivan vs. St. Louis (1-3=4)

11/13/05, Alexander Frolov at Columbus (3-1=4) 11/13/05, Pavol Demitra at Columbus (0-4=4)

11/13/05, Craig Conroy at Columbus (2-2=4) 10/23/01, Adam Deadmarsh at Columbus (1-3=4) 1/29/98, Rob Blake vs. Calgary (0-4=4)

10/9/93, Tomas Sandstrom vs. Detroit (0-4=4) 10/9/93, Wayne Gretzky vs. Detroit (2-2=4)

4/1/89, Bernie Nicholls vs. Vancouver (2-2=4) 3/4/89, Wayne Gretzky vs. Philadelphia (0-4=4)

2/18/89, Wayne Gretzky vs. Quebec (2-2=4) 2/4/89, Wayne Gretzky vs. Buffalo (3-1=4) 11/29/88, Wayne Gretzky vs. New Jersey (2-2=4)

10/12/88, Luc Robitaille vs. Boston (2-2=4) 3/17/87, Bernie Nicholls at Washington (2-2=4)

3/14/81, Marcel Dionne vs. Minnesota (1-3=4) 12/4/78, Vic Venasky vs. Washington (1-3=4) MOST 100+ POINT SEASONS: 7

Marcel Dionne, 1976-77, 1978-79, 1979-80, 1980-81, 1981-82, 1982-83, 1984-85 MOST CONSECUTIVE 100+ POINT SEASONS: 5

Marcel Dionne, 1978-83 MOST POINTS VS. ONE OPPONENT.

**ONE SEASON: 19** 

Wayne Gretzky vs. Winnipeg, 1990-91

(3-16=19, 8 Games)

Bernie Nicholls vs. Edmonton, 1988-89

(10-9=19, 8 Games)

#### PENALTIES

**MOST MINUTES, CAREER: 1,846** Marty McSorley, 1988-93, 1994-96

**MOST MINUTES, ONE SEASON: 399** Marty McSorley, 1992-93

**MOST MINUTES, ONE GAME: 67** 

3/11/79, Randy Holt at Philadelphia, 1 minor, 3 majors, 5 misconducts (NHL Record)

**MOST MINUTES, ONE PERIOD: 67** 

3/11/79, Randy Holt at Philadelphia, 1 minor, 3 majors, 5 misconducts (NHL Record)

**MOST PENALTIES, ONE GAME: 9** 

4/14/92, Marty McSorley vs. Vancouver

12/9/86, Larry Playfair at NY Islanders 3/11/79, Randy Holt at Philadelphia

**MOST PENALTIES, ONE PERIOD: 9** 

3/11/79, Randy Holt at Philadelphia (NHL Record)

## KINGS INDIVIDUAL PLAYER RECORDS

#### **GAMES PLAYED**

**MOST SEASONS, CAREER: 18** 

**Anze Kopitar**, 2006-Present Dustin Brown, 2003-22

MOST GAMES, CAREER: 1,373

Anze Kopitar, 2006-Present

MOST GAMES CAREER, CENTER: 1,373
Anze Kopitar, 2006-Present

MOST GAMES CAREER, LEFT WING: 1,077 Luc Robitaille, 1986-94, 1997-01, 2003-06

MOST GAMES CAREER, RIGHT WING: 1,296

Dustin Brown, 2003-22

MOST GAMES CAREER, DEFENSEMAN: 1,177 Drew Doughty, 2008-Present

MOST CONSECUTIVE GAMES: 460 Drew Doughty, 10/8/14 through 1/18/20

#### SHOTS ON GOAL

MOST CAREER: 3,848

Marcel Dionne, 1975-87

MOST CAREER, CENTER: 3,848 Marcel Dionne, 1975-87

MOST CAREER, LEFT WING: 3,091 Luc Robitaille, 1986-94, 1997-01, 2003-06

MOST CAREER, RIGHT WING: 3,360 Dustin Brown, 2003-22

MOST CAREER DEFENSEMAN: 2,468

Rob Blake, 1988-01, 2006-08 **MOST ONE SEASON:** 385 Bernie Nicholls, 1988-89

MOST ONE SEASON, DEFENSEMAN: 327 Rob Blake, 1999-00

**MOST ONE GAME: 13** 

1/28/89, Bernie Nicholls vs. Edmonton and 12/3/88, Wayne Gretzky vs Chicago

#### **GOALTENDERS**

MOST GAMES, CAREER: 743 Jonathan Quick, 2007-23

MOST GAMES, ONE SEASON: 72 Jonathan Quick, 2014-15, 2009-10

MOST GAMES ONE SEASON, ROOKIE: 61

Gerry Desjardins, 1968-69

MOST MINUTES, CAREER: 43,216 Jonathan Quick, 2007-23 (743 Games)

MOST MINUTES, ONE SEASON: 4,258 Jonathan Quick, 2009-10

MOST MINUTES, ONE SEASON, ROOKIE: 3,495 Gerry Desjardins, 1968-69

BEST GOALS AGAINST AVERAGE, CAREER (Min. 50 Games): 2 22

(Min. 50 Games): 2.22 Peter Budaj, 2015-17, 2018-19 (57 Games)

BEST GOALS AGAINST AVERAGE, ONE SEASON: (Min. 25 Games): 1.95

Jonathan Quick, 2011-12 (69 Games)
BEST GOALS AGAINST AVERAGE, ONE SEASON,

ROOKIE: (Min. 25 Games): 2.40 Jamie Storr, 1998-99 (28 Games)

MOST SHOTS FACED, CAREER: 19,960 Jonathan Quick, 2007-23 (743 Games)

MOST SHOTS FACED, ONE SEASON: 2,219 Kelly Hrudey, 1993-94

MOST SHOTS FACED, ONE SEASON, ROOKIE: 1,845

Gerry Desjardins, 1968-69

MOST SHOTS FACED, ONE GAME: 68 3/24/81, Mario Lessard at Minnesota (4-3 LA win)

MOST SAVES, CAREER: 18,188

Jonathan Quick, 2007-23 (743 Games)

MOST SAVES, ONE SEASON: 1,991

Kelly Hrudey, 1993-94

MOST SAVES, ONE GAME: 65 3/24/81, Mario Lessard at Minnesota (4-3 LA win)

BEST SAVE PERCENTAGE, CAREER

(Min. 50 Games): .918 Jack Campbell, 2016-20 (57 Games)

BEST SAVE PERCENTAGE.

ONE SEASON: (Min. 25 Games): .929 Jonathan Quick, 2011-12 (69 Games)

BEST SAVE PERCENTAGE, ONE SEASON, ROOKIE: (Min. 25 Games): .916 Jamie Storr, 1998-99 (28 Games)

MOST GOALS ALLOWED, CAREER: 1,772 Jonathan Quick, 2007-23 (743 Games)

MOST GOALS ALLOWED, ONE SEASON: 228

Kelly Hrudey, 1993-94

MOST GOALS ALLOWED, ONE SEASON,

ROOKIE: 189 Gerry Desjardins, 1968-69

MOST GOALS ALLOWED, ONE GAME: 11

10/17/88, Roland Melanson at Calgary 1/6/83, Mario Lessard at Montreal 11/25/81, Jim Rutherford at Edmonton 11/14/71, Gary Edwards at Boston

MOST SHUTOUTS, CAREER: 57 Jonathan Quick, 2007-23 (743 Games)

MOST SHUTOUTS, ONE SEASON: 10 Jonathan Quick, 2011-12

MOST SHUTOUTS, ONE SEASON, ROOKIE: 4

Martin Jones, 2013-14 Jonathan Quick, 2008-09 Jamie Storr, 1998-99 Mario Lessard, 1978-79

Gerry Desjardins, 1968-69
MOST WINS, CAREER: 370

Jonathan Quick, 2007-23 (743 Games)

MOST WINS, ONE SEASON: 40 Jonathan Quick, 2015-16

MOST WINS, ONE SEASON, ROOKIE: 23 Bob Janecyk, 1984-85

Mario Lessard, 1978-79

MOST LOSSES, CAREER: 275 Jonathan Quick, 2007-23 (743 Games)

MOST LOSSES, ONE SEASON: 31 Kelly Hrudey, 1993-94

MOST LOSSES, ONE SEASON, ROOKIE: 29 Gerry Desjardins, 1968-69

MOST TIES, CAREER: 66

Rogie Vachon, 1971-78

MOST TIES, ONE SEASON: 13

Kelly Hrudey, 1991-92 Rogie Vachon, 1977-78, 1974-75

MOST TIES, ONE SEASON, ROOKIE: 10

Mario Lessard, 1978-79

## **KINGS LEADERS YEAR-BY-YEAR**

SEASON	GOALS	ASSISTS	POINTS	PPG'S	PIM
1967-68	Flett - 26	Joyal - 34	Joyal - 57	Joyal, Lemieux - 5	Amadio - 101
1968-69	Joyal - 33	Lemieux - 29	Joyal - 52	Joyal - 9	Rolfe - 85
1969-70	Shack - 22	Goring, Rochefort - 23	Lonsberry - 42	Joyal - 6	Lonsberry - 118
1970-71	Byers - 27	Widing - 40	Widing - 65	Pulford - 6	Marotte - 96
1971-72	Widing - 27	Backstrom, Goring - 29	Widing - 55	Backstrom - 7	Corrigan - 93
1972-73	Corrigan - 37	Widing - 54	Widing - 70	Berry, Corrigan - 14	Corrigan - 146
1973-74	Goring - 28	St. Marseille - 36	Goring - 61	Berry - 8	Corrigan, Harper - 119
1974-75	Nevin - 31	Nevin - 41	Nevin - 72	Berry, Nevin, Widing - 7	
1975-76	Dionne - 40	Dionne - 54	Dionne - 94	Corrigan - 9	Hutchison - 181
1976-77	Dionne - 53	Dionne - 69	Dionne - 122	Williams - 15	Schultz - 232
1977-78	Goring - 37	Dionne - 43	Dionne - 79	Dionne, Goring - 9	Wilson - 127
1978-79	Dionne -59	Dionne - 71	Dionne - 130	Dionne - 19	Holt - 202
1979-80	Simmer - 56**	Dionne - 84	Dionne - 137**	Simmer - 21*	Wells - 113
1980-81	Dionne - 58	Dionne - 77	Dionne - 135	Dionne, Simmer - 23	Wells - 155
1981-82	Dionne - 50	Dionne, Taylor - 67	Dionne - 117	Dionne - 17	Wells - 145
1982-83	Dionne - 56	Dionne, Simmer - 51	Dionne - 107	Dionne - 17	Wells - 167
1983-84	Simmer - 44	Nicholls - 54	Nicholls - 95	Dionne, Simmer - 13	Wells - 141
1984-85	Dionne, Nicholls - 46	Dionne - 80	Dionne - 126	Dionne - 16	Wells - 185
1985-86	Dionne, Nicholls - 36	Nicholls - 61	Nicholls - 97	Dionne, Taylor - 11	Williams - 320
1986-87	Robitaille - 45	Dionne - 50	Robitaille - 84	Carson, Robitaille - 18	Williams - 358
1987-88	Carson - 55	Robitaille - 58	Robitaille - 111	Carson - 22	Playfair - 197
1988-89	Nicholls - 70	Gretzky - 114**	Gretzky - 168	Nicholls - 21	McSorley - 350
1989-90	Robitaille - 52	Gretzky - 102*	Gretzky - 142*	Robitaille - 20	McSorley - 322
1990-91	Robitaille, Sandstrom - 45	Gretzky - 122*	Gretzky - 163*	Sandstrom - 16	Miller - 259
1991-92	Robitaille - 44	Gretzky - 90*	Gretzky - 121	Robitaille - 26	McSorley - 268
1992-93	Robitaille - 63	Robitaille - 62	Robitaille - 125	Robitaille - 24	McSorley - 399*
1993-94	Robitaille - 44	Gretzky - 92*	Gretzky - 130*	Robitaille - 24	Rychel - 322
1994-95***	Tocchet - 18	Gretzky - 37	Gretzky - 48	Tocchet - 7	Johnson - 102
1995-96	Khristich - 27	Gretzky - 66	Gretzky - 81	Khristich - 12	McSorley - 148
1996-97	Ferraro - 25	Khristich - 37	Khristich - 56	Ferraro -11	Johnson - 194
1997-98	Murray - 29	Stumpel - 58	Stumpel - 79	Blake - 11	Johnson - 249
1998-99	Robitaille - 39	Robitaille - 35	Robitaille - 74	Robitaille - 11	O'Donnell - 186
1999-00	Robitaille - 36	Stumpel - 41	Robitaille - 74	Robitaille - 13	Laperriere - 185
2000-01	Palffy - 38	Palffy, Robitaille - 51	Palffy - 89	Robitaille - 16	Grimson - 235
2001-02	Palffy - 32	Allison - 55	Allison - 74	Palffy - 15	Laperriere - 125
2002-03	Palffy - 37	Palffy - 48	Palffy - 85	Palffy, Schneider - 10	Laperriere - 122
2003-04	Frolov - 24	Robitaille, Stumpel - 29	Robitaille - 51	Robitaille - 12	Avery - 261*
2004-05	DNP - Lockout				
2005-06	Cammalleri - 26	Visnovsky - 50	Visnovsky - 67	Cammalleri - 15	Avery - 257*
2006-07	Frolov - 35	Cammalleri - 46	Cammalleri - 80	Cammalleri - 16	Ivanans - 140
2007-08	Brown - 33	Kopitar - 45	Kopitar - 77	Brown, Kopitar - 12	Ivanans - 134
2008-09	Frolov - 32	Kopitar - 39	Kopitar - 66	Frolov - 12	Ivanans - 145
2009-10	Kopitar - 34	Kopitar - 47	Kopitar - 81	Kopitar - 14	Ivanans - 136
2010-11	Brown - 28	Kopitar - 48	Kopitar - 73	Smyth - 9	Clifford - 141
2011-12	Kopitar - 25	Kopitar - 51	Kopitar - 76	Brown/Williams - 9	Clifford - 123
2012-13***	Carter - 26	Kopitar - 32	Kopitar - 42	Brown/Carter - 8	Clifford - 51
2013-14	Kopitar - 29	Kopitar - 41	Kopitar - 70	Kopitar - 10	Clifford - 81 Clifford - 87
	Carter - 28	Kopitar - 48	Kopitar - 64	Gaborik - 11	
2015-16	Toffoli - 31	Kopitar - 49	Kopitar - 74	Doughty, Toffoli - 9	McNabb - 92
2016-17	Carter - 32	Kopitar - 40	Carter - 66	Carter - 10 Brown - 9	Clifford - 92
2017-18	Kopitar - 35	Kopitar - 57	Kopitar - 92		Brown - 58
2018-19	Brown/Kopitar - 22 Kopitar - 21	Kopitar - 38	Kopitar - 60	Brown - 9	Clifford - 96
	*Brown - 17	Kopitar - 41 Kopitar - 37	Kopitar - 62 Kopitar - 50	Kopitar - 7 Brown - 9	MacDermid - 47 MacDermid - 36
2020-21	Kempe - 35	Kopitar - 48	Kopitar - 67	Kaliyev, Kempe, Kopitar - 6	Lemieux - 97
2021-22	Kempe - 35	Fiala - 49	Kopitar - 74	Kempe - 11	Lizotte - 70
2022-23	Moore - 31	Kempe - 47	Kempe - 75	Flala - 11	Englund - 81
2020-24		10.11pe - 47	1.0.11pe - 70	11010 - 11	Englatia - 01

\*Led NHL \*\*Tied for NHL lead \*\*\*48-game season

**Bold** = All-time franchise single season leader

\*\*\*\*70-game season

\*\*\*\*56-game season

## **KINGS GOALTENDER LEADERS YEAR-BY-YEAR**

SEASON	GP (Minutes)	S0	<b>5</b> %	GAA	WINS
1967-68	Rutledge - 45 (2,441)	Rutledge/Sawchuk - 2	Rutledge897	Rutledge - 2.88	Rutledge - 21
1968-69	Desjardins - 61 (3,495)	Desjardins - 4	Desjardins897	Desjardins - 3.24	Desjardins - 1
1969-70	Desjardins - 43 (2,449)	Desjardins - 3	Desjardins886	Desjardins - 3.90	Desjardins - 7
1970-71	Dejordy - 60 (3,370)	Dejordy - 1	Dejordy/Norris888	Dejordy - 3.81	Dejordy - 18
1971-72	Edwards - 44 (2,502)	Edwards - 2	Edwards898	Edwards - 3.60	Edwards - 13
1972-73	Vachon - 53 (3,116)	Vachon - 4	Vachon900	Vachon - 2.85	Vachon - 22
1973-74	Vachon - 65 (3,742)	Vachon - 5	Vachon903	Vachon - 2.81	Vachon - 28
1974-75	Vachon - 54 (3,234)	Vachon - 6	Vachon927	Vachon - 2.24	Vachon - 27
1975-76	Vachon - 51 (3,052)	Vachon - 5	Vachon891	Vachon - 3.15	Vachon - 26
1976-77	Vachon - 68 (4,048)	Vachon - 8	Vachon903	Vachon - 2.73	Vachon - 33
1977-78	Vachon - 70 (4,098)	Vachon - 4	Vachon892	Vachon - 2.87	Vachon - 29
1978-79	Lessard - 49 (2,857)	Lessard - 4	Lessard892	Lessard - 3.11	Lessard - 23
1979-80	Lessard - 50 (2,825)	Grahame - 2	Grahame875	Lessard - 3.93	Lessard - 18
1980-81	Lessard - 64 (3,736)	Lessard - 2	Lessard893	Lessard - 3.26	Lessard - 35*
1981-82	Lessard - 52 (2,924)	Lessard - 2	Keans864	Keans - 4.32	Lessard - 13
1982-83	Laskoski - 46 (2,277)	Lessard/Mattsson - 1	Laskoski857	Laskoski - 4.56	Laskoski - 15
1983-84	Blake - 29 (1,631)	Mattsson - 1	Blake867	Blake - 4.34	Blake - 9
1984-85	Janecyk - 52 (3,053)	Janecyk - 2	Janecyk877	Janecyk - 3.66	Janecyk - 23
1985-86	Janecyk - 38 (2,072)		Janecyk855	Janecyk - 4.69	Janecyk - 14
1986-87	Melanson - 46 (2,727)	Eliot/Melanson - 1	Melanson881	Melanson - 3.70	Melanson - 18
1987-88	Melanson - 47 (2,675)	Melanson - 2	Healy865	Healy - 4.34	Melanson - 17
1988-89	Healy - 48 (2,699)	Hrudey - 1			Healy - 25
1989-90	Hrudey - 52 (2,860)	Hrudey - 2	Healy872 Hrudey873	Healy - 4.27 Gosselin - 3.87	Hrudey - 22
1989-90		-			-
	Hrudey - 47 (2,730)	Hrudey - 3	Hrudey900	Hrudey - 2.90	Hrudey - 26
1991-92	Hrudey - 60 (3,509)	Hrudey - 1	Hrudey897	Hrudey - 3.37	Hrudey - 26
1992-93	Hrudey - 50 (2,718)	Hrudey - 2	Hrudey/Stauber887	Stauber - 3.84	Hrudey - 18
1993-94	Hrudey - 64 (3,713)	Hrudey/Stauber - 1	Hrudey897	Hrudey - 3.68	Hrudey - 22
1994-95***	Hrudey - 35 (1,894)		Hrudey910	Hrudey - 3.14	Hrudey - 14
1995-96	Dafoe - 47 (2,666)	Dafoe - 1	Hrudey907	Hrudey - 3.26	Dafoe - 14
1996-97	Fiset - 44 (2,482)	Fiset - 4	Fiset906	Dafoe - 3.11	Dafoe/Fiset -
1997-98	Fiset - 60 (3,497)	Fiset/Storr - 2	Fiset909	Fiset - 2.71	Fiset - 26
1998-99	Fiset - 42 (2,403)	Storr - 4	Storr916	Storr - 2.40	Fiset - 18
1999-00	Fiset - 47 (2,592)	Fiset/Storr - 1	Storr908	Storr - 2.53	Fiset - 20
2000-01	Storr - 45 (2,498)	Potvin - 5	Storr899	Storr - 2.74	Storr - 19
2001-02	Potvin - 71 (4,071)	Potvin - 6	Potvin907	Potvin - 2.31	Potvin - 31
2002-03	Potvin - 42 (2,367)	Potvin/Storr - 3	Storr905	Storr - 2.54	Potvin - 17
2003-04	Cechmanek - 49 (2,701)	Cechmanek - 5	Huet907	Huet - 2.43	Cechmanek -
2004-05	DNP - Lockout				
2005-06	Garon - 63 (3,446)	Garon - 4	LaBarbera900	LaBarbera - 2.89	Garon - 31
2006-07	Garon - 32 (1,779)	Garon - 2	Garon907	Garon - 2.66	Garon - 13
2007-08	LaBarbera - 45 (2,421)	Ersberg - 2	LaBarbera910	LaBarbera - 3.00	LaBarbera - 1
2008-09	Quick - 44 (2,495)	Quick - 4	Quick914	Quick - 2.48	Quick - 21
2009-10	Quick - 72 (4,258)	Quick - 4	Quick906	Quick - 2.54	Quick - 39
2010-11	Quick - 61 (3,591)	Quick - 6	Quick918	Quick - 2.24	Quick - 35
2011-12	Quick - 69 (4,099)	Quick - 10*	Quick929	Quick - 1.95	Quick - 35
2012-13***	Quick - 37 (2,134)	Bernier/Quick - 1	Quick902	Quick - 2.45	Quick - 18
2013-14	Quick - 49 (2,904)	Quick - 6	Quick915	Quick - 2.07	Quick - 27
	Quick - 72 (4,184)	Quick - 6	Quick918	Quick - 2.24	Quick - 36
2014-15		Quick - 5	Quick918	Quick - 2.22	Quick - 40
	Quick - 68 (4,034*)				
2015-16	Quick - 68 (4,034*) Budaj - 53 (3,029)		Budaj917	Budaj - 2.12	Budaj - 27
2015-16 2016-17	Budaj - 53 (3,029)	Budaj - 7	Budaj917 Quick921	Budaj - 2.12 Quick - 2.40	Budaj - 27 Quick - 3
2015-16 2016-17 2017-18	Budaj - 53 (3,029) Quick - 64 (3,677)	Budaj - 7 Quick - 5	Quick921	Quick - 2.40	Quick - 3
2015-16 2016-17 2017-18 2018-19	Budaj - 53 (3,029) Quick - 64 (3,677) Quick - 46 (2,648)	Budaj - 7 Quick - 5 Campbell/Quick - 2	Quick921 Campbell928	Quick - 2.40 Campbell - 2.30	Quick - 3 Quick - 16
2015-16 2016-17 2017-18 2018-19 2019-20	Budaj - 53 (3,029)  Quick - 64 (3,677)  Quick - 46 (2,648)  Quick - 42 (2,516)	Budaj - 7 Quick - 5 Campbell/Quick - 2 Quick - 1	Quick921 Campbell928 Quick904	Quick - 2.40 Campbell - 2.30 Quick - 2.79	Quick - 3 Quick - 16 Quick - 16
2015-16 2016-17 2017-18 2018-19 2019-20 2020-21****	Budaj - 53 (3,029)  Quick - 64 (3,677)  Quick - 46 (2,648)  Quick - 42 (2,516)  Petersen - 35 (2,016)	Budaj - 7  Quick - 5  Campbell/Quick - 2  Quick - 1  Quick - 2	Quick921 Campbell928 Quick904 Petersen911	Quick - 2.40 Campbell - 2.30 Quick - 2.79 Quick - 2.86	Quick - 3 Quick - 16 Quick - 16 Quick - 11
2014-15 2015-16 2016-17 2017-18 2018-19 2019-20 2020-21**** 2021-22 2022-23	Budaj - 53 (3,029)  Quick - 64 (3,677)  Quick - 46 (2,648)  Quick - 42 (2,516)	Budaj - 7 Quick - 5 Campbell/Quick - 2 Quick - 1	Quick921 Campbell928 Quick904	Quick - 2.40 Campbell - 2.30 Quick - 2.79	Quick - 3 Quick - 16 Quick - 16

Note: Goalies need to appear in a minimum of 25 games to be eligible as category leaders for save percentage and goals-against average. Note: Quick ted his own single season record for most appearances (72) in 2014-15 after setting the record in 2009-10.

\*\*Ted for NHL lead \*\*\*188-game season \*\*\*\*56-game season \*\*\*56-game season \*\*\*56

## **KINGS ALL-TIME TOP TEN**

	GAMES PLAYED			GOALS			ASSISTS	
No.	Player	Total	No.	Player	Total	No.	Player	Total
1	Anze Kopitar	1,373	1	Luc Robitaille	557	1	Anze Kopitar	792
2	Dustin Brown	1,296	2	Marcel Dionne	550	2	Marcel Dionne	757
3	Drew Doughty	1,177	3	Dave Taylor	431	3	Wayne Gretzky	672
4	Dave Taylor	1,111	4	Anze Kopitar	419	4	Dave Taylor	638
5	Luc Robitaille	1,077	5	Bernie Nicholls	327	5	Luc Robitaille	597
6	Marcel Dionne	921	6	Dustin Brown	325	6	Drew Doughty	513
7	Rob Blake	805	7	Butch Goring	275	7	Bernie Nicholls	431
8	Mattias Norstrom	780	8	Wayne Gretzky	246	8	Dustin Brown	387
9	Trevor Lewis	756	9	Charlie Simmer	222	9	Butch Goring	384
10	Butch Goring	736	10	Jeff Carter	194	10	Rob Blake	333
				Mike Murphy	194			
	POINTS			PENALTY MINUTES			PPG'S	
	Player	Total		Player	Total		Player	Total
	Marcel Dionne	1,307	1	Marty McSorley	1,846	1	Luc Robitaille	210
	Anze Kopitar	1,211	2	Dave Taylor	1,589		Marcel Dionne	172
	Luc Robitaille	1,154	3	Jay Wells	1,446	3	Dave Taylor	123
	Dave Taylor	1,069	4	Rob Blake	1,231	4	Ante Ropital	120
	Wayne Gretzky	918	5	lan Laperriere	1,017	5	Dustin Brown	106
	Bernie Nicholls	758	6	Sean O'Donnell	940	6		100
	Dustin Brown	712	7	Luc Robitaille	924	7	Rob Blake	92
	Drew Doughty	669	8	Jay Miller	865	8	Drew Doughty	80
9		659	9	Mark Hardy	858	9	Charlie Simmer	79
10	Rob Blake	494	10	Tony Granato	821	10	Wayne Gretzky	63
	CUC'C			DI HE/MINHE			GWG'E	
No	SHG'S	Total	No	PLUS/MINUS	Total	No	GWG'S	Total
	Player	Total		Player	Total		Player	Total
1	<b>Player</b> Bernie Nicholls	25	1	<b>Player</b> Dave Taylor	186	1	<b>Player</b> Luc Robitaille	73
1	<b>Player</b> Bernie Nicholls Butch Goring	25 19	1 2	<b>Player</b> Dave Taylor Marcel Dionne	186 105	1 2	Player Luc Robitaille Anze Kopitar	73 71
1 2	Player Bernie Nicholls Butch Goring Mike Murphy	25 19 19	1 2 3	Player Dave Taylor Marcel Dionne Anze Kopitar	186 105 94	1 2 3	Player Luc Robitaille Anze Kopitar Marcel Dionne	73 71 59
1 2 4	Player Bernie Nicholls Butch Goring Mike Murphy Wayne Gretzky	25 19 19 17	1 2 3 4	Player Dave Taylor Marcel Dionne Anze Kopitar Ziggy Palffy	186 105 94 85	1 2 3 4	Player Luc Robitaille Anze Kopitar Marcel Dionne Dave Taylor	73 71 59 47
1 2 4 5	Player Bernie Nicholls Butch Goring Mike Murphy Wayne Gretzky Anze Kopitar	25 19 19 17 14	1 2 3 4 5	Player Dave Taylor Marcel Dionne Anze Kopitar Ziggy Palffy Charlie Simmer	186 105 94 85 84	1 2 3 4 5	Player Luc Robitaille Anze Kopitar Marcel Dionne Dave Taylor Jeff Carter	73 71 59 47 44
1 2 4 5 6	Player Bernie Nicholls Butch Goring Mike Murphy Wayne Gretzky Anze Kopitar Adrian Kempe	25 19 19 17 14 12	1 2 3 4 5 6	Player Dave Taylor Marcel Dionne Anze Kopitar Ziggy Palffy Charlie Simmer Bob Murdoch	186 105 94 85 84 80	1 2 3 4 5 6	Player Luc Robitaille Anze Kopitar Marcel Dionne Dave Taylor Jeff Carter Dustin Brown	73 71 59 47 44 42
1 2 4 5 6	Player Bernie Nicholls Butch Goring Mike Murphy Wayne Gretzky Anze Kopitar Adrian Kempe Ziggy Palffy	25 19 19 17 14 12	1 2 3 4 5 6 7	Player Dave Taylor Marcel Dionne Anze Kopitar Ziggy Palffy Charlie Simmer Bob Murdoch Tyler Toffoli	186 105 94 85 84 80 79	1 2 3 4 5 6 7	Player Luc Robitaille Anze Kopitar Marcel Dionne Dave Taylor Jeff Carter Dustin Brown Drew Doughty	73 71 59 47 44 42 33
1 2 4 5 6 7	Player Bernie Nicholls Butch Goring Mike Murphy Wayne Gretzky Anze Kopitar Adrian Kempe Ziggy Palffy Trevor Moore	25 19 19 17 14 12 10	1 2 3 4 5 6 7 8	Player Dave Taylor Marcel Dionne Anze Kopitar Ziggy Palffy Charlie Simmer Bob Murdoch Tyler Toffoli Terry Harper	186 105 94 85 84 80 79	1 2 3 4 5 6 7 8	Player Luc Robitaille Anze Kopitar Marcel Dionne Dave Taylor Jeff Carter Dustin Brown Drew Doughty Rob Blake	73 71 59 47 44 42 33 29
1 2 4 5 6 7	Player Bernie Nicholls Butch Goring Mike Murphy Wayne Gretzky Anze Kopitar Adrian Kempe Ziggy Palffy Trevor Moore Marcel Dionne	25 19 19 17 14 12 10 10	1 2 3 4 5 6 7 8 9	Player Dave Taylor Marcel Dionne Anze Kopitar Ziggy Palffy Charlie Simmer Bob Murdoch Tyler Toffoli Terry Harper Matt Roy	186 105 94 85 84 80 79 69	1 2 3 4 5 6 7	Player Luc Robitaille Anze Kopitar Marcel Dionne Dave Taylor Jeff Carter Dustin Brown Drew Doughty Rob Blake Butch Goring	73 71 59 47 44 42 33 29 28
1 2 4 5 6 7	Player Bernie Nicholls Butch Goring Mike Murphy Wayne Gretzky Anze Kopitar Adrian Kempe Ziggy Palffy Trevor Moore Marcel Dionne Glen Murray	25 19 19 17 14 12 10 10 9	1 2 3 4 5 6 7 8 9	Player Dave Taylor Marcel Dionne Anze Kopitar Ziggy Palffy Charlie Simmer Bob Murdoch Tyler Toffoli Terry Harper	186 105 94 85 84 80 79	1 2 3 4 5 6 7 8	Player Luc Robitaille Anze Kopitar Marcel Dionne Dave Taylor Jeff Carter Dustin Brown Drew Doughty Rob Blake	73 71 59 47 44 42 33 29
1 2 4 5 6 7	Player Bernie Nicholls Butch Goring Mike Murphy Wayne Gretzky Anze Kopitar Adrian Kempe Ziggy Palffy Trevor Moore Marcel Dionne Glen Murray Yanic Perreault	25 19 19 17 14 12 10 10 9 8	1 2 3 4 5 6 7 8 9	Player Dave Taylor Marcel Dionne Anze Kopitar Ziggy Palffy Charlie Simmer Bob Murdoch Tyler Toffoli Terry Harper Matt Roy	186 105 94 85 84 80 79 69	1 2 3 4 5 6 7 8	Player Luc Robitaille Anze Kopitar Marcel Dionne Dave Taylor Jeff Carter Dustin Brown Drew Doughty Rob Blake Butch Goring	73 71 59 47 44 42 33 29 28
1 2 4 5 6 7	Player Bernie Nicholls Butch Goring Mike Murphy Wayne Gretzky Anze Kopitar Adrian Kempe Ziggy Palffy Trevor Moore Marcel Dionne Glen Murray	25 19 19 17 14 12 10 10 9	1 2 3 4 5 6 7 8 9	Player Dave Taylor Marcel Dionne Anze Kopitar Ziggy Palffy Charlie Simmer Bob Murdoch Tyler Toffoli Terry Harper Matt Roy	186 105 94 85 84 80 79 69	1 2 3 4 5 6 7 8	Player Luc Robitaille Anze Kopitar Marcel Dionne Dave Taylor Jeff Carter Dustin Brown Drew Doughty Rob Blake Butch Goring	73 71 59 47 44 42 33 29 28
1 2 4 5 6 7	Player Bernie Nicholls Butch Goring Mike Murphy Wayne Gretzky Anze Kopitar Adrian Kempe Ziggy Palffy Trevor Moore Marcel Dionne Glen Murray Yanic Perreault	25 19 19 17 14 12 10 10 9 8	1 2 3 4 5 6 7 8 9	Player Dave Taylor Marcel Dionne Anze Kopitar Ziggy Palffy Charlie Simmer Bob Murdoch Tyler Toffoli Terry Harper Matt Roy	186 105 94 85 84 80 79 69 67 65	1 2 3 4 5 6 7 8	Player Luc Robitaille Anze Kopitar Marcel Dionne Dave Taylor Jeff Carter Dustin Brown Drew Doughty Rob Blake Butch Goring	73 71 59 47 44 42 33 29 28 28
1 2 4 5 6 7 9 10	Player Bernie Nicholls Butch Goring Mike Murphy Wayne Gretzky Anze Kopitar Adrian Kempe Ziggy Palffy Trevor Moore Marcel Dionne Glen Murray Yanic Perreault Jari Kuri	25 19 19 17 14 12 10 10 9 8	1 2 3 4 5 6 7 8 9	Player Dave Taylor Marcel Dionne Anze Kopitar Ziggy Palffy Charlie Simmer Bob Murdoch Tyler Toffoli Terry Harper Matt Roy Justin Williams	186 105 94 85 84 80 79 69 67 65	1 2 3 4 5 6 7 8 9	Player Luc Robitaille Anze Kopitar Marcel Dionne Dave Taylor Jeff Carter Dustin Brown Drew Doughty Rob Blake Butch Goring Mike Murphy	73 71 59 47 44 42 33 29 28 28
1 2 4 5 6 7 9 10	Player Bernie Nicholls Butch Goring Mike Murphy Wayne Gretzky Anze Kopitar Adrian Kempe Ziggy Palffy Trevor Moore Marcel Dionne Glen Murray Yanic Perreault Jari Kuri  DEFENSEMAN GP Player	25 19 19 17 14 12 10 10 9 8 8 8	1 2 3 4 5 6 7 8 9 10 No.	Player Dave Taylor Marcel Dionne Anze Kopitar Ziggy Palffy Charlie Simmer Bob Murdoch Tyler Toffoli Terry Harper Matt Roy Justin Williams  DEFENSEMAN GOA	186 105 94 85 84 80 79 69 67 65	1 2 3 4 5 6 7 8 9	Player Luc Robitaille Anze Kopitar Marcel Dionne Dave Taylor Jeff Carter Dustin Brown Drew Doughty Rob Blake Butch Goring Mike Murphy	73 71 59 47 44 42 33 29 28 28
1 2 4 5 6 7 9 10 <b>No.</b> 1	Player Bernie Nicholls Butch Goring Mike Murphy Wayne Gretzky Anze Kopitar Adrian Kempe Ziggy Palffy Trevor Moore Marcel Dionne Glen Murray Yanic Perreault Jari Kuri  DEFENSEMAN GP Player	25 19 19 17 14 12 10 10 9 8 8 8	1 2 3 4 5 6 7 8 9 10 <b>No.</b> 1	Player Dave Taylor Marcel Dionne Anze Kopitar Ziggy Palffy Charlie Simmer Bob Murdoch Tyler Toffoli Terry Harper Matt Roy Justin Williams  DEFENSEMAN GOA Player Rob Blake	186 105 94 85 84 80 79 69 67 65	1 2 3 4 5 6 7 8 9 <b>No.</b> 1	Player Luc Robitaille Anze Kopitar Marcel Dionne Dave Taylor Jeff Carter Dustin Brown Drew Doughty Rob Blake Butch Goring Mike Murphy  DEFENSEMAN ASSI Player	73 71 59 47 44 42 33 29 28 28
1 2 4 5 6 7 9 10 <b>No.</b> 1 2	Player Bernie Nicholls Butch Goring Mike Murphy Wayne Gretzky Anze Kopitar Adrian Kempe Ziggy Palffy Trevor Moore Marcel Dionne Glen Murray Yanic Perreault Jari Kuri  DEFENSEMAN GP Player Drew Doughty	25 19 19 17 14 12 10 10 9 8 8 8 8	1 2 3 4 5 6 7 8 9 10 <b>No.</b> 1	Player Dave Taylor Marcel Dionne Anze Kopitar Ziggy Palffy Charlie Simmer Bob Murdoch Tyler Toffoli Terry Harper Matt Roy Justin Williams  DEFENSEMAN GOA Player Rob Blake Drew Doughty	186 105 94 85 84 80 79 67 67 65	1 2 3 4 5 6 7 8 9 <b>No.</b> 1	Player Luc Robitaille Anze Kopitar Marcel Dionne Dave Taylor Jeff Carter Dustin Brown Drew Doughty Rob Blake Butch Goring Mike Murphy  DEFENSEMAN ASSI Player Drew Doughty	73 71 59 47 44 42 33 29 28 28 <b>STS</b> <b>Total</b> 513
1 2 4 5 6 6 7 9 10 No. 1 2 3	Player Bernie Nicholls Butch Goring Mike Murphy Wayne Gretzky Anze Kopitar Adrian Kempe Ziggy Palffy Trevor Moore Marcel Dionne Glen Murray Yanic Perreault Jari Kuri  DEFENSEMAN GP Player Drew Doughty Rob Blake	25 19 19 17 14 12 10 10 9 8 8 8 8 <b>Total</b> 1,177 805	1 2 3 4 5 6 7 8 9 10 No. 1 2	Player Dave Taylor Marcel Dionne Anze Kopitar Ziggy Palffy Charlie Simmer Bob Murdoch Tyler Toffoli Terry Harper Matt Roy Justin Williams  DEFENSEMAN GOA Player Rob Blake Drew Doughty Steve Duchesne	186 105 94 85 84 80 79 67 65 <b>Total</b> 161 156	1 2 3 4 5 6 7 8 9	Player Luc Robitaille Anze Kopitar Marcel Dionne Dave Taylor Jeff Carter Dustin Brown Drew Doughty Rob Blake Butch Goring Mike Murphy  DEFENSEMAN ASSI Player Drew Doughty Rob Blake Mark Hardy	73 71 59 47 44 42 33 29 28 28  **STS* Total 513 333
1 2 4 5 6 6 7 9 10 No. 1 2 3 4	Player Bernie Nicholls Butch Goring Mike Murphy Wayne Gretzky Anze Kopitar Adrian Kempe Ziggy Palffy Trevor Moore Marcel Dionne Glen Murray Yanic Perreault Jari Kuri  DEFENSEMAN GP Player Drew Doughty Rob Blake Mattias Norstrom	25 19 19 17 14 12 10 9 8 8 8 8 <b>Total</b> 1,177 805 780	1 2 3 4 5 6 7 8 8 9 10 No. 1 2 3	Player Dave Taylor Marcel Dionne Anze Kopitar Ziggy Palffy Charlie Simmer Bob Murdoch Tyler Toffoli Terry Harper Matt Roy Justin Williams  DEFENSEMAN GOA Player Rob Blake Drew Doughty Steve Duchesne	186 105 94 85 84 80 79 67 65 <b>Total</b> 161 156 99	1 2 3 4 5 6 7 8 9 <b>No.</b> 1 2 3	Player Luc Robitaille Anze Kopitar Marcel Dionne Dave Taylor Jeff Carter Dustin Brown Drew Doughty Rob Blake Butch Goring Mike Murphy  DEFENSEMAN ASSI Player Drew Doughty Rob Blake Mark Hardy	73 71 59 47 44 42 33 29 28 28  STS Total 513 333 250
1 2 4 5 6 6 7 9 10 No. 1 2 3 4 5 5	Player Bernie Nicholls Butch Goring Mike Murphy Wayne Gretzky Anze Kopitar Adrian Kempe Ziggy Palffy Trevor Moore Marcel Dionne Glen Murray Yanic Perreault Jari Kuri  DEFENSEMAN GP Player Drew Doughty Rob Blake Mattias Norstrom Mark Hardy	25 19 19 17 14 12 10 10 9 8 8 8 8 <b>Total</b> 1,177 805 780 616	1 2 3 4 5 6 6 7 8 9 10 No. 1 2 3 4	Player Dave Taylor Marcel Dionne Anze Kopitar Ziggy Palffy Charlie Simmer Bob Murdoch Tyler Tofffoli Terry Harper Matt Roy Justin Williams  DEFENSEMAN GOA Player Rob Blake Drew Doughty Steve Duchesne Marty McSorley	186 105 94 85 84 80 79 67 65 <b>ILS</b> <b>Total</b> 161 156 99 71	1 2 3 4 5 6 7 8 9 <b>No.</b> 1 2 3 4	Player Luc Robitaille Anze Kopitar Marcel Dionne Dave Taylor Jeff Carter Dustin Brown Drew Doughty Rob Blake Butch Goring Mike Murphy  DEFENSEMAN ASSI Player Drew Doughty Rob Blake Mark Hardy Steve Duchesne	73 71 59 47 44 42 33 29 28 28  STS Total 513 333 250 216
1 2 4 5 6 7 7 9 10 No. 1 2 3 4 5 6	Player Bernie Nicholls Butch Goring Mike Murphy Wayne Gretzky Anze Kopitar Adrian Kempe Ziggy Palffy Trevor Moore Marcel Dionne Glen Murray Yanic Perreault Jari Kuri  DEFENSEMAN GP Player Drew Doughty Rob Blake Mattias Norstrom Mark Hardy Jay Wells	25 19 19 17 14 12 10 10 9 8 8 8 8 <b>Total</b> 1,177 805 780 616 604	1 2 3 4 5 6 6 7 8 9 10 No. 1 2 3 4 5 5	Player Dave Taylor Marcel Dionne Anze Kopitar Ziggy Palffy Charlie Simmer Bob Murdoch Tyler Toffoli Terry Harper Matt Roy Justin Williams  DEFENSEMAN GOA Player Rob Blake Drew Doughty Steve Duchesne Marty McSorley Lubomir Visnovsky	186 105 94 85 84 80 79 67 65 <b>Total</b> 161 156 99 71 70	1 2 3 4 5 6 6 7 8 8 9 <b>No.</b> 1 2 3 3 4 5 5	Player Luc Robitaille Anze Kopitar Marcel Dionne Dave Taylor Jeff Carter Dustin Brown Drew Doughty Rob Blake Butch Goring Mike Murphy  DEFENSEMAN ASSI Player Drew Doughty Rob Blake Mark Hardy Steve Duchesne Lubomir Visnovsky	73 71 59 47 44 42 33 29 28 28  SSTS Total 513 333 250 216 209
1 2 4 5 6 7 9 10 No. 1 2 3 4 5 6 7 7	Player Bernie Nicholls Butch Goring Mike Murphy Wayne Gretzky Anze Kopitar Adrian Kempe Ziggy Palffy Trevor Moore Marcel Dionne Glen Murray Yanic Perreault Jari Kuri  DEFENSEMAN GP Player Drew Doughty Rob Blake Mattias Norstrom Mark Hardy Jay Wells Alec Martinez	25 19 19 17 14 12 10 10 9 8 8 8 8 <b>Total</b> 1,177 805 780 616 604 597	1 2 3 4 5 6 6 7 8 9 10 No. 1 2 3 4 5 6 6	Player Dave Taylor Marcel Dionne Anze Kopitar Ziggy Palffy Charlie Simmer Bob Murdoch Tyler Toffoli Terry Harper Matt Roy Justin Williams  DEFENSEMAN GOR Player Rob Blake Drew Doughty Steve Duchesne Marty McSorley Lubomir Visnovsky Alec Martinez	186 105 94 85 84 80 79 67 65 <b>Total</b> 161 156 99 71 70 62	1 2 3 4 4 5 6 6 7 7 8 8 9 9 No. 1 2 3 3 4 4 5 5 6	Player Luc Robitaille Anze Kopitar Marcel Dionne Dave Taylor Jeff Carter Dustin Brown Drew Doughty Rob Blake Butch Goring Mike Murphy  DEFENSEMAN ASSI Player Drew Doughty Rob Blake Mark Hardy Steve Duchesne Lubomir Visnovsky Marty McSorley	73 71 59 47 44 42 33 29 28 28  SSTS Total 513 333 250 216 209 163
1 2 4 5 6 7 9 10 No. 1 2 3 4 5 6 7 7	Player Bernie Nicholls Butch Goring Mike Murphy Wayne Gretzky Anze Kopitar Adrian Kempe Ziggy Palffy Trevor Moore Marcel Dionne Glen Murray Yanic Perreault Jari Kuri  DEFENSEMAN GP Player Drew Doughty Rob Blake Mattias Norstrom Mark Hardy Jay Wells Alec Martinez Sean O'Donnell	25 19 19 17 14 12 10 10 9 8 8 8 8 <b>Total</b> 1,177 805 780 616 604 597 541	1 2 3 4 5 6 7 8 9 10 No. 1 2 3 4 5 6 7	Player Dave Taylor Marcel Dionne Anze Kopitar Ziggy Palffy Charlie Simmer Bob Murdoch Tyler Toffoli Terry Harper Matt Roy Justin Williams  DEFENSEMAN GOA Player Rob Blake Drew Doughty Steve Duchesne Marty McSorley Lubomir Visnovsky Alec Martinez Mark Hardy	186 105 94 85 84 80 79 67 65 <b>Total</b> 161 156 99 71 70 62 53	1 2 3 4 4 5 5 6 6 7 7 8 8 9 9 No. 1 2 3 3 4 4 5 5 6 6 7 7	Player Luc Robitaille Anze Kopitar Marcel Dionne Dave Taylor Jeff Carter Dustin Brown Drew Doughty Rob Blake Butch Goring Mike Murphy  DEFENSEMAN ASSI Player Drew Doughty Rob Blake Mark Hardy Steve Duchesne Lubomir Visnovsky Marty McSorley Jake Muzzin	73 71 59 47 44 42 33 29 28 28  STS Total 513 333 250 216 209 163 162
1 2 4 5 6 6 7 9 10 No. 1 2 3 3 4 4 5 6 6 7 8 9 9	Player Bernie Nicholls Butch Goring Mike Murphy Wayne Gretzky Anze Kopitar Adrian Kempe Ziggy Palffy Trevor Moore Marcel Dionne Glen Murray Yanic Perreault Jari Kuri  DEFENSEMAN GP Player Drew Doughty Rob Blake Mattias Norstrom Mark Hardy Jay Wells Alec Martinez Sean O'Donnell Lubomir Visnovsky	25 19 19 17 14 12 10 9 8 8 8 8 <b>Total</b> 1,177 805 780 616 604 597 541 499	1 2 3 3 4 4 5 6 6 7 7 8 8 9 9 10 10 10 10 10 10 10 10 10 10 10 10 10	Player Dave Taylor Marcel Dionne Anze Kopitar Ziggy Palffy Charlie Simmer Bob Murdoch Tyler Toffoli Terry Harper Matt Roy Justin Williams  DEFENSEMAN GOA Player Rob Blake Drew Doughty Steve Duchesne Marty McSorley Lubomir Visnovsky Alec Martinez Mark Hardy Larry Murphy	186 105 94 85 84 80 79 67 65 <b>Total</b> 161 156 99 71 70 62 53 52	1 2 3 3 4 4 5 5 6 6 7 7 8 9 9 No. 1 2 3 3 4 4 5 5 6 6 7 7 8 9 9	Player Luc Robitaille Anze Kopitar Marcel Dionne Dave Taylor Jeff Carter Dustin Brown Drew Doughty Rob Blake Butch Goring Mike Murphy  DEFENSEMAN ASSI Player Drew Doughty Rob Blake Mark Hardy Steve Duchesne Lubomir Visnovsky Marty McSorley Jake Muzzin Larry Murphy	73 71 59 47 44 42 33 29 28 28 <b>STS</b> <b>Total</b> 513 333 250 216 209 163 209 162 162 162 162 162 163 164 165 165 165 165 165 165 165 165 165 165

## **KINGS ALL-TIME TOP TEN**

DEFENSEMAN PTS DEFENSEMAN PIM DEFENSE	MAN PPG'S
No. Player Total No. Player Total No. Player	Total
1 Drew Doughty 669 1 Marty McSorley 1,846 1 Rob Blake	92
2 Rob Blake 494 2 Jay Wells 1,446 2 <b>Drew Dou</b>	ghty 80
3 Steve Duchesne 315 3 Rob Blake 1,231 3 Steve Duch	nesne 33
4 Mark Hardy 303 4 Sean O'Donnell 940 4 Lubomir V	isnovsky 31
5 Lubomir Visnovsky 279 5 Mark Hardy 858 5 Mark Hard	y 27
6 Marty McSorley 234 6 <b>Drew Doughty</b> 725 6 Larry Murp	ohy 22
7 Jake Muzzin 213 7 Dave Hutchison 605 7 Mathieu Sc	chneider 21
8 Larry Murphy 207 8 Dean Kennedy 591 8 Jaroslav M	odry 19
9 Alec Martinez 198 9 Mattias Norstrom 583 9 Alexei Zhit	nik 18
10 Jay Wells 177 10 Tim Watters 529 10 Jake Muzz	in 17
DEFENSEMAN SHG'S DEFENSEMAN PLUS/MINUS DEFENSE	WAN GWG'S
No. Player Total No. Player Total No. Player	Total
1 Marty McSorley 7 1 Bob Murdoch 80 1 <b>Drew Dou</b>	ahtv 33
2 Steve Duchesne 5 2 Terry Harper 69 2 Rob Blake	29
3 Mark Hardy 3 3 Matt Roy 67 3 Steve Ducl	hesne 13
4 Drew Doughty 2 4 Drew Doughty 60 4 Alec Marti	nez 12
Larry Murphy 2 5 <b>Mikey Anderson</b> 52 5 Lubomir V	isnovsky 10
Mattias Norstrom 2 6 Sheldon Kannegiesser 51 6 Jake Muzz	in 7
Chris Snell 2 7 Steve Duchesne 50 Mark Hard	y 7
8 Several Tied 1 8 Willie Mitchell 38 8 Joe Corvo	6
Tom Laidlaw 38 Jay Wells	6
10 Tim Watters 32 10 Gary Galle	y 5
GOALIE GP GOALIE WINS GOALIE SH	IITOIITS
No. Player Total No. Player Total No. Player	Total
1 Jonathan Quick 743 1 Jonathan Quick 370 1 Jonathan Q	
2 Rogie Vachon 389 2 Rogie Vachon 171 2 Rogie Vach	
3 Kelly Hrudey 360 3 Kelly Hrudey 145 3 Jamie Stor	
4 Mario Lessard 240 4 Mario Lessard 92 4 Felix Potvi	
5 Jamie Storr 205 5 Jamie Storr 85 5 Stephane I	
6 Stephane Fiset 200 6 Stephane Fiset 80 Kelly Hrud	
7 Gary Edwards 155 7 Felix Potvin 61 7 Mario Less	.,
8 Felix Potvin 136 8 Gary Edwards 54 8 Peter Buda	
9 Roland Melanson 119 9 Mathieu Garon 44 Gerry Desi	,
10 Gerry Desjardins 104 Cal Petersen 44 Gary Edward	

Martin Jones

	<b>GOALIE GAA*</b>			GOALIE SAVE PCT*	
No.	Player	Total	No.	Player	Total
1	Peter Budaj	2.22	1	Jack Campbell	.918
2	Felix Potvin	2.35	2	Peter Budaj	.913
3	Jonathan Bernier	2.36	3	Jonathan Bernier	.912
4	Cristobal Huet	2.41	4	Jonathan Quick	.911
5	Jonathan Quick	2.46	5	Erik Ersberg	.910
6	Jack Campbell	2.51		Jamie Storr	.910
7	Jamie Storr	2.52	7	Cristobal Huet	.908
8	Erik Ersberg	2.55	8	Stephane Fiset	.907
9	Stephane Fiset	2.83	9	Felix Potvin	.905
10	Rogie Vachon	2.86		Cal Petersen	.905

<sup>\*</sup>Minimum 50 games

<sup>^</sup>NHL started keeping Save Percentage in 1982-83

### **KINGS SEASON BESTS**

GOALS			PLUS/MINUS		
No. Player	Total	Season	No. Player	Total	Season
1 Bernie Nicholls	70	1988-89	1 Marcel Dionne	54	1980-81
2 Luc Robitaille	63	1992-93	2 Marty McSorley	48	1990-91
3 Marcel Dionne	59	1978-79	Dave Taylor	48	1980-81
4 Marcel Dionne	58	1980-81	4 Charlie Simmer	47	1979-80
5 Marcel Dionne	56	1982-83	5 Sheldon Kannegiesser	41	1974-75
Charlie Simmer	56	1980-81	5 Sheldon Kanneglesser	71	1774-73
Charlie Simmer	56	1979-80			
Charlie Similier	30	1777-00	GWG'S		
			No. Player	Total	Season
ASSISTS			1 Charlie Simmer	10	1980-81
No. Player	Total	Season	2 Jeff Carter	9	2016-17
1 Wayne Gretzky	122	1990-91	Anze Kopitar	9	2013-14
2 Wayne Gretzky	114	1988-89	Marcel Dionne	9	1980-81
3 Wayne Gretzky	102	1989-90	5 Anze Kopitar	8	2015-16
4 Wayne Gretzky	92	1993-94	Jeff Carter	8	2012-13
5 Wayne Gretzky	90	1991-92	Bryan Smolinski	8	2002-03
,			Ziggy Palffy	8	2000-01
			Luc Robitaille	8	1992-93
POINTS			Tony Granato	8	1991-92
No. Player	Total	Season	Mike Krushelnyski	8	1988-89
1 Wayne Gretzky	168	1988-89	Charlie Simmer	8	1979-80
2 Wayne Gretzky	163	1990-91	Grianile Similier	Ü	.,,, 00
3 Bernie Nicholls	150	1988-89			
4 Wayne Gretzky	142	1989-90	DEFENSEMAN GOALS		
5 Marcel Dionne	137	1979-80	No. Player	Total	Season
			1 Steve Duchesne	25	1988-89
PENALTY MINUTES			2 Rob Blake	23	1997-98
No. Player	Total	Season	3 Larry Murphy	22	1981-82
1 Marty McSorley	399	1992-93	4 Steve Duchesne	21	1990-91
2 Dave Williams	358	1986-87	5 Rob Blake	20	1993-94
3 Marty McSorley	350	1988-89	Steve Duchesne	20	1989-90
4 Warren Rychel	322	1993-94			
Marty McSorley	322	1989-90			
			<b>DEFENSEMAN ASSISTS</b>		
			No. Player	Total	Season
PPG'S			1 Larry Murphy	60	1980-81
No. Player	Total	Season	2 Drew Doughty	50	2017-18
1 Luc Robitaille	26	1991-92	Lubomir Visnovsky	50	2005-06
2 Luc Robitaille	24	1993-94	Steve Duchesne	50	1988-89
Luc Robitaille	24	1992-93	5 Paul Coffey	49	1992-93
4 Marcel Dionne	23	1980-81			
Charlie Simmer	23	1980-81			
			DEFENSEMAN PTS		
			No. Player	Total	Season
SHG'S			1 Larry Murphy	76	1980-81
No. Player	Total	Season	2 Steve Duchesne	75	1988-89
1 Bernie Nicholls	8	1988-89	3 Rob Blake	68	1993-94
2 Bernie Nicholls	7	1987-88	4 Lubomir Visnovsky	67	2005-06
3 Trevor Moore	5	2021-22	5 Larry Murphy	66	1981-82
Tyler Toffoli	5	2014-15			
Pavol Demitra	5	2005-06			
Steve Duchesne	5	1988-89			
Wayne Gretzky	5	1988-89			
Mike Murphy	5	1982-83			
Butch Goring	5	1975-76			

### **KINGS SEASON BESTS**

		o oan			
DEFENSEMAN PIM			GOALIE GP		
No. Player	Total	Season	No. Player	Total	Season
1 Marty McSorley	399	1992-93	1 Jonathan Quick	72	2014-15
2 Marty McSorley	350	1988-89	Jonathan Quick	72	2009-10
3 Marty McSorley	322	1989-90	3 Felix Potvin	71	2001-02
4 Marty McSorley	268	1991-92	4 Rogie Vachon	70	1977-78
5 Jay Wells	226	1985-86	5 Jonathan Quick	69	2011-12
,					
DEFENSEMAN PPG'S			GOALIE WINS		
No. Player	Total	Season	No. Player	Total	Season
1 Rob Blake	12	1999-00	<ol> <li>Jonathan Quick</li> </ol>	40	2015-16
2 Rob Blake	11	2006-07	2 Jonathan Quick	39	2009-10
Rob Blake	11	1997-98	3 Jonathan Quick	36	2014-15
Alexei Zhitnik	11	1993-94	4 Jonathan Quick	35	2011-12
5 Lubomir Visnovsky	10	2005-06	Jonathan Quick	35	2010-11
Matheiu Schneider	10	2002-03	Mario Lessard	35	1980-81
Rob Blake	10	1992-93			
			GOALIE SHUTOUTS	M-4-1	
DEFENSEMAN SHG'S	Total	Concer	No. Player	Total 10	Season
No. Player	Total 5	Season	1 Jonathan Quick	10 8	2011-12
1 Steve Duchesne	3	1988-89	2 Rogie Vachon	_	1976-77 2016-17
2 Marty McSorley	2	1992-93	3 Peter Budaj	7	
3 Chris Snell	2	1994-95	4 Jonathan Quick Jonathan Quick	6	2014-15
			Jonathan Quick  Jonathan Quick	6 6	2013-14 2010-11
DEFENSEMAN +/-			Felix Potvin	6	2010-11
		_	Rogie Vachon	6	1974-75
No. Player	Total	Season	Rogie Vacilon	O	1774-73
1 Marty McSorley	48 41	1990-91			
2 Sheldon Kannegiesser	41 39	1974-75	GOALIE GAA (Minimum 25 G	amec)	
3 Bob Murdoch		1974-75	No. Player	Total	Season
4 Terry Harper 5 Bob Murdoch	38 35	1974-75 1976-77	1 Jonathan Quick	1.95	2011-12
3 BOD MUTGOCTI	33	17/0-//	2 Jonathan Quick	2.07	2013-14
			3 Peter Budaj	2.12	2016-17
DEFENSEMAN GWG'S			4 Jonathan Quick	2.22	2015-16
No. Player	Total	Season	5 Jonathan Quick	2.24	2014-15
1 Rob Blake	6	1993-94	Jonathan Quick	2.24	2010-11
2 Drew Doughty	5	2009-10	Rogie Vachon	2.24	1974-75
Rob Blake	5	1999-00	3		
4 Drew Doughty	4	2017-18			
Alec Martinez	4	2015-16	GOALIE SAVE PCT (Minimu	m 25 Game	s)
Jack Johnson	4	2011-12	No. Player	Total	Season
Rob Blake	4	1997-98	1 Jonathan Quick	.929	2011-12
Rob Blake	4	1992-93	2 Jack Campbell	.928	2018-19
Steve Duchesne	4	1987-88	3 Rogie Vachon	.927	1974-75
Steve Ducheshe	7	. 707 00	4 Jonathan Quick	.921	2017-18
			5 Jonathan Quick	.918	2015-16
			Jonathan Quick	.918	2014-15
			Jonathan Quick	.918	2010-11

### **KINGS ALL-TIME HAT TRICKS**

1967-68	1.	Bill Flett, 11/5/67 at Detroit		53.	#Charlie Simmer,
		Lowell MacDonald,			11/1/80 at NY Islanders
		11/19/67 vs. Montreal		54.	Marcel Dionne,
	3.	Bill Flett, 2/1/68 at Detroit			11/5/80 at Washington Marcel Dionne, 11/12/80 vs. Montreal
1968-69	4.	Eddie Joyal, 12/4/68 vs. Philadelphia			Charlie Simmer, 1/24/81 at Boston
		Bill Flett, 12/11/68 vs. Detroit			#Dave Taylor, 3/14/81 vs. Minnesota
	6.	Eddie Joyal, 2/19/69 at Minnesota	1001 00		
	/.	Ted Irvine, 3/18/69 vs. Oakland	1981-82	58.	John Paul Kelly, 10/20/81 at NY Islanders
1969-70	8.	Eddie Shack, 10/18/69 vs. Oakland		59.	Marcel Dionne,
					10/20/81 at NY Islanders
1970-71		None		60.	#Marcel Dionne, 11/18/81 vs. Detroit
1971-72	0	Rutch Garing 1/1/72 vs. California		61.	#lan Turnbull 12/12/81 vs. Edmonton
1311-12	7.	Butch Goring, 4/1/72 vs. California		63.	#Marcel Dionne, 11/18/81 vs. Detroit Steve Bozek, 12/9/81 vs. Edmonton #lan Turnbull, 12/12/81 vs. Vancouver Steve Bozek, 12/27/81 at Edmonton
1972-73	10.	Butch Goring, 10/31/72 vs. Vancouver		64.	Bernie Nicholls, 3/17/82 vs. Calgary
	11.	Butch Goring,			Bernie Nicholls,
	12	11/4/72 vs. NY Islanders		44	3/20/82 vs. Pittsburgh
	13.	#Serge Bernier, 12/24/72 at California Bob Berry, 1/24/73 vs. St. Louis		00.	Bernie Nicholls, 3/27/82 vs. Colorado
		Mike Corrigan, 3/21/73 vs. Toronto			
			1982-83	67.	Marcel Dionne,
1973-74		Gene Carr, 3/9/74 vs. Boston		40	1/11/83 at Washington
	10.	Don Kozak, 4/6/74 vs. Vancouver			John Paul Kelly, 2/10/83 vs. Buffalo Charlie Simmer, 2/12/83 at Pittsburgh
1974-75	17.	Bob Nevin, 10/13/74 at Buffalo			Marcel Dionne, 2/17/83 at Detroit
	18.	Don Kozak, 10/24/74 vs. Buffalo			
		Bob Nevin, 1/19/75 at Montreal	1983-84	/1.	#Bernie Nicholls,
	21.	Juha Widing, 1/23/75 vs. Toronto #Butch Goring, 3/1/75 vs. Minnesota		72.	10/20/83 vs. Edmonton Ken Houston,
	22.	Juha Widing, 3/4/75 vs. Kansas City			10/22/83 vs. New Jersey
					Bernie Nicholls, 10/25/83 vs. Hartford
1975-76	23.	Butch Goring, 10/22/75 at Chicago  Marcel Dionne,		/4.	#Brian MacLellan, 11/3/83 at Philadelphia
	24.	10/28/75 vs. Washington		75.	Charlie Simmer, 12/1/83 vs. Winnipeg
	25.	Marcel Dionne, 12/10/75 vs. St. Louis			Marcel Dionne,
	26.	Marcel Dionne, 12/23/75 at Boston Butch Goring, 1/1/76 at Buffalo			12/26/83 at Vancouver
	2/.	Butch Goring, 1/1//6 at Buffalo		//.	Marcel Dionne, 12/30/83 at Hartford
	29.	#Mike Murphy, 1/22/76 vs. Toronto Marcel Dionne, 2/11/76 at Chicago	1984-85	78.	Dave Taylor, 10/31/84 at Vancouver
	30.	Tommy Williams,		79.	#Bernie Nicholls, 11/13/84 at Quebec
		3/30/76 at Kansas City		80.	Marcel Dionne, 11/19/84 vs. Calgary
1976-77	31	Mike Murphy,		81.	Brian MacLellan, 11/21/84 vs. New Jersey
1570-77	51.	10/16/76 vs. Washington		82.	Bernie Nicholls, 12/5/84 at Chicago
	32.	Marcel Dionne, 12/27/76 at Detroit		83.	Steve Shutt, 12/13/84 vs. Edmonton
	33.	Butch Goring, 2/2/77 vs. Washington		84.	Dave Taylor, 1/29/85 vs. New Jersey
		Marcel Dionne, 2/27/77 at Buffalo Marcel Dionne, 4/2/77 vs. Minnesota	1985-86	85	Jim Fox, 10/12/85 vs. NY Islanders
		Butch Goring, 4/3/77 at Colorado	1000 00		Bernie Nicholls, 2/1/86 at Winnipeg
		-			Dave Williams, 3/1/86 vs. Montreal
1977-78	37.	Marcel Dionne,		88.	Jim Fox, 3/17/86 at Toronto
	38	11/8/77 at Washington Butch Goring, 11/24/77 vs. Pittsburgh	1986-87	89	Bob Bourne,
	39.	#Syl Apps Jr.,			11/18/86 at Washington
		12/21/77 vs. Minnesota		90.	Luc Robitaille,
		Dave Taylor, 1/14/78 at Atlanta Butch Goring, 2/1/78 vs. Washington		01	12/9/86 at NY Islanders Bernie Nicholls,
	71.	Butch Golling, 27 1770 vs. vvasnington		/1.	3/17/87 at Washington
1978-79	42.	Marcel Dionne,			-
	40	11/11/78 vs. Minnesota	1987-88	92.	Jimmy Carson,
	43.	#Marcel Dionne, 1/13/79 at Detroit Marcel Dionne, 3/3/79 vs. Chicago		93	10/10/87 vs. St. Louis Bernie Nicholls, 11/22/87 at Buffalo
		Trial col Dioline, 3/3/17 vs. Chicago		94.	Bob Carpenter, 11/22/87 at Buffalo
1979-80	45.	#Marcel Dionne,			Luc Robitaille,
	4.	10/23/79 at Colorado		01	12/30/87 vs. Winnipeg
	46. 47	#Mike Murphy, 10/27/79 vs. Toronto Marcel Dionne, 11/4/79 at Chicago		96.	Jimmy Carson, 1/30/88 vs. Minnesota
		Marcel Dionne, 1/6/80 at Winnipeg		97.	Jimmy Carson, 2/3/88 vs. Vancouver
	49.	Dave Taylor, 1/9/80 at Chicago		98.	Luc Robitaille, 2/11/88 vs. Quebec
	50.	Marcel Dionne, 1/12/80 at Minnesota		99.	Jimmy Carson, 3/26/88 vs. Chicago
1980-81	51	Charlie Simmer, 10/16/80 vs. Quebec		100.	#Jimmy Carson, 3/30/88 vs. Calgary Luc Robitaille, 4/3/88 vs. Edmonton
1900-01		Dave Taylor 10/28/80 at Colorado		101.	Luc Nobitalile, 4/3/00 VS. EUITIONTON

51. Charlie Simmer, 10/16/80 vs. Quebec 52. Dave Taylor, 10/28/80 at Colorado

### **KINGS ALL-TIME HAT TRICKS**

1988-89	103. E	uc Robitaille, 10/6/88 vs. Detroit ernie Nicholls, 0/28/88 at Winnipeg ernie Nicholls,	2000-01	148. 149. 150. 151.	lan Laperriere, 10/13/00 vs. Boston Ziggy Palffy, 11/28/00 at NY Rangers Rob Blake, 12/14/00 vs. NY Rangers Bryan Smolinski, 1/16/01 at Ottawa
	105. E	1/22/88 at Philadelphia Dave Taylor, 12/1/88 vs. Toronto Ohn Tonelli, 12/20/88 vs. Calgary	2001-02	152.	Ziggy Palffy, 2/8/02 at Phoenix
	107. E	ernie Nicholls,	2002-03	153.	Adam Deadmarsh,
	108. V 109. V	/12/89 vs. St. Louis Vayne Gretzky, 2/4/89 vs. Buffalo Vayne Gretzky, 2/12/89 at Chicago teve Duchesne, 3/2/89 at St. Louis		154. 155.	10/25/02 at NY Rangers Eric Belanger, 12/17/02 vs. St. Louis Bryan Smolinski, 2/7/03 vs. Carolina
	111. E	ernie Nicholls, /1/89 vs. Vancouver	2003-04		None
1989_90		Vayne Gretzky,	2004-05		DNP - Lockout
1505-50	1	vayine Greekey, 0/31/89 at Pittsburgh uc Robitaille, 1/25/89 vs. Vancouver Dave Taylor, 1/25/90 at Edmonton	2005-06	156. 157.	Lubomir Visnovsky, 11/2/05 at Dallas Alexander Frolov, 11/13/05 at Columbus
1990-91	115. L	vave Taylor, 1/25/90 at Edmonton uc Robitaille, /10/90 vs. Pittsburgh omas Sandstrom,		158. 159. 160. 161.	Craig Conroy, 11/13/05 at Columbus Pavol Demitra, 11/19/05 vs. Colorado Derek Armstrong, 12/29/05 at Phoenix Alexander Frolov, 1/12/06 at Boston Luc Robitaille, 1/19/06 vs. Atlanta
1550-51	1	1/20/90 vs. New Jersev	2006-07	102.	None
	117. 1	omas Sandstrom, 1/24/90 at Montreal	2007-08	142	
	- 1	Vayne Gretzky, /3/91 at NY Islanders ob Kudelski,	2007-00	164.	Ladislav Nagy, 1/1/08 vs. Chicago Alexander Frolov, 2/21/08 vs. St. Louis
	1 120. T	ob Kudelski, /12/91 vs. Vancouver omas Sandstrom, /14/91 at New Jersey	2008-09	165. 166.	Dustin Brown, 12/11/08 vs. St. Louis Michal Handzus, 3/5/09 vs. Dallas
	121. V	Vayne Gretzky, /26/91 vs. Vancouver	2009-10	167. 168.	<b>Anze Kopitar,</b> 10/22/09 vs. Dallas Dustin Brown, 4/1/10 vs. Vancouver
1991-92	123 P	ari Kurri, 10/4/91 at Winnipeg ob Kudelski, 10/16/91 vs. San Jose	2010-11	169. 170.	Brad Richardson, 10/23/10 at Colorado <b>Anze Kopitar,</b> 3/11/11 at Columbus
	124. V 125. # 126. T	Vayne Gretzky, 11/23/91 vs. San Jose Luc Robitaille, 2/6/92 vs. Hartford ony Granato, 2/27/92 vs. Quebec	2011-12	171.	Dustin Brown, 2/25/12 vs. Chicago
1992-93	127. L 128. J	uc Robitaille, 11/8/92 at San Jose ari Kurri, 11/8/92 at San Jose ⁄like Donnelly, 11/8/92 at San Jose	2012-13	172.	Jeff Carter, 3/4/13 vs. Nashville
	130. T	omas Sandstrom, /21/93 vs. Vancouver uc Robitaille, 3/2/93 vs. Calgary	2013-14	173.	Dwight King, 10/24/13 vs. Phoenix
1993-94		Dominic Lavoie, 10/9/93 vs. Detroit	2014-15	174.	Tyler Toffoli, 2/12/15 vs. Calgary
1555 51	133. N	flike Donnelly, 1/13/93 vs. St. Louis	2015-16	175	Tyler Toffoli, 12/28/15 at Vancouver
	134. # 135. J	Luc Robitaille, 11/25/93 at Quebec ohn Druce, 4/13/94 vs. Calgary		176.	Anze Kopitar, 2/12/16 at NY Rangers
1994-95		ick Tocchet, 2/4/95 vs. Detroit	2016-17		None
1995-96	137. T	ony Granato, 4/3/95 vs. Edmonton ari Kurri, 10/20/95 at Washington itali Yachmenev,	2017-18	178. 179.	Adrian Kempe, 10/18/17 vs. Montreal #Anze Kopitar, 3/22/18 at Colorado Jeff Carter, 3/29/18 vs. Arizona #Dustin Brown, 4/5/18 vs. Minnesota
	3	/2/96 vs. Montreal	2018-19		Dustin Brown, 11/25/18 vs. Edmonton
1996-97	140. E	d Olczyk, 1/7/97 vs. Vancouver	2019-20		Alex Iafallo, 1/30/20 at Arizona Tyler Toffoli, 2/15/20 at Colorado
				192	Tylor Toffoli 2/15/20 at Colorado
1997-98	142. Y	anic Perreault, 10/31/97 at Detroit anic Perreault, 1/11/97 vs. Vancouver		184.	Dustin Brown, 3/7/20 vs. Minnesota
1997-98	142. Y	anic Perreault, 1/11/97 vs. Vancouver	2020-21	184.	Dustin Brown, 3/7/20 vs. Minnesota  Adrian Kempe, 3/8/21 at Anaheim
1997-98 1998-99 1999-00	142. Y 1 143. J 144. C 145. L 146. L	anic Perreault, 1/11/97 vs. Vancouver ozef Stumpel, 2/3/98 at Calgary Ilen Murray, 4/13/98 vs. Calgary uc Robitaille, 4/12/99 at Nashville uc Robitaille,	2021-22	184. 185. 186. 187.	Adrian Kempe, 3/8/21 at Anaheim  Anze Kopitar, 10/14/21 vs. Vegas Viktor Arvidsson, 3/4/22 at Columbus
1998-99 1999-00	142. Y 143. J 144. C 145. L 146. L 147. C	anic Perreault, 1/11/97 vs. Vancouver ozef Stumpel, 2/3/98 at Calgary ilen Murray, 4/13/98 vs. Calgary uc Robitaille, 4/12/99 at Nashville	2021-22	184. 185. 186. 187.	Adrian Kempe, 3/8/21 at Anaheim  Anze Kopitar, 10/14/21 vs. Vegas Viktor Arvidsson, 3/4/22 at Columbus
1998-99 1999-00 Records	142. Y 1 143. J 144. C 145. L 146. L 1 147. C	anic Perreault, 1/11/97 vs. Vancouver ozef Stumpel, 2/3/98 at Calgary olen Murray, 4/13/98 vs. Calgary uc Robitaille, 4/12/99 at Nashville uc Robitaille, 0/7/99 at Tampa Bay olen Murray, 0/16/99 at Edmonton	2021-22	184. 185. 186. 187. 188. 189. 190. 191.	Adrian Kempe, 3/8/21 at Anaheim  Anze Kopitar, 10/14/21 vs. Vegas
1998-99 1999-00 Records Most Hat	142. Y 143. J 144. C 145. L 146. L 147. C 1 147. C	anic Perreault, 1/11/97 vs. Vancouver ozef Stumpel, 2/3/98 at Calgary ilen Murray, 4/13/98 vs. Calgary uc Robitaille, 4/12/99 at Nashville uc Robitaille, 0/7/99 at Tampa Bay ilen Murray,	2021-22 2022-23	184. 185. 186. 187. 188. 189. 190. 191. 192.	Dustin Brown, 3/7/20 vs. Minnesota  Adrian Kempe, 3/8/21 at Anaheim  Anze Kopitar, 10/14/21 vs. Vegas Viktor Arvidsson, 3/4/22 at Columbus  Trevor Moore, 11/16/22 at Edmonton Kevin Fiala, 1/7/23 at Vegas #Adrian Kempe, 2/11/23 vs. Pittsburgh #Anze Kopitar, 2/28/23 at Winnipeq
1998-99 1999-00 Records Most Hat	142. Y 1 143. J 144. C 145. L 146. L 147. C 1 147. C Tricks, C Tricks, O	anic Perreault, 1/11/97 vs. Vancouver ozef Stumpel, 2/3/98 at Calgary olen Murray, 4/13/98 vs. Calgary uc Robitaille, 4/12/99 at Nashville uc Robitaille, 0/7/99 at Tampa Bay olen Murray, 0/16/99 at Edmonton oreer: 24 - Marcel Dionne ne Season, Team: 10	2021-22 2022-23	184. 185. 186. 187. 188. 189. 190. 191. 192.	Dustin Brown, 3/7/20 vs. Minnesota  Adrian Kempe, 3/8/21 at Anaheim  Anze Kopitar, 10/14/21 vs. Vegas Viktor Arvidsson, 3/4/22 at Columbus  Trevor Moore, 1/1/6/22 at Edmonton Kevin Fiala, 1/7/23 at Vegas #Adrian Kempe, 2/11/23 vs. Pittsburgh #Anze Kopitar, 2/28/23 at Winnipeg Adrian Kempe, 4/13/23 at Anaheim  Phillip Danault, 3/3/24 vs. New Jersey

### **KINGS ALL-TIME SHUTOUTS**

W-	D-4-	1967-68	G14	**-	D-4-	1977-78	a
No.	Date	Score	Goaltender	No.	Date	Score	Goaltender
1	12/23/67	4-0 vs. STL	Wayne Rutledge	48 49	10/12/77	2-0 vs. CLE	Rogie Vachon
3	1/28/68 2/12/68	2-0 at PHI 2-0 vs. TOR	Terry Sawchuk Wayne Rutledge	50	10/18/77 12/22/77	0-0 at NYI 4-0 at CHI	Rogie Vachon Rogie Vachon
4	3/14/68	0-0 at PHI	Terry Sawchuk	51	3/30/78	4-0 at DET	Rogie Vachon
			,			1070 70	3
B	D-4-	1968-69	G14d	**-	D-4-	1978-79	G14
No. 5	<b>Date</b> 11/6/68	Score 2-0 vs. NYR	Goaltender Gerry Desjardins	No.	Date	Score	Goaltender
6	1/1/69	0-0 vs. STL	Gerry Desjardins	52 53	10/26/78 12/30/78	6-0 vs. BUF 4-0 vs. VAN	Mario Lessard Mario Lessard
7	1/5/69	0-0 at OAK	Gerry Desjardins	54	2/26/79	2-0 vs. VAN	Mario Lessard
8	1/18/69	4-0 vs. PIT	Gerry Desjardins	55	3/7/79	4-0 at PIT	Mario Lessard
		1969-70				1979-80	
No.	Date	Score	Goaltender	No.	Date	Score	Goaltender
9	10/18/69		Gerry Desjardins	56	12/1/79	7-0 vs. CHI	Ron Grahame
10	10/22/69	2-0 vs. PIT	Gerry Desjardins	57	12/27/79	3-0 vs. QUE	Ron Grahame
11	12/30/69	0-0 vs. MIN	Gerry Desjardins	58	2/20/80	3-0 vs. BOS	Lessard/Grahame
		1970-71				1980-81	
No.	Date	Score	Goaltender	No.	Date	Score	Goaltender
12	3/9/71	4-0 at STL	Denis Dejordy	59	10/22/80	4-0 vs. BOS	Mario Lessard
	0, ,, , .		Domo Dojordy	60	3/2/81	1-0 at TOR	Mario Lessard
B	D-4-	1971-72	G14d				
No.	Date	Score	Goaltender			1981-82	
13 14	10/21/71 3/5/72	7-0 at PHI 2-0 at BOS	Gary Edwards Gary Edwards	No.	Date	Score	Goaltender
14	3/3/72		Gary Edwards	61 62	3/9/82 3/13/82	2-0 at COL 3-0 vs. NYI	Mario Lessard Mario Lessard
		1972-73		02	3/13/02		Ivialio Lessalu
No.	Date	Score	Goaltender		_	1982-83	
15	10/24/72	5-0 vs. CAL	Rogie Vachon	No.	Date	Score	Goaltender
16 17	12/23/72 1/19/73	2-0 vs. BUF 4-0 at VAN	Rogie Vachon Gary Edwards	63	11/24/82	3-0 vs. NJD	Mario Lessard
18	3/1/73	2-0 at PHI	Rogie Vachon	64	2/24/83	8-0 vs. VAN	Markus Mattsson
19	3/3/73	2-0 vs. STL	Rogie Vachon			1983-84	
			3	No.	Date	Score	Goaltender
No	Date	1973-74	Conttondon	65	2/8/84	1-0 vs. CHI	Markus Mattsson
<b>No</b> .	Date	Score	Goaltender Regio Vechon		2/8/84		Markus Mattsson
<b>No.</b> 20 21	10/20/73	Score 3-0 vs. PHI	Rogie Vachon		2/8/84 <b>Date</b>	1-0 vs. CHI 1984-85 Score	Markus Mattsson  Goaltender
20		Score	Rogie Vachon Rogie Vachon	65 <b>No</b> .		<b>1984-85</b> Score	Goaltender
20 21 22 23	10/20/73 12/8/73 1/16/74 1/26/74	<b>Score</b> 3-0 vs. PHI 3-0 vs. ATL 2-0 at PIT 2-0 at PIT	Rogie Vachon Rogie Vachon Rogie Vachon Rogie Vachon	65	Date	1984-85	
20 21 22 23 24	10/20/73 12/8/73 1/16/74 1/26/74 3/16/74	<b>Score</b> 3-0 vs. PHI 3-0 vs. ATL 2-0 at PIT 2-0 vs. DET	Rogie Vachon Rogie Vachon Rogie Vachon Rogie Vachon Rogie Vachon	65 <b>No</b> . 66	<b>Date</b> 11/3/84	<b>1984-85</b> <b>Score</b> 7-0 vs. TOR 6-0 vs. PIT	<b>Goaltender</b> Bob Janecyk
20 21 22 23	10/20/73 12/8/73 1/16/74 1/26/74	<b>Score</b> 3-0 vs. PHI 3-0 vs. ATL 2-0 at PIT 2-0 at PIT	Rogie Vachon Rogie Vachon Rogie Vachon Rogie Vachon	65 <b>No</b> . 66	<b>Date</b> 11/3/84	<b>1984-85</b> <b>Score</b> 7-0 vs. TOR 6-0 vs. PIT <b>1985-86</b>	<b>Goaltender</b> Bob Janecyk
20 21 22 23 24	10/20/73 12/8/73 1/16/74 1/26/74 3/16/74	\$core 3-0 vs. PHI 3-0 vs. ATL 2-0 at PIT 2-0 at PIT 2-0 vs. DET 5-0 vs. VAN 1974-75	Rogie Vachon Rogie Vachon Rogie Vachon Rogie Vachon Rogie Vachon	65 <b>No</b> . 66	<b>Date</b> 11/3/84	<b>1984-85</b> <b>Score</b> 7-0 vs. TOR 6-0 vs. PIT <b>1985-86</b> NONE	<b>Goaltender</b> Bob Janecyk
20 21 22 23 24	10/20/73 12/8/73 1/16/74 1/26/74 3/16/74	\$core  3-0 vs. PHI 3-0 vs. ATL 2-0 at PIT 2-0 at PIT 2-0 vs. DET 5-0 vs. VAN	Rogie Vachon Rogie Vachon Rogie Vachon Rogie Vachon Rogie Vachon	65 <b>No.</b> 66 67	<b>Date</b> 11/3/84 3/5/85	1984-85 Score 7-0 vs. TOR 6-0 vs. PIT 1985-86 NONE 1986-87	<b>Goaltender</b> Bob Janecyk Bob Janecyk
20 21 22 23 24 25 <b>No</b> . 26	10/20/73 12/8/73 1/16/74 1/26/74 3/16/74 3/23/74 Date 10/19/74	\$core 3-0 vs. PHI 3-0 vs. ATL 2-0 at PIT 2-0 at PIT 2-0 vs. DET 5-0 vs. VAN 1974-75 \$core 3-0 vs. KC	Rogie Vachon Rogie Vachon Rogie Vachon Rogie Vachon Rogie Vachon Gary Edwards  Goaltender Gary Edwards	65 No. 66 67 No.	Date 11/3/84 3/5/85	1984-85 Score 7-0 vs. TOR 6-0 vs. PIT 1985-86 NONE 1986-87 Score	Goaltender Bob Janecyk Bob Janecyk Goaltender
20 21 22 23 24 25 <b>No.</b> 26 27	10/20/73 12/8/73 1/16/74 1/26/74 3/16/74 3/23/74 Date 10/19/74 10/28/74	\$core 3-0 vs. PHI 3-0 vs. ATL 2-0 at PIT 2-0 at PIT 2-0 vs. DET 5-0 vs. VAN 1974-75 \$core 3-0 vs. KC 2-0 vs. PIT	Rogie Vachon Rogie Vachon Rogie Vachon Rogie Vachon Rogie Vachon Gary Edwards <b>Goaltender</b> Gary Edwards Rogie Vachon	65 No. 66 67 No. 68	Date 11/3/84 3/5/85 Date 12/17/86	1984-85 Score 7-0 vs. TOR 6-0 vs. PIT 1985-86 NONE 1986-87 Score 3-0 vs. PIT	Goaltender Bob Janecyk Bob Janecyk Goaltender Darren Eliot
20 21 22 23 24 25 <b>No.</b> 26 27 28	10/20/73 12/8/73 1/16/74 1/26/74 3/16/74 3/23/74 Date 10/19/74 10/28/74 11/13/74	Score 3-0 vs. PHI 3-0 vs. ATL 2-0 at PIT 2-0 vs. DET 5-0 vs. VAN 1974-75 Score 3-0 vs. KC 2-0 vs. PIT 4-0 vs. TOR	Rogie Vachon Rogie Vachon Rogie Vachon Rogie Vachon Rogie Vachon Gary Edwards Goaltender Gary Edwards Rogie Vachon Rogie Vachon	65 No. 66 67 No.	Date 11/3/84 3/5/85	1984-85 Score 7-0 vs. TOR 6-0 vs. PIT 1985-86 NONE 1986-87 Score 3-0 vs. PIT 4-0 vs. VAN	Goaltender Bob Janecyk Bob Janecyk Goaltender
20 21 22 23 24 25 <b>No.</b> 26 27	10/20/73 12/8/73 1/16/74 1/26/74 3/16/74 3/23/74 Date 10/19/74 10/28/74 11/13/74	Score 3-0 vs. PHI 3-0 vs. ATL 2-0 at PIT 2-0 at PIT 2-0 vs. DET 5-0 vs. VAN 1974-75 Score 3-0 vs. KC 2-0 vs. PIT 4-0 vs. TOR 0-0 at PIT	Rogie Vachon Rogie Vachon Rogie Vachon Rogie Vachon Rogie Vachon Gary Edwards Goaltender Gary Edwards Rogie Vachon Rogie Vachon Rogie Vachon	65 No. 66 67 No. 68 69	Date 11/3/84 3/5/85  Date 12/17/86 1/14/87	1984-85 Score 7-0 vs. TOR 6-0 vs. PIT 1985-86 NONE 1986-87 Score 3-0 vs. PIT 4-0 vs. VAN 1987-88	Goaltender Bob Janecyk Bob Janecyk  Goaltender Darren Eliot Roland Melanson
20 21 22 23 24 25 <b>No.</b> 26 27 28 29 30 31	10/20/73 12/8/73 1/16/74 1/26/74 3/16/74 3/23/74 Date 10/19/74 10/28/74 11/13/74 11/23/74 11/30/74 12/18/74	Score 3-0 vs. PHI 3-0 vs. ATL 2-0 at PIT 2-0 vs. DET 5-0 vs. VAN 1974-75 Score 3-0 vs. KC 2-0 vs. PIT 4-0 vs. TOR 0-0 at PIT 2-0 vs. BOS 6-0 at KC	Rogie Vachon Rogie Vachon Rogie Vachon Rogie Vachon Rogie Vachon Gary Edwards Goaltender Gary Edwards Rogie Vachon Rogie Vachon Rogie Vachon Gary Edwards Gary Edwards	No. 66 67 No. 68 69 No.	Date 11/3/84 3/5/85  Date 12/17/86 1/14/87  Date	1984-85 Score 7-0 vs. TOR 6-0 vs. PIT 1985-86 NONE 1986-87 Score 3-0 vs. PIT 4-0 vs. VAN 1987-88 Score	Goaltender Bob Janecyk Bob Janecyk  Goaltender Darren Eliot Roland Melanson  Goaltender
20 21 22 23 24 25 <b>No.</b> 26 27 28 29 30 31 32	10/20/73 12/8/73 1/16/74 1/26/74 3/16/74 3/23/74 Date 10/19/74 10/28/74 11/13/74 11/23/74 11/13/74 11/13/74 11/13/74 11/13/74	Score 3-0 vs. PHI 3-0 vs. ATL 2-0 at PIT 2-0 at PIT 2-0 vs. DET 5-0 vs. VAN  1974-75 Score 3-0 vs. KC 2-0 vs. PIT 4-0 vs. TOR 0-0 at PIT 2-0 vs. BOS 6-0 at KC 8-0 vs. TOR	Rogie Vachon Rogie Vachon Rogie Vachon Rogie Vachon Rogie Vachon Gary Edwards Gealtender Gary Edwards Rogie Vachon Rogie Vachon Rogie Vachon Gary Edwards Gary Edwards Gary Edwards Rogie Vachon	No. 66 67 No. 68 69 No. 70	Date 11/3/84 3/5/85  Date 12/17/86 1/14/87  Date 1/30/88	1984-85 Score 7-0 vs. FIOR 6-0 vs. PIT 1985-86 NONE 1986-87 Score 3-0 vs. PIT 4-0 vs. VAN 1987-88 Score 5-0 vs. MIN	Goaltender Bob Janecyk Bob Janecyk Goaltender Darren Eliot Roland Melanson Goaltender Roland Melanson
20 21 22 23 24 25 <b>No.</b> 26 27 28 29 30 31 32 33	10/20/73 12/8/73 1/16/74 1/26/74 3/16/74 3/23/74 Date 10/19/74 10/28/74 11/13/74 11/23/74 11/30/74 12/18/74 1/23/75 2/22/75	3-0 vs. PHI 3-0 vs. ATL 2-0 at PIT 2-0 at PIT 2-0 vs. DET 5-0 vs. VAN  1974-75 Score 3-0 vs. KC 2-0 vs. PIT 4-0 vs. TOR 0-0 at PIT 2-0 vs. BOS 6-0 at KC 8-0 vs. BOS 6-0 vs. BOS	Rogie Vachon Rogie Vachon Rogie Vachon Rogie Vachon Rogie Vachon Gary Edwards Goaltender Gary Edwards Rogie Vachon Rogie Vachon Gary Edwards Gary Edwards Rogie Vachon Rogie Vachon Rogie Vachon Rogie Vachon Rogie Vachon	No. 68 69 No. 70 71	Date 11/3/84 3/5/85  Date 12/17/86 1/14/87  Date 1/30/88 2/20/88	1984-85 Score 7-0 vs. TOR 6-0 vs. PIT 1985-86 NONE 1986-87 Score 3-0 vs. PIT 4-0 vs. VAN 1987-88 Score 5-0 vs. MIN 3-0 vs. TOR	Goaltender Bob Janecyk Bob Janecyk  Goaltender Darren Eliot Roland Melanson Roland Melanson Roland Melanson
20 21 22 23 24 25 <b>No.</b> 26 27 28 29 30 31 32	10/20/73 12/8/73 1/16/74 1/26/74 3/16/74 3/23/74 Date 10/19/74 10/28/74 11/13/74 11/23/74 11/13/74 11/13/74 11/13/74 11/13/74	Score 3-0 vs. PHI 3-0 vs. ATL 2-0 at PIT 2-0 at PIT 2-0 vs. DET 5-0 vs. VAN  1974-75 Score 3-0 vs. KC 2-0 vs. PIT 4-0 vs. TOR 0-0 at PIT 2-0 vs. BOS 6-0 at KC 8-0 vs. TOR	Rogie Vachon Rogie Vachon Rogie Vachon Rogie Vachon Rogie Vachon Gary Edwards Gealtender Gary Edwards Rogie Vachon Rogie Vachon Rogie Vachon Gary Edwards Gary Edwards Gary Edwards Rogie Vachon	No. 66 67 No. 68 69 No. 70	Date 11/3/84 3/5/85  Date 12/17/86 1/14/87  Date 1/30/88	1984-85 Score 7-0 vs. TOR 6-0 vs. PIT 1985-86 NONE 1986-87 Score 3-0 vs. PIT 4-0 vs. VAN 1987-88 Score 5-0 vs. MIN 3-0 vs. TOR 2-0 at VAN	Goaltender Bob Janecyk Bob Janecyk Goaltender Darren Eliot Roland Melanson Goaltender Roland Melanson
20 21 22 23 24 25 <b>No.</b> 26 27 28 29 30 31 32 33 34	10/20/73 12/8/73 12/8/73 1/16/74 1/26/74 3/16/74 3/23/74 Date 10/19/74 10/28/74 11/13/74 11/30/74 12/18/74 1/23/75 2/22/75 3/22/75	Score 3-0 vs. PHI 2-0 at PIT 2-0 at PIT 2-0 vs. DET 5-0 vs. VAN  1974-75 Score 3-0 vs. KC 2-0 vs. PIT 4-0 vs. TOR 0-0 at PIT 2-0 vs. BOS 6-0 at KC 8-0 vs. TOR 6-0 vs. BOS 6-0 vs. BOS 6-0 vs. PIT 1975-76	Rogie Vachon Rogie Vachon Rogie Vachon Rogie Vachon Rogie Vachon Gary Edwards Goaltender Gary Edwards Rogie Vachon Rogie Vachon Gary Edwards Gary Edwards Rogie Vachon Rogie Vachon Rogie Vachon Rogie Vachon Rogie Vachon Rogie Vachon Rogie Vachon Rogie Vachon Rogie Vachon	No. 68 69 No. 70 71 72	Date 11/3/84 3/5/85  Date 12/17/86 1/14/87  Date 1/30/88 2/20/88 2/28/88	1984-85 Score 7-0 vs. TOR 6-0 vs. PIT 1985-86 NONE 1986-87 Score 3-0 vs. PIT 4-0 vs. VAN 1987-88 Score 5-0 vs. MIN 3-0 vs. TOR 2-0 at VAN 1988-89	Goaltender Bob Janecyk Bob Janecyk  Goaltender Darren Eliot Roland Melanson Goaltender Roland Melanson Glenn Healy
20 21 22 23 24 25 <b>No.</b> 26 27 28 29 30 31 32 33	10/20/73 12/8/73 1/16/74 1/26/74 3/16/74 3/23/74 Date 10/19/74 10/28/74 11/13/74 11/23/74 11/30/74 12/18/74 1/23/75 2/22/75	Score 3-0 vs. PHI 3-0 vs. ATL 2-0 at PIT 2-0 at PIT 2-0 vs. DET 5-0 vs. VAN  1974-75 Score 3-0 vs. KC 2-0 vs. PIT 4-0 vs. TOR 0-0 at PIT 2-0 vs. BOS 6-0 at KC 8-0 vs. BOS 4-0 vs. PIT	Rogie Vachon Rogie Vachon Rogie Vachon Rogie Vachon Rogie Vachon Gary Edwards Goaltender Gary Edwards Rogie Vachon Rogie Vachon Gary Edwards Gary Edwards Rogie Vachon Rogie Vachon Rogie Vachon Rogie Vachon Rogie Vachon	65 No. 66 67 No. 68 69 No. 70 71 72 No.	Date 11/3/84 3/5/85  Date 12/17/86 1/14/87  Date 1/30/88 2/20/88 2/28/88  Date	1984-85 Score 7-0 vs. TOR 6-0 vs. PIT 1985-86 NONE 1986-87 Score 3-0 vs. PIT 4-0 vs. VAN 1987-88 Score 5-0 vs. MIN 3-0 vs. TOR 2-0 at VAN 1988-89 Score	Goaltender Bob Janecyk Bob Janecyk  Goaltender Darren Eliot Roland Melanson Goaltender Roland Melanson Roland Melanson Glenn Healy  Goaltender
20 21 22 23 24 25 <b>No.</b> 26 27 28 29 30 31 32 33 34 <b>No.</b>	10/20/73 12/8/73 11/16/74 11/26/74 3/16/74 3/23/74 Date 10/28/74 11/13/74 11/23/74 11/23/74 11/23/75 2/22/75 3/22/75	3-0 vs. PHI 3-0 vs. ATL 2-0 at PIT 2-0 at PIT 2-0 vs. DET 5-0 vs. VAN  1974-75 Score 3-0 vs. KC 2-0 vs. PIT 4-0 vs. TOR 0-0 at PIT 2-0 vs. BOS 6-0 at KC 8-0 vs. TOR 6-0 vs. PIT  1975-76 Score 6-0 vs. WSH	Rogie Vachon Rogie Vachon Rogie Vachon Rogie Vachon Rogie Vachon Rogie Vachon Gary Edwards  Goaltender Gary Edwards Rogie Vachon	No. 68 69 No. 70 71 72	Date 11/3/84 3/5/85  Date 12/17/86 1/14/87  Date 1/30/88 2/20/88 2/28/88	1984-85 Score 7-0 vs. TOR 6-0 vs. PIT 1985-86 NONE 1986-87 Score 3-0 vs. PIT 4-0 vs. VAN 1987-88 Score 5-0 vs. MIN 3-0 vs. TOR 2-0 at VAN 1988-89	Goaltender Bob Janecyk Bob Janecyk  Goaltender Darren Eliot Roland Melanson Goaltender Roland Melanson Glenn Healy
20 21 22 23 24 25 <b>No.</b> 26 27 28 29 30 31 32 33 34 <b>No.</b>	10/20/73 12/8/73 11/16/74 11/26/74 3/16/74 3/23/74 Date 10/19/74 11/33/74 11/33/74 11/30/74 12/18/74 12/23/75 3/22/75 3/22/75 10/28/75 10/28/75	Score 3-0 vs. PHI 3-0 vs. ATL 2-0 at PIT 2-0 vs. DET 5-0 vs. VAN  1974-75 Score 3-0 vs. KC 2-0 vs. PIT 4-0 vs. TOR 0-0 at PIT 2-0 vs. BOS 6-0 at KC 8-0 vs. TOR 6-0 vs. BOS 4-0 vs. PIT 1975-76 Score 6-0 vs. WSH 4-0 vs. PIT	Rogie Vachon Rogie Vachon Rogie Vachon Rogie Vachon Rogie Vachon Rogie Vachon Gary Edwards  Goaltender Gary Edwards Rogie Vachon	65 No. 66 67 No. 68 69 No. 70 71 72 No.	Date 11/3/84 3/5/85  Date 12/17/86 1/14/87  Date 1/30/88 2/20/88 2/28/88  Date	1984-85 Score 7-0 vs. TOR 6-0 vs. PIT 1985-86 NONE 1986-87 Score 3-0 vs. PIT 4-0 vs. VAN 1987-88 Score 5-0 vs. MIN 3-0 vs. TOR 2-0 at VAN 1988-89 Score	Goaltender Bob Janecyk Bob Janecyk  Goaltender Darren Eliot Roland Melanson Goaltender Roland Melanson Roland Melanson Glenn Healy  Goaltender
20 21 22 23 24 25 <b>No.</b> 26 27 28 29 30 31 32 33 34 <b>No.</b> 35	10/20/73 12/8/73 11/16/74 1/26/74 3/16/74 3/23/74 Date 10/19/74 10/28/74 11/13/74 11/33/74 11/30/74 12/18/74 12/3/75 2/22/75 3/22/75 Date 10/28/75 10/30/75 12/10/75	Score 3-0 vs. PHI 3-0 vs. ATL 2-0 at PIT 2-0 at PIT 2-0 vs. DET 5-0 vs. VAN  1974-75 Score 3-0 vs. KC 2-0 vs. PIT 4-0 vs. TOR 6-0 at PIT 2-0 vs. BOS 6-0 at KC 8-0 vs. TOR 6-0 vs. BOS 4-0 vs. PIT 1975-76 Score 6-0 vs. WSH 4-0 vs. PIT 5-0 vs. STL	Rogie Vachon Rogie Vachon Rogie Vachon Rogie Vachon Rogie Vachon Rogie Vachon Gary Edwards  Goaltender Gary Edwards Rogie Vachon Rogie Vachon Rogie Vachon Gary Edwards Gary Edwards Rogie Vachon	65 No. 66 67 No. 68 69 No. 70 71 72 No.	Date 11/3/84 3/5/85  Date 12/17/86 1/14/87  Date 1/30/88 2/20/88 2/28/88  Date	1984-85 Score 7-0 vs. TOR 6-0 vs. PIT 1985-86 NONE 1986-87 Score 3-0 vs. PIT 4-0 vs. VAN 1987-88 Score 5-0 vs. MIN 3-0 vs. TOR 2-0 at VAN 1988-89 Score 4-0 at QUE	Goaltender Bob Janecyk Bob Janecyk  Goaltender Darren Eliot Roland Melanson Goaltender Roland Melanson Roland Melanson Glenn Healy  Goaltender
20 21 22 23 24 25 <b>No.</b> 26 27 28 29 30 31 32 33 34 <b>No.</b>	10/20/73 12/8/73 11/16/74 11/26/74 3/16/74 3/23/74 Date 10/19/74 11/33/74 11/33/74 11/30/74 12/18/74 12/23/75 3/22/75 3/22/75 10/28/75 10/28/75	Score 3-0 vs. PHI 3-0 vs. ATL 2-0 at PIT 2-0 vs. DET 5-0 vs. VAN  1974-75 Score 3-0 vs. KC 2-0 vs. PIT 4-0 vs. TOR 0-0 at PIT 2-0 vs. BOS 6-0 at KC 8-0 vs. TOR 6-0 vs. BOS 4-0 vs. PIT 1975-76 Score 6-0 vs. WSH 4-0 vs. PIT	Rogie Vachon Rogie Vachon Rogie Vachon Rogie Vachon Rogie Vachon Rogie Vachon Gary Edwards  Goaltender Gary Edwards Rogie Vachon	No. 66 67 No. 68 69 No. 70 71 72 No. 73 No. 74	Date 11/3/84 3/5/85  Date 12/17/86 1/14/87  Date 1/30/88 2/20/88 2/28/88  Date 3/14/89  Date 10/8/89	1984-85 Score 7-0 vs. TOR 6-0 vs. PIT 1985-86 NONE 1986-87 Score 3-0 vs. PIT 4-0 vs. VAN 1987-88 Score 5-0 vs. MIN 3-0 vs. TOR 2-0 at VAN 1988-89 Score 4-0 at QUE 1989-90 Score 5-0 vs. DET	Goaltender Bob Janecyk Bob Janecyk Bob Janecyk  Goaltender Darren Eliot Roland Melanson Roland Melanson Roland Melanson Glenn Healy  Goaltender Kelly Hrudey  Goaltender Kelly Hrudey
20 21 22 23 24 25 <b>No.</b> 26 27 28 29 30 31 32 33 34 <b>No.</b> 35 36 37 38	10/20/73 12/8/73 11/16/74 11/26/74 3/16/74 3/23/74 Date 10/28/74 11/13/74 11/23/74 11/23/74 11/23/75 2/22/75 3/22/75 10/28/75 10/28/75 10/28/75 10/28/75 11/3/76	3-0 vs. PHI 3-0 vs. ATL 2-0 at PIT 2-0 at PIT 2-0 vs. DET 5-0 vs. VAN  1974-75 Score 3-0 vs. KC 2-0 vs. PIT 4-0 vs. TOR 0-0 at PIT 2-0 vs. BOS 6-0 at KC 8-0 vs. TOR 6-0 vs. BOS 4-0 vs. PIT 1975-76 Score 6-0 vs. WSH 4-0 vs. PIT 5-0 vs. STIL 2-0 vs. WSH	Rogie Vachon Rogie Vachon Rogie Vachon Rogie Vachon Rogie Vachon Rogie Vachon Gary Edwards  Goaltender Gary Edwards Rogie Vachon Rogie Vachon Rogie Vachon Gary Edwards Gary Edwards Rogie Vachon	No. 68 69 No. 70 No. 73 No.	Date 11/3/84 3/5/85  Date 12/17/86 1/14/87  Date 1/30/88 2/20/88 2/28/88  Date 3/14/89  Date	1984-85 Score 7-0 vs. TOR 6-0 vs. PIT 1985-86 NONE 1986-87 Score 3-0 vs. PIT 4-0 vs. VAN 1987-88 Score 5-0 vs. MIN 3-0 vs. TOR 2-0 at VAN 1988-89 Score 4-0 at QUE 1989-90 Score	Goaltender Bob Janecyk Bob Janecyk Bob Janecyk  Goaltender Darren Eliot Roland Melanson Goaltender Roland Melanson Glenn Healy  Goaltender Kelly Hrudey  Goaltender
20 21 22 23 24 25 <b>No.</b> 26 27 28 29 30 31 32 33 34 <b>No.</b> 35 36 37 38 39	10/20/73 12/8/73 12/8/73 1/16/74 3/16/74 3/23/74 Date 10/28/74 11/33/74 11/33/74 11/30/74 12/18/74 12/23/75 2/22/75 3/22/75 10/28/75 10/28/75 11/3/76 1/27/76	3-0 vs. PHI 3-0 vs. ATL 2-0 at PIT 2-0 at PIT 2-0 vs. DET 5-0 vs. VAN  1974-75 Score 3-0 vs. KC 2-0 vs. PIT 4-0 vs. TOR 0-0 at PIT 2-0 vs. BOS 6-0 at KC 8-0 vs. TOR 6-0 vs. BOS 4-0 vs. PIT 1975-76 Score 6-0 vs. WSH 4-0 vs. PIT 5-0 vs. STOR 1976-77	Rogie Vachon Rogie Vachon Rogie Vachon Rogie Vachon Rogie Vachon Rogie Vachon Gary Edwards  Goaltender Gary Edwards Rogie Vachon	No. 66 67 No. 68 69 No. 70 71 72 No. 73 No. 74	Date 11/3/84 3/5/85  Date 12/17/86 1/14/87  Date 1/30/88 2/20/88 2/28/88  Date 3/14/89  Date 10/8/89	1984-85 Score 7-0 vs. TOR 6-0 vs. PIT 1985-86 NONE 1986-87 Score 3-0 vs. PIT 4-0 vs. VAN 1987-88 Score 5-0 vs. MIN 3-0 vs. TOR 2-0 at VAN 1988-89 Score 4-0 at QUE 1989-90 Score 5-0 vs. DET	Goaltender Bob Janecyk Bob Janecyk Bob Janecyk  Goaltender Darren Eliot Roland Melanson Roland Melanson Roland Melanson Glenn Healy  Goaltender Kelly Hrudey  Goaltender Kelly Hrudey
20 21 22 23 24 25 <b>No.</b> 26 27 28 29 30 31 32 33 34 <b>No.</b> 35 36 37 38 39 <b>No.</b>	10/20/73 12/8/73 12/8/73 1/16/74 3/16/74 3/23/74 Date 10/19/74 10/28/74 11/13/74 11/23/74 11/30/74 12/18/74 1/23/75 2/22/75 3/22/75 10/30/75 12/10/75 1/13/76	3-0 vs. PHI 3-0 vs. PHI 2-0 at PIT 2-0 at PIT 2-0 vs. DET 5-0 vs. VAN  1974-75 Score 3-0 vs. KC 2-0 vs. PIT 4-0 vs. TOR 6-0 at PIT 2-0 vs. BOS 6-0 at KC 8-0 vs. TOR 6-0 vs. BOS 4-0 vs. PIT 1975-76 Score 6-0 vs. WSH 4-0 vs. PIT 3-0 vs. STL 3-0 at ATL 2-0 vs. WSH	Rogie Vachon Rogie Vachon Rogie Vachon Rogie Vachon Rogie Vachon Rogie Vachon Gary Edwards  Goaltender Gary Edwards Rogie Vachon Rogie Vachon Rogie Vachon Rogie Vachon Gary Edwards Rogie Vachon	No. 66 67 No. 68 69 No. 70 71 72 No. 73 No. 74	Date 11/3/84 3/5/85  Date 12/17/86 1/14/87  Date 1/30/88 2/20/88 2/28/88  Date 3/14/89  Date 10/8/89	1984-85 Score 7-0 vs. TOR 6-0 vs. PIT 1985-86 NONE 1986-87 Score 3-0 vs. PIT 4-0 vs. VAN 1987-88 Score 5-0 vs. MIN 3-0 vs. TOR 2-0 at VAN 1988-89 Score 4-0 at QUE 1989-90 Score 5-0 vs. DET 6-0 vs. NYR	Goaltender Bob Janecyk Bob Janecyk Bob Janecyk  Goaltender Darren Eliot Roland Melanson Roland Melanson Roland Melanson Glenn Healy  Goaltender Kelly Hrudey  Goaltender Kelly Hrudey
20 21 22 23 24 25 <b>No.</b> 26 27 28 29 30 31 32 33 34 <b>No.</b> 35 36 37 38 39	10/20/73 12/8/73 11/16/74 11/26/74 3/16/74 3/23/74 Date 10/28/74 11/13/74 11/23/74 11/23/74 11/23/75 2/22/75 3/22/75 0/28/75 10/28/75 10/28/75 12/10/75 11/3/76 1/27/76	3-0 vs. PHI 3-0 vs. ATL 2-0 at PIT 2-0 at PIT 2-0 vs. DET 5-0 vs. VAN  1974-75 Score 3-0 vs. KC 2-0 vs. PIT 4-0 vs. TOR 6-0 at PIT 2-0 vs. BOS 6-0 at KC 8-0 vs. TOR 6-0 vs. BOS 4-0 vs. PIT 1975-76 Score 6-0 vs. WSH 4-0 vs. PIT 1975-0 vs. STL 3-0 at ATL 2-0 vs. WSH 1976-77 Score 0-0 vs. CLE	Rogie Vachon	No. 68 69 No. 71 72 No. 73 No. 74 75	Date 11/3/84 3/5/85  Date 12/17/86 1/14/87  Date 1/30/88 2/20/88 2/28/88  Date 3/14/89  Date 10/8/89 12/2/89	1984-85 Score 7-0 vs. TOR 6-0 vs. PIT 1985-86 NONE 1986-87 Score 3-0 vs. PIT 4-0 vs. VAN 1987-88 Score 5-0 vs. MIN 3-0 vs. TOR 2-0 at VAN 1988-89 Score 4-0 at QUE 1989-90 Score 5-0 vs. DET 6-0 vs. NYR 1990-91	Goaltender Bob Janecyk Bob Janecyk Bob Janecyk  Goaltender Darren Eliot Roland Melanson Goaltender Roland Melanson Glenn Healy  Goaltender Kelly Hrudey  Kelly Hrudey Kelly Hrudey
20 21 22 23 24 25 <b>No.</b> 26 27 28 29 30 31 32 33 34 <b>No.</b> 35 36 37 38 39 <b>No.</b>	10/20/73 12/8/73 12/8/73 1/16/74 3/16/74 3/23/74 Date 10/28/74 11/33/74 11/33/74 11/30/74 12/18/74 12/23/75 2/22/75 3/22/75 10/28/75 10/28/75 10/28/75 11/3/76 1/27/76	3-0 vs. PHI 3-0 vs. PHI 2-0 at PIT 2-0 at PIT 2-0 vs. DET 5-0 vs. VAN  1974-75 Score 3-0 vs. KC 2-0 vs. PIT 4-0 vs. TOR 6-0 vs. TOR 6-0 vs. BOS 6-0 at KC 8-0 vs. PIT 1975-76 Score 6-0 vs. WSH 4-0 vs. PIT 5-0 vs. SOS 1976-77 Score 0-0 vs. CLE 6-0 vs. WSH	Rogie Vachon Gary Edwards Goaltender Gary Edwards Gary Edwards Gary Edwards Gary Edwards Rogie Vachon	No. 66 67 No. 68 69 No. 71 72 No. 73 No. 74 75 No. 76 77	Date 11/3/84 3/5/85  Date 12/17/86 1/14/87  Date 1/30/88 2/20/88 2/28/88  Date 3/14/89  Date 10/8/89 12/2/89  Date 11/4/90 3/9/91	1984-85 Score 7-0 vs. TOR 6-0 vs. PIT 1985-86 NONE 1986-87 Score 3-0 vs. PIT 4-0 vs. VAN 1987-88 Score 5-0 vs. MIN 3-0 vs. TOR 2-0 at VAN 1988-89 Score 4-0 at QUE 1989-90 Score 5-0 vs. DET 6-0 vs. NYR 1990-91 Score 2-0 at CHI 3-0 at QUE	Goaltender Bob Janecyk Bob Janecyk Bob Janecyk  Goaltender Darren Eliot Roland Melanson Goaltender Roland Melanson Glenn Healy  Goaltender Kelly Hrudey  Goaltender Kelly Hrudey  Goaltender Selly Hrudey  Goaltender  Kelly Hrudey  Goaltender  Kelly Hrudey  Goaltender  Lelly Hrudey  Goaltender  Lelly Hrudey  Goaltender  Lelly Hrudey  Goaltender  Lelly Hrudey
20 21 22 23 24 25 No. 26 27 28 29 30 31 32 33 34 No. 37 38 39 No. 40 41	10/20/73 12/8/73 11/16/74 11/26/74 3/16/74 3/23/74 Date 10/28/74 11/13/74 11/23/74 11/23/74 11/23/75 2/22/75 3/22/75 0/28/75 10/28/75 10/28/75 12/10/75 11/3/76 1/27/76	3-0 vs. PHI 3-0 vs. ATL 2-0 at PIT 2-0 at PIT 2-0 vs. DET 5-0 vs. VAN  1974-75 Score 3-0 vs. KC 2-0 vs. PIT 4-0 vs. TOR 6-0 at PIT 2-0 vs. BOS 6-0 at KC 8-0 vs. TOR 6-0 vs. BOS 4-0 vs. PIT 1975-76 Score 6-0 vs. WSH 4-0 vs. PIT 1975-0 vs. STL 3-0 at ATL 2-0 vs. WSH 1976-77 Score 0-0 vs. CLE	Rogie Vachon	No. 667  No. 68 69  No. 70 71 72  No. 73  No. 74 75  No. 76 77 78	Date 11/3/84 3/5/85  Date 12/17/86 1/14/87  Date 1/30/88 2/20/88 2/28/88  Date 3/14/89  Date 10/8/89 12/2/89  Date 11/4/90 3/9/91 3/12/91	1984-85 Score 7-0 vs. TOR 6-0 vs. PIT 1985-86 NONE 1986-87 Score 3-0 vs. PIT 4-0 vs. VAN 1987-88 Score 5-0 vs. MIN 1988-89 Score 4-0 at QUE 1989-90 Score 5-0 vs. NYN 1998-90 Score 2-0 at CHI 3-0 vs. PHI 3-0 vs. PHI	Goaltender Bob Janecyk Bob Janecyk Bob Janecyk  Goaltender Darren Eliot Roland Melanson Roland Melanson Glenn Healy  Goaltender Kelly Hrudey Kelly Hrudey  Goaltender Coaltender Kelly Hrudey  Goaltender Kelly Hrudey  Goaltender Coaltender Kelly Hrudey  Goaltender Coaltender C
20 21 22 23 24 25 No. 26 27 28 29 30 31 32 33 34 No. 35 36 37 38 39 No. 40 41 42 43 44 44	10/20/73 12/8/73 12/8/73 1/16/74 1/26/74 3/16/74 3/23/74   Date 10/19/74 11/33/74 11/33/74 11/30/74 12/18/74 12/23/75 2/22/75 3/22/75 10/30/75 12/10/75 1/3/76  Date 11/16/76 1/22/77 1/29/77 2/15/77 2/15/77 2/15/77	3-0 vs. PHI 3-0 vs. PHI 2-0 at PIT 2-0 at PIT 2-0 vs. DET 5-0 vs. VAN  1974-75 Score 3-0 vs. KC 2-0 vs. PIT 4-0 vs. TOR 6-0 vs. FOR 6-0 vs. FOR 6-0 vs. BOS 4-0 vs. PIT 1975-76 Score 6-0 vs. WSH 4-0 vs. PIT 5-0 vs. WSH 1976-77 Score 0-0 vs. CLE 6-0 vs. WSH 1976-77 Score 0-0 vs. CLE 6-0 vs. NYR 4-0 at NYI 3-0 vs. NYI 4-0 at NYI 3-0 vs. NYI 4-0 at NYI 3-0 vs. NYS	Rogie Vachon	No. 66 67 No. 68 69 No. 71 72 No. 73 No. 74 75 No. 76 77	Date 11/3/84 3/5/85  Date 12/17/86 1/14/87  Date 1/30/88 2/20/88 2/28/88  Date 3/14/89  Date 10/8/89 12/2/89  Date 11/4/90 3/9/91	1984-85 Score 7-0 vs. TOR 6-0 vs. PIT 1985-86 NONE 1986-87 Score 3-0 vs. PIT 4-0 vs. VAN 1987-88 Score 5-0 vs. MIN 1988-89 Score 4-0 at QUE 1989-90 Score 5-0 vs. NYN 1998-90 Score 2-0 at CHI 3-0 vs. PHI 3-0 vs. PHI	Goaltender Bob Janecyk Bob Janecyk Bob Janecyk  Goaltender Darren Eliot Roland Melanson Goaltender Roland Melanson Glenn Healy  Goaltender Kelly Hrudey  Goaltender Kelly Hrudey  Goaltender Selly Hrudey  Goaltender  Kelly Hrudey  Goaltender  Kelly Hrudey  Goaltender  Lelly Hrudey  Goaltender  Lelly Hrudey  Goaltender  Lelly Hrudey  Goaltender  Lelly Hrudey
20 21 22 23 24 25 No. 26 27 28 29 30 31 32 33 34 No. 35 36 37 38 39 No. 40 41 42 43 44 45	10/20/73 12/8/73 11/16/74 11/26/74 3/16/74 3/23/74 Date 10/19/74 10/28/74 11/13/74 11/23/74 11/30/74 12/18/74 12/21/75 3/22/75 3/22/75 10/28/75 10/28/75 10/28/75 10/28/75 10/27/76 Date 11/16/76 1/22/77 2/15/77 2/15/77 2/15/77 2/19/77 2/15/77 2/19/77	3-0 vs. PHI 3-0 vs. ATL 2-0 at PIT 2-0 at PIT 2-0 vs. DET 5-0 vs. VAN  1974-75 Score 3-0 vs. KC 2-0 vs. PIT 4-0 vs. TOR 6-0 at PIT 2-0 vs. BOS 6-0 at KC 8-0 vs. TOR 6-0 vs. BOS 4-0 vs. PIT 1975-76 Score 6-0 vs. WSH 4-0 vs. PIT 2-0 vs. WSH 1976-77 Score 0-0 vs. CLE 6-0 vs. WSH 1976-77 Score 0-0 vs. CLE 6-0 vs. NYI 2-0 vs. NYI 2-0 vs. NYI 2-0 vs. BOS	Rogie Vachon Gary Edwards  Goaltender Gary Edwards Rogie Vachon Rogie Vachon Gary Edwards Gary Edwards Rogie Vachon	No. 667  No. 68 69  No. 70 71 72  No. 73  No. 74 75  No. 76 77 78	Date 11/3/84 3/5/85  Date 12/17/86 1/14/87  Date 1/30/88 2/20/88 2/28/88  Date 3/14/89  Date 10/8/89 12/2/89  Date 11/4/90 3/9/91 3/12/91	1984-85 Score 7-0 vs. TOR 6-0 vs. PIT 1985-86 NONE 1986-87 Score 3-0 vs. PIT 4-0 vs. VAN 1987-88 Score 5-0 vs. MIN 1988-89 Score 4-0 at QUE 1989-90 Score 5-0 vs. NYN 1998-90 Score 2-0 at CHI 3-0 vs. PHI 3-0 vs. PHI	Goaltender Bob Janecyk Bob Janecyk Bob Janecyk  Goaltender Darren Eliot Roland Melanson Roland Melanson Glenn Healy  Goaltender Kelly Hrudey Kelly Hrudey  Goaltender Coaltender Kelly Hrudey  Goaltender Kelly Hrudey  Goaltender Coaltender Kelly Hrudey  Goaltender Coaltender C
20 21 22 23 24 25 No. 26 27 28 29 30 31 32 33 34 No. 35 36 37 38 39 No. 40 41 42 43 44 44	10/20/73 12/8/73 12/8/73 1/16/74 1/26/74 3/16/74 3/23/74   Date 10/19/74 11/33/74 11/33/74 11/30/74 12/18/74 12/23/75 2/22/75 3/22/75 10/30/75 12/10/75 1/3/76  Date 11/16/76 1/22/77 1/29/77 2/15/77 2/15/77 2/15/77	3-0 vs. PHI 3-0 vs. PHI 2-0 at PIT 2-0 at PIT 2-0 vs. DET 5-0 vs. VAN  1974-75 Score 3-0 vs. KC 2-0 vs. PIT 4-0 vs. TOR 6-0 vs. FOR 6-0 vs. FOR 6-0 vs. BOS 4-0 vs. PIT 1975-76 Score 6-0 vs. WSH 4-0 vs. PIT 5-0 vs. WSH 1976-77 Score 0-0 vs. CLE 6-0 vs. WSH 1976-77 Score 0-0 vs. CLE 6-0 vs. NYR 4-0 at NYI 3-0 vs. NYI 4-0 at NYI 3-0 vs. NYI 4-0 at NYI 3-0 vs. NYS	Rogie Vachon	No. 667  No. 68 69  No. 70 71 72  No. 73  No. 74 75  No. 76 77 78	Date 11/3/84 3/5/85  Date 12/17/86 1/14/87  Date 1/30/88 2/20/88 2/28/88  Date 3/14/89  Date 10/8/89 12/2/89  Date 11/4/90 3/9/91 3/12/91	1984-85 Score 7-0 vs. TOR 6-0 vs. PIT 1985-86 NONE 1986-87 Score 3-0 vs. PIT 4-0 vs. VAN 1987-88 Score 5-0 vs. MIN 1988-89 Score 4-0 at QUE 1989-90 Score 5-0 vs. NYR 1988-90 Score 5-0 vs. DET 6-0 vs. NYR 1980-91 Score 2-0 at CHI 190-91 Score 2-0 at CHI 3-0 at QUE 6-0 vs. PHI 3-0 at QUE 6-0 vs. PHI 2-0 vs. EDM	Goaltender Bob Janecyk Bob Janecyk Bob Janecyk  Goaltender Darren Eliot Roland Melanson Roland Melanson Glenn Healy  Goaltender Kelly Hrudey Kelly Hrudey  Goaltender Coaltender Kelly Hrudey  Goaltender Kelly Hrudey  Goaltender Coaltender Kelly Hrudey  Goaltender Coaltender C

### **KINGS ALL-TIME SHUTOUTS**

		1002.07				2002.07	
No.	Date	<b>1992-93</b> Score	Goaltender	No.	Date	<b>2002-03</b> Score	Goaltender
81	10/15/92	4-0 vs. CGY	Kelly Hrudey	122	10/29/02	4-0 at ATL	Felix Potvin
82	2/15/93	3-0 vs. VAN	Kelly Hrudey	123	11/23/02	2-0 vs. DAL	Felix Potvin
02	2/15/75		itelly findacy	124	12/10/02	3-0 at NSH	Felix Potvin
		1993-94		125	12/11/02	3-0 at DAL	Jamie Storr
No.	Date	Score	Goaltender	126	1/30/03	3-0 vs. OTT	Jamie Storr
83	2/23/94	0-0 vs. DAL	Robb Stauber	127	3/15/03	0-0 at CAR	Cristobal Huet
84	3/15/94	7-0 vs. OTT	Kelly Hrudey	128	4/6/03	2-0 at VAN	Jamie Storr
		1994-95				2003-04	
		NONE		No.	Date	Score	Goaltender
		1995-96		129	10/10/03	3-0 at PIT	Cristobal Huet
No.	Date	Score	Goaltender	130	10/21/03	4-0 vs. PHI	Roman Cechmanek
85	11/7/95	1-0 at STL	Byron Dafoe	131	11/6/03	1-0 at TBL	Roman Cechmanek
		1996-97	,	132	11/19/03	3-0 vs. NSH	Roman Cechmanek
No.	Date	Score	Goaltender	133 134	11/22/03 12/4/03	2-0 at COL 3-0 vs. DAL	Cristobal Huet Roman Cechmanek
86	10/4/96	1-0 vs. NYI		134	1/13/04	0-0 at NSH	Roman Cechmanek
87	10/4/96	0-0 vs. CGY	Stephane Fiset Stephane Fiset	136	2/23/04	3-0 vs. NSH	Cristobal Huet
88	2/22/97	4-0 vs. VAN	Stephane Fiset	100	2,20,0.	2004-05	Gristobar i ract
89	3/1/97	3-0 at VAN	Stephane Fiset				
		1997-98	•			DNP-Lockou	t
No.	Date	Score	Goaltender			2005-06	
90	11/4/97	3-0 at NJD	Stephane Fiset	No.	Date	Score	Goaltender
91	12/22/97	1-0 at CHI	Jamie Storr	137	1/5/06	4-0 vs. PHX	Mathieu Garon
92	1/31/98	3-0 vs. CHI	Stephane Fiset	138	1/12/06	6-0 at BOS	Mathieu Garon
93	4/15/98	2-0 at VAN	Jamie Storr	139	4/1/06	1-0 vs. DAL	Mathieu Garon
		1998-99		140 141	4/3/06 4/17/06	1-0 vs. VAN 4-0 at SJS	Mathieu Garon Jason LaBarbera
No.	Date	Score	Goaltender	141	4/17/06		Jason Labarbera
94	10/28/98	4-0 at NJD	Fiset/Legace		_	2006-07	
95	11/21/98	5-0 vs. CHI	Jamie Storr	No.	Date	Score	Goaltender
96	12/12/98	3-0 vs. VAN	Stephane Fiset	142	10/19/06	4-0 at PHX	Mathieu Garon
97	12/22/98	3-0 at PIT	Jamie Storr	143 144	1/3/07	3-0 vs. CBJ	Mathieu Garon Sean Burke
98	1/14/99	3-0 vs. CGY	Jamie Storr	144	2/3/07	7-0 at FLA	Sean Burke
99	2/6/99	2-0 vs. SJS	Jamie Storr			2007-08	
100	3/15/99	4-0 vs. OTT	Stephane Fiset	No.	Date	Score	Goaltender
101	4/16/99	2-0 at SJS	Stephane Fiset	145	10/23/07	6-0 vs. NSH	Jason LaBarbera
		1999-00		146	3/6/08	2-0 vs. OTT	Erik Ersberg
No.	Date	Score	Goaltender	147	3/27/08	4-0 vs. PHX	Erik Ersberg
102	10/2/99	2-0 at NSH	Stephane Fiset			2008-09	
103	12/8/99	4-0 vs. ATL	Jamie Storr	No.	Date	Score	Goaltender
		2000-01		148	10/24/08	4-0 vs. STL	Jason LaBarbera
No.	Date	Score	Goaltender	149	12/6/08	3-0 vs. CBJ	Jason LaBarbera
104	10/13/00	5-0 vs. BOS	Steve Passmore	150 151	12/23/08 12/27/08	3-0 at CBJ 4-0 at PHX	Jonathan Quick Jonathan Quick
105	11/9/00	2-0 vs. VAN	Jamie Storr	151	2/3/09	1-0 at OTT	Jonathan Quick
106	1/6/01	5-0 vs. CGY	Jamie Storr	153	3/26/09	*1-0 at DAL	Jonathan Quick
107 108	1/30/01 2/16/01	8-0 vs. DAL 4-0 at MIN	Jamie Storr Jamie Storr				
109	2/16/01	2-0 at CGY	Felix Potvin	No.	Date	<b>2009-10</b> Score	Goaltender
110	3/17/01	1-0 vs. SJS	Felix Potvin				
111	3/26/01	0-0 vs. SJS	Felix Potvin	154 155	1/14/10 2/13/10	4-0 vs. ANA 3-0 vs. COL	Jonathan Quick Jonathan Quick
112	3/29/01	3-0 vs. CBJ	Felix Potvin	156	3/8/10	6-0 vs. CBJ	Jonathan Quick
113	3/31/01	4-0 vs. COL	Felix Potvin	157	3/20/10	1-0 vs. NYI	Jonathan Quick
		2001-02		158	3/30/10	2-0 at NSH	Jonathan Bernier
No.		Score	Goaltender			2010-11	
	Date				D-4-	Score	Goaltender
114			Felix Potvin	Nο			
114 115	<b>Date</b> 1/5/02 1/9/02	3-0 at NYI 4-0 at NYR	Felix Potvin Jamie Storr	No. 159	<b>Date</b> 11/4/10		
	1/5/02	3-0 at NYI	Jamie Storr Felix Potvin	No. 159 160	11/4/10 12/13/10	1-0 vs. TBL 5-0 at DET	Jonathan Quick
115 116 117	1/5/02 1/9/02 1/15/02 1/30/02	3-0 at NYI 4-0 at NYR 2-0 vs. NSH 2-0 at MIN	Jamie Storr Felix Potvin Felix Potvin	159	11/4/10	1-0 vs. TBL	Jonathan Quick
115 116 117 118	1/5/02 1/9/02 1/15/02 1/30/02 3/23/02	3-0 at NYI 4-0 at NYR 2-0 vs. NSH 2-0 at MIN 3-0 vs. SJS	Jamie Storr Felix Potvin Felix Potvin Felix Potvin	159 160	11/4/10 12/13/10	1-0 vs. TBL 5-0 at DET	Jonathan Quick Jonathan Quick
115 116 117 118 119	1/5/02 1/9/02 1/15/02 1/30/02 3/23/02 4/4/02	3-0 at NYI 4-0 at NYR 2-0 vs. NSH 2-0 at MIN 3-0 vs. SJS 3-0 vs. DET	Jamie Storr Felix Potvin Felix Potvin Felix Potvin Felix Potvin	159 160 161 162 163	11/4/10 12/13/10 12/21/10 12/27/10 1/24/11	1-0 vs. TBL 5-0 at DET 5-0 at COL 4-0 at SJS 2-0 vs. BOS	Jonathan Quick Jonathan Quick Jonathan Quick Jonathan Quick Jonathan Quick
115 116 117 118 119 120	1/5/02 1/9/02 1/15/02 1/30/02 3/23/02 4/4/02 4/8/02	3-0 at NYI 4-0 at NYR 2-0 vs. NSH 2-0 at MIN 3-0 vs. SJS 3-0 vs. DET 3-0 vs. DAL	Jamie Storr Felix Potvin Felix Potvin Felix Potvin Felix Potvin Felix Potvin	159 160 161 162 163 164	11/4/10 12/13/10 12/21/10 12/27/10 1/24/11 2/1/11	1-0 vs. TBL 5-0 at DET 5-0 at COL 4-0 at SJS 2-0 vs. BOS *0-1 at MIN	Jonathan Quick Jonathan Quick Jonathan Quick Jonathan Quick Jonathan Quick Jonathan Bernier
115 116 117 118 119	1/5/02 1/9/02 1/15/02 1/30/02 3/23/02 4/4/02	3-0 at NYI 4-0 at NYR 2-0 vs. NSH 2-0 at MIN 3-0 vs. SJS 3-0 vs. DET	Jamie Storr Felix Potvin Felix Potvin Felix Potvin Felix Potvin	159 160 161 162 163 164 165	11/4/10 12/13/10 12/21/10 12/27/10 1/24/11 2/1/11 2/13/11	1-0 vs. TBL 5-0 at DET 5-0 at COL 4-0 at SJS 2-0 vs. BOS *0-1 at MIN 1-0 at PHI	Jonathan Quick Jonathan Quick Jonathan Quick Jonathan Quick Jonathan Quick Jonathan Bernier Jonathan Quick
115 116 117 118 119 120	1/5/02 1/9/02 1/15/02 1/30/02 3/23/02 4/4/02 4/8/02	3-0 at NYI 4-0 at NYR 2-0 vs. NSH 2-0 at MIN 3-0 vs. SJS 3-0 vs. DET 3-0 vs. DAL	Jamie Storr Felix Potvin Felix Potvin Felix Potvin Felix Potvin Felix Potvin	159 160 161 162 163 164	11/4/10 12/13/10 12/21/10 12/27/10 1/24/11 2/1/11	1-0 vs. TBL 5-0 at DET 5-0 at COL 4-0 at SJS 2-0 vs. BOS *0-1 at MIN 1-0 at PHI 1-0 vs. PHX	Jonathan Quick Jonathan Quick Jonathan Quick Jonathan Quick Jonathan Quick Jonathan Bernier

### **KINGS ALL-TIME SHUTOUTS**

		2011-12				2017-18	
No.	Date	Score	Goaltender	No.	Date	Score	Goaltender
168	10/18/11	5-0 vs. STL	Jonathan Quick	219	10/5/17	2-0 vs. PHI	Jonathan Quick
169	10/20/11	2-0 at PHX	Jonathan Quick	220	10/26/17	4-0 at MTL	Jonathan Quick
170 171	10/22/11 11/28/11	1-0 vs. DAL 2-0 vs. SJS	Jonathan Quick Jonathan Quick	221 222	11/18/17 1/2/18	4-0 vs. FLA 5-0 at EDM	Darcy Kuemper Jonathan Quick
172	12/28/11	2-0 vs. 555	Jonathan Quick	223	1/30/18	3-0 at DAL	Darcy Kuemper
173	1/5/12	1-0 vs. PHX	Jonathan Quick	224	2/3/18	6-0 vs. ARI	Darcy Kuemper
174	2/25/12	4-0 vs. CHI	Jonathan Quick	225	3/12/18	3-0 vs. VAN	Jonathan Quick
175	2/28/12	4-0 at MIN *1-0 vs. STL	Jonathan Bernier	226	3/26/18	3-0 vs. CGY	Jonathan Quick
176 177	3/22/12 3/28/12	3-0 at CGY	Jonathan Quick Jonathan Quick				
178	4/2/12	2-0 vs. EDM	Jonathan Quick			2018-19	
		2012-13		<b>No.</b> 227	<b>Date</b> 10/11/18	Score 3-0 at MTL	Goaltender Jack Campbell
No.	Date	Score	Goaltender	228	11/19/18	2-0 at STL	Cal Petersen
179	3/18/13	4-0 vs. PHX	Jonathan Quick	229	12/2/18	2-0 vs. CAR	Jonathan Quick
180	4/4/13	3-0 vs. MIN	Jonathan Bernier	230	1/5/19	4-0 at EDM	Jonathan Quick
		2013-14		231	3/25/19	3-0 at CGY	Jack Campbell
No.	Date	Score	Goaltender				
181	10/13/13	3-0 at FLA	Ben Scrivens			2019-20	
182 183	11/7/13 11/15/13	2-0 vs. BUF 2-0 at NJD	Jonathan Quick Ben Scrivens	No.	Date	Score	Goaltender
184	11/15/13	1-0 at NYR	Ben Scrivens Ben Scrivens	232	3/5/20	1-0 vs. TOR	Jonathan Quick
185	12/7/13	3-0 vs. NYI	Martin Jones				
186	12/10/13	6-0 at MTL	Martin Jones			2020-21	
187	12/17/13	3-0 vs. EDM	Martin Jones	No.	Date	Score	Goaltender
188 189	1/13/14 1/27/14	1-0 vs. VAN 1-0 at SJS	Jonathan Quick Jonathan Quick	233 234	2/16/21 2/20/21	4-0 vs. MIN 3-0 at STL	Jonathan Quick Jonathan Quick
190	2/27/14	2-0 at CGY	Jonathan Quick	234	2/20/21	J-O at JIL	Johathan Quick
191	3/22/14	4-0 vs. FLA	Jonathan Quick			2021-22	
192	4/2/14	4-0 vs. PHX	Jonathan Quick	No.	Date	Score	Goaltender
193	4/10/14	3-0 at EDM	Martin Jones	235	11/11/21	2-0 at OTT	Jonathan Quick
		2014-15		236	12/9/21	4-0 vs. DAL	Jonathan Quick
No.	Date	Score	Goaltender	237	1/8/22	4-0 vs. DET	Cal Petersen
194	10/16/14	*1-0 vs. STL	Jonathan Quick	238 239	3/6/22 3/17/22	3-0 at BUF 3-0 vs. SJ	Cal Petersen Cal Petersen
195 196	10/23/14 11/26/14	2-0 vs. BUF 4-0 at MIN	Jonathan Quick Martin Jones	239	3/11/22	3-0 Vs. 33	Cai retersen
197	12/2/14	2-0 vs. BOS	Jonathan Quick			2022-23	
198	12/4/14						
199		4-0 at ARI	Martin Jones	No	Nate		Goaltender
	1/12/15	2-0 vs. TOR	Martin Jones	<b>No.</b>	Date 11/8/22	Score	Goaltender
200	1/12/15 2/24/15	2-0 vs. TOR 1-0 vs. DET	Martin Jones Jonathan Quick	240	11/8/22	Score 1-0 vs. MIN	Jonathan Quick
	1/12/15	2-0 vs. TOR	Martin Jones			Score	
200 201	1/12/15 2/24/15 3/12/15	2-0 vs. TOR 1-0 vs. DET 4-0 at VAN 1-0 vs. ARI	Martin Jones Jonathan Quick Jonathan Quick	240 241	11/8/22 2/11/23	<b>Score</b> 1-0 vs. MIN 6-0 vs. PIT 3-0 vs. VAN	Jonathan Quick Pheonix Copley
200 201 202	1/12/15 2/24/15 3/12/15 3/16/15	2-0 vs. TOR 1-0 vs. DET 4-0 at VAN 1-0 vs. ARI 2015-16	Martin Jones Jonathan Quick Jonathan Quick Jonathan Quick	240 241	11/8/22 2/11/23	Score 1-0 vs. MIN 6-0 vs. PIT	Jonathan Quick Pheonix Copley
200 201 202 <b>No.</b>	1/12/15 2/24/15 3/12/15 3/16/15	2-0 vs. TOR 1-0 vs. DET 4-0 at VAN 1-0 vs. ARI 2015-16 Score	Martin Jones Jonathan Quick Jonathan Quick Jonathan Quick Goaltender	240 241 242	11/8/22 2/11/23 4/10/23	Score 1-0 vs. MIN 6-0 vs. PIT 3-0 vs. VAN 2023-24	Jonathan Quick Pheonix Copley Joonas Korpisalo
200 201 202	1/12/15 2/24/15 3/12/15 3/16/15	2-0 vs. TOR 1-0 vs. DET 4-0 at VAN 1-0 vs. ARI 2015-16	Martin Jones Jonathan Quick Jonathan Quick Jonathan Quick	240 241 242 <b>No.</b> 243 244	11/8/22 2/11/23 4/10/23 <b>Date</b> 11/4/23 11/25/23	1-0 vs. MIN 6-0 vs. PIT 3-0 vs. VAN 2023-24 Score 5-0 at PHI 4-0 vs. MTL	Jonathan Quick Pheonix Copley Joonas Korpisalo  Goaltender Cam Talbot Pheonix Copley
200 201 202 <b>No.</b> 203 204 205	1/12/15 2/24/15 3/12/15 3/16/15 <b>Date</b> 10/23/15 11/3/15 12/17/15	2-0 vs. TOR 1-0 vs. DET 4-0 at VAN 1-0 vs. ARI 2015-16 Score 3-0 vs. CAR 3-0 at STL 3-0 at MTL	Martin Jones Jonathan Quick Jonathan Quick Jonathan Quick  Goaltender Jonathan Quick Jhonas Enroth Jonathan Quick	240 241 242 <b>No</b> . 243 244 245	11/8/22 2/11/23 4/10/23 <b>Date</b> 11/4/23 11/25/23 12/7/23	Score 1-0 vs. MIN 6-0 vs. PIT 3-0 vs. VAN 2023-24 Score 5-0 at PHI 4-0 vs. MTL 4-0 at MTL	Jonathan Quick Pheonix Copley Joonas Korpisalo  Goaltender Cam Talbot Pheonix Copley Cam Talbot
200 201 202 <b>No.</b> 203 204 205 206	1/12/15 2/24/15 3/12/15 3/16/15 <b>Date</b> 10/23/15 11/3/15 12/17/15 12/28/15	2-0 vs. TOR 1-0 vs. DET 4-0 at VAN 1-0 vs. ARI 2015-16 Score 3-0 vs. CAR 3-0 at STL 3-0 at MTL 5-0 at VAN	Martin Jones Jonathan Quick Jonathan Quick Jonathan Quick  Goaltender  Jonathan Quick Jhonas Enroth Jonathan Quick Jonathan Quick	240 241 242 <b>No.</b> 243 244 245 246	11/8/22 2/11/23 4/10/23 <b>Date</b> 11/4/23 11/25/23 12/7/23 2/10/24	Score 1-0 vs. MIN 6-0 vs. PIT 3-0 vs. VAN 2023-24 Score 5-0 at PHI 4-0 vs. MTL 4-0 at MTL 4-0 vs. EDM	Jonathan Quick Pheonix Copley Joonas Korpisalo  Goaltender Cam Talbot Pheonix Copley Cam Talbot David Rittich
200 201 202 <b>No.</b> 203 204 205 206 207	1/12/15 2/24/15 3/12/15 3/16/15 Date 10/23/15 11/3/15 12/17/15 12/28/15 2/27/16	2-0 vs. TOR 1-0 vs. DET 4-0 at VAN 1-0 vs. ARI 2015-16 Score 3-0 vs. CAR 3-0 at STL 3-0 at MTL 5-0 at VAN 2-0 vs. BUF	Martin Jones Jonathan Quick Jonathan Quick Jonathan Quick  Goaltender Jonathan Quick Jhonas Enroth Jonathan Quick Jhonas Enroth	240 241 242 <b>No</b> . 243 244 245	11/8/22 2/11/23 4/10/23 <b>Date</b> 11/4/23 11/25/23 12/7/23	Score 1-0 vs. MIN 6-0 vs. PIT 3-0 vs. VAN 2023-24 Score 5-0 at PHI 4-0 vs. MTL 4-0 at MTL	Jonathan Quick Pheonix Copley Joonas Korpisalo  Goaltender Cam Talbot Pheonix Copley Cam Talbot
200 201 202 <b>No.</b> 203 204 205 206	1/12/15 2/24/15 3/12/15 3/16/15 <b>Date</b> 10/23/15 11/3/15 12/17/15 12/28/15	2-0 vs. TOR 1-0 vs. DET 4-0 at VAN 1-0 vs. ARI 2015-16 Score 3-0 vs. CAR 3-0 at STL 3-0 at MTL 5-0 at VAN	Martin Jones Jonathan Quick Jonathan Quick Jonathan Quick  Goaltender  Jonathan Quick Jhonas Enroth Jonathan Quick Jonathan Quick	240 241 242 <b>No.</b> 243 244 245 246 247	11/8/22 2/11/23 4/10/23 <b>Date</b> 11/4/23 11/25/23 12/7/23 2/10/24 3/11/24	Score 1-0 vs. MIN 6-0 vs. PIT 3-0 vs. VAN 2023-24 Score 5-0 at PHI 4-0 vs. MTL 4-0 vs. EDM 3-0 vs. NYI	Jonathan Quick Pheonix Copley Joonas Korpisalo  Goaltender Cam Talbot Pheonix Copley Cam Talbot David Rittich David Rittich
200 201 202 <b>No.</b> 203 204 205 206 207 208	1/12/15 2/24/15 3/12/15 3/16/15 Date 10/23/15 11/3/15 12/17/15 12/28/15 2/27/16 3/14/16	2-0 vs. TOR 1-0 vs. DET 4-0 at VAN 1-0 vs. ARI 2015-16 Score 3-0 vs. CAR 3-0 at STL 3-0 at MTL 5-0 at VAN 2-0 vs. BUF 5-0 at CHI 3-0 vs. CGY	Martin Jones Jonathan Quick Jonathan Quick Jonathan Quick  Goaltender Jonathan Quick Jhonas Enroth Jonathan Quick Jonathan Quick Jonathan Quick Jonas Enroth Jonathan Quick Jonathan Quick	240 241 242 <b>No.</b> 243 244 245 246 247 248	11/8/22 2/11/23 4/10/23 <b>Date</b> 11/4/23 11/25/23 12/7/23 2/10/24 3/11/24 3/15/24	Score 1-0 vs. MIN 6-0 vs. PIT 3-0 vs. VAN 2023-24 Score 5-0 at PHI 4-0 vs. MTL 4-0 at MTL 4-0 vs. EDM 3-0 vs. NYI 5-0 at CHI	Jonathan Quick Pheonix Copley Joonas Korpisalo  Goaltender Cam Talbot Pheonix Copley Cam Talbot David Rittich David Rittich Cam Talbot
200 201 202 <b>No.</b> 203 204 205 206 207 208	1/12/15 2/24/15 3/12/15 3/16/15 Date 10/23/15 11/3/15 12/17/15 12/28/15 2/27/16 3/14/16	2-0 vs. TOR 1-0 vs. DET 4-0 at VAN 1-0 vs. ARI 2015-16 Score 3-0 vs. CAR 3-0 at STL 3-0 at MTL 5-0 at VAN 2-0 vs. BUF 5-0 at CHI	Martin Jones Jonathan Quick Jonathan Quick Jonathan Quick  Goaltender Jonathan Quick Jhonas Enroth Jonathan Quick Jonathan Quick Jonathan Quick Jonas Enroth Jonathan Quick Jonathan Quick	240 241 242 <b>No.</b> 243 244 245 246 247 248	11/8/22 2/11/23 4/10/23 <b>Date</b> 11/4/23 11/25/23 12/7/23 2/10/24 3/11/24 3/15/24	Score 1-0 vs. MIN 6-0 vs. PIT 3-0 vs. VAN 2023-24 Score 5-0 at PHI 4-0 vs. MTL 4-0 at MTL 4-0 vs. EDM 3-0 vs. NYI 5-0 at CHI	Jonathan Quick Pheonix Copley Joonas Korpisalo  Goaltender Cam Talbot Pheonix Copley Cam Talbot David Rittich David Rittich Cam Talbot
200 201 202 <b>No.</b> 203 204 205 206 207 208 209	1/12/15 2/24/15 3/12/15 3/16/15 Date 10/23/15 11/3/15 12/17/15 12/28/15 2/27/16 3/14/16 3/31/16	2-0 vs. TOR 1-0 vs. DET 4-0 at VAN 1-0 vs. ARI <b>2015-16</b> <b>Score</b> 3-0 vs. CAR 3-0 at STL 3-0 at MTL 5-0 at VAN 2-0 vs. BUF 5-0 at CHI 3-0 vs. CGY <b>2016-17</b>	Martin Jones Jonathan Quick Jonathan Quick Jonathan Quick  Goaltender  Jonathan Quick Jhonas Enroth Jonathan Quick Jhonas Enroth Jonathan Quick Jhonas Enroth Jonathan Quick Jhonas Enroth Jonathan Quick Jonathan Quick	240 241 242 <b>No.</b> 243 244 245 246 247 248	11/8/22 2/11/23 4/10/23 <b>Date</b> 11/4/23 11/25/23 12/7/23 2/10/24 3/11/24 3/15/24	Score 1-0 vs. MIN 6-0 vs. PIT 3-0 vs. VAN 2023-24 Score 5-0 at PHI 4-0 vs. MTL 4-0 at MTL 4-0 vs. EDM 3-0 vs. NYI 5-0 at CHI	Jonathan Quick Pheonix Copley Joonas Korpisalo  Goaltender Cam Talbot Pheonix Copley Cam Talbot David Rittich David Rittich Cam Talbot
200 201 202 <b>No.</b> 203 204 205 206 207 208 209 <b>No.</b> 210 211	1/12/15 2/24/15 3/12/15 3/16/15 Date 10/23/15 11/3/15 12/17/15 12/28/15 2/27/16 3/14/16 3/31/16 Date 11/5/16 11/8/16	2-0 vs. TOR 1-0 vs. DET 4-0 at VAN 1-0 vs. ARI  2015-16 Score 3-0 vs. CAR 3-0 at STL 3-0 at MTL 5-0 at VAN 2-0 vs. BUF 5-0 at CHI 3-0 vs. CGY 2016-17 Score 5-0 vs. CGY 7-0 at TOR	Martin Jones Jonathan Quick Jonathan Quick Jonathan Quick  Goaltender  Jonathan Quick Jhonas Enroth Jonathan Quick Jonathan Quick Jonathan Quick Jonathan Quick Jonathan Quick Goaltender  Peter Budaj Peter Budaj	240 241 242 <b>No.</b> 243 244 245 246 247 248	11/8/22 2/11/23 4/10/23 <b>Date</b> 11/4/23 11/25/23 12/7/23 2/10/24 3/11/24 3/15/24	Score 1-0 vs. MIN 6-0 vs. PIT 3-0 vs. VAN 2023-24 Score 5-0 at PHI 4-0 vs. MTL 4-0 at MTL 4-0 vs. EDM 3-0 vs. NYI 5-0 at CHI	Jonathan Quick Pheonix Copley Joonas Korpisalo  Goaltender Cam Talbot Pheonix Copley Cam Talbot David Rittich David Rittich Cam Talbot
200 201 202 <b>No.</b> 203 204 205 206 207 208 209 <b>No.</b> 211 211	1/12/15 2/24/15 3/12/15 3/12/15 3/16/15 Date 10/23/15 11/3/15 12/17/15 12/28/15 2/27/16 3/14/16 3/31/16 Date 11/5/16 11/8/16 12/16/16	2-0 vs. TOR 1-0 vs. DET 4-0 at VAN 1-0 vs. ARI  2015-16 Score 3-0 vs. CAR 3-0 at STL 3-0 at MTL 5-0 at VAN 2-0 vs. BUF 5-0 at CHI 3-0 vs. CGY COTE 5-0 vs. CGY 7-0 at TOR 1-0 at PIT	Martin Jones Jonathan Quick Jonathan Quick Jonathan Quick  Goaltender  Jonathan Quick Jhonas Enroth Jonathan Quick Jonathan Quick Jonathan Quick Jonathan Quick Goaltender Peter Budaj Peter Budaj Peter Budaj	240 241 242 <b>No.</b> 243 244 245 246 247 248	11/8/22 2/11/23 4/10/23 <b>Date</b> 11/4/23 11/25/23 12/7/23 2/10/24 3/11/24 3/15/24	Score 1-0 vs. MIN 6-0 vs. PIT 3-0 vs. VAN 2023-24 Score 5-0 at PHI 4-0 vs. MTL 4-0 at MTL 4-0 vs. EDM 3-0 vs. NYI 5-0 at CHI	Jonathan Quick Pheonix Copley Joonas Korpisalo  Goaltender Cam Talbot Pheonix Copley Cam Talbot David Rittich David Rittich Cam Talbot
200 201 202 <b>No.</b> 203 204 205 206 207 208 209 <b>No.</b> 210 211 212 213	1/12/15 2/24/15 3/12/15 3/12/15 3/16/15 Date 10/23/15 11/3/15 12/17/15 12/28/15 2/27/16 3/14/16 3/31/16 Date 11/5/16 11/8/16 12/22/16	2-0 vs. TOR 1-0 vs. DET 4-0 at VAN 1-0 vs. ARI  2015-16 Score 3-0 vs. CAR 3-0 at STL 5-0 at VAN 2-0 vs. BUF 5-0 at CHI 3-0 vs. CGY 2016-17 Score 5-0 vs. CGY 7-0 at TOR 1-0 at PIT 4-0 at NSH	Martin Jones Jonathan Quick Jonathan Quick Jonathan Quick  Goaltender Jonathan Quick Goaltender Peter Budaj Peter Budaj Peter Budaj Peter Budaj	240 241 242 <b>No.</b> 243 244 245 246 247 248	11/8/22 2/11/23 4/10/23 <b>Date</b> 11/4/23 11/25/23 12/7/23 2/10/24 3/11/24 3/15/24	Score 1-0 vs. MIN 6-0 vs. PIT 3-0 vs. VAN 2023-24 Score 5-0 at PHI 4-0 vs. MTL 4-0 at MTL 4-0 vs. EDM 3-0 vs. NYI 5-0 at CHI	Jonathan Quick Pheonix Copley Joonas Korpisalo  Goaltender Cam Talbot Pheonix Copley Cam Talbot David Rittich David Rittich Cam Talbot
200 201 202 <b>No.</b> 203 204 205 206 207 208 209 <b>No.</b> 211 211	1/12/15 2/24/15 3/12/15 3/12/15 3/16/15 Date 10/23/15 11/3/15 12/17/15 12/28/15 2/27/16 3/14/16 3/31/16 Date 11/5/16 11/8/16 12/16/16	2-0 vs. TOR 1-0 vs. DET 4-0 at VAN 1-0 vs. ARI  2015-16 Score 3-0 vs. CAR 3-0 at STL 3-0 at MTL 5-0 at VAN 2-0 vs. BUF 5-0 at CHI 3-0 vs. CGY COTE 5-0 vs. CGY 7-0 at TOR 1-0 at PIT	Martin Jones Jonathan Quick Jonathan Quick Jonathan Quick  Goaltender  Jonathan Quick Jhonas Enroth Jonathan Quick Jonathan Quick Jonathan Quick Jonathan Quick Goaltender Peter Budaj Peter Budaj Peter Budaj	240 241 242 <b>No.</b> 243 244 245 246 247 248	11/8/22 2/11/23 4/10/23 <b>Date</b> 11/4/23 11/25/23 12/7/23 2/10/24 3/11/24 3/15/24	Score 1-0 vs. MIN 6-0 vs. PIT 3-0 vs. VAN 2023-24 Score 5-0 at PHI 4-0 vs. MTL 4-0 at MTL 4-0 vs. EDM 3-0 vs. NYI 5-0 at CHI	Jonathan Quick Pheonix Copley Joonas Korpisalo  Goaltender Cam Talbot Pheonix Copley Cam Talbot David Rittich David Rittich Cam Talbot
200 201 202 <b>No.</b> 203 204 205 206 207 208 209 <b>No.</b> 210 211 212 213 214 215 216	1/12/15 2/24/15 3/12/15 3/12/15 3/16/15 Date 10/23/15 11/3/15 12/17/15 12/28/15 2/27/16 3/14/16 3/31/16 Date 11/5/16 11/8/16 12/16/16 12/22/16 1/26/17 2/1/17	2-0 vs. TOR 1-0 vs. DET 4-0 at VAN 1-0 vs. ARI  2015-16 Score 3-0 vs. CAR 3-0 at STL 3-0 at MTL 5-0 at VAN 2-0 vs. BUF 5-0 at CHI 3-0 vs. CGY 2016-17 Score 5-0 vs. CGY 7-0 at TOR 1-0 at PIT 4-0 at NSH 3-0 at CAR 5-0 vs. CAR 1-0 at PHI	Martin Jones Jonathan Quick Jonathan Quick Jonathan Quick  Goaltender  Jonathan Quick Goaltender Peter Budaj	240 241 242 <b>No.</b> 243 244 245 246 247 248	11/8/22 2/11/23 4/10/23 <b>Date</b> 11/4/23 11/25/23 12/7/23 2/10/24 3/11/24 3/15/24	Score 1-0 vs. MIN 6-0 vs. PIT 3-0 vs. VAN 2023-24 Score 5-0 at PHI 4-0 vs. MTL 4-0 at MTL 4-0 vs. EDM 3-0 vs. NYI 5-0 at CHI	Jonathan Quick Pheonix Copley Joonas Korpisalo  Goaltender Cam Talbot Pheonix Copley Cam Talbot David Rittich David Rittich Cam Talbot
200 201 202 No. 203 204 205 206 207 208 209 No. 210 211 212 213 214 215	1/12/15 2/24/15 3/12/15 3/12/15 3/16/15 Date 10/23/15 11/3/15 12/17/15 12/28/15 2/27/16 3/14/16 3/31/16 Date 11/5/16 11/8/16 12/22/16 12/22/16 12/22/16 12/26/17	2-0 vs. TOR 1-0 vs. DET 4-0 at VAN 1-0 vs. ARI  2015-16 Score 3-0 vs. CAR 3-0 at STL 3-0 at WTL 5-0 at VAN 2-0 vs. BUF 5-0 at CHI 3-0 vs. CGY 2016-17 Score 5-0 vs. CGY 7-0 at TOR 1-0 at PIT 4-0 at NSH 3-0 vs. COL	Martin Jones Jonathan Quick Jonathan Quick Jonathan Quick  Goaltender Jonathan Quick Jhonas Enroth Jonathan Quick Jonathan Quick Jonathan Quick Jonathan Quick Jonathan Quick Goaltender Peter Budaj	240 241 242 <b>No.</b> 243 244 245 246 247 248	11/8/22 2/11/23 4/10/23 <b>Date</b> 11/4/23 11/25/23 12/7/23 2/10/24 3/11/24 3/15/24	Score 1-0 vs. MIN 6-0 vs. PIT 3-0 vs. VAN 2023-24 Score 5-0 at PHI 4-0 vs. MTL 4-0 at MTL 4-0 vs. EDM 3-0 vs. NYI 5-0 at CHI	Jonathan Quick Pheonix Copley Joonas Korpisalo  Goaltender Cam Talbot Pheonix Copley Cam Talbot David Rittich David Rittich Cam Talbot

<sup>\*</sup>Shootout

**Note:** The Kings All-Time Shutouts list includes two team shutouts: a 3-0 win vs. Boston on February 20, 1980, and a 4-0 win at New Jersey on October 28, 1998.

### KINGS ALL-TIME REGULAR SEASON OVERTIME GOALS

1983-84 1. Marcel Dionne, 12/26/83 at VAN, (Caprice), 12/19/18 vs. NYI, (Edouchard), 12/19/18 vs. NYI, (Frudely), 32/19/18 vs. NYI, (Frudely), 32/19/18 vs. NYI, (Frudely), 32/19/18 vs. NYI, (Frudely), 32/19/18 vs. NYI, (Romano), 3:10 1. Dave Williams, 1/17/68 at DET, (Stefan), 3:59 1. Pril Sykes, 11/21/85 at DET, (Stefan), 3:59 1. Bernie Nicholls, 10/15/86 at DET, (Hanlon), 4:41 1. Bernie Nicholls, 12/18/8 at CGY, (Verron), 0:42 (V						
1984-85   2. Bernie Nicholls, 11/13/84 at QUE, (Bouchard), 2:57   3. Dave Taylor, 1/19/85 vs. NYI, (Hrudey), 3:273/85 at HFD, (Liut), 2:46   4. Marcel Dionne, 2/23/85 at HFD, (Liut), 2:46   5. Dave Williams, 11/16/85, vs. PIT, (Romano), 3:17/786 at MTL, (Roy), 4:36   7. Bernie Nicholls, 10/15/86 at DET, (Hanlon), 44:17   7. Bernie Nicholls, 10/15/86 at DET, (Hanlon), 44:17   7. Bernie Nicholls, 10/15/86 at DET, (Hanlon), 44:17   7. Bernie Nicholls, 10/15/86 at DET, (Marshely), 4:37   7. Bernie Nicholls, 11/27/86 vs. BOS, (Ranford), 4:37   7. Bernie Nicholls, 11/27/88 at CGY, (Warnsley), 4:37   7. Steve Duchene, 10/9/88 vs. CGY, (Warnsley), 4:37   7. Bernie Nicholls, 11/27/89 vs. EDM, (Ranford), 2:20   7. Bernie Nicholls, 11/27/89 vs. EDM, (Ranford), 2:20   7. Bernie Nicholls, 11/27/89 vs. EDM, (Ranford), 3:24   7. Bernie Nicholls, 11/27/89 vs. WPG, (Reddick), 3:37   7. Bernie Nicholls, 11/27/89 vs. WPG, (Reddick), 3:37   7. Bernie Nicholls, 11/27/89 vs. WPG, (Reddick), 3:39   7. Bernie Nicholls, 11/27/89 vs. WPG, (Reddick), 3:37   7. Bernie Nicholls, 11/27/89 vs. WPG, (Reddick), 3:39   7. Bernie Nicholls, 11/27/89 vs. WPG, (Reddic	1983-84	1.		1997-98	33.	
Hundey), 3:28	1984-85	2.			34.	
4. Marcel Dionne, 2/23/85 at HFD, (Liut), 2-46 (Liut), 2-46 (Liut), 2-46 (Liut), 2-47 (Liut), 2-46 (Liut), 2-47 (Liut), 2-		3.			35.	
1985-86   5. Dave Williams, 11/16/85, vs. PIT, (Romano), 3:10   6. Phil Sykes, 11/21/85 at DET, (Stefan), 3:59   7. Bryan Erickson, 21/786 at MTL, (Roy, 4:36)   7. Bryan Erickson, 21/89 at BOS, (Dagoda, 1:52)   7. Bryan Erickson, 21/89 at		4.	Marcel Dionne, 2/23/85 at HFD,	1998-99	36.	Luc Robitaille, 10/16/98 vs. BOS,
6. Phil Sykes, 11/21/85 at DET, (Stefan), 3:59 7. Bryan Erickson, 2/17/86 at MTL, (Roy), 4:36 1986-87 8. Berrie Nicholls, 10/15/86 at DET, (Hanlon), 4:41 9. Morris Lukowich, 12/27/86 vs. BOS, (Ranford), 4:20 1987-88 10. Berrie Nicholls, 1/21/188 at CGY, (Vernon), 0:42 1988-89 11. Dave Taylor, 10/6/88 vs. CGY, (Wamsley), 4:37 12. Steve Duchesne, 10/9/88 vs. NYI, (Smith), 3:17 13. Mike Krushelnyski, 1/10/89 vs. EDM, (Ranford), 2:20 14. Luc Robitalle, 2/10/89 at WSH, (Malarchuk), 1:39 15. Dave Taylor, 37/789 vs. PIT, (Barrasso), 2:37 16. Marty McSorley, 3/29/89 vs. WPG, (Reddick), 3:37 1989-90 17. Wayne Gretzky, 10/15/89 at EDM, (Reddick), 3:34 1898-91 1898-92 1898-93 1898-94 1898-95 1898-95 1898-96 1898-96 1898-96 1898-96 1898-96 1898-97 1898-97 1898-97 1898-97 1898-98 1898-98 28. Berrie Nicholls, 1/21/86 at DET, (O25006), 1:57 29. Bille Alberty, 3:64 2000-01 2000	1985-86	5.	Dave Williams, 11/16/85, vs. PIT,		37.	Craig Johnson, 1/5/99 at EDM,
7. Bryan Erickson, 2/17/86 at MTL, (Roy), 4:36 1986-87 1987-88 2. Berrie Nicholls, 10/15/86 at DET, (Halnon), 4:41 9. Morris Lukowich, 12/27/86 vs. BOS, (Roussel), 2:21 1987-88 10. Berrie Nicholls, 1/21/88 at CGY, (Warnsley), 4:37 11. Dave Taylor, 10/8/88 vs. CGY, (Brathwaite), 1:42 11. Dave Taylor, 10/8/88 vs. CGY, (Brathwaite), 1:42 12. Steve Duchesne, 10/9/88 vs. NYI, (Smith), 3:17 13. Mike Krushelnyski, 1/10/89 vs. EDM, (Ranford), 2:20 14. Luc Robitalle, 2/10/89 at WSH, (Barries), 2:37 15. Marty McSorlay, 3/29/89 vs. WPG, (Reddick), 3:37 16. Marty McSorlay, 3/29/89 vs. WPG, (Reddick), 3:37 17. Wayne Gretzky, 10/15/89 at EDM, (Ranford), 3:24 18. Bernie Nicholls, 1/26/89 vs. VAN, (McLean), 2:51 1980-91 1980-91 20. Tony Granato, 11/17/90 vs. PIT, (Puppa), 1:25 1990-91 21. Luc Robitalle, 1/2/00/90 at CGY, (Warnsley), 3:33 22. Brian Benning, 1/8/91 vs. HFD, (Reaugh), 3:37 23. Tomas Sandstrom, 10/6/92 at CGY, (Warnsley), 3:43 24. Mike Donnelly, 11/19/91 at SJS, (Hackett), 3:47 1992-93 25. Tomas Sandstrom, 4/10/93 at SJS, (Vernon), 3:40 26. Tomas Sandstrom, 4/10/93 at CGY, (Vernon), 4:59 27. Rob Blake, 10/29/93 at WPG, (Essensa), 3:07 28. Warren Rychel, 1/2/20/93 at CGY, (Vernon), 4:59 29. Mike Donnelly, 31/25/94 at EDM, (Brathwaite), 2:24 1993-94 1993-94 20. Tonelly, 3/25/94 at EDM, (Brathwaite), 2:24 2003-04 21. Sandstrom, 4/10/95 vs. CHI, (Hackett), 2:10 21. Aranic Perreault, 10/10/95 vs. CHI, (Hackett), 2:10 21. Aranic Perreault, 10/10/95 vs. CHI, (Hackett), 2:10 21. Aranic Perreault, 10/10/95 vs. CHI, (Hackett), 2:10 22. Aranic Perreault, 10/10/95 vs. CHI, (Hackett), 2:10 23. Vanic Perreault, 10/10/95 vs. CHI, (Hackett), 2:10 24. Vanic Perreault, 10/10/95 vs. CHI, (Anderson), 0:40 25. Jagon Allison, 1/13/03 vs. SJS, (Kiprusoff), 3:50 26. Ziggy Palffy, 11/25/03 vs. NJD, (Grodeur), 3:50 27. Dec Covo, 2/11/06 vs. CHI, (Anderson), 0:40 28. Jagon Allison, 1/13/03 vs. SJS, (Kiprusoff), 3:50 29. Jago Covo, 2/11/06 vs. CHI, (Anderson), 0:40 29. Jago Covo, 2/11/06 vs. CHI, (Anderson), 0:40 20. Lubomir Visnovsky, 3/07/		6.	Phil Sykes, 11/21/85 at DET,		38.	Luc Robitaille, 2/24/99 at DET,
1986-87 8. Bernie Nicholls, 10/15/86 at DET, (Hanlon), 4:41 9. Morris Lukowich, 12/27/86 vs. BOS, (Ranford), 4:20 10. Bernie Nicholls, 1/21/88 at CGY, (Vernon), 0.42 11. Dave Taylor, 10/8/88 vs. CGY, (Wrons), 0.42 12. Steve Duchesne, 10/9/88 vs. NVI, (Smith), 3:17 12. Steve Duchesne, 10/9/88 vs. NVI, (Smith), 3:17 13. Mike Krushelnyski, 1/10/89 vs. EDM, (Ranford), 2:20 14. Luc Robitallie, 2/10/89 at WSH, (Malarchuk), 1:39 15. Dave Taylor, 37/789 vs. PIT, (Barrasso), 2:37 1889-90 17. Wayne Gretzky, 10/15/89 at EDM, (McLean), 1:25 1990-91 20. Tony Granato, 11/17/90 vs. PIT, (Puppa), 1:25 1990-91 20. Tony Granato, 11/17/90 vs. PIT, (Puppa), 1:25 21. Luc Robitallie, 12/20/90 at CGY, (Warmsley), 3:43 22. Brian Benning, 1/8/91 vs. HFD, (Reaugh), 3:37 23. Tomas Sandstrom, 3/24/91 at EDM, (Fuch), 3:22 (Proton), 3:40 25. Tomas Sandstrom, 10/6/92 at CGY, (Warmsley), 3:47 25. Tomas Sandstrom, 4/10/93 at SJS, (Hackett), 3:47 27. Tomas Sandstrom, 4/10/93 at SJS, (Hackett), 3:47 27. Tomas Sandstrom, 4/10/93 at SJS, (Hackett), 3:47 29. Warren Rychel, 12/20/93 at CGY, (Vernon), 4:59 30. Warren Rychel, 12/20/93 at CGY, (Vernon), 4:50 30. Warren Rychel, 12/20/93 at CGY, (Vernon)		7.	Bryan Erickson, 2/17/86 at MTL,		39.	Olli Jokinen, 3/30/99 at BOS,
9. Morris Lukowich, 12/27/86 vs. BOS, (Ranford), 4:20  1987-88 10. Bernie Nicholls, 1/21/88 at CGY, (Wernon), 0.42  1988-89 11. Dave Taylor, 10/8/88 vs. CGY, (Wamsley), 4:37 12. Steve Duchesne, 10/9/88 vs. NYI, (Smith), 3:17 13. Mike Krushelnyski, 1/10/89 vs. EDM, (Ranford), 2:20 14. Luc Robitaille, 2/10/89 at WSH, (Malarchuk), 1:39 15. Dave Taylor, 3/7/89 vs. PIT, (Barrasso), 2:37 16. Marty McSorley, 3/29/89 vs. WPG, (Reddick), 3:37 17. Wayne Gretzky, 10/15/89 at EDM, (McLean), 2:51 19. Bob Kudelski, 3/14/1990 at BUF, (Puppa), 1:25 21. Luc Robitaille, 1/210/90 at CGY, (Wamsley), 3:43 22. Brian Benning, 1/8/1 vs. HFD, (Reaugh), 3:37 23. Tomas Sandstrom, 10/6/92 at CGY, (Vernon), 3:40 24. Mike Donnelly, 1/19/91 at SJS, (Irbe), 3:22 1993-94 27. Rob Blake, 10/29/93 at WPG, (Essensa), 3:07 28. Warren Rychel, 1/2/20/93 at CGY, (Vernon), 4:59 1994-95 1995-96 1995-96 1995-97 20. Vanic Perreault, 10/19/95 vs. CHI, (Hackett), 2:10 31. Yanic Perreault, 10/19/95 vs. CHI, (Wroget), 0:40 2006-07 2006-07 2006-07 2006-07 2006-07 214. Luc Robitaile, 2/20/90 at CGY, (Vernon), 4:59 2196-07 22007-08 22008-08 241. Sean O'Donnell, 3/4/00 vs. NSH, (Dunham), 0:28 242. Jozef Stumpel, 3/4/00 vs. NSH, (Potvin), 3:53 24. Jozef Stumpel, 3/4/00 vs. NSH, (Potvin), 3:53 24. Jozef Stumpel, 3/4/00 vs. VAN, (Ranford), 2:20 2008-01 245. Luc Robitaile, 2/20/89 vs. WPG, (Reddick), 3:34 250, 2008-01 260, 2009-01 27 280, 2009-01 281, 2009-01 280, 2009-01 281, 2009-01 281, 2009-01 281, 2009-01 282, 2009-01 283, 2009-01 284, 2009-01 284, 2009-01 285, 2009-01 285, 2009-01 286, 2009-01 286, 2009-01 287, 2009-01 287, 2009-01 288, 2009-01 289, 2009-01 289, 2009-01 289, 2009-01 280, 200	1986-87	8.	Bernie Nicholls, 10/15/86 at DET,		40.	Ray Ferraro, 4/15/99 vs. ANA,
1987-88 10. Bernie Nicholls, 1/21/88 at CGY, (Vernon), 0:42 (Vernon), 0:42 (Pernon), 0:43 (Pernon), 0:43 (Pernon), 0:43 (Pernon), 0:53 (Pernon), 0:43 (Pernon), 0:54 (Pernon), 0:54 (Pernon), 0:54 (Pernon), 0:55 (Pernon), 0:54 (Pernon), 0:55 (Pernon), 0:54 (Pernon), 0:55 (Perno		9.	Morris Lukowich, 12/27/86 vs. BOS,	1999-00	41.	Sean O'Donnell, 2/14/00 vs. CGY,
11. Dave Taylor, 10/8/88 vs. CGY, (Wamsley), 4:37 12. Steve Duchesne, 10/9/88 vs. NYI, (Smith), 3:17 13. Mike Krushelnyski, 1/10/89 vs. EDM, (Ranford), 2:20 14. Luc Robitaille, 2/10/89 at WSH, (Malarchuk), 1:39 15. Dave Taylor, 37/789 vs. PIT, (Barrasso), 2:37 16. Marty McSorley, 3/29/89 vs. WPG, (Reddick), 3:37 17. Wayne Gretzky, 10/15/89 at EDM, (Ranford), 3:24 18. Bernie Nicholls, 12/6/89 vs. VAN, (McLean), 2:51 1990-91 1990-91 190-91 200-01 200-02 200-03 200-04 200-01 200-01 200-01 200-01 200-01 200-01 200-01 200-01 200-01 200-01 200-01 200-01 200-01 200-01 200-03 200-01 200-01 200-01 200-01 200-01 200-01 200-01 200-01 200-01 200-02 200-03 200-01 200-03 200-01 200-03 200-01 200-03 200-01 200-03 200-03 200-03 200-03 200-03 200-04 200-03 200-04 200-03 200-05 200-06 200-06 200-07 200-07 200-08 200-09 200-09 200-09 200-01 200-09 200-01 200-03 200-01 2	1987-88	10.	Bernie Nicholls, 1/21/88 at CGY,		42.	Jozef Stumpel, 3/4/00 vs. NSH,
12. Steve Duchesne, 10/9/88 vs. NNI, (Smith), 3:17 13. Mike Krushelnyski, 1/10/89 vs. EDM, (Ranford), 2:20 14. Luc Robitaille, 2/10/89 at WSH, (Malarchuk), 1:39 15. Dave Taylor, 3/7/89 vs. PIT, (Barrasso), 2:37 16. Marty McSorley, 3/29/89 vs. WPG, (Reddick), 3:37 17. Wayne Gretzky, 10/15/89 at EDM, (Ranford), 3:24 18. Bernie Nicholls, 12/6/89 vs. VAN, (McLean), 2:51 19. Bob Kudelski, 3/14/1990 at BUF, (Puppa), 1:25 19. Zo Tony Granato, 11/17/90 vs. PIT, (Pietrangelo), 0:52 21. Luc Robitaille, 12/20/90 at CGY, (Wamsley), 3:34 22. Brian Benning, 1/8/91 vs. HFD, (Reaugh), 3:37 23. Tomas Sandstrom, 3/24/91 at EDM, (Fuhr), 3:30 1991-92 24. Mike Donnelly, 11/19/91 at SJS, (Hackett), 3:47 1992-93 25. Tomas Sandstrom, 4/10/93 at SJS, (Irbe), 3:22 1993-94 27. Rob Blake, 10/29/93 at WPG, (Essensa), 3:07 28. Warren Rychel, 12/20/93 at CGY, (Vernon), 3:40 29. Mike Donnelly, 3/25/94 at EDM, (Brathwaite), 2:24 None 1995-97 None 2000-01 45. Glen Murray, 4/9/00 at ANA, (Hebert), 1:04 (Hackett), 2:10 45. Joyan Sandstrom, 4/10/15/89 at EDM, (Hackett), 3:47 (Habert), 1:04 47. Bryan Smolinski, 3/17/01 at SJS, (Nabokov), 0:40 48. Bryan Smolinski, 3/17/01 at SJS, (Nabokov), 0:40 49. Zigay Palffy, 11/10/01 vs. DET, (Hasek), 3:33 50. Aaron Miller, 12/16/01 at ANA, (Giguere), 0:14 51. Ziggy Palffy, 4/6/02 vs. EDM, (Salo), 0:28 52. Jaroslav Modry, 11/2/02 vs. NSH, (Dunham), 1:45 53. Mathieu Schneider, 12/14/02 vs. PIT, (Hedberg), 4:22 54. Brad Chartrand, 12/26/02 vs. PHX, (Boucher), 3:14 55. Jason Allison, 1/13/03 vs. SJS, (Kiprusoff), 3:50 56. Ziggy Palffy, 11/6/03 at TBL, (Grahame), 4:52 59. Joe Corvo, 2/11/06 vs. DAL, (Turco), 2:29 1983-95 1995-96 1995-97 1996-97 1996-97 1996-97 1997 1998-98 20. Aran Palfiy, 1/2/07/93 at CGY, (Vernon), 3:40 2005-06 2005-07 20	1988-89	11.	Dave Taylor, 10/8/88 vs. CGY,		43.	Jozef Stumpel, 3/13/00 vs. VAN,
13. Mike Krushelnyski, 1/10/89 vs. EDM, (Ranford), 2:20 14. Luc Robitaille, 2/10/89 at WSH, (Malarchuk), 1:39 15. Dave Taylor, 3/7/89 vs. PIT, (Barrasso), 2:37 16. Marty McSorley, 3/29/89 vs. WPG, (Reddick), 3:37 17. Wayne Gretzky, 10/15/89 at EDM, (Ranford), 3:24 18. Bernie Nicholls, 12/6/89 vs. VAN, (McLean), 2:51 19. Bob Kudelski, 3/14/1990 at BUF, (Puppa), 1:25 19. Luc Robitaille, 12/20/90 at CGY, (Wamsley), 3:43 22. Brian Benning, 1/8/91 vs. HFD, (Reaugh), 3:37 23. Tomas Sandstrom, 3/24/91 at EDM, (Fuhr), 3:30 1891-92 24. Mike Donnelly, 11/19/91 at SJS, (Hackett), 3:47 1992-93 25. Tomas Sandstrom, 10/6/92 at CGY, (Vernon), 3:40 1993-94 27. Rob Blake, 10/29/93 at WPG, (Essensa), 3:07 28. Warren Rychel, 12/20/93 at CGY, (Vernon), 4:59 29. Mike Donnelly, 3/25/94 at EDM, (Brathwaite), 2:24 None 1995-97 1996-97 1996-97 1996-97 2000-01 21. Ziggy Palffy, 1/(2/01 at ANA, (Hebert), 1:04 21. Ziggy Palffy, 1/(2/01 at ANA, (Giguere), 0:14 22001-02 23. Jarona Miller, 12/16/01 at ANA, (Giguere), 0:14 25. Jarona Miller, 12/16/01 at ANA, (Giguere), 0:14 27. Jarona Spandstrom, 11/17/90 vs. PIT, (Heaben), 2:15 28. Jarona Miller, 12/16/01 at ANA, (Giguere), 0:14 29. Jaroslav Modry, 11/2/01 vs. DET, (Hackett), 2:10 2002-03 201-02 201-02 201-02 201-02 201-02 201-02 201-03 2014 21. Ziggy Palffy, 1/(2/01 at ANA, (Giguere), 0:14 21. Ziggy Palffy, 11/10/01 vs. DET, (Hackett), 3:47 21. Ziggy Palffy, 11/10/01 vs. DET, (Hackett), 3:47 22. Jaroslav Modry, 11/2/02 vs. PIT, (Hedberg), 4:22 23. Jarona Miller, 12/20/93 at CGY, (Vernon), 3:40 24. Brava Modry, 11/2/02 vs. PIT, (Hedberg), 4:25 25. Jason Allison, 1/13/03 vs. SJS, (Kjrusoff), 3:50 26. Ziggy Palffy, 11/6/03 at TBL, (Grahame), 4:52 29. Joe Corvo, 2/11/06 vs. DAL, (Turco), 2:29 29. Mike Donnelly, 3/25/94 at EDM, (Brathwaite), 2:24 2003-04 21. Jarona Martin Marti		12.	Steve Duchesne, 10/9/88 vs. NYI,		44.	Jozef Stumpel, 3/23/00 at PHI,
(Malarchuk), 1:39 15. Dave Taylor, 37/89 vs. PIT, (Barrasso), 2:37 16. Marty McSorley, 3/29/89 vs. WPG, (Reddick), 3:37 17. Wayne Gretzky, 10/15/89 at EDM, (Ranford), 3:24 18. Bernie Nicholls, 12/6/89 vs. VAN, (McLean), 2:51 19. Bob Kudelski, 3/14/1990 at BUF, (Puppa), 1:25 21. Luc Robitaille, 12/20/90 at CGY, (Wamsley), 3:43 22. Brian Benning, 1/8/91 vs. HFD, (Reaugh), 3:37 23. Tomas Sandstrom, 3/24/91 at EDM, (Fuhr), 3:30 1991-92 24. Mike Donnelly, 11/19/91 at SJS, (Hackett), 3:47 1992-93 25. Tomas Sandstrom, 3/24/91 at EDM, (Fuhr), 3:30 1991-92 26. Tomas Sandstrom, 10/6/92 at CGY, (Vernon), 3:40 26. Tomas Sandstrom, 4/10/93 at SJS, (Irbe), 3:22 1993-94 27. Rob Blake, 10/29/93 at WPG, (Essensa), 3:07 28. Warren Rychel, 12/20/93 at CGY, (Vernon), 4:59 29. Mike Donnelly, 3/25/94 at EDM, (Brathwaite), 2:24 1994-95 1995-96 1995-97 1996-97 10. Marty McSorley, 3/29/89 vs. WPG, (Easensa), 3:07 28. Warren Rychel, 12/20/93 at CGY, (Vernon), 4:59 29. Mike Donnelly, 3/25/94 at EDM, (Brathwaite), 2:24 1994-95 1995-96 1995-97 10. Marty McSorley, 3/29/89 vs. WPG, (Essensa), 3:07 20. Vanic Perreault, 10/10/95 vs. CHI, (Hackett), 2:10 31. Yanic Perreault, 10/10/95 vs. CHI, (Weget), 0:40 32. Yanic Perreault, 10/10/95 vs. CHI, (Weget), 0:40 32. Yanic Perreault, 10/10/95 vs. CHI, (Weget), 0:40 33. Yanic Perreault, 10/10/95 vs. CHI, (Weget), 0:40 34. Michael Cammalleri, 3/1/07 vs. ANA, (Lucongo), 1:48 35. Jana Smilinski, 1/16/01 at OTT, (Lalimle), 2:01 48. Bryan Smolinski, 1/16/01 at OTT, (Lalimle), 2:01 49. Ziggy Palify, 11/10/01 vs. DET, (Hasek), 3:33 50.44 51. Ziggy Palify, 11/10/01 vs. DET, (Hasek), 3:33 52. Jarosla Modry, 11/2/02 vs. PDM, (Salo), 0:28 52. Jarosla Modry, 1		13.	Mike Krushelnyski, 1/10/89 vs. EDM,		45.	Glen Murray, 4/9/00 at ANA,
15. Dave Taylor, 3/7/89 vs. PIT, (Barrasso), 2:37  16. Marty McSorley, 3/29/89 vs. WPG, (Reddick), 3:37  17. Wayne Gretzky, 10/15/89 at EDM, (Ranford), 3:24  18. Bernie Nicholls, 12/6/89 vs. VAN, (McLean), 2:51  19. Bob Kudelski, 3/14/1990 at BUF, (Puppa), 1:25  20. Tony Granato, 11/17/90 vs. PIT, (Pietrangelo), 0:52  21. Luc Robitaille, 12/20/90 at CGY, (Wamsley), 3:43  22. Brian Benning, 1/8/91 vs. HFD, (Reaugh), 3:37  23. Tomas Sandstrom, 3/24/91 at EDM, (Fuhr), 3:30  1991-92  24. Mike Donnelly, 11/19/91 at SJS, (Irabos), 3:40  25. Tomas Sandstrom, 10/6/92 at CGY, (Vernon), 3:40  26. Tomas Sandstrom, 10/6/92 at CGY, (Vernon), 3:50  1993-94  27. Rob Blake, 10/29/93 at WPG, (Essensa), 3:07  28. Warren Rychel, 12/20/93 at CGY, (Vernon), 4:59  29. Mike Donnelly, 3/25/94 at EDM, (Brathwaite), 2:24  None  30. Yanic Perreault, 10/10/95 vs. CHI, (Hackett), 2:10  31. Yanic Perreault, 10/21/95 at PIT, (Wregget), 0:40  32. Yanic Perreault, 4/14/96 at COL, (Roy), 4:12  None  47. Bryan Smolinski, 1/16/01 at OTT, (Lalime), 2:01  48. Bryan Smolinski, 3/17/01 at SJS, (Nabokov), 0:40  2001-02  49. Ziggy Palffy, 11/10/01 vs. DET, (Hasek), 3:33  50. Aaron Miller, 12/16/01 at ANA, (Gisquere), 0:14  51. Ziggy Palffy, 11/2/02 vs. PSH, (Dunham), 1:45  52. Jaroslav Modry, 11/2/02 vs. PSH, (Boucher), 1:42  53. Mathieu Schneider, 12/14/02 vs. PIT, (Hedberg), 4:22  54. Brad Chartrand, 1/2/6/02 vs. PHX, (Boucher), 3:14  55. Jason Allison, 1/13/03 vs. SJS, (Kiprusoff), 3:50  57. Steve Kelly, 3/31/03 at PHX, (Boucher), 1:42  58. Ziggy Palffy, 11/10/01 at ANA, (Gerber), 2:37  59. Joe Corvo, 1/28/04 vs. PIT, (Hedberg), 4:52  50. Aaron Miller, 12/16/01 at ANA, (Girguere), 0:14  51. Ziggy Palffy, 11/2/02 vs. PIT, (Hedberg), 4:22  54. Brad Chartrand, 1/2/26/02 vs. PHX, (Boucher), 3:44  55. Jason Allison, 1/13/03 vs. SJS, (Kiprusoff), 3:50  57. Steve Kelly, 3/31/03 at PHX, (Boucher), 1:42  58. Ziggy Palffy, 11/10/01 st. DET, (Hasek), 3:31  69. Alexander Frolov, 1/2/06 vs. DAL, (Turco), 2:29  60. Pavol Demitra, 10/9/05 vs. MIN, (Fernandez), 1:2		14.		2000-01	46.	
16. Marty McSorley, 3/29/89 vs. WPG, (Reddick), 3:37  18. Bernie Nicholls, 12/6/89 vs. VAN, (McLean), 2:51  19. Bob Kudelski, 3/14/1990 at BUF, (Puppa), 1:25  19. Tony Granato, 11/17/90 vs. PIT, (Pietrangelo), 0:52  21. Luc Robitaille, 12/20/90 at CGY, (Wamsley), 3:43  22. Brian Benning, 1/8/91 vs. HFD, (Reaugh), 3:37  23. Tomas Sandstrom, 3/24/91 at EDM, (Fuhr), 3:30  1991-92  24. Mike Donnelly, 11/19/91 at SJS, (Hackett), 3:47  1992-93  25. Tomas Sandstrom, 4/10/93 at SJS, (Irbe), 3:22  1993-94  27. Rob Blake, 10/29/93 at WPG, (Essensa), 3:07  28. Warren Rychel, 12/20/93 at CGY, (Vernon), 4:59  29. Mike Donnelly, 3/25/94 at EDM, (Brathwaite), 2:24  None  1996-97  10. Martine Smolinski, 3/17/01 at SJS, (Robokov), 0:40  2001-02  2001-03  2001-03  2002-03  20		15.	Dave Taylor, 3/7/89 vs. PIT,		47.	Bryan Smolinski, 1/16/01 at OTT,
1989-90 17. Wayne Gretzky, 10/15/89 at EDM, (Ranford), 3:24 18. Bernie Nicholls, 12/6/89 vs. VAN, (McLean), 2:51 19. Bob Kudelski, 3/14/1990 at BUF, (Puppa), 1:25 1990-91 20. Tony Granato, 11/17/90 vs. PIT, (Pietrangelo), 0:52 21. Luc Robitaille, 12/20/90 at CGY, (Wamsley), 3:43 22. Brian Benning, 1/8/91 vs. HFD, (Reaugh), 3:30 23. Tomas Sandstrom, 3/24/91 at EDM, (Fuhr), 3:30 1991-92 24. Mike Donnelly, 11/19/91 at SJS, (Hackett), 3:47 1992-93 25. Tomas Sandstrom, 10/6/92 at CGY, (Vernon), 3:40 26. Tomas Sandstrom, 4/10/93 at SJS, (Irbe), 3:22 1993-94 27. Rob Blake, 10/29/93 at WPG, (Essensa), 3:07 28. Warren Rychel, 12/20/99 at CGY, (Vernon), 4:59 29. Mike Donnelly, 3/25/94 at EDM, (Brathwaite), 2:24 None 1995-96 1995-96 30. Yanic Perreault, 10/21/95 at PIT, (Wregget), 0:40 31. Yanic Perreault, 4/14/96 at COL, (Roy), 4:12 1996-97 1996-97  1996-97 2001-02 49. Ziggy Palffy, 1/10/01 at ANA, (Giguere), 0:14 51. Ziggy Palffy, 4/6/02 vs. EDM, (Giguere), 0:14 52. Jaroslav Modry, 11/2/02 vs. NSH, (Dunham), 1:45 53. Mathieu Schneider, 12/14/02 vs. PIT, (Hedberg), 4:22 54. Brad Chartrand, 12/26/02 vs. PHX, (Boucher), 3:14 55. Jason Allison, 1/13/03 vs. SJS, (Kiprusoff), 3:50 57. Steve Kelly, 3/31/03 at PHX, (Boucher), 1:42 2003-04 58. Ziggy Palffy, 1/25/03 vs. NJD, (Brodeur), 3:50 57. Steve Kelly, 3/31/03 at TBL, (Grahame), 4:52 59. Joe Corvo, 1/28/04 at ANA, (Gerber), 2:37 DNP - Lockout (Grahame), 2:24 None 60. Pavol Demitra, 10/9/05 vs. MIN, (Fernandez), 3:31 61. Mattias Norstrom, 1/2/06 vs. DAL, (Turco), 2:29 62. Joe Corvo, 2/11/06 vs. CHI, (Anderson), 0:40 63. Lubomir Visnovsky, 3/07/06 at MIN, (Fernandez), 1:21 64. Mattias Norstrom, 1/2/06 vs. DAL, (Luongo), 1:48 65. Michael Cammalleri, 3/1/07 vs. ANA,		16.	Marty McSorley, 3/29/89 vs. WPG,		48.	
(McLean), 2:51 19 Bob Kudelski, 3/14/1990 at BUF, (Puppa), 1:25 1930-91 20. Tony Granato, 11/17/90 vs. PIT, (Pietrangelo), 0:52 21. Luc Robitaille, 12/20/90 at CGY, (Wamsley), 3:43 22. Brian Benning, 1/8/91 vs. HFD, (Reaugh), 3:37 23. Tomas Sandstrom, 3/24/91 at EDM, (Fuhr), 3:30 1991-92 24. Mike Donnelly, 11/19/91 at SJS, (Hackett), 3:47 25. Tomas Sandstrom, 10/6/92 at CGY, (Vernon), 3:40 26. Tomas Sandstrom, 4/10/93 at SJS, (Irbe), 3:22 27. Rob Blake, 10/29/93 at WPG, (Essensa), 3:07 28. Warren Rychel, 12/20/93 at CGY, (Vernon), 4:59 29. Mike Donnelly, 3/25/94 at EDM, (Brathwaite), 2:24 None 1995-96 1995-96 30. Yanic Perreault, 10/10/95 vs. CHI, (Hackett), 2:10 31. Yanic Perreault, 10/21/95 at PIT, (Wregget), 0:40 32. Yanic Perreault, 4/14/96 at COL, (Roy), 4:12 1996-97 1996-97  1996-97  2002-03 2002-03 2002-03 52. Jaroslav Modry, 11/2/02 vs. NSH, (Dunham), 1:45 53. Mathieu Schneider, 12/14/02 vs. PIT, (Hedberg), 4:22 54. Brad Chartrand, 12/26/02 vs. PHX, (Boucher), 3:14 55. Jason Allison, 1/13/03 vs. SJS, (Kiprusoff), 3:50 57. Steve Kelly, 3/31/03 at PHX, (Boucher), 1:42 2003-04 58. Ziggy Palffy, 1/25/03 vs. NJD, (Brodeur), 3:50 57. Steve Kelly, 3/31/03 at TBL, (Grahame), 4:52 59. Joe Corvo, 1/28/04 at ANA, (Gerber), 2:37 DNP - Lockout 60. Pavol Demitra, 10/9/05 vs. MIN, (Fernandez), 3:31 61. Matrisa Norstrom, 1/2/06 vs. DAL, (Turco), 2:29 62. Joe Corvo, 2/11/06 vs. CHI, (Anderson), 0:40 63. Lubomir Visnovsky, 3/07/06 at MIN, (Fernandez), 1:21 64. Alkederson, 0:14 65. Michael Cammalleri, 3/1/07 vs. ANA,	1989-90	17.		2001-02	49.	
(Puppa), 1:25 (Puppa), 1:25 (Puppa), 1:25 (Pietrangelo), 0:52 (Pietrangelo), 3:37 (Pietrangelo), 3:49 (Pietrangelo), 4:22 (Pietrangelo), 4:22 (Pietrangelo), 4:22 (Pietrangelo), 4:23 (Pietrangelo), 4:24 (Pietrangelo), 4:25 (Pietrangelo), 4:26 (Pie		18.			50.	
(Pietrangelo), 0:52 21. Luc Robitaille, 12/20/90 at CGY, (Wamsley), 3:43 22. Brian Benning, 1/8/91 vs. HFD, (Reaugh), 3:37 23. Tomas Sandstrom, 3/24/91 at EDM, (Fuhr), 3:30 1991-92 24. Mike Donnelly, 11/19/91 at SJS, (Hackett), 3:47 1992-93 25. Tomas Sandstrom, 10/6/92 at CGY, (Vernon), 3:40 26. Tomas Sandstrom, 4/10/93 at SJS, (Irbe), 3:22 1993-94 27. Rob Blake, 10/29/93 at WPG, (Essensa), 3:07 28. Warren Rychel, 12/20/93 at CGY, (Vernon), 4:59 29. Mike Donnelly, 3/25/94 at EDM, (Brathwaite), 2:24 None 1994-95 1995-96 30. Yanic Perreault, 10/10/95 vs. CHI, (Hackett), 2:10 31. Yanic Perreault, 10/21/95 at PIT, (Wregget), 0:40 32. Yanic Perreault, 4/14/96 at COL, (Roy), 4:12 1996-97 10. Unham), 1:45 53. Mathieu Schneider, 12/14/02 vs. PIT, (Hedberg), 4:22 54. Brad Chartrand, 12/26/02 vs. PHX, (Boucher), 3:15 55. Jasson Allison, 1/13/03 vs. SJS, (Kiprusoff), 3:50 56. Ziggy Palffy, 1/25/03 vs. NJD, (Brodeur), 3:50 57. Steve Kelly, 3/31/03 at PHX, (Boucher), 1:42 59. Joe Corvo, 1/28/04 at ANA, (Gerben), 2:37 DNP - Lockout (Grahame), 4:52 59. Joe Corvo, 1/28/04 at ANA, (Gerben), 2:37 DNP - Lockout (Fernandez), 3:31 61. Mattias Norstrom, 1/2/06 vs. DAL, (Turco), 2:29 62. Joe Corvo, 2/11/06 vs. CHI, (Anderson), 0:40 63. Lubomir Visnovsky, 3/07/06 at MIN, (Fernandez), 1:21 64. Alexander Frolov, 1/26/07 at VAN, (Luongo), 1:48 65. Michael Cammalleri, 3/1/07 vs. ANA,		19.			51.	
(Wamsley), 3:43 22. Brian Benning, 1/8/91 vs. HFD, (Reaugh), 3:37 23. Tomas Sandstrom, 3/24/91 at EDM, (Fuhr), 3:30 1991-92 24. Mike Donnelly, 11/19/91 at SJS, (Hackett), 3:40 25. Tomas Sandstrom, 10/6/92 at CGY, (Vernon), 3:40 26. Tomas Sandstrom, 4/10/93 at SJS, (Irbe), 3:22 1993-94 27. Rob Blake, 10/29/93 at WPG, (Essensa), 3:07 28. Warren Rychel, 12/20/93 at CGY, (Vernon), 4:59 29. Mike Donnelly, 3/25/94 at EDM, (Brathwaite), 2:24 None 1994-95 1995-96 30. Yanic Perreault, 10/10/95 vs. CHI, (Hackett), 2:10 31. Yanic Perreault, 10/21/95 at PIT, (Wregget), 0:40 32. Yanic Perreault, 4/14/96 at COL, (Roy), 4:12 1996-97 1996-97 1997-98 1996-97 1997-98 1998-99 2008-07 2008-07 2008-08 2008-09 2008	1990-91		(Pietrangelo), 0:52	2002-03	52.	
(Reaugh), 3:37  23. Tomas Sandstrom, 3/24/91 at EDM, (Fuhr), 3:30  1991-92  24. Mike Donnelly, 11/19/91 at SJS, (Hackett), 3:47  25. Tomas Sandstrom, 10/6/92 at CGY, (Vernon), 3:40  26. Tomas Sandstrom, 4/10/93 at SJS, (Irbe, 3:22  1993-94  27. Rob Blake, 10/29/93 at WPG, (Essensa), 3:07  28. Warren Rychel, 12/20/93 at CGY, (Vernon), 4:59  29. Mike Donnelly, 3/25/94 at EDM, (Brathwaite), 2:24  None  1994-95  1995-96  30. Yanic Perreault, 10/10/95 vs. CHI, (Hackett), 2:10  31. Yanic Perreault, 10/21/95 at PIT, (Wregget), 0:40  32. Yanic Perreault, 4/14/96 at COL, (Roy), 4:12  1996-97  (Roy), 4:12  1996-97  (Rounder), 1:43  55. Jason Allison, 1/13/03 vs. SJS, (Kiprusoff), 3:50  56. Ziggy Palffy, 1/12/5/03 vs. NJD, (Brodeur), 3:40  57. Steve Kelly, 3/31/03 at PHX, (Boucher), 1:42  59. Joe Corvo, 1/28/04 at ANA, (Gerber), 2:37  DNP - Lockout  60. Pavol Demitra, 10/9/05 vs. MIN, (Fernandez), 3:31  61. Mattias Norstrom, 1/2/06 vs. DAL, (Turco), 2:29  62. Joe Corvo, 2/11/06 vs. CHI, (Anderson), 0:40  63. Lubomir Visnovsky, 3/07/06 at MIN, (Fernandez), 1:21  64. Alexander Frolov, 1/26/07 at VAN, (Luongo), 1:48  65. Michael Cammalleri, 3/1/07 vs. ANA,		21.	Luc Robitaille, 12/20/90 at CGY, (Wamsley), 3:43		53.	
(Fuhr), 3:30  1991-92  24. Mike Donnelly, 11/19/91 at SJS, (Hackett), 3:47  1992-93  25. Tomas Sandstrom, 10/6/92 at CGY, (Vernon), 3:40  26. Tomas Sandstrom, 4/10/93 at SJS, (Irbe), 3:22  1993-94  27. Rob Blake, 10/29/93 at WPG, (Essensa), 3:07  28. Warren Rychel, 12/20/93 at CGY, (Vernon), 4:59  29. Mike Donnelly, 3/25/94 at EDM, (Brathwaite), 2:24  1994-95  30. Yanic Perreault, 10/10/95 vs. CHI, (Hackett), 2:10  31. Yanic Perreault, 10/21/95 at PIT, (Wregget), 0:40  32. Yanic Perreault, 4/14/96 at COL, (Roy), 4:12  1996-97  (Kiprusoff), 3:50  56. Ziggy Palffy, 1/25/03 vs. NJD, (Brodeur), 3:50  57. Steve Kelly, 3/31/03 at PHX, (Boucher), 1:42  (Boucher), 1:42  (Boucher), 1:42  (Boucher), 1:42  (Boucher), 2:49  59. Jec Corvo, 1/28/04 at ANA, (Gerber), 2:37  DNP - Lockout  (Fernandez), 3:31  61. Mattias Norstrom, 1/2/06 vs. DAL, (Turco), 2:29  62. Joe Corvo, 2/11/06 vs. CHI, (Anderson), 0:40  31. Yanic Perreault, 10/21/95 at PIT, (Wregget), 0:40  32. Yanic Perreault, 4/14/96 at COL, (Roy), 4:12  None  (Riprusoff), 3:50  56. Ziggy Palffy, 1/25/03 vs. NJD, (Brodeur), 3:50  57. Steve Kelly, 3/31/03 at PHX, (Boucher), 1:42  (Boucher), 1:42  67. Joe Corvo, 2/12/03 at TBL, (Brodeur), 3:50  68. Ziggy Palffy, 1/25/03 vs. NJD, (Brodeur), 3:50  67. Steve Kelly, 3/31/03 at PHX, (Boucher), 1:42  68. Ziggy Palffy, 1/25/03 vs. NJD, (Roucher), 1:42  69. Ziggy Palffy, 1/25/03 vs. NJD, (Roucher), 1:42  60. Pavol Demitra, 10/9/05 vs. MIN, (Fernandez), 3:31  61. Mattias Norstrom, 1/2/06 vs. CHI, (Anderson), 0:40  62. Joe Corvo, 2/11/06 vs. CHI, (Anderson), 0:40  63. Lubomir Visnovsky, 3/07/06 at MIN, (Fernandez), 1:21  64. Alexander Frolov, 1/26/07 at VAN, (Luongo), 1:48  65. Michael Cammalleri, 3/1/07 vs. ANA,		22.	Brian Benning, 1/8/91 vs. HFD, (Reaugh), 3:37		54.	
(Hackett), 3:47  1992-93 25. Tomas Sandstrom, 10/6/92 at CGY, (Vernon), 3:40 26. Tomas Sandstrom, 4/10/93 at SJS, (Irbe), 3:22 1993-94 27. Rob Blake, 10/29/93 at WPG, (Essensa), 3:07 28. Warren Rychel, 12/20/93 at CGY, (Vernon), 4:59 29. Mike Donnelly, 3/25/94 at EDM, (Brathwaite), 2:24 None 1995-96 1995-96 30. Yanic Perreault, 10/10/95 vs. CHI, (Hackett), 2:10 31. Yanic Perreault, 10/21/95 at PIT, (Wregget), 0:40 32. Yanic Perreault, 4/14/96 at COL, (Roy), 4:12 None 1996-97 (Roy), 4:12 (Brodeur), 3:50 57. Steve Kelly, 3/31/03 at PHX, (Boucher), 1:42 (Boucher), 1:42 (Brodeur), 3:50 57. Steve Kelly, 3/31/03 at PHX, (Boucher), 1:42 (Brodeur), 3:50 57. Steve Kelly, 3/31/03 at PHX, (Boucher), 1:42 (Brodeur), 3:50 57. Steve Kelly, 3/31/03 at PHX, (Boucher), 1:42 (Boucher), 1:42 (Boucher), 1:42 (Gridame), 4:52 59. Joe Corvo, 1/28/04 at ANA, (Gerber), 2:37 DNP - Lockout (Fernandez), 3:31 61. Mattias Norstrom, 1/2/06 vs. DAL, (Turco), 2:29 62. Joe Corvo, 2/11/06 vs. CHI, (Anderson), 0:40 63. Lubomir Visnovsky, 3/07/06 at MIN, (Fernandez), 1:21 64. Alexander Frolov, 1/26/07 at VAN, (Luongo), 1:48 65. Michael Cammalleri, 3/1/07 vs. ANA,		23.			55.	Jason Allison, 1/13/03 vs. SJS, (Kiprusoff), 3:50
(Vernon), 3:40  26. Tomas Sandstrom, 4/10/93 at SJS, (Irbe), 3:22  1993-94  27. Rob Blake, 10/29/93 at WPG, (Essensa), 3:07  28. Warren Rychel, 12/20/93 at CGY, (Vernon), 4:59  29. Mike Donnelly, 3/25/94 at EDM, (Brathwaite), 2:24  None  1994-95  1995-96  30. Yanic Perreault, 10/10/95 vs. CHI, (Hackett), 2:10  31. Yanic Perreault, 10/21/95 at PIT, (Wregget), 0:40  32. Yanic Perreault, 4/14/96 at COL, (Roy), 4:12  1996-97  (Roy), 4:10  (Boucher), 1:42  (Grahame), 4:52  59. Joe Corvo, 1/28/04 at ANA, (Gerber), 2:37  DNP - Lockout  (Gerber), 2:37  DNP - Lockout  (Anderbach, 1:0/20/95 vs. MIN, (Fernandez), 2:31  (Fernandez), 2:31  (Boucher), 1:42  (Grahame), 4:52  59. Joe Corvo, 1/28/04 at ANA, (Gerber), 2:37  DNP - Lockout  (Fernandez), 2:37  (Fernandez), 2:31  (Anderson), 0:40  61. Mattias Norstrom, 1/2/06 vs. DAL, (Turco), 2:29  62. Joe Corvo, 2/11/06 vs. CHI, (Anderson), 0:40  63. Lubomir Visnovsky, 3/07/06 at MIN, (Fernandez), 1:21  64. Alexander Frolov, 1/26/07 at VAN, (Luongo), 1:48  65. Michael Cammalleri, 3/1/07 vs. ANA,			(Hackett), 3:47			(Brodeur), 3:50
(Irbe), 3:22  1993-94  27. Rob Blake, 10/29/93 at WPG, (Essensa), 3:07  28. Warren Rychel, 12/20/93 at CGY, (Vernon), 4:59  29. Mike Donnelly, 3/25/94 at EDM, (Brathwaite), 2:24  None  1994-95  1995-96  30. Yanic Perreault, 10/21/95 at PIT, (Wregget), 0:40  31. Yanic Perreault, 4/14/96 at COL, (Roy), 4:12  None  1996-97  (Irco), 2:29  (Grâname), 4:52  9. Joe Corvo, 1/28/04 at ANA, (Gerber), 2:37  DNP - Lockout  (Pavol Demitra, 10/9/05 vs. MIN, (Fernandez), 3:31  61. Mattias Norstrom, 1/2/06 vs. DAL, (Turco), 2:29  62. Joe Corvo, 2/11/06 vs. CHI, (Anderson), 0:40  63. Lubomir Visnovsky, 3/07/06 at MIN, (Fernandez), 1:21  64. Alexander Frolov, 1/26/07 at VAN, (Luongo), 1:48  65. Michael Cammalleri, 3/1/07 vs. ANA,	1992-93		(Vernon), 3:40			(Boucher), 1:42
(Essensa), 3:07  28. Warren Rychel, 12/20/93 at CGY, (Vernon), 4:59  29. Mike Donnelly, 3/25/94 at EDM, (Brathwaite), 2:24  None  1995-96  30. Yanic Perreault, 10/10/95 vs. CHI, (Hackett), 2:10  31. Yanic Perreault, 10/21/95 at PIT, (Wregget), 0:40  32. Yanic Perreault, 4/14/96 at COL, (Roy), 4:12  None  (Essensa), 3:07  2004-05  2005-06  40. Pavol Demitra, 10/9/05 vs. MIN, (Fernandez), 3:31  41. Mattias Norstrom, 1/2/06 vs. DAL, (Turco), 2:29  42. Joe Corvo, 2/11/06 vs. CHI, (Anderson), 0:40  43. Lubomir Visnovsky, 3/07/06 at MIN, (Fernandez), 1:21  44. Alexander Frolov, 1/26/07 at VAN, (Luongo), 1:48  45. Michael Cammalleri, 3/1/07 vs. ANA,		26.		2003-04	58.	
(Vernon), 4:59 29. Mike Donnelly, 3/25/94 at EDM, (Brathwaite), 2:24 1994-95 1995-96 30. Yanic Perreault, 10/10/95 vs. CHI, (Hackett), 2:10 31. Yanic Perreault, 10/21/95 at PIT, (Wregget), 0:40 32. Yanic Perreault, 4/14/96 at COL, (Roy), 4:12 1996-97 None  Volume 100. Pavol Demitra, 10/9/05 vs. MIN, (Fernandez), 3:31 (Fernandez), 3:31 (Turco), 2:29 (Anderson), 0:40 31. Vanic Perreault, 10/21/95 at PIT, (Wregget), 0:40 32. Yanic Perreault, 4/14/96 at COL, (Roy), 4:12 (Luongo), 1:48 4. Alexander Frolov, 1/26/07 at VAN, (Luongo), 1:48 4. Alexander Frolov, 1/26/07 at VAN, (Luongo), 1:48 5. Michael Cammalleri, 3/1/07 vs. ANA,	1993-94		(Essensa), 3:07		59.	
(Brathwaite), 2:24 None 1994-95 None 30. Yanic Perreault, 10/10/95 vs. CHI, (Hackett), 2:10 31. Yanic Perreault, 10/21/95 at PIT, (Wregget), 0:40 32. Yanic Perreault, 4/14/96 at COL, (Roy), 4:12 None  (Brathwaite), 2:24  61. Mattias Norstrom, 1/2/06 vs. DAL, (Turco), 2:29  62. Joe Corvo, 2/11/06 vs. CHI, (Anderson), 0:40  63. Lubomir Visnovsky, 3/07/06 at MIN, (Fernandez), 1:21  64. Alexander Frolov, 1/26/07 at VAN, (Luongo), 1:48  None 65. Michael Cammalleri, 3/1/07 vs. ANA,			(Vernon), 4:59		60.	
1995-96 30. Yanic Perreault, 10/10/95 vs. CHI, (Hackett), 2:10 (Anderson), 0:40 (Anderson),		29.	(Brathwaite), 2:24		61.	Mattias Norstrom, 1/2/06 vs. DAL,
31. Yanic Perreault, 10/21/95 at PIT, (Wregget), 0:40 32. Yanic Perreault, 4/14/96 at COL, (Roy), 4:12 1996-97 None 31. Yanic Perreault, 10/21/95 at PIT, (Fernandez), 1:21 32. Yanic Perreault, 4/14/96 at COL, (Luongo), 1:48 43. Lubomir Visnovsky, 3/07/06 at MIN, (Fernandez), 1:21 44. Alexander Frolov, 1/26/07 at VAN, (Luongo), 1:48 45. Michael Cammalleri, 3/1/07 vs. ANA,		30.	Yanic Perreault, 10/10/95 vs. CHI,		62.	Joe Corvo, 2/11/06 vs. CHI,
32. Yanic Perreault, 4/14/96 at COL, (Roy), 4:12 (Roy), 1:48 (Roy), 4:12 (Roy), 1:48 (Roy), 4:12 (Roy), 1:48 (Roy)		31.	Yanic Perreault, 10/21/95 at PIT,		63.	Lubomir Visnovsky, 3/07/06 at MIN,
<b>1996-97</b> None 65. Michael Cammalleri, 3/1/07 vs. ANA,		32.	Yanic Perreault, 4/14/96 at COL,	2006-07	64.	Alexander Frolov, 1/26/07 at VAN,
(Bryzgalov), 3:17	1996-97				65.	Michael Cammalleri, 3/1/07 vs. ANA,
						(Bryzgalov), 3:17

### KINGS ALL-TIME REGULAR SEASON OVERTIME GOALS

	OVI	ERTIME GO	AL.	S
2007-08	66. <b>Anze Kopitar</b> , 11/10/07 vs			Jeff Carter, 11/26/16 vs. CHI(Darling),
	(Turco), 2:34 67. Dustin Brown, 12/30/07 at	CHI,	102.	1:06 Tyler Toffoli, 12/16/16 at PIT
2008-09	(Khabibulin), 3:31 68. Michal Handzus, 10/17/08	vs. CAR,	103.	(Murray), 1:00 Tanner Pearson, 1/3/17 at SJS
	(Ward), 3:21 69. Michal Handzus, 3/5/09 vs.	DAL,	104.	(Jones), 0:58 Tanner Pearson, 1/7/17 vs. MIN
	(Turco), 1:31 70. Dustin Brown, 3/19/09 at B	BOS,	105.	(Kuemper), 3:32 Jeff Carter, 1/14/17 vs. WPG
2009-10	(Thomas), 4:25 71. Michal Handzus, 10/22/09	vs. DAL,	106.	(Hutchinson), 1:36 Jeff Carter, 2/4/17 at PHI
	(Auld), 0:55 72. Dustin Brown, 12/9/09 at S	IJS	107.	(Neuvirth), 2:35 Jarome Iginla, 3/9/17 vs. NSH
	(Nabokov), 1:16 73. <b>Drew Doughty</b> , 3/22/10 vs			(Rinne), 3:34 <b>Drew Doughty</b> , 4/8/17 vs. CHI
	(Anderson), 3:40 74. Dustin Brown, 4/11/10 at C			(Crawford), 0:27 Tyler Toffoli, 10/28/17 at BOS
2010 11	(Anderson), 1:31			(Řask), 5;00
2010-11	75. <b>Anze Kopitar,</b> 12/4/10 vs. (Osgood), 4:04	DET	110.	Nick Shore, 11/7/17 at ANA (Miller), 3:51
2011-12	76. Jack Johnson, 10/7/11 vs. (Lundqvist), 4:08	NYR	111.	Drew Doughty, 12/7/17 vs. OTT (Condon), 0:32
	77. Jack Johnson, 10/15/11 at (Bryzgalov), 1:39	PHI	112.	Tanner Pearson, 12/9/17 vs. CAR (Darling), 4:40
	78. <b>Drew Doughty</b> , 1/5/12 vs. (Smith), 0:38	PHX	113.	Dustin Brown, 12/21/17 vs. COL (Varlamov), 0:44
2012-13	79. Jeff Carter, 4/21/13 vs. DA (Lehtonen), 4:08	L	114.	Tanner Pearson, 1/24/18 at CGY (Smith), 4:33
2013-14	80. Jeff Carter, 10/9/13 vs. OT (Anderson), 0:28	Т	115.	Dustin Brown, 2/26/18 vs. VGK (Fleury), 3:14
	81. <b>Anze Kopitar</b> , 10/30/13 vs (Niemi), 2:32	s. SJS	116.	Jeff Carter, 3/19/18 at MIN (Dubnyk), 4:26
	82. <b>Anze Kopitar</b> , 11/25/13 at (Luongo), 0:48	: VAN	117.	Dustin Brown, 4/5/18 vs. MIN (Stalock), 0:23
	83. Robyn Regehr, 2/6/14 vs. ( (Bobrovsky), 2:33	CBJ <b>2018-19</b>	118.	Dustin Brown, 11/27/18 at VAN (Markstrom), 0:53
2014-15	84. Jarret Stoll, 11/15/14 vs. A (Andersen), 2:19	NA	119.	Ilya Kovalchuk, 12/22/18 at SJS (Jones), 2:29
2015-16	85. <b>Anze Kopitar</b> , 10/16/15 vs (Kuemper), 2:19	. MIN	120.	Tyler Toffoli, 12/23/18 at VGK (Fleury), 1:40
	86. Jeff Carter, 10/31/15 vs. N (Rinne), 4:42	SH	121.	Dustin Brown, 12/31/18 at COL (Varlamov), 0:54
	87. Marian Gaborik, 11/28/15 (Darling), 2:04	vs. CHI	122.	Tyler Toffoli, 2/4/19 at NYR (Lundqvist), 0:25
	88. <b>Anze Kopitar</b> , 12/1/15 vs. (Markstrom), 2:02	VAN	123.	<b>Drew Doughty,</b> 3/30/19 vs. CHI (Crawford), 4:48
	89. Alec Martinez, 12/8/15 at ( (McElhinney), 4:33	CBJ <b>2019-20</b>	124.	<b>Drew Doughty,</b> 10/8/19 at CGY (Rittich), 0:50
	90. <b>Anze Kopitar</b> , 12/26/15 at (Domingue), 0:36	: ARI	125.	<b>Drew Doughty,</b> 11/2/19 vs. CHI (Crawford), 4:43
	91. Marian Gaborik, 1/24/16 at (Jones), 4:06	t SJS	126.	Alex Iafallo, 11/14/19 vs. DET (Bernier), 0:23
	92. Tanner Pearson, 2/12/16 at (Raanta), 3:10	NYR	127.	<b>Anze Kopitar,</b> 12/17/19 at BOS (Rask), 3:23
	93. Tanner Pearson, 2/20/16 at (Rinne), 1:18	NSH	128.	Jeff Carter, 12/27/19 at SJS (Dell), 1:31
	94. Jeff Carter, 3/9/16 vs. WSF (Holtby), 2:50	ł	129.	Alex lafallo, 1/30/20 at ARI (Hill), 0:24
	95. <b>Anze Kopitar</b> , 3/17/16 vs. (Lundqvist), 1:34	NYR	130.	Adrian Kempe, 2/29/20 vs. NJD (Blackwood), 1:58
	96. Jeff Carter, 4/5/16 at CGY (Ortio), 0:40	2020-21	131.	Adrian Kempe, 3/6/21 vs. STL (Binnington), 1:45
2016-17	97. Alec Martinez, 10/20/16 at (Lehtonen), 1:20		132.	Alex Iafallo, 11/5/21 vs. NJ (Blackwood), 0:42
	98. Alec Martinez, 10/25/16 vs (Bobrovsky), 1:14	. CBJ	133.	Adrian Kempe, 11/9/21 at MTL (Allen), 3:39
	99. Jeff Carter, 10/27/16 vs. N. (Rinne), 4:31	SH		Adrian Kempe, 2/18/22 at VGK (Brossoit), 2:18
	100 Nic Dowd 11/3/16 vs PIT			Viktor Arvidsson 3/4/22 at CB I

IA KINGS

135. Viktor Arvidsson, 3/4/22 at CBJ (Merzlikins), 4:00136. Andreas Athanasiou, 3/7/22 at BOS (Ullmark), 1:53

100. Nic Dowd, 11/3/16 vs. PIT (Fleury), 2:37

### KINGS ALL-TIME REGULAR SEASON OVERTIME GOALS - CONT'D.

- 2022-23 137. Phillip Danault, 10/17/22 at DET
  - (Husso), 1:12
  - 138. **Kevin Fiala,** 11/10/22 vs. CHI (Mrazek), 4:58
  - 139. **Adrian Kempe**, 12/22/22 vs. CGY (Vladar), 3:23
  - Kevin Fiala, 1/24/23 at PHI (Hart), 1:09
- **2023-24** 141. **Drew Doughty,** 12/5/23 at CBJ (Merzlikins), 0:33
  - 142. **Brandt Clarke,** 2/17/24 at BOS (Ullmark), 4:33
  - 143. **Kevin Fiala**, 3/7/24 vs. OTT (Korpisalo), 2:00
  - 144. **Vladislav Gavrikov,** 3/23/24 vs. TBL (Vasilevskiy), 0:25
  - 145. **Adrian Kempe,** 4/18/24 vs. CHI (Soderblom), 0:06

### **KINGS ALL-TIME OVERTIME GOAL LEADERS**

Player	Career Total	Player	Career Total
Jeff Carter	11	Michal Handzus	3
Dustin Brown	9	Tomas Sandstrom	3
Anze Kopitar	9	Jozef Stumpel	3
Drew Doughty	8	Dave Taylor	3
Tanner Pearson	6	Kevin Fiala	3
Adrian Kempe	6	Joe Corvo	2
Ziggy Palffy	5	Marcel Dionne	2
Luc Robitaille	5	Mike Donnelly	2
Bernie Nicholls	4	Ray Ferraro	2
Yanic Perreault	4	Marian Gaborik	2
Tyler Toffoli	4	Jack Johnson	2
Alex Iafallo	3	Bryan Smolinski	2
Alec Martinez	3	Several	1

### CAREER OVERTIME GOALS SCORED BY CURRENT KINGS

Player	Career Total
Anze Kopitar	9 (9 with LAK)
Drew Doughty	8 (8 with LAK)
Adrian Kempe	6 (5 with LAK)
Kevin Fiala	6 (3 with LAK; 3 with MIN)
Vladislav Gavrikov	2 (1 with LAK, 2 with CBJ)
Brandt Clarke	1 (1 with LAK)
Tanner Jeannot	1 (1 with NSH)

# KINGS INDIVIDUAL SHOOTOUT RECORDS

### **PLAYER SHOOTOUT RECORDS**

**MOST GOALS, CAREER: 43** 

Anze Kopitar, 2006-Present

MOST GOALS, ONE SEASON: 9

Jarret Stoll, 2010-11

**MOST ATTEMPTS, CAREER: 118** 

Anze Kopitar, 2006-Present

**MOST ATTEMPTS, ONE SEASON: 17** 

Jack Johnson, 2009-10

**MOST GAME-DECIDING GOALS, CAREER: 17** 

Anze Kopitar, 2006-Present

**MOST GAME-DECIDING GOALS, ONE SEASON: 5** 

Anze Kopitar, 2013-14

BEST SCORING PERCENTAGE, CAREER (Min. 10 Shots): .500

Michal Handzus, 2007-11 (9 Goals, 18 Shots)

BEST SCORING PERCENTAGE, ONE SEASON (Min. 5 Shots): .900

Jarret Stoll, 2010-11, (9 Goals, 10 Shots)

### **GOALTENDER SHOOTOUT RECORDS**

**MOST WINS, CAREER: 50** 

Jonathan Quick, 2007-23

MOST WINS, ONE SEASON: 10

Jonathan Quick, 2010-11 (Tied NHL Record)

**MOST LOSSES, CAREER: 43** 

Jonathan Quick, 2007-23

**MOST LOSSES, ONE SEASON: 8** 

Jonathan Quick, 2011-12

**MOST SHOTS FACED, CAREER: 330** 

Jonathan Quick, 2007-23

**MOST SHOTS FACED, ONE SEASON: 51** 

Jonathan Quick, 2009-10

Jonathan Quick, 2009-10

BEST SAVE PERCENTAGE, CAREER (Min. 20 Shots Against): .706

Mathieu Garon, 2005-07, (24 Saves, 34 Shots)

BEST SAVE PERCENTAGE, ONE SEASON (Min. 10 Shots Against): 1.000 Martin Jones, 2013-14, (12 Saves, 12 Shots)

Martin Jones, 2013-14, (12 Saves, 12 Shots)

BEST WINNING PERCENTAGE, CAREER (Min. 10 Games): .538

Jonathan Quick, 2007-23, (50-43 Career Record))

BEST WINNING PERCENTAGE, ONE SEASON (Min. 5 Games): 1.000

Jonathan Quick, 2010-11, (10-0 Record; Tied NHL Record)

### KINGS PENALTY SHOTS FOR -REGULAR SEASON

20 MADE, 50 MISSED

	20 MADE, 50 MISSED			
No.	Result	Player	Goalie, Opponent, Date	
1.	MISSED	Eddie Joyal	vs. Ed Giacomin, NY Rangers, 10/31/67	
2.	MADE	Butch Goring	vs. Gilles Villemure, at NY Rangers, 2/13/72	
3.	MISSED	Paul Curtis	vs. Bernie Parent, Toronto, 3/25/72	
4.	MADE	Phil Hoene	vs. Cesare Maniago, at Minnesota, 12/11/73	
5.	MADE	Juha Widing Bart Crashley	vs. Dan Bouchard, at Atlanta, 2/10/74	
6. 7.	MISSED MADE	Bob Nevin	vs. Ken Dryden, at Montreal, 10/8/75 vs. Tony Esposito, at Chicago, 2/11/76	
8.	MISSED	Hartland Monahan	vs. Dan Bouchard, Atlanta, 2/9/78	
9.	MISSED	Charlie Simmer	vs. Billy Smith, NY Islanders, 11/24/79	
10.	MISSED	Steve Jensen	vs. Glenn Resch, Colorado, 10/15/81	
11.	MADE	Marcel Dionne	vs. Tom Barrasso, at Buffalo, 3/9/84	
12.	MISSED	Dave Williams	vs. Roberto Romano, Pittsburgh, 1/21/87	
13. 14.	MISSED	Marcel Dionne	vs. Alain Chevrier, New Jersey, 1/28/87	
15.	MADE MISSED	Luc Robitaille Luc Robitaille*	vs. Eldon Reddick, at Winnipeg, 10/25/87 vs. Sean Burke, New Jersey, 2/2/89	
16.	MADE	Tomas Sandstrom	vs. Wendell Young, at Pittsburgh, 2/10/90	
17.	MISSED	Wayne Gretzky	vs. Peter Ing, at Toronto, 1/5/91	
18.	MADE	Luc Robitaille	vs. Kay Whitmore, Hartford, 2/6/92	
19.	MADE	Mike Donnelly	vs. Kirk McLean, Vancouver, 11/12/92	
20.	MISSED	Luc Robitaille	vs. Jon Casey, Minnesota, 4/3/93	
21. 22.	MISSED MISSED	Tony Granato	vs. Jocelyn Thibault, at Quebec, 11/25/93	
23.	MADE	Mike Donnelly Dan Quinn	vs. Curtis Joseph, at St. Louis, 4/7/94 vs. Mikhail Shtalenkov, at Anaheim, 3/21/95	
24.	MISSED	Kevin Stevens	vs. Nikolai Khabibulin, at Winnipeg, 2/26/96	
25.	MISSED	Glen Murray	vs. Guy Hebert, at Anaheim, 2/7/98	
26.	MISSED	Rob Blake	vs. Dwayne Roloson, Calgary, 4/13/98	
27.	MISSED	Ziggy Palffy	vs. Fred Brathwaite, at Calgary, 4/7/01	
28.	MISSED	Ziggy Palffy	vs. Manny Fernandez, Minnesota, 10/7/01	
29. 30.	MISSED MISSED	lan Laperriere Ziggy Palffy	vs. Jose Theodore, at Montreal, 10/22/01 vs. Evgeni Nabokov, at San Jose, 2/17/03	
31.	MISSED	Esa Pirnes	vs. Marc-Andre Fleury, at Pittsburgh, 10/10/03	
32.	MISSED	Esa Pirnes	vs. Jocelyn Thibault, at Chicago, 10/12/03	
33.	MADE	Joe Corvo	vs. Jimmy Howard, Detroit, 11/28/05	
34.	MADE	Alexander Frolov	vs. Andrew Raycroft, at Boston, 1/12/06	
35.	MISSED	Sean Avery	vs. John Grahame, Tampa Bay, 1/17/06	
36. 37.	MISSED MISSED	Ladislav Nagy Jeff Giuliano	vs. Evgeni Nabokov, at San Jose, 11/24/07 vs. Miikka Kiprusoff, Calgary, 2/15/08	
38.	MISSED	Alexander Frolov	vs. Roberto Luongo, Vancouver, 10/30/08	
39.	MISSED	Patrick O'Sullivan	vs. Steve Mason, Columbus, 12/6/08	
40.	MADE	Patrick O'Sullivan	vs. Scott Clemmensen, at New Jersey, 2/7/09	
41.	MADE	Wayne Simmonds	vs. Brian Elliott, Ottawa, 12/3/09	
42. 43.	MISSED	Dustin Brown	vs. Miikka Kiprusoff, at Calgary, 12/30/09	
43. 44	MISSED MADE	Fredrik Modin Dustin Brown	vs. Devan Dubnyk, Edmonton, 4/10/10 vs. Dwayne Roloson, NY Islanders, 11/13/10	
45.	MISSED	Jack Johnson	vs. Kari Lehtonen, at Dallas, 1/17/11	
46.	MISSED	Jarret Stoll	vs. Nikolai Khabibulin, at Edmonton, 2/2/11	
47.	MISSED	Mike Richards	vs. Marc-Andre Fleury, Pittsburgh, 11/5/11	
48.	MISSED	Anze Kopitar	vs. Jimmy Howard, Detroit, 11/19/11	
49.	MISSED	Mike Richards	vs. Corey Crawford, at Chicago, 12/28/11	
50.	MADE	Trevor Lewis	vs. Craig Anderson, Ottawa, 1/23/12	
51. 52.	MISSED MISSED	Dustin Brown Dustin Brown	vs. Viktor Fasth, Anaheim, 2/25/13 vs. Antti Raanta, at Chicago, 12/30/13	
53.	MISSED	Anze Kopitar	vs. Jonas Hiller, Anaheim, 1/25/14	
54.	MISSED	Dustin Brown	vs. Jimmy Howard, Detroit, 10/31/14	
55.	MADE	Anze Kopitar	vs. Frederik Andersen, Anaheim, 11/12/14	
56.	MADE	Dustin Brown	vs. Cam Ward, at Carolina, 11/22/15	
57.	MISSED	Marian Gaborik	vs. Marc-Andre Fleury, Pittsburgh, 12/5/15	
58. 59.	MISSED MISSED	Tyler Toffoli Tanner Pearson	vs. Craig Anderson, Ottawa, 1/16/16 vs. Jared Coreau, Detroit, 1/5/17	
60.	MADE	Dustin Brown	vs. Sergei Bobrovsky, Columbus, 11/3/18	
61.	MISSED	Anze Kopitar	vs. Tristan Jarry, Pittsburgh, 12/14/19	
62.	MISSED	Austin Wagner	vs. Adin Hill, Arizona, 1/30/20	
63.	MISSED	Anze Kopitar	vs. MacKenzie Blackwood, New Jersey, 2/8/20	
64.	MADE	Austin Wagner	vs. Pavel Francouz, Colorado, 2/22/20	
65. 66.	MISSED MISSED	Brendan Lemieux Adrian Kempe	vs. Jaroslav Halak, Vancouver Canucks, 12/30/21 vs. Juuse Saros, Nashville Predators, 1/6/22	
67.	MISSED	Kevin Fiala	vs. Dan Vladar, Calgary Flames, 12/22/22	
68.	MISSED	Kevin Fiala	vs. Mackenzie Blackwood, New Jersey Devils, 1/14/23	
69.	MISSED	Adrian Kempe	vs. Thatcher Demko, Vancouver Canucks, 3/28/23	
70.	MISSED	Viktor Arvidsson	vs. Jordan Binnington, St. Louis lues, 3/26/23	
	*Penalty Shot att	tempted in overtime		

\*Penalty Shot attempted in overtime.

### KINGS PENALTY SHOTS AGAINST -REGULAR SEASON

14 MADE, 41 MISSED

		14 IVIAL	DE, 41 MI33ED
No.	Result	Player	Goalie, Opponent, Date
1.	MISSED	Norm Ullman	vs. Wayne Rutledge, at Toronto, 1/22/70
2.	MISSED	Billy Harris	vs. Rogie Vachon, at NY Islanders, 10/12/72
3.	MISSED	Joey Johnston	vs. Rogie Vachon, at Oakland, 1/2/74
4.	MISSED	Gil Perreault	vs. Rogie Vachon, Buffalo, 2/4/76
5.	MISSED	Dennis Polonich	vs. Rogie Vachon, Detroit, 12/4/76
6.	MISSED	Don Murdoch	vs. Rogie Vachon, at NY Rangers, 1/9/77
7.	MISSED	Dale McCourt	vs. Mario Lessard, Detroit, 11/22/78
8.	MISSED	Al MacAdam	vs. Ron Grahame, at Minnesota, 12/6/78
9.	MISSED	Bengt Gustafsson	vs. Ron Grahame, Washington, 2/12/80
10.	MISSED	Glen Sharpley	vs. Mario Lessard, at Chicago, 2/12/81
11.	MADE	Rick Vaive	vs. Darren Eliot, Toronto, 12/4/86
12.	MADE	Mel Bridgman	vs. Roland Melanson, at Detroit, 3/25/87
13.	MISSED	Joe Mullen#	vs. Al Jensen, Calgary, 3/28/87
14.	MADE	Mario Lemieux	vs. Kelly Hrudey, Pittsburgh, 3/7/89
15.	MADE	Normand Lacombe	vs. Kelly Hrudey, at Philadelphia, 2/5/91
16.	MADE	Paul Ysebaert	vs. Robb Stauber, at Detroit, 11/27/92
17.	MADE	Mikael Andersson	vs. Robb Stauber, Tampa Bay, 12/15/92
18.	MISSED	Mats Sundin	vs. Kelly Hrudey, at Quebec, 2/2/93
19.	MISSED	Craig Janney	vs. Robb Stauber, St. Louis, 3/20/93
20.	MISSED	Pavel Bure	vs. Kelly Hrudey, Vancouver, 10/6/93
21.	MISSED	Alexander Mogilny	vs. Robb Stauber, at Buffalo, 12/17/93
22.	MISSED	Tony Amonte*	vs. Kelly Hrudey, NY Rangers, 1/27/94
23.	MISSED	Sergei Fedorov*	vs. Kelly Hrudey, at Detroit, 2/12/95
24.	MISSED	Dirk Graham	vs. Kelly Hrudey, at Chicago, 3/9/95
25.	MADE	Steve Chiasson	vs. Byron Dafoe, at Calgary, 12/11/95
26.	MISSED	Peter Bondra	vs. Stephane Fiset, at Washington, 4/4/98
27.	MADE	Peter Bondra	vs. Stephane Fiset, at Washington, 1/29/99
28.	MADE	Tomas Sandstrom	vs. Stephane Fiset, Anaheim, 2/15/99
29.	MISSED	Todd White	vs. Jamie Storr, at Chicago, 2/26/99
30.	MISSED	Paul Kariya	vs. Stephane Fiset, Anaheim, 3/18/99
31.	MISSED	Mike Ricci	vs. Stephane Fiset, San Jose, 10/24/99
32. 33.	MISSED MADE	Martin Rucinsky	vs. Jamie Storr, at Montreal, 12/11/99
33. 34.	MISSED	Sebastien Bordeleau Alexander Korolyuk	vs. Felix Potvin, Minnesota, 10/7/01 vs. Jamie Storr, San Jose, 11/24/01
35.	MISSED	Andrej Nedorost	vs. Cristobal Huet, Columbus, 3/25/03
36.	MISSED	Marcus Nilson	vs. Mathieu Garon, Calgary, 10/23/05
37.	MISSED	David Legwand	vs. Jason LaBarbera, Nashville, 11/5/05
38.	MISSED	Paul Kariya	vs. Jason LaBarbera, Nashville, 11/24/05
39.	MISSED	Ladislav Nagy	vs. Jason LaBarbera, at Phoenix, 12/29/05
40.	MISSED	Keith Tkachuk	vs. Mathieu Garon, at St. Louis, 3/11/06
41.	MISSED	Stu Barnes	vs. Mathieu Garon, Dallas, 3/16/06
42.	MISSED	Todd White	vs. Dan Cloutier, at Minnesota, 10/25/06
43.	MISSED	Paul Kariya	vs. Dan Cloutier, at Nashville, 12/23/06
44.	MADE	David Legwand	vs. Dan Cloutier, at Nashville, 12/23/06
45.	MISSED	Teemu Selanne	vs. Mathieu Garon, at Anaheim, 3/18/07
46.	MADE	Michal Rozsival	vs. Jason LaBarbera, NY Rangers, 12/17/08
47.	MISSED	Scott Hartnell	vs. Jonathan Quick, Philadelphia, 1/3/09
48.	MISSED	Rick Nash	vs. Jonathan Quick, Columbus, 10/24/09
49.	MISSED	Viktor Stalberg	vs. Jonathan Quick, at Chicago, 3/11/12
50.	MISSED	Devin Setoguchi*	vs. Jonathan Bernier, at Minnesota, 3/31/12
51.	MISSED	Tommy Wingels	vs. Jonathan Bernier, San Jose, 3/16/13
52.	MADE	T.J. Oshie	vs. Jonathan Quick, at St. Louis, 1/16/14
53.	MADE	Auston Matthews	vs. Jonathan Quick, Toronto, 11/2/17
54.	MISSED	Auston Matthews	vs. Jonathan Quick, Toronto, 11/2/17
55.	MISSED	Brandon Sutter	vs. <b>Jonathan Quick</b> , Vancouver, 11/14/17

<sup>\*</sup>Penalty Shot attempted in overtime.

<sup>#</sup>Goal scored but disallowed for an illegal stick.

### KINGS WHO'VE SCORED GOALS IN THEIR REGULAR SEASON NHL DEBUT (21 PLAYERS ALL-TIME)

Jean Potvin (12/26/70); Greg Terrion (10/11/80); Jim Fox (10/11/80); Ulf Isaksson (10/6/82); Pierre Giroux (10/14/82); Bob LaForest (10/5/83); Luc Robitaille (10/9/86); John English (3/30/88); Jeff Shevalier (4/7/95); Vitali Yachmenev\* (10/7/95); Pavel Rosa\* (12/17/98); Jason Blake (4/18/99); Eric Belanger (10/6/2000); Petr Kanko (12/16/05); **Anze Kopitar\*** (10/6/06); Matt Moulson (11/2/07); Brian Boyle (2/2/08); Tanner Pearson (11/14/13); Carl Grundstrom (3/9/19); Gabriel Vilardi (2/20/20); **Arthur Kaliyev** (2/2/21); Sean Durzi (11/24/21)

### TEENAGERS WHO'VE PLAYED FOR THE KINGS

	PLAYER	DOB	FIRST NHL GAME	AGE DURING KINGS/ NHL DEBUT
1	Aki Berg	7/28/1977	10/7/1995	18 yrs., 71 days
2	Jimmy Carson	7/20/1968	10/9/1986	18 yrs., 81 days
3	Brayden Schenn	8/22/1991	11/26/2009	18 yrs., 97 days
4	Doug Smith	5/17/1963	10/7/1981	18 yrs., 143 days
5	Dave Gans	6/6/1964	11/27/1982	18 yrs 174 days
6	Tobias Bjornfot	4/6/2001	10/5/2019	18 yrs., 182 days
7	David Morrison	6/12/1962	12/20/1980	18 yrs., 192 days
8	Wayne McBean	2/21/1969	10/10/1987	18 yrs., 231 days
9	Quinton Byfield	8/19/2002	4/28/2021	18 yrs., 252 days
10	Olli Jokinen	12/5/1978	10/1/1997	18 yrs., 300 days
11	Drew Doughty	12/8/1989	10/11/2008	18 yrs., 308 days
12	Dustin Brown	11/4/1984	10/9/2003	18 yrs., 339 days
13	Craig Duncanson	3/17/1967	4/2/1986	19 yrs., 16 days
14	Craig Redmond	9/22/1965	10/11/1984	19 yrs., 19 days
15	Jaret Anderson-Dolan	9/12/1999	10/9/2018	19 yrs., 25 days
16	Jamie Storr	12/28/1975	1/24/1995	19 yrs., 27 days
17	Brian Wilks	2/27/1966	3/29/1985	19 yrs., 30 days
18	Anze Kopitar	8/24/1987	10/6/2006	19 yrs., 43 days
19	Jonathan Bernier	8/7/1988	9/29/2007	19 yrs., 53 days
20	Matt Johnson	11/23/1975	1/22/1995	19 yrs., 60 days
21	Darryl Sydor	5/13/1972	10/6/1991	19 yrs., 146 days
22	Andrei Loktionov	5/30/1990	11/25/2009	19 yrs., 180 days
23	Larry Murphy	3/6/1961	10/11/1980	19 yrs., 219 days
24	Arthur Kaliyev	6/26/2001	2/2/2021	19 yrs., 221 days
25	Oscar Moller	1/22/1989	10/11/2008	19 yrs., 262 days
26	Kyle Clifford	1/13/1991	10/9/2010	19 yrs., 269 days
27	Dean Kennedy	1/18/1963	10/14/1982	19 yrs., 269 days
28	Guy Leveque	12/28/1972	11/25/1992	19 yrs., 333 days
29	Mike Heidt	11/4/1963	10/5/1983	19 yrs., 335 days
30	Mark Fitzpatrick	11/13/1968	11/6/1988	19 yrs., 359 days
31	Alexei Zhitnik	10/10/1972	10/6/1992	19 yrs., 362 days
32	Brandt Clarke	2/9/2003	10/13/2022	19 yrs., 251 days

<sup>\* -</sup> Scored two goals in Kings/NHL debut.

	egan – General Mai				197	5	
May 17,	1967 through Dece	mber 17, 1973.		Round	Player	Position	Overall
	191	57		1	Tim Young	С	16th
Round	Player	Position	Overall	2	Terry Bucyk	RW	33rd
1	Rick Pagnutti	D	1st	4	Andre Leduc	D	69th
	_	_	130	5	Dave Miglia	D	87th
	190			6	Bob Russell	С	105th
Round	Player	Position	Overall	7	Dave Faulkner	С	123rd
1	Jim McInally	D	7th	8	Bill Reber	RW	141st
	190	59		9	Sean Sullivan	D	157th
Round	Player	Position	Overall	10	Brian Petrovek	G	172nd
2	Dale Hoganson	D	16th	11	Tom Goddard	RW	186th
3	Gregg Boddy	D	27th	12	Mario Viens	G	197th
4	Bruce Landon	G	39th	13	Chuck Carpenter	С	203rd
5	Butch Goring	С	51st	14	Bob Fish	LW	207th
	197	70		15	Dave Taylor	RW	210th
Round	Player	Position	Overall	15	Robert Shaw	D	213th
2	Al McDonough	RW	24th		1970	Б	
3	Terry Holbrook	RW	38th	Round	Player	Position	Overall
5	Billy Smith	G	59th	2	Steve Clippingdale	LW	21st
6	Gerry Bradbury	Č	73rd	3	Don Moores	C	49th
7	Brian Carlin	LW	86th	4	Bob Mears	G	67th
8	Brian Chinnick	C	98th	5	Rob Palmer	Ď	85th
O			70111	6	Larry McRae	G	103rd
	197				•		
Round	Player	Position	Overall		Maguire – General N		ı
3	Vic Venasky	C	34th	May 28	3, 1977 through Janua	ry 30, 1984.	
4	Neil Komadoski	D	48th		197	7	
5	Gary Crosby	C C	62nd	Round	Player	Position	Overall
6	Camille LaPierre	LW	76th 89th	5	Julian Baretta	G	84th
7 7	Peter Harasym Norm Dube	LW	90th	5	Warren Holmes	С	85th
8	Lorne Stamler	LW	103rd	6	Randy Rudnyk	RW	103rd
0			103ra	7	Bob Suter	D	120th
	197						
_						В	
Round	Player	Position	Overall	Round	1978	_	Overall
2	<b>Player</b> Don Kozak	<b>Position</b> RW	20th	Round 5	1978 Player	Position	<b>Overall</b> 77th
2	<b>Player</b> Don Kozak Dave Hutchison	<b>Position</b> RW D	20th 36th	5	1978 Player Paul Mancini	<b>Position</b> LW	77th
2 3 4	<b>Player</b> Don Kozak Dave Hutchison John Dobie	Position RW D D	20th 36th 52nd		1976 Player Paul Mancini Doug Keans	Position	
2 3 4 5	Player Don Kozak Dave Hutchison John Dobie Bernie Germain	Position RW D D G	20th 36th 52nd 68th	5 6	1978 Player Paul Mancini	Position LW G	77th 94th
2 3 4 5 6	Player Don Kozak Dave Hutchison John Dobie Bernie Germain Mike Usitalo	Position RW D D G LW	20th 36th 52nd 68th 84th	5 6 7	Player Paul Mancini Doug Keans Don Waddell	Position LW G D	77th 94th 111th
2 3 4 5	Player Don Kozak Dave Hutchison John Dobie Bernie Germain	Position RW D D G	20th 36th 52nd 68th	5 6 7 8	Player Paul Mancini Doug Keans Don Waddell Rob Mierkalns	Position LW G D	77th 94th 111th 128th
2 3 4 5 6	Player Don Kozak Dave Hutchison John Dobie Bernie Germain Mike Usitalo	Position RW D D G LW LW	20th 36th 52nd 68th 84th	5 6 7 8 9	Player Paul Mancini Doug Keans Don Waddell Rob Mierkalns Rick Scully	Position LW G D C RW	77th 94th 111th 128th 145th
2 3 4 5 6	Player Don Kozak Dave Hutchison John Dobie Bernie Germain Mike Usitalo Glen Toner	Position RW D D G LW LW	20th 36th 52nd 68th 84th	5 6 7 8 9 10	Player Paul Mancini Doug Keans Don Waddell Rob Mierkalns Rick Scully Brad Thiessen	Position LW G D C RW C	77th 94th 111th 128th 145th 162nd
2 3 4 5 6 7 <b>Round</b> 3	Player Don Kozak Dave Hutchison John Dobie Bernie Germain Mike Usitalo Glen Toner  Player Russ Walker	Position RW D D C G LW LW Position RW	20th 36th 52nd 68th 84th 100th <b>Overall</b> 38th	5 6 7 8 9 10 11	Player Paul Mancini Doug Keans Don Waddell Rob Mierkalns Rick Scully Brad Thiessen Jim Armstrong Claude Larochelle	Position LW G D C RW C LW C	77th 94th 111th 128th 145th 162nd 177th
2 3 4 5 6 7 <b>Round</b> 3 4	Player Don Kozak Dave Hutchison John Dobie Bernie Germain Mike Usitalo Glen Toner  197 Player	Position RW D D G LW LW Position RW D	20th 36th 52nd 68th 84th 100th <b>Overall</b> 38th 54th	5 6 7 8 9 10 11 12	Player Paul Mancini Doug Keans Don Waddell Rob Mierkalns Rick Scully Brad Thiessen Jim Armstrong Claude Larochelle	Position LW G D C RW C LW C	77th 94th 111th 128th 145th 162nd 177th 193rd
2 3 4 5 6 7 <b>Round</b> 3 4 5	Player Don Kozak Dave Hutchison John Dobie Bernie Germain Mike Usitalo Glen Toner  Player Russ Walker	Position RW D G LW LW LW  Position RW D RW	20th 36th 52nd 68th 84th 100th <b>Overall</b> 38th 54th 70th	5 6 7 8 9 10 11 12	Player Paul Mancini Doug Keans Don Waddell Rob Mierkalns Rick Scully Brad Thiessen Jim Armstrong Claude Larochelle 197: Player	Position LW G D C RW C LW C Position	77th 94th 111th 128th 145th 162nd 177th 193rd
2 3 4 5 6 7 <b>Round</b> 3 4 5 6	Player Don Kozak Dave Hutchison John Dobie Bernie Germain Mike Usitalo Glen Toner  197 Player Russ Walker Jim McCrimmon	Position RW D D G LW LW Position RW D	20th 36th 52nd 68th 84th 100th <b>Overall</b> 38th 54th	5 6 7 8 9 10 11 12 <b>Round</b>	Player Paul Mancini Doug Keans Don Waddell Rob Mierkalns Rick Scully Brad Thiessen Jim Armstrong Claude Larochelle 197: Player Jay Wells	Position LW G D C RW C LW C LW C D Position D	77th 94th 111th 128th 145th 162nd 177th 193rd  Overall 16th
2 3 4 5 6 7 <b>Round</b> 3 4 5	Player Don Kozak Dave Hutchison John Dobie Bernie Germain Mike Usitalo Glen Toner 197 Player Russ Walker Jim McCrimmon Dennis Abgrall	Position RW D G LW LW LW  Position RW D RW	20th 36th 52nd 68th 84th 100th <b>Overall</b> 38th 54th 70th	5 6 7 8 9 10 11 12 <b>Round</b> 1 2	Player Paul Mancini Doug Keans Don Waddell Rob Mierkalns Rick Scully Brad Thiessen Jim Armstrong Claude Larochelle 197: Player Jay Wells Dean Hopkins	Position LW G D C RW C LW C S Position D RW	77th 94th 111th 128th 145th 162nd 177th 193rd  Overall 16th 29th
2 3 4 5 6 7 <b>Round</b> 3 4 5 6 7	Player Don Kozak Dave Hutchison John Dobie Bernie Germain Mike Usitalo Glen Toner  197 Player Russ Walker Jim McCrimmon Dennis Abgrall Blair MacDonald Roly Kimble	Position RW D D G LW LW LW  Position RW D RW G G	20th 36th 52nd 68th 84th 100th <b>Overall</b> 38th 54th 70th 86th	5 6 7 8 9 10 11 12 <b>Round</b> 1 1 2 2	Player Paul Mancini Doug Keans Don Waddell Rob Mierkalns Rick Scully Brad Thiessen Jim Armstrong Claude Larochell 197: Player Jay Wells Dean Hopkins Mark Hardy	Position LW G D C RW C LW C D Position D RW D	77th 94th 111th 128th 145th 162nd 177th 193rd <b>Overall</b> 16th 29th 30th
2 3 4 5 6 7 <b>Round</b> 3 4 5 6 7 <b>Jake Mi</b>	Player Don Kozak Dave Hutchison John Dobie Bernie Germain Mike Usitalo Glen Toner  197 Player Russ Walker Jim McCrimmon Dennis Abgrall Blair MacDonald Roly Kimble	Position RW D D G LW LW LW  73  Position RW D RW RW G G  nager from	20th 36th 52nd 68th 84th 100th <b>Overall</b> 38th 54th 70th 86th 102nd	5 6 7 8 9 10 11 12 <b>Round</b> 1 2 2 3	Player Paul Mancini Doug Keans Don Waddell Rob Mierkalns Rick Scully Brad Thiessen Jim Armstrong Claude Larochelle 1979 Player Jay Wells Dean Hopkins Mark Hardy John Paul Kelly	Position LW G D C RW C LW C Position D RW D LW	77th 94th 111th 128th 145th 162nd 177th 193rd  Overall 16th 29th 30th 50th
2 3 4 5 6 7 <b>Round</b> 3 4 5 6 7 <b>Jake Mi</b>	Player Don Kozak Dave Hutchison John Dobie Bernie Germain Mike Usitalo Glen Toner  197 Player Russ Walker Jim McCrimmon Dennis Abgrall Blair MacDonald Roly Kimble Liford – General Ma er 17, 1973 through	Position RW D D G LW LW A B Position RW D RW G G A RW G G A RAW G G RAM RW G RW G RW	20th 36th 52nd 68th 84th 100th <b>Overall</b> 38th 54th 70th 86th 102nd	5 6 7 8 9 10 11 12 <b>Round</b> 1 2 2 2 3 4	Player Paul Mancini Doug Keans Don Waddell Rob Mierkalns Rick Scully Brad Thiessen Jim Armstrong Claude Larochelle 197: Player Jay Wells Dean Hopkins Mark Hardy John Paul Kelly John Gibson	Position LW G D C RW C LW C E Position D RW D LW D	77th 94th 111th 128th 145th 162nd 177th 193rd  Overall 16th 29th 30th 50th 71st
2 3 4 5 6 7 <b>Round</b> 3 4 5 6 7 <b>Jake Mi</b>	Player Don Kozak Dave Hutchison John Dobie Bernie Germain Mike Usitalo Glen Toner  197 Player Russ Walker Jim McCrimmon Dennis Abgrall Blair MacDonald Roly Kimble  116rd – General Ma er 17, 1973 through	Position RW D G C LW LW 73 Position RW D RW RW RW G G nager from May 26, 1977.	20th 36th 52nd 68th 84th 100th Overall 38th 54th 70th 86th 102nd	5 6 7 8 9 10 11 12 <b>Round</b> 1 2 2 3 3 4 5 5	Player Paul Mancini Doug Keans Don Waddell Rob Mierkalns Rick Scully Brad Thiessen Jim Armstrong Claude Larochelle 197: Player Jay Wells Dean Hopkins Mark Hardy John Paul Kelly John Gibson Jim Brown	Position LW G D C RW C LW C Position D RW D LW D D	77th 94th 111th 128th 145th 162nd 177th 193rd  Overall 16th 29th 30th 50th 71st 92nd
2 3 4 5 6 7 <b>Round</b> 3 4 5 6 7 <b>Jake Mi</b> <b>Decemb</b>	Player Don Kozak Dave Hutchison John Dobie Bernie Germain Mike Usitalo Glen Toner  197. Player Russ Walker Jim McCrimmon Dennis Abgrall Blair MacDonald Roly Kimble 11ford - General Ma er 17, 1973 through Player	Position RW D G LW LW 473 Position RW D RW RW RW G G nager from May 26, 1977.	20th 36th 52nd 68th 84th 100th    Overall 38th 54th 70th 86th 102nd    Overall	5 6 7 8 9 10 11 12 <b>Round</b> 1 2 2 2 3 4	Player Paul Mancini Doug Keans Don Waddell Rob Mierkalns Rick Scully Brad Thiessen Jim Armstrong Claude Larochelle 197: Player Jay Wells Dean Hopkins Mark Hardy John Paul Kelly John Gibson Jim Brown Jay McFarlane	Position LW G D C RW C LW C E D C LW C C LW C C D D D RW D D D D	77th 94th 111th 128th 145th 162nd 177th 193rd  Overall 16th 29th 30th 50th 71st
2 3 4 5 6 7 <b>Round</b> 3 4 5 6 7 <b>Jake Mi</b> <b>Decemb</b>	Player Don Kozak Dave Hutchison John Dobie Bernie Germain Mike Usitalo Glen Toner  197 Player Russ Walker Jim McCrimmon Dennis Abgrall Blair MacDonald Roly Kimble liford – General Maer 17, 1973 through Player Gary Sargent	Position RW D D G LW LW LW 13  Position RW D RW G G nager from May 26, 1977. 74  Position	20th 36th 52nd 68th 84th 100th Overall 38th 54th 70th 86th 102nd	5 6 7 8 9 10 111 12 <b>Round</b> 1 2 2 3 4 4 5 6	Player Paul Mancini Doug Keans Don Waddell Rob Mierkalns Rick Scully Brad Thiessen Jim Armstrong Claude Larochelle  197: Player Jay Wells Dean Hopkins Mark Hardy John Gibson Jim Brown Jay McFarlane	Position LW G D C RW C LW C Position D RW D D D D	77th 94th 111th 128th 145th 162nd 177th 193rd  Overall 16th 29th 30th 50th 71st 92nd 113th
2 3 4 5 6 7 <b>Round</b> 3 4 5 6 7 <b>Jake Mil December Round</b> 3 4	Player Don Kozak Dave Hutchison John Dobie Bernie Germain Mike Usitalo Glen Toner  197 Player Russ Walker Jim McCrimmon Dennis Abgrall Blair MacDonald Roly Kimble Liford – General Ma er 17, 1973 through 197 Player Gary Sargent Brad Winton	Position RW D G C LW LW 73 Position RW D RW RW G G nager from May 26, 1977. 14 Position C	20th 36th 52nd 68th 84th 100th    Overall 38th 54th 70th 86th 102nd    Overall 48th 66th	5 6 7 8 9 10 111 12 <b>Round</b> 1 2 2 2 3 4 5 5 6 <b>Round</b>	Player Paul Mancini Doug Keans Don Waddell Rob Mierkalns Rick Scully Brad Thiessen Jim Armstrong Claude Larochelle 1979 Player Jay Wells Dean Hopkins Mark Hardy John Paul Kelly John Gibson Jim Brown Jay McFarlane 1986 Player	Position LW G D C RW C LW C S Position D RW D LW D D D Position	77th 94th 111th 112th 128th 145th 162nd 177th 193rd  Overall 16th 29th 30th 50th 71st 92nd 113th
2 3 4 5 5 6 7 7 Round 3 4 5 5 6 7 Jake Mi December 8 ound 3 4 5 5	Player Don Kozak Dave Hutchison John Dobie Bernie Germain Mike Usitalo Glen Toner  197 Player Russ Walker Jim McCrimmon Dennis Abgrall Blair MacDonald Roly Kimble 11ford – General Ma er 17, 1973 through Player Gary Sargent Brad Winton John Paul Evans	Position RW D D G LW LW 173 Position RW RW RW RW RW G G nager from May 26, 1977. 14 Position C C C	20th 36th 52nd 68th 84th 100th    Overall 38th 54th 70th 86th 102nd    Overall 48th 66th 84th 84th	5 6 7 8 9 10 111 12 <b>Round</b> 1 2 2 3 4 5 5 6 <b>Round</b> 1	Player Paul Mancini Doug Keans Don Waddell Rob Mierkalns Rick Scully Brad Thiessen Jim Armstrong Claude Larochelle 197: Player Jay Wells Dean Hopkins Mark Hardy John Paul Kelly John Gibson Jim Brown Jay McFarlane 198: Player Larry Murphy	Position LW G D C RW C LW C S Position D RW D D Position D	77th 94th 111th 1128th 145th 162nd 177th 193rd  Overall 16th 29th 30th 50th 71st 92nd 113th  Overall 4th
2 3 4 5 6 7 <b>Round</b> 3 4 5 6 7 <b>Jake Mi Decembe</b> 8 <b>Ound</b> 3 4 5 6 6 7	Player Don Kozak Dave Hutchison John Dobie Bernie Germain Mike Usitalo Glen Toner  197 Player Russ Walker Jim McCrimmon Dennis Abgrall Blair MacDonald Roly Kimble liford – General Maer 17, 1973 through Player Gary Sargent Brad Winton John Paul Evans Marty Mathews	Position RW D D G LW LW LW 133 Position RW D RW G G nager from May 26, 1977. 14 Position C C C LW	20th 36th 52nd 68th 84th 100th    Overall 38th 54th 70th 86th 102nd    Overall 48th 66th 84th 102nd	5 6 7 8 9 110 111 12    Round 1 2 2 3 4 5 5 6    Round 1 1 1	Player Paul Mancini Doug Keans Don Waddell Rob Mierkalns Rick Scully Brad Thiessen Jim Armstrong Claude Larochelle  197: Player Jay Wells Dean Hopkins Mark Hardy John Gibson Jim Brown Jay McFarlane  198: Player Larry Murphy Jim Fox	Position LW G D C RW C LW C Position D RW D D Position D RW	77th 94th 111th 1128th 145th 162nd 177th 193rd  Overall 16th 29th 30th 50th 71st 92nd 113th  Overall 4th 10th
2 3 4 5 6 7 <b>Round</b> 3 4 5 6 7 <b>Jake Min Bound</b> 3 4 5 6 7 7 <b>Round</b> 3 4 5 6 7 7	Player Don Kozak Dave Hutchison John Dobie Bernie Germain Mike Usitalo Glen Toner  197 Player Russ Walker Jim McCrimmon Dennis Abgrall Blair MacDonald Roly Kimble Liford – General Maer 17, 1973 through 197 Player Gary Sargent Brad Winton John Paul Evans Marty Mathews Harvey Stewart	Position RW D D G LW LW 13 Position RW D RW G G anager from May 26, 1977. 4 Position C C LW G	20th 36th 52nd 68th 84th 100th   Overall 38th 54th 70th 86th 102nd   Overall 48th 66th 84th 102nd 120th 120th 120th 120th 120th 120th 120th 120th 150th 150t	5 6 7 8 9 10 111 12 <b>Round</b> 1 2 2 3 4 5 5 6 <b>Round</b> 1 1 2	Player Paul Mancini Doug Keans Don Waddell Rob Mierkalns Rick Scully Brad Thiessen Jim Armstrong Claude Larochelle 1975 Player Jay Wells Dean Hopkins Mark Hardy John Paul Kelly John Gibson Jim Brown Jay McFarlane 1986 Player Larry Murphy Jim Fox Greg Terrion	Position LW G D C RW C LW C S Position D RW D D D Position D RW LW LW LW	77th 94th 111th 112th 128th 145th 162nd 177th 193rd  Overall 16th 29th 30th 50th 71st 92nd 113th  Overall 4th 10th 10th 33rd
2 3 4 5 6 7 <b>Round</b> 3 4 5 6 7 <b>Jake Mi Decemb</b> 6 7 8 0 1 4 5 6 6 7 8 8	Player Don Kozak Dave Hutchison John Dobie Bernie Germain Mike Usitalo Glen Toner  197 Player Russ Walker Jim McCrimmon Dennis Abgrall Blair MacDonald Roly Kimble 116rd – General Ma er 17, 1973 through Player Gary Sargent Brad Winton John Paul Evans Marty Mathews Harvey Stewart John Held	Position RW D D G LW LW 13 Position RW D RW RW RW RW RY RY G G nager from May 26, 1977. 14 Position C C LW G D D C C LW G D D C C D D C C D D C C D D C D D C D D C D	20th 36th 52nd 68th 84th 100th    Overall 38th 54th 70th 86th 102nd    Overall 48th 66th 84th 102nd 120th 137th	5 6 7 8 9 10 111 12 <b>Round</b> 1 2 2 3 3 4 5 5 6 <b>Round</b> 1 1 2 2 2 2 3 2 4 5 5 6	Player Paul Mancini Doug Keans Don Waddell Rob Mierkalns Rick Scully Brad Thiessen Jim Armstrong Claude Larochelle 1979 Player Jay Wells Dean Hopkins Mark Hardy John Paul Kelly John Gibson Jim Brown Jay McFarlane 1980 Player Larry Murphy Jim Fox Greg Terrion Dave Morrison	Position LW G D C RW C LW C LW C Position D RW D D Position D RW LW RW	77th 94th 111th 128th 145th 162nd 177th 193rd   Overall 16th 29th 30th 50th 13th 92nd 113th   Overall 4th 10th 33rd 4th 33rd 34th
2 3 4 5 6 7 <b>Round</b> 3 4 5 6 7 <b>Jake Mi Decembe</b> 8 0 1 4 5 6 7 8 9 9	Player Don Kozak Dave Hutchison John Dobie Bernie Germain Mike Usitalo Glen Toner  197. Player Russ Walker Jim McCrimmon Dennis Abgrall Blair MacDonald Roly Kimble 11ford – General Ma er 17, 1973 through Player Gary Sargent Brad Winton John Paul Evans Marty Mathews Harvey Stewart John Held Mario Lessard	Position RW D D G LW LW 173 Position RW RW RW RW G G nager from May 26, 1977. 174 Position C C LW G D G G	20th 36th 52nd 68th 84th 100th    Overall 38th 54th 70th 86th 102nd    Overall 48th 66th 84th 102nd 120th 137th 154th	5 6 7 8 9 110 111 12    Round 1 2 2 3 4 4 5 6 6    Round 1 1 2 2 2 3 3 4 5 6 6	Player Paul Mancini Doug Keans Don Waddell Rob Mierkalns Rick Scully Brad Thiessen Jim Armstrong Claude Larochelle  197: Player Jay Wells Dean Hopkins Mark Hardy John Gibson Jim Brown Jay McFarlane  198! Player Larry Murphy Jim Fox Greg Terrion Dave Morrison Steve Bozek	Position LW G D C RW C LW C Position D RW D D Position D RW D D Position D RW LW D D D Position	77th 94th 111th 128th 145th 162nd 177th 193rd   Overall 16th 29th 30th 50th 71st 92nd 113th 10th 33rd 34th 52nd 34th 52nd 34th 52nd 34th 552nd 34th 552nd 34th 552nd 34th 552nd 34th 552nd 55nd 511th 10th 33rd 34th 552nd 52nd 511th 10th 34th 552nd 55nd 55nd 55nd 55nd 55nd 55nd 55n
2 3 4 5 6 7 <b>Round</b> 3 4 5 6 6 7 <b>Jake Mi Decembe</b> 8 0 4 5 6 6 7 8 8 9 10	Player Don Kozak Dave Hutchison John Dobie Bernie Germain Mike Usitalo Glen Toner  197 Player Russ Walker Jim McCrimmon Dennis Abgrall Blair MacDonald Roly Kimbloel elford – General Maer 17, 1973 through 197 Player Gary Sargent Brad Winton John Paul Evans Marty Mathews Harvey Stewart John Held Mario Lessard Derrick Emerson	Position RW D D G LW LW 133 Position RW D RW G G mager from May 26, 1977.  14 Position C C LW G R R R R R R R R R R R R R R R R R R	20th 36th 52nd 68th 84th 100th    Overall 38th 54th 70th 86th 102nd    Overall 48th 66th 84th 102nd 120th 137th 154th 169th	5 6 7 8 9 10 111 12 <b>Round</b> 1 2 2 2 3 4 5 6 <b>Round</b> 1 1 2 2 2 3 4 4 5 4 4 4 4 4 4 4 4 4 4 4 4 4 4 4 4	Player Paul Mancini Doug Keans Don Waddell Rob Mierkalns Rick Scully Brad Thiessen Jim Armstrong Claude Larochelle  197: Player Jay Wells Dean Hopkins Mark Hardy John Paul Kelly John Gibson Jim Brown Jay McFarlane  198: Player Larry Murphy Jim Fox Greg Terrion Dave Morrison Steve Bozek Bernie Nicholls	Position LW G D C RW C LW C S Position D RW D D Position D RW C C C C C C C C C C C C C C C C C C	77th 94th 111th 112th 128th 145th 162nd 177th 193rd  Overall 16th 29th 30th 50th 71st 92nd 113th  Overall 4th 10th 33rd 33rd 34th 52nd 73rd
2 3 4 5 6 7 <b>Round</b> 3 4 5 5 6 7 <b>Jake Min December Round</b> 3 4 5 6 6 7 7 8 9 9 10 11	Player Don Kozak Dave Hutchison John Dobie Bernie Germain Mike Usitalo Glen Toner  197 Player Russ Walker Jim McCrimmon Dennis Abgrall Blair MacDonald Roly Kimble 177, 1973 through Player Gary Sargent Brad Winton John Paul Evans Marty Mathews Harvey Stewart John Held Mario Lessard Derrick Emerson Jacques Locas	Position RW D G LW LW 13 Position RW D RW RW RW RW G G nager from May 26, 1977. 14 Position C C LW G D C C LW G C C C C C C C C C C C C C C C C C C	20th 36th 52nd 68th 84th 100th    Overall 38th 54th 70th 86th 102nd    Overall 48th 66th 84th 102nd 120th 137th 154th 169th 184th	5 6 7 8 9 10 111 12 <b>Round</b> 1 2 2 3 3 4 5 5 6 <b>Round</b> 1 1 2 2 2 3 3 4 5 5 6	Player Paul Mancini Doug Keans Don Waddell Rob Mierkalns Rick Scully Brad Thiessen Jim Armstrong Claude Larochelle 197: Player Jay Wells Dean Hopkins Mark Hardy John Paul Kelly John Gibson Jim Brown Jay McFarlane 198: Player Larry Murphy Jim Fox Greg Terrion Dave Morrison Steve Bozek Bernie Nicholls Alan Graves	Position LW G D C RW C LW C S Position D RW D D D Position D RW LW C L	77th 94th 111th 128th 145th 162nd 177th 193rd   Overall 16th 29th 30th 50th 13th 50th 13th 10th 33rd 4th 12th 12th 12th 14th 14th 14th 152nd 73rd 94th
2 3 4 5 6 7 <b>Round</b> 3 4 5 5 6 7 <b>Jake Mi Decembe</b> 8 9 10 11 12	Player Don Kozak Dave Hutchison John Dobie Bernie Germain Mike Usitalo Glen Toner  197 Player Russ Walker Jim McCrimmon Dennis Abgrall Blair MacDonald Roly Kimble 116rd – General Ma er 17, 1973 through Player Gary Sargent Brad Winton John Paul Evans Marty Mathews Harvey Stewart John Held Mario Lessard Derrick Emerson Jacques Locas Lindsay Thomson	Position RW D D G LW LW LW 133 Position RW D RW G G nager from May 26, 1977. 74 Position C C LW G RW G RW C C C C C C C C C C C C C C C C C C	20th 36th 52nd 68th 84th 100th    Overall 38th 54th 70th 86th 102nd    Overall 48th 66th 84th 102nd 120th 137th 154th 169th 184th 197th 187th 197th	5 6 7 8 9 10 111 12 <b>Round</b> 1 2 2 3 4 5 5 6 <b>Round</b> 1 1 2 2 3 3 4 4 5 5 6 6	Player Paul Mancini Doug Keans Don Waddell Rob Mierkalns Rick Scully Brad Thiessen Jim Armstrong Claude Larochelle  197: Player Jay Wells Dean Hopkins Mark Hardy John Gibson Jim Brown Jay McFarlane  198! Player Larry Murphy Jim Fox Greg Terrion Dave Morrison Steve Bozek Bernie Nicholls Alan Graves Darren Eliot	Position LW G D C RW C LW C D Position D RW D D Position D RW LW D D D C Position C RW C C C C C C C C C C C C C C C C C	77th 94th 111th 128th 145th 162nd 177th 193rd   Overall 16th 29th 30th 50th 71st 92nd 113th   Overall 4th 10th 33rd 34th 52nd 73rd 94th 115th 115th
2 3 4 5 6 7 <b>Round</b> 3 4 5 5 6 7 <b>Jake Min December Round</b> 3 4 5 6 6 7 7 8 9 9 11 11	Player Don Kozak Dave Hutchison John Dobie Bernie Germain Mike Usitalo Glen Toner  197. Player Russ Walker Jim McCrimmon Dennis Abgrall Blair MacDonald Roly Kimble Liford – General Maer 17, 1973 through Gary Sargent Brad Winton John Paul Evans Marty Mathews Harvey Stewart John Held Mario Lessard Derrick Emerson Jacques Locas Lindsay Thomson Craig Brickley	Position RW D G LW LW 13 Position RW D RW RW RW RW G G nager from May 26, 1977. 14 Position C C LW G D C C LW G C C C C C C C C C C C C C C C C C C	20th 36th 52nd 68th 84th 100th    Overall 38th 54th 70th 86th 102nd    Overall 48th 66th 84th 102nd 120th 137th 154th 169th 184th	5 6 7 8 9 10 111 12 <b>Round</b> 1 2 2 3 3 4 5 5 6 <b>Round</b> 1 1 2 2 2 3 3 4 5 5 6	Player Paul Mancini Doug Keans Don Waddell Rob Mierkalns Rick Scully Brad Thiessen Jim Armstrong Claude Larochelle  1979 Player Jay Wells Dean Hopkins Mark Hardy John Paul Kelly John Gibson Jim Brown Jay McFarlane  1986 Player Larry Murphy Jim Fox Greg Terrion Dave Morrison Steve Bozek Bernie Nicholls Alan Graves Darren Eliot Mike O'Connor	Position LW G D C RW C LW C S Position D RW D D Position D RW LW C LW C LW C D D D C RW C D D D C C C C C C C C C C C C C C C	77th 94th 111th 1128th 145th 162nd 177th 193rd  Overall 16th 29th 30th 50th 71st 92nd 113th  Overall 4th 10th 33rd 34th 52nd 73rd 94th 115th 115th
2 3 4 5 6 7 <b>Round</b> 3 4 5 6 6 7 <b>Jake Mi Decemb</b> 6 7 <b>Round</b> 3 4 5 6 6 7 8 9 10 11 12 13	Player Don Kozak Dave Hutchison John Dobie Bernie Germain Mike Usitalo Glen Toner  197 Player Russ Walker Jim McCrimmon Dennis Abgrall Blair MacDonald Roly Kimble 116rd – General Ma er 17, 1973 through Player Gary Sargent Brad Winton John Paul Evans Marty Mathews Harvey Stewart John Held Mario Lessard Derrick Emerson Jacques Locas Lindsay Thomson	Position RW D D G LW LW 133 Position RW D RW G G mager from May 26, 1977.  14 Position C C LW G RW C C C C C C C C C C C C C C C C C C	20th 36th 52nd 68th 84th 100th    Overall 38th 54th 70th 86th 102nd    Overall 48th 66th 84th 102nd 120th 137th 154th 169th 184th 197th 207th	5 6 7 8 9 10 111 12 PRound 1 2 2 2 3 4 4 5 6 PRound 1 1 2 2 2 3 4 4 5 6 6 7 7	Player Paul Mancini Doug Keans Don Waddell Rob Mierkalns Rick Scully Brad Thiessen Jim Armstrong Claude Larochelle  197: Player Jay Wells Dean Hopkins Mark Hardy John Gibson Jim Brown Jay McFarlane  198! Player Larry Murphy Jim Fox Greg Terrion Dave Morrison Steve Bozek Bernie Nicholls Alan Graves Darren Eliot	Position LW G D C RW C LW C D Position D RW D D Position D RW LW D D D C Position C RW C C C C C C C C C C C C C C C C C	77th 94th 111th 128th 145th 162nd 177th 193rd   Overall 16th 29th 30th 50th 71st 92nd 113th   Overall 4th 10th 33rd 34th 52nd 73rd 94th 115th 115th
2 3 4 5 6 7 <b>Round</b> 3 4 5 6 6 7 <b>Jake Mi Decemb</b> 6 7 <b>Round</b> 3 4 5 6 6 7 8 9 10 11 12 13	Player Don Kozak Dave Hutchison John Dobie Bernie Germain Mike Usitalo Glen Toner  197. Player Russ Walker Jim McCrimmon Dennis Abgrall Blair MacDonald Roly Kimble Liford – General Maer 17, 1973 through Gary Sargent Brad Winton John Paul Evans Marty Mathews Harvey Stewart John Held Mario Lessard Derrick Emerson Jacques Locas Lindsay Thomson Craig Brickley	Position RW D D G LW LW 133 Position RW D RW G G mager from May 26, 1977.  14 Position C C LW G RW C C C C C C C C C C C C C C C C C C	20th 36th 52nd 68th 84th 100th    Overall 38th 54th 70th 86th 102nd    Overall 48th 66th 84th 102nd 120th 137th 154th 169th 184th 197th 207th	5 6 7 8 9 10 111 12    Round 1 2 2 3 3 4 5 5 6 6 7 7 8 8	Player Paul Mancini Doug Keans Don Waddell Rob Mierkalns Rick Scully Brad Thiessen Jim Armstrong Claude Larochelle 1979 Player Jay Wells Dean Hopkins Mark Hardy John Paul Kelly John Gibson Jim Brown Jay McFarlane 1980 Player Larry Murphy Jim Fox Greg Terrion Dave Morrison Steve Bozek Bernie Nicholls Alan Graves Darren Eliot Mike O'Connor Billy O'Dwyer	Position LW G D C RW C LW C S Position D RW D D D Position D RW LW LW C LW C C C C C C C C C C C C C C	77th 94th 111th 128th 145th 162nd 177th 193rd 16th 29th 30th 50th 113th 10th 33rd 4th 10th 33rd 4th 157th 135th 135th 135th 135th 135th 135th 135th 157th

D d	1981		011	D	198	_	0
Round	Player	Position	Overall	Round	Player	Position	Overall
1	Doug Smith	C D	2nd 39th	1	Jimmy Carson	C D	2nd
2 4	Dean Kennedy	C	39th 81st	3 4	Denis Larocque	LW	44th 65th
6	Marty Dallman Brad Thompson	D	123rd	5	Sylvain Couturier Brian Ferreira	LW	86th
7	Craig Hurley	D	1231d 134th	6	Robb Stauber	G	107th
7	Peter Sawkins	D	134th	7	Sean Krakiwsky	RW	107th
8	Dan Brennan	LW	165th	8	Rene Chapdelaine	D	149th
9	Al Tuer	D	186th	9	Trevor Pochipinski	D	170th
10	Jeff Baikie	LW	207th	10	Paul Kelly	D	191st
10			207111	11	Russ Mann	D	212th
	1982			12	Brian Hayton	LW	233rd
Round	Player	Position	Overall	'-			20010
2	Mike Heidt	D	27th	l	198	-	
3	Steve Seguin	W	48th	Round	Player	Position	Overall
4	Dave Gans	С	64th	1	Wayne McBean	D	4th
4	Dave Ross	G	82nd	2	Mark Fitzpatrick	G	27th
5	Darcy Roy	LW	90th	3	Ross Wilson	RW	43rd
5 7	Ulf Isaksson	LW	95th	5	Mike Vukonich	C	90th
8	Victor Nechayev Peter Helander	C D	132nd 153rd	6 7	Greg Batters	RW LW	111th 132nd
9	Dave Chartier	D	174th	9	Kyosti Karjalainen Jeff Gawlicki	LW	132na 174th
10	John Franzosa	G	174th 195th	10	John Preston	C	174th 195th
10	Ray Shero	LW	216th	11	Rostislav Vlach	RW	216th
12	Mats Ullander	RW	237th	12	Mikael Lindholm	C	237th
12			23/111	12			23/111
D d	1983	Position	Overall	Dd	198	<b>B</b> Position	Overall
Round 3	<b>Player</b> Bruce Shoebottom	D	47th	Round 1	Player Martin Gelinas	LW	7th
4	Guy Benoit	C	47th	2	Paul Holden	D	28th
5	Bob LaForest	RW	87th	3	John Van Kessel	RW	49th
5	Garry Galley	D	100th	4	Rob Blake	D	70th
6	Dave Lundmark	D	107th	5	Jeff Robison	D	91st
6	Kevin Stevens	Č	108th	6	Micah Aivazoff	Č	109th
7	Tim Burgess	D	127th	6	Robert Larsson	D	112th
8	Ken Hammond	D	147th	7	Jeff Kruesel	Ğ	133rd
9	Bruce Fishback	C	167th	8	Timo Peltomaa	RW	154th
10	Thomas Ahlen	D	187th	9	Jim Larkin	LW	175th
11	Jan Blaha	RW	207th	10	Brad Hyatt	D	196th
12	Chad Johnson	С	227th	11	Doug Laprade	RW	217th
Pogio V	/achon – General Man	ngon from		12	Joe Flanagan	С	238th
	y 30, 1984 through Ju				198	9	
	1984			Round	Player	Position	Overall
Round	Player	Position	Overall	2	Brent Thompson	D	39th
1	Craig Redmond	D	6th	4	Jim Maher	D	81st
2	Brian Wilks	С	24th	5	Eric Ricard	D	102nd
3	John English	D	48th	5	Thomas Newman	G	103rd
4	Tom Glavine	С	69th	6 7	Daniel Rydmark	C	123rd
5	David Grannis	RW	87th	8	Ted Kramer	RW RW	144th 165th
6	Greg Strome	G	108th	9	Sean Whyte Jim Giacin	LW	182nd
7	Timothy Hanley	С	129th	9	Martin Maskarinec	D	186th
8	Shannon Deegan	С	150th	10	Jim Hiller	RW	207th
9	Luc Robitaille	LW	171st	11	Steve Jacques	D	228th
10	Jeff Crossman	С	191st	12	Kevin Sneddon	D	249th
11	Paul Kenny	G	212th	12		_	247111
12	Brian Martin	С	232nd	Round	199 Player	U Position	Overall
Decre d	1985 Diagram		0"	1	Darryl Sydor	D	7th
Round 1	<b>Player</b> Craig Duncanson	Position LW	<b>Overall</b> 9th	2	Brandy Semchuk	RW	28th
1	Dan Gratton	C	9th 10th	3	Bob Berg	LW	49th
2	Par Edlund	RW	30th	5	Dave Goverde	G	91st
4	Perry Florio	D	72nd	6	Erik Andersson	С	112th
5	Petr Prajsler	D	93rd	7	Robert Lang	С	133rd
7	Tim Flanagan	RW	135th	8	Dean Hulett	RW	154th
8	John Hyduke	G	156th	9	Dennis LeBlanc	C	175th
9	Steve Horner	RW	177th	10	Patrik Ross	RW	196th
11	Trent Ciprick	RW	219th	11	Kevin White	С	217th
12	Marian Horvath	LW	240th	12	Troy Mohns	D	238th

	IIIAG2 WPI	1 1141	C AIVIA	HEU	n DNAFI	ruoid	ES
	1991			1	1996	5	
Round	Player	Position	Overall	Round	Player	Position	Overall
2	Guy Leveque	С	42nd	2	Josh Green	LW	30th
4	Keith Redmond	LW	79th	2	Marian Cisar	RW	37th
4	Alexei Zhitnik	D	81st	3	Greg Phillips	C/RW	57th
5	Pauli Jaks	G	108th	4	Mikael Simons	C/RW	84th
6	Brett Seguin	С	130th	4	Eric Belanger	С	96th
7	Kelly Fairchild	С	152nd	5	Jesse Black	D	120th
9	Craig Brown	G	196th	5	Peter Hogan	D	123rd
10	Mattias Olsson	D	218th	8	Stephen Valiquette	G	190th
11	Andre Bouliane	G	240th	8	Kai Nurminen	LW	193rd
12	Michael Gaul	D	262nd	9	Sebastien Simard	LW	219th
	1992			Dave T	aylor – General Mana	ger from	
Round	Player	Position	Overall		2, 1997 through April		
2	Justin Hocking	D	39th		1997	7	
3	Sandy Allan	G	63rd	Round	Player	Position	Overall
4	Kevin Brown	RW	87th	1	Olli Jokinen	С	3rd
5	Jeff Shevalier	LW	111th	1	Matt Zultek	Č	15th
6	Raymond "Rem" Murray	C/LW	135th	2	Scott Barney	Č	29th
9	Magnus Wernblom	LW	207th	4	Joe Corvo	D	83rd
10	Ryan Pisiak	RW	231st	4	Sean Blanchard	D	99th
11	Jukka Tiilikainen	LW	255th	6	Richard Seeley	D	137th
				6	Jeff Katcher	D	150th
	verley – General Man			8	Jay Kopischke	LW	193rd
June 25	i, 1992 through May 1	8, 1994.		9	Konrad Brand	D	220th
	1993			7		_	220111
Round	Player	Position	Overall		1998		
2	Shayne Toporowski	RW	42nd	Round	Player	Position	Overall
3	Jeff Mitchell	RW	68th	1	Mathieu Biron	D	21st
4	Bob Wren	С	94th	2	Justin Papineau	С	46th
5	Frederick Beaubien	G	105th	3	Alexey Volkov	G	76th
5	Jason Saal	G	117th	4	Kip Brennan	LW	103rd
6	Jere Karalahti	D	146th	5	Joe Rullier	D	133rd
7	Justin Martin	RW	172nd	6	Tomas Zizka	D	163rd
8	Travis Dillabough	С	198th	7	Tommi Hannus	С	190th
9	Martin Strbak	D	224th	8	Jim Henkel	С	217th
10	Kimmo Timonen	D	250th	9	Matthew Yeats	G	248th
11	Patrick Howald	LW	276th		1999	)	
Sam Ma	:Master – General Ma	nager from		Round	Player	Position	Overall
	, 1994 through April 2			2	Andrei Shefer	LW	43rd
mug 2-				3	Jason Crain	D	74th
	1994			3	Frantisek Kaberle	D	76th
Round	Player	Position	Overall	3	Cory Campbell	G	92nd
1	Jamie Storr	G	7th	4	Brian McGrattan	RW	104th
2	Matt Johnson	LW	33rd	4	Daniel Johansson	С	125th
3	Vitali Yachmenev	RW	59th	5	Jean-Francois Nogu	es G	133rd
5	Chris Schmidt	С	111th	7	Kevin Baker	RW	193rd
7	Luc Gagne	RW	163rd	8	George Parros	RW	222nd
8	Andrew Dale	С	189th	9	Noah Clarke	LW	250th
9	Jan Nemecek	D	215th		2000		
10	Sergei Shalomai	LW	241st	Round	Player	Position .	Overall
	1995			noullu 1	Alexander Frolov	LW	20th
Round	Player	Position	Overall	2	Andreas Lilia	D	54th
1	Aki Berg	D	3rd	3	Yanick Lehoux	Č	86th
2	Donald MacLean	С	33rd	4	Lubomir Visnovsky	D	118th
2	Pavel Rosa	RW	50th	5	Nathan Marsters	G	165th
3	Vladimir Tsyplakov	LW	59th	7	Evgeny Federov	C	201st
5	Jason Morgan	С	118th	7	Tim Eriksson	C	2013t
6	Igor Melyakov	LW	137th	7	Craig Olynick	D	218th
7	Benoit Larose	D	157th	8	Dan Welch	RW	245th
7	Juha Vuorivirta	С	163rd	8	Flavien Conne	C	250th
9	Brian Stewart	D	215th	9	Carl Grahn	G	282nd
				'	Carr Orailli	J	202110

١	2001				ombardi – General Man
Round	Player	Position	Overall	Aprii 2	1, 2006 through April 10
1	Jens Karlsson	RW	18th		2006
1	David Steckel	С	30th	Round	Player I
2 2	Michael Cammalleri	C C	49th	1	Jonathan Bernier
	Jaroslav Bednar		51st	1	Trevor Lewis
3	Henrik Juntunen	RW	83rd	2	Joe Ryan
4	Richard Petiot	D	116th	3	Jeff Zatkoff
5	Terry Denike	G	152nd	3	Bud Holloway
5	Tuukka Mantyla	D	153rd	4	Niclas Andersen
7	Cristobal Huet	G	214th	5	David Meckler
8	Mike Gabinet	D	237th 277th	5	Martin Nolet
9	Sebastien Laplante	G	2//tn	6	Constantin Braun
Round	2002 Player	Position	Overall	D d	2007 Plauer
1	Denis Grebeshkov	D	18th	Round	r lugui
2	Sergei Anshakov	LW	50th	1	Thomas Hickey
3	Petr Kanko	RW	66th	2	Oscar Moller
4	Aaron Rome	D	104th	2	Wayne Simmonds
4	Mark Rooneem	LW	115th	3 4	Bryan Cameron
5	Greg Hogeboom	RW	152nd	4 4	Alec Martinez
5	Joel Andresen	D	157th		Dwight King
6	Ryan Murphy	RW	185th	5	Linden Rowat
7	Mikhail Lyubushin	D	215th	5	Joshua Turnbull
8	Tuukka Pulliainen	C/W	248th	7 7	Josh Kidd
9	Connor James	C/W	279th	/	Matt Fillier
	2003			Round	2008 Player I
Round	Player	Position	Overall	1	Drew Doughty
1	Dustin Brown	RW	13th	1	Colten Teubert
1	Brian Boyle	С	26th	2	Slava Voynov
1	Jeff Tambellini	LW	27th	3	Robert Czarnik
2	Konstantin Pushkare	/ C	44th	3	Andrew Campbell
3	Ryan Munce	G	82nd	3	Geordie Wudrick
5	Brady Murray	С	152nd	5	Andrei Loktionov
6	Esa Pirnes	С	174th	6	Justin Azevedo
8	Matt Zaba	G	231st	7	Garrett Roe
8	Mike Sullivan	С	244th	'	
9	Martin Guerin	С	274th	l	2009
	2004			Round	Player I
Round	Player	Position	Overall	1 2	Brayden Schenn
1	Lauri Tukonen	RW	11th		Kyle Clifford
3					
	Paul Baier	D	95th	3	Nicolas Deslauriers
4	Paul Baier Ned Lukacevic	D LW	95th 110th	4	Jean-Francois Berube
		_		4 4	Jean-Francois Berube Linden Vey
4	Ned Lukacevic	LW	110th	4 4 5	Jean-Francois Berube Linden Vey David Kolomatis
4 5	Ned Lukacevic Eric Neilson	LW LW	110th 143rd	4 4 5 6	Jean-Francois Berube Linden Vey David Kolomatis Michael Pelech
4 5 6	Ned Lukacevic Eric Neilson Scott Parse	LW LW C	110th 143rd 174th	4 4 5 6 6	Jean-Francois Berube Linden Vey David Kolomatis Michael Pelech Brandon Kozun
4 5 6 7	Ned Lukacevic Eric Neilson Scott Parse Mike Curry	LW LW C RW	110th 143rd 174th 205th	4 4 5 6 6 7	Jean-Francois Berube Linden Vey David Kolomatis Michael Pelech Brandon Kozun Jordan Nolan
4 5 6 7 7	Ned Lukacevic Eric Neilson Scott Parse Mike Curry Daniel Taylor	LW LW C RW G	110th 143rd 174th 205th 221st	4 4 5 6 6	Jean-Francois Berube Linden Vey David Kolomatis Michael Pelech Brandon Kozun Jordan Nolan Nic Dowd
4 5 6 7 7 8	Ned Lukacevic Eric Neilson Scott Parse Mike Curry Daniel Taylor Yutaka Fukufuji	LW LW C RW G G	110th 143rd 174th 205th 221st 238th	4 4 5 6 6 7 7	Jean-Francois Berube Linden Vey David Kolomatis Michael Pelech Brandon Kozun Jordan Nolan Nic Dowd
4 5 6 7 7 8	Ned Lukacevic Eric Neilson Scott Parse Mike Curry Daniel Taylor Yutaka Fukufuji Valtteri Tenkanen	LW LW C RW G G	110th 143rd 174th 205th 221st 238th	4 4 5 6 6 7 7 <b>Round</b>	Jean-Francois Berube Linden Vey David Kolomatis Michael Pelech Brandon Kozun Jordan Nolan Nic Dowd
4 5 6 7 7 8 9 <b>Round</b>	Ned Lukacevic Eric Neilson Scott Parse Mike Curry Daniel Taylor Yutaka Fukufuji Valtteri Tenkanen 2005 Player Anze Kopitar	LW LW C RW G C C Position	110th 143rd 174th 205th 221st 238th 264th <b>Overall</b> 11th	4 4 5 6 6 7 7 <b>Round</b>	Jean-Francois Berube Linden Vey David Kolomatis Michael Pelech Brandon Kozun Jordan Nolan Nic Dowd  2010  Player Derek Forbort
4 5 6 7 7 8 9 <b>Round</b> 1 2	Ned Lukacevic Eric Neilson Scott Parse Mike Curry Daniel Taylor Yutaka Fukufuji Valtteri Tenkanen 2005 Player	LW LW C RW G G C	110th 143rd 174th 205th 221st 238th 264th	4 4 5 6 6 7 7 <b>Round</b> 1 2	Jean-Francois Berube Linden Vey David Kolomatis Michael Pelech Brandon Kozun Jordan Nolan Nic Dowd  2010 Player Derek Forbort Tyler Toffoli
4 5 6 7 7 8 9 <b>Round</b> 1 2 2	Ned Lukacevic Eric Neilson Scott Parse Mike Curry Daniel Taylor Yutaka Fukufuji Valtteri Tenkanen 2005 Player Anze Kopitar	LW LW C RW G C C Position	110th 143rd 174th 205th 221st 238th 264th <b>Overall</b> 11th	4 4 5 6 6 7 7 <b>Round</b> 1 2 3	Jean-Francois Berube Linden Vey David Kolomatis Michael Pelech Brandon Kozun Jordan Nolan Nic Dowd 2010 Player Derek Forbort Tyler Toffoli Jordan Weal
4 5 6 7 7 8 9 <b>Round</b> 1 2 2 2	Ned Lukacevic Eric Neilson Scott Parse Mike Curry Daniel Taylor Yutaka Fukufuji Valtteri Tenkanen <b>2005</b> Player Anze Kopitar Dany Roussin	LW LW C RW G G C Position C LW D	110th 143rd 174th 205th 221st 238th 264th <b>Overall</b> 11th 50th 60th 72nd	4 4 5 6 6 7 7 <b>Round</b> 1 2 3 5	Jean-Francois Berube Linden Vey David Kolomatis Michael Pelech Brandon Kozun Jordan Nolan Nic Dowd  Player Derek Forbort Tyler Toffoli Jordan Weal Kevin Gravel
4 5 6 7 7 8 9 <b>Round</b> 1 2 2 3 5	Ned Lukacevic Eric Neilson Scott Parse Mike Curry Daniel Taylor Yutaka Fukufuji Valtteri Tenkanen <b>2005</b> <b>Player</b> <b>Anze Kopitar</b> Dany Roussin T.J. Fast Jonathan Quick Patrik Hersley	LW LW C RW G C C Position C LW D G D	110th 143rd 174th 205th 221st 238th 264th <b>Overall</b> 11th 50th 60th 72nd 139th	4 4 5 6 6 7 7 <b>Round</b> 1 2 3	Jean-Francois Berube Linden Vey David Kolomatis Michael Pelech Brandon Kozun Jordan Nolan Nic Dowd  2010  Player Derek Forbort Tyler Toffoli Jordan Weal Kevin Gravel Maxim Kitsyn
4 5 6 7 7 8 9 <b>Round</b> 1 2 2 3 5 6	Ned Lukacevic Eric Neilson Scott Parse Mike Curry Daniel Taylor Yutaka Fukufuji Valtteri Tenkanen 2005 Player Anze Kopitar Dany Roussin T.J. Fast Jonathan Quick Patrik Hersley Ryan McGinnis	LW LW C RW G G C C Position C LW D G D	110th 143rd 174th 205th 221st 238th 264th  Overall 11th 50th 60th 72nd 139th 184th	4 4 5 6 6 7 7 <b>Round</b> 1 2 3 5 6	Jean-Francois Berube Linden Vey David Kolomatis Michael Pelech Brandon Kozun Jordan Nolan Nic Dowd  2010 Player Derek Forbort Tyler Toffoli Jordan Weal Kevin Gravel Maxim Kitsyn
4 5 6 7 7 8 9 <b>Round</b> 1 2 2 3 5 6 7	Ned Lukacevic Eric Neilson Scott Parse Mike Curry Daniel Taylor Yutaka Fukufuji Valtrei Tenkanen <b>2005</b> <b>Player</b> <b>Anze Kopitar</b> Dany Roussin T.J. Fast Jonathan Quick Patrik Hersley Ryan McGinnis Josh Meyers	LW LW C RW G G C Position C LW D G D D	110th 143rd 174th 205th 221st 238th 264th  Overall 11th 50th 60th 72nd 139th 184th 206th	4 4 5 6 6 7 7 <b>Round</b> 1 2 3 5 6	Jean-Francois Berube Linden Vey David Kolomatis Michael Pelech Brandon Kozun Jordan Nolan Nic Dowd 2010 Player Derek Forbort Tyler Toffoli Jordan Weal Kevin Gravel Maxim Kitsyn
4 5 6 7 7 8 9 <b>Round</b> 1 2 2 3 5 6	Ned Lukacevic Eric Neilson Scott Parse Mike Curry Daniel Taylor Yutaka Fukufuji Valtteri Tenkanen 2005 Player Anze Kopitar Dany Roussin T.J. Fast Jonathan Quick Patrik Hersley Ryan McGinnis	LW LW C RW G G C C Position C LW D G D	110th 143rd 174th 205th 221st 238th 264th  Overall 11th 50th 60th 72nd 139th 184th	4 4 5 6 6 7 7 <b>Round</b> 1 2 3 5 6	Jean-Francois Berube Linden Vey David Kolomatis Michael Pelech Brandon Kozun Jordan Nolan Nic Dowd  2010 Player Derek Forbort Tyler Toffoli Jordan Weal Kevin Gravel Maxim Kitsyn  Player Christopher Gibson
4 5 6 7 7 8 9 <b>Round</b> 1 2 2 3 5 6 7	Ned Lukacevic Eric Neilson Scott Parse Mike Curry Daniel Taylor Yutaka Fukufuji Valtrei Tenkanen <b>2005</b> <b>Player</b> <b>Anze Kopitar</b> Dany Roussin T.J. Fast Jonathan Quick Patrik Hersley Ryan McGinnis Josh Meyers	LW LW C RW G G C Position C LW D G D D	110th 143rd 174th 205th 221st 238th 264th  Overall 11th 50th 60th 72nd 139th 184th 206th	4 4 5 6 6 7 7 <b>Round</b> 1 2 3 5 6 <b>Round</b> 2 3	Jean-Francois Berube Linden Vey David Kolomatis Michael Pelech Brandon Kozun Jordan Nolan Nic Dowd  Player Derek Forbort Tyler Toffoli Jordan Weal Kevin Gravel Maxim Kitsyn  Player Christopher Gibson Andy Andreoff
4 5 6 7 7 8 9 <b>Round</b> 1 2 2 3 5 6 7	Ned Lukacevic Eric Neilson Scott Parse Mike Curry Daniel Taylor Yutaka Fukufuji Valtrei Tenkanen <b>2005</b> <b>Player</b> <b>Anze Kopitar</b> Dany Roussin T.J. Fast Jonathan Quick Patrik Hersley Ryan McGinnis Josh Meyers	LW LW C RW G G C Position C LW D G D D	110th 143rd 174th 205th 221st 238th 264th  Overall 11th 50th 60th 72nd 139th 184th 206th	4 4 5 6 6 7 7 <b>Round</b> 1 2 3 5 6 6 <b>Round</b> 2 3 3 5	Jean-Francois Berube Linden Vey David Kolomatis Michael Pelech Brandon Kozun Jordan Nolan Nic Dowd  Player Derek Forbort Tyler Toffoli Jordan Weal Kevin Gravel Maxim Kitsyn  Player Christopher Gibson Andy Andreoff Nick Shore
4 5 6 7 7 8 9 <b>Round</b> 1 2 2 3 5 6 7	Ned Lukacevic Eric Neilson Scott Parse Mike Curry Daniel Taylor Yutaka Fukufuji Valtrei Tenkanen <b>2005</b> <b>Player</b> <b>Anze Kopitar</b> Dany Roussin T.J. Fast Jonathan Quick Patrik Hersley Ryan McGinnis Josh Meyers	LW LW C RW G G C Position C LW D G D D	110th 143rd 174th 205th 221st 238th 264th  Overall 11th 50th 60th 72nd 139th 184th 206th	4 4 5 6 6 7 7 <b>Round</b> 1 2 3 5 6 <b>Round</b> 2 3 3 5	Jean-Francois Berube Linden Vey David Kolomatis Michael Pelech Brandon Kozun Jordan Nolan Nic Dowd  Player Derek Forbort Tyler Toffoli Jordan Weal Kevin Gravel Maxim Kitsyn  Player Christopher Gibson Andy Andreoff Nick Shore Michael Mersch
4 5 6 7 7 8 9 <b>Round</b> 1 2 2 3 5 6 7	Ned Lukacevic Eric Neilson Scott Parse Mike Curry Daniel Taylor Yutaka Fukufuji Valtrei Tenkanen <b>2005</b> <b>Player</b> <b>Anze Kopitar</b> Dany Roussin T.J. Fast Jonathan Quick Patrik Hersley Ryan McGinnis Josh Meyers	LW LW C RW G G C Position C LW D G D D	110th 143rd 174th 205th 221st 238th 264th  Overall 11th 50th 60th 72nd 139th 184th 206th	4 4 5 6 6 7 7 <b>Round</b> 1 2 3 5 6 6 <b>Round</b> 2 3 3 5	Jean-Francois Berube Linden Vey David Kolomatis Michael Pelech Brandon Kozun Jordan Nolan Nic Dowd  Player Derek Forbort Tyler Toffoli Jordan Weal Kevin Gravel Maxim Kitsyn  Player Christopher Gibson Andy Andreoff Nick Shore

	ombardi — General Ma 1, 2006 through April		
	200	6	
Round	Player	Position	Overall
1	Jonathan Bernier	G	11th
1	Trevor Lewis	С	17th
2	Joe Ryan	D	48th
3	Jeff Zatkoff	G	74th
3	Bud Holloway	C/RW	86th
4	Niclas Andersen	D	114th
5	David Meckler	С	134th
5	Martin Nolet	D	144th
6	Constantin Braun	LW	164th
	200	7	
Round	Player	Position	Overall
1	Thomas Hickey	D	4th
2	Oscar Moller	C	52nd
2	Wayne Simmonds	RW	61st
3	Bryan Cameron	C/RW	82nd
4	Alec Martinez	D	95th
4	Dwight King	C/LW	109th
5	Linden Rowat	G	124th
5	Joshua Turnbull	С	137th
7	Josh Kidd	D	184th
7	Matt Fillier	C/LW	188th
	200		
Round	Player	Position	Overall
1	Drew Doughty	D	2nd
1	Colten Teubert	D	13th
2	Slava Voynov	D	32nd
3	Robert Czarnik	С	63rd
3	Andrew Campbell	D	74th
3	Geordie Wudrick	LW	88th
5	Andrei Loktionov	С	123rd
6	Justin Azevedo	C C	153rd
7	Garrett Roe	LW	183rd
	2009	9	
Round	Player	Position	Overall
1	Brayden Schenn	С	5th
2	Kyle Clifford	LW	35th
3	Nicolas Deslauriers	D	84th
4	Jean-Francois Beruk	oe G	95th
4	Linden Vey	RW	96th
5	David Kolomatis	D	126th
6	Michael Pelech	C/LW	156th
	Brandon Kozun	RW	179th
6 7	Jordan Nolan	C	186th
7	Nic Dowd	C	198th
/			196th
Round	<b>201</b> 0 Player	) Position	Overall
1	Derek Forbort	D	15th
2	Tyler Toffoli	C	47th
		C	
3 5	Jordan Weal	D	70th 148th
6	Kevin Gravel Maxim Kitsyn	LW	158th
0	201		130111
Round	Player	l Position	Overall
2	Christopher Gibson	G	49th
3	Andy Andreoff	C	80th
	Allal Chara	C	
3 4	Nick Shore		82nd
	Michael Mersch	LW	110th
5	Joel Lowry	LW	140th

200th

LW

	201			ı	2019		
Round	Player	2 Position	Overall	Dound		-	Overall
noullu 1	Tanner Pearson	LW	30th	Round	Player	Position	Overall
4		LW	121st	1	Alex Turcotte	F	5th
5	Nikolay Prokhorkin	D		1	Tobias Bjornfot	D	22nd
	Colin Miller	_	151st	2	Arthur Kaliyev	F	33rd
6	Tomas Hyka	RW	171st	2	Samuel Fagemo	F	50th
6	Paul LaDue	D	181st	3	Lukas Parik	G	87th
7	Nick Ebert	D	211th	4	Jordan Spence	D	95th
	2013	3		4	Kim Nousiainen	D	119th
Round	Player	Position	Overall	6	Braden Doyle	D	157th
2	Valentin Zykov	LW	37th	7	Andre Lee	F	188th
4	Justin Auger	RW	103rd		2020	1	
4	Hudson Fasching	RW	118th	Round	Player	Position	Overall
5	Patrik Bartosak	G	146th	1	Quinton Byfield	F	2nd
5	Jonny Brodzinski	Č	148th	2	Helge Grans	D	35th
6	Zachary Leslie	D	178th	2	Brock Faber	D	45th
7	Dominik Kubalik	LW	191st	3		F	45th 66th
/			19150		Kasper Simontaival	F	
	2014	ŀ		3	Alex Laferriere		83rd
Round	Player	Position	Overall	4	Juho Markkanen	G	112th
1	Adrian Kempe	LW	29th	5	Martin Chromiak	F	128th
2	Roland McKeown	D	50th	5	Ben Meehan	D	140th
2	Alex Lintuniemi	D	60th	7	Aatu Jamsen	F	190th
3	Michael Amadio	Č	90th		202	1	
4	Steven Johnson	D	120th	Round	Player	Position	Overall
5	Alec Dillon	G	150th	nouna	riagai	FUSICION	Overall
				1	Brandt Clarke	D	8th
6	Jake Marchment	С	157th	2	Francesco Pinelli	F	42nd
6	Matthew Mistele	LW	180th	2	Samuel Helenius	F	59th
7	Spencer Watson	RW	209th	3	Kirill Kirsanov	F	84th
7	Jacob Middleton	D	210th	3			04111
	201	5			2022	_	
Round	Player	Position	Overall	Round	Player	Position	Overall
2	Erik Cernak	D	43rd	2	Jack Hughes	F	51st
3	Alexander Dergachy	/OV C	74th	4	Kenny Connors	F	103rd
4	Austin Wagner	LW	99th	4	Angus Booth	D	116th
5	Matt Schmalz	RW	134th	5	Otto Salin	D	148th
7	Chaz Reddekopp	D	187th	6	Jared Wright	F	169th
7		D	194th	6	Jack Sparkes	D	180th
/	Matt Roy	_	194th	7	Kaleb Lawrence	F	215th
	2010	5			2023	7	
Round	Player	Position	Overall	Round		Position	Overall
2	Kale Clague	D	51st		Player		
4	Jacob Moverare	D	112th	2	Jakub Dvorak	D	54th
5	Michael Eyssimont	С	142nd	3	Koehn Ziemmer	F	78th
7	Jacob Friend	D	202nd	4	Hampton Slukynsky	G	118th
•	oucos i ilona		202.10	5	Matthew Mania	D	150th
D-1 DI-				6	Ryan Conmy	F	182nd
	ike – General Manage	r from					
Mprii it	), 2017 to present.				2024	1	
	2017			Round	Player	Position	Overall
Round	Player	Position	Overall	1	Liam Greentree	F	26th
1	Gabriel Vilardi	С	11th	2	Carter George	Ğ	57th
2	Jaret Anderson-Do	lan C	41st	6	Jared Woolley	Ď	164th
3	Matt Villalta	G	72nd	7	James Reeder	F	198th
4	Michael Anderson	D	103rd	1		•	
4	Markus Phillips	D	118th				
5	Cole Hults	D	134th	The King	s hosted the 2010 NHL Er	ntry Draft at ST	APLES Center.
_	Draka Bumaha	C	120+6				

Player

Drake Rymsha

Rasmus Kupari

Bulat Shafigullin

Johan Sodergran

Akil Thomas

Aidan Dudas

David Hrenak

Jacob Ingham

5

1

2

3

4

5

6

6

Round

С

**Position** 

F

F

F

F

G

F

G

2018

138th

Overall

20th

51st

82nd

113th

144th

165th

175th

### THE BANNERS


Seven all-time Kings skaters have received the ultimate honor by having their names displayed high above the ice at Crypto.com Arena.

Here are those we honor.

#30

Rogie Vachon (1971-78) JERSEY RETIRED ON FEBRUARY 14, 1985





Marcel Dionne (1975-87)
JERSEY RETIRED ON NOVEMBER 8, 1990

#16

#18

**Dave Taylor** (1977-94) JERSEY RETIRED ON APRIL 3, 1995





Wayne Gretzky (1988-96)
JERSEY RETIRED ON OCTOBER 9, 2002

#99

#20







**Rob Blake** (1989-01; 2006-08) JERSEY RETIRED ON JANUARY 17, 2015

#4

#23

Dustin Brown (2003-22)
JERSEY RETIRED ON FEBRUARY 11, 2023



### KINGS IN THE HOCKEY HALL OF FAME



The LA Kings organization is well represented at the Hockey Hall of Fame in Toronto. The following are players, broadcasters, builders and staff members who played or worked for the Kings organization during their Hall of Fame hockey careers:

		<b>,</b>
PLAYERS	YEARS WITH KINGS	<b>HHOF INDUCTION YEAR</b>
Terry Sawchuk	1967-68	1971
Harry Howell	1970-73	1979
Bob Pulford	1970-72	1991
Marcel Dionne	1975-87	1992
Steve Shutt	1984-85	1993
Billy Smith	1971-72	1993
Larry Robinson	1989-92	1995
Wayne Gretzky	1988-96	1999
Jari Kurri	1991-96	2001
Grant Fuhr	1994-95	2003
Paul Coffey	1991-93	2004
Larry Murphy	1980-84	2004
Dick Duff	1969-71	2006
Luc Robitaille	1986-94; 1997-01; 200	
Rob Blake	1989-01; 2006-08	2014
Rogie Vachon	1971-78	2016
Jim Rutherford	1980-82	2019
Jarome Iginla	2016-17	2020
		(honored in 2021)
BROADCASTERS		
Jiggs McDonald	1967-72	1990
Bob Miller	1973-17	2000
Nick Nickson	1981-present	2015
	•	
BUILDERS Jake Milford	1072 77 /	ager) 1984
Roger Neilson	1973-77 (general mana 1983-84 (head coach)	ager) 1984 2002
Brian Kilrea	1967-68 (player)	2002
Pat Quinn	1984-87 (head coach)	2016
rat Quinn	1904-07 (flead coach)	2010
TRAINERS (PHATS/SPHEM		
Norm Mackie	1967-72 (athletic traine	
Peter Demers	1972-06 (athletic traine	
Mark O'Neill	1979-93 (equipment m	
Peter Millar	1989-06 (equipment m	
		(honored in 2022)
In addition, these member	s of the Kings Family a	re also Hall of Famers:

1967-69 (head coach)

2017-18 (assitant coach)

1967-68 (player) 1998-99 (broadcaster)

1990-06 (scout)

Red Kelly

Brian Kilrea

Cammi Granato

Pierre Turgeon

Vaclav Nedomansky

1969

2003

2010

2019

2023

### **KINGS HALL OF FAME**

Rob Blake, Marcel Dionne, Butch Goring, Wayne Gretzky, Luc Robitaille, Dave Taylor, Rogie Vachon, Peter Demers and Bob Miller are the members of the Los Angeles Kings Hall of Fame.



**Rob Blake** 



**Marcel Dionne** 



**Butch Goring** 



Wayne Gretzky



Luc Robitaille



**Dave Taylor** 



**Rogie Vachon** 



**Peter Demers** 



**Bob Miller** 



Digital ticketing. Immersive VR/AR applications. In-seat ordering. Contactless payment.

Boldyn Networks' next-gen connectivity transforms operations and fan experiences at stadiums, theaters, and convention centers worldwide.





Private networks



Private networks





Join millions of users on

# America's Premier Crypto Trading Platform



Buy Bitcoin, Ethereum, and 250+ cryptocurrencies easily with Apple Pay or Google Pay

Terms and conditions apply.





2024-2025

# **MEDIA GUIDE**

# MEDIA INFORMATION





**TELEVISION** — Bally Sports West continues its long-standing tradition of bringing fans Los Angeles Kings telecasts — which began in 1985 — by providing the most coverage of the Kings on television during the 2024-25 season. Coverage on Bally Sports West features the broadcast team of Nick Nickson, Jim Fox and Daryl Evans

"LA Kings Live" airs prior to and immediately following home games – from Crypto.com Arena – and road telecasts on Bally Sports West. Patrick O'Neal serves as host, while former Kings forward Jarret Stoll is a featured analyst on "LA Kings Live" as is Derek Armstrong.

In addition, Carrlyn Bathe delivers interviews and reports at home and on the road, and Fox joins the preand post-game to offer viewers additional analysis.

Every Thursday night throughout the regular season on Bally Sports West, "LA Kings Weekly" takes fans inside the Kings organization. "LA Kings Weekly" goes behind the scenes with player interviews, exclusive features, and unmatched access to the team.

Bally Sports West – a Diamond Sports Group owned regional sports network – is the local destination for the Los Angeles Angels and Los Angeles Kings. Together, Bally Sports West and sister network Bally Sports SoCal present more live, local sports programming than any other network or broadcast system in the market. Serving sports fans in Southern California, Nevada and Hawaii, the regional networks produce over 600 live sporting events and telecast more than 2,500 hours of original programming every year. For more regional sports content, visit www.ballysports.com and follow @BallySportWest on Twitter, @BallySportWest on Instagram and BallySportsWest on Facebook.

Six Kings games will be broadcast on KCAL-TV (Channel 9) this season. Those contests are produced by Bally Sports West.



RADIO — On June 20, 2024, the LA Kings and ESPN Radio (KSPN) 710 announced a new, innovative multi-year broadcast partnership. All Kings games - preseason, regular season and postseason contests - are now streamed live on ESPN LA app. In addition, select Kings games can be heard over-the-air on ESPN Radio 710 (AM).

Approximately 25 Kings games for the 2024-25 campaign will be broadcast on ESPN Radio 710, which is the flagship home of the Lakers, Rams, and LAFC. LA's MEGA Sports Station also features a robust line-up of popular local and nationally syndicated radio shows, including Mason and Ireland, Travis and Sliwa, and Sedano and Kap, plus national ESPN personalities.

The ESPN LA app will also feature Kings podcasts and additional unique club audio content.

The June announcement represented a Radio Homecoming for the Kings, whose games previously aired on ESPN Radio 710 from 2002-06. Since 2018 Kings games have been streamed on the LA Kings iHeartRadio Audio Network, a custom station on iHeartRadio.



**SPANISH RADIO** – For the sixth consecutive year KWKW 1330 AM Tu Liga Radio, the popular all-sports Spanish radio station, will air select Kings games. In 2018-19 the Kings/ KWKW 1330 AM relationship began and the broadcasts marked the club's first game on Spanish radio since 1997-98. Francisco X. Rivera and Nano Cortés call the action.

### KINGS BROADCASTING TEAMS ALL-TIME:

Jiggs McDonald and Ed Fitkin (1967-69); Jiggs McDonald and Dan Avey (1969-72); Roy Storey and Dan Avey (1972-73); Bob Miller and Jim Minnick/Dan Avey (1973-74); Bob Miller and Rich Marotta (1976-78); Bob Miller and Pete Weber (1978-81); Bob Miller and Pete Weber/Nick Nickson (1981-82); Bob Miller and Nick Nickson (1982-90); Bob Miller and Jim Fox (1990-91); Nick Nickson and Tom Laidlaw/Brian Engblom (1990-91); Nick Nickson and Brian Engblom (1991-95); Nick Nickson and Mike Allison (1995-98); Nick Nickson and Cammi Granato (1998-99); Nick Nickson and Daryl Evans (1999-present); and Alex Faust and Jim Fox (2017-23); Nick Nickson, Jim Fox, and Daryl Evans (2023-present).

### Television Stations All-Time:

KHJ-TV (Channel 9) – 1967-85; The Prime Ticket Network (now called Bally Sports West) – 1985-present with select 2024-25 games airing on KCAL-TV (Ch. 9).

### Radio Flagship Stations All-Time:

KNX 1070 (1967-69); KABC 790/KBIG-FM 104.3 (1969-70); KFI 640 (1970-74); KRLA 1110 (1974-79); KIIS 1150 (1979-80); KOGO 600 (1980-81); KPRZ 1150 (1981-83); KWNK 670/KFOX-FM (1983-84); KFOX-FM (1984-85); KLAC 570 (1985-90); XTRA 690 (1990-98); KRLA 1110 (1998-03); KSPN 1110/710 (2000-203); KTLK 1150 (2006-14); KABC 790 (2014-18); iHeartRadio (2018-2023), KSPN 710 (2003-06, 2024-present).

- The Kings have aired games on various Spanish radio stations over the years.



NICK NICKSON TV Play-By-Play Announcer

In his 44th season with the Kings, Nick Nickson is the "Voice of the Kings," calling Kings games on Bally Sports West and the LA Kings Audio Network. The 2024-25 season will be Nickson's 50th calling professional hockey.

Nickson received the 2015 Foster Hewitt Award as selected by the NHL Professional Broadcasters' Association. The award, which recognizes those members of the radio and television industry who

have made outstanding contributions to their profession and the game of hockey during their broadcasting careers, is recognized by a plaque in the Hockey Hall of Fame in Toronto. He is the third Kings broadcaster in franchise history to be awarded the Foster Hewitt Memorial Award joining Bob Miller (2000) and Jiggs McDonald (1990).

Nickson's smooth, fast-paced, and accurate delivery of every play allows the listener to "see the game" as the action unfolds. In 2022, Nick called his 4,000th professional game. His total includes more than 3,800 games with the Kings and close to 500 in the American Hockey League. As another tribute to his broadcasting excellence, in 2009 he was inducted into the Southern California Sports Broadcasters Hall of Fame, and in 2011 he was inducted into the Frontier Field Walk of Fame in his hometown of Rochester, New York.

In addition to his Kings broadcasting duties, he has called regular season and playoff games for the NHL Radio Network. In 2009 he covered the World Championship for NBC Universal Sports. During the 2020-21 campaign he called various Ontario Reign games from El Segundo. He has been instrumental in developing and maintaining the Kings Radio Network while assisting the Kings Communications department in writing and editing the annual media guide. He is also involved in the Kings Care Foundation and Kings Alumni Association and has written close to 200 stories and articles on the NHL and the Kings. Nickson is a member of the Southern California Sports Broadcasters and the National Hockey League Broadcasters Association, and for seven summers (1983-89) baseball fans remember his voice as the Public Address Announcer at Dodger Stadium.

In 2006, the Kings held "Nick Nickson Day" at STAPLES Center, and Nickson was honored on the ice for his 25 years of service to the organization as a radio and television broadcaster. The broadcast booth area at Crypto.com Arena is named the Nick Nickson Broadcast Center.

His broadcasting career began during the 1975-76 season as the voice of the Rochester Americans of the American Hockey League (AHL) before joining the New Haven Nighthawks (AHL) in 1977. He spent four seasons (1977-81) calling the action for the Nighthawks before his association with the Kings began. Nickson attended Ithaca College and served as the Sports Director for the school's radio station while doing play-by-play for Ithaca's hockey, football, baseball, and basketball teams. After graduating in 1975, he worked as a disc jockey for two stations in Rochester before beginning his career in hockey shortly thereafter.

Nick and his wife, Carolyn, reside in Santa Clarita and have two sons, Nicholas (married to Alexandra) and Timothy. The couple also has two grandchildren, Casey and Avery.



### JIM FOX Lead Analyst

Jim Fox is in his 36th season as the Kings TV Analyst. He serves as Lead Analyst for Kings games on Bally Sports West.

Eleventh on the Kings all-time scoring list with 479 points (186-293=479) in 578 games, Fox spent his entire 10-year playing career as a member of the Kings after being selected in the first round (10th overall) of the 1980 NHL Entry Draft. A three time 30-goal scorer, Fox enjoyed his most productive season in 1984-85 when he recorded 83 points (30-53=83). In 22 career playoff games with the Kings, Fox had 12 points (4-8=12).

Over his playing career with the Kings, Fox (578) holds the distinction of playing the fifth most games – starting, ending and only with the Kings (Dustin Brown as of the start of this season holds the mark followed by Anze Kopitar, Dave Taylor, and Drew

Doughty). Fox is ninth all-time in even strength goals and ninth in shooting percentage in franchise history. Off the ice, Fox was the first Kings recipient of the club's Community Service Award (1988-89).

Fox worked his first 27 seasons in the Kings broadcast booth with Hall of Fame play by play announcer Bob Miller, and then six seasons with Alex Faust following Miller's retirement. Fox calls games with Nickson and Daryl Evans for club broadcasts on Bally Sports West.

In addition to his in-game duties in the broadcasting booth, Fox also served as the co-host of the Los Angelesarea Emmy Award-winning "LA Kings Live" pre-game show on FOX Sports West for several seasons. In 2019 that show also won a Los Angeles Emmy Award, and in 2022 another Los Angeles-Area Emmy Award for Live Sports Coverage was awarded to Fox and the entire Bally Sports West team after hosting Snoop Dogg at a game and featuring him in the telecast.

In the October 2, 2006, issue of Sports Illustrated, Fox was named the Best Analyst in hockey. From 1998 through 2012 Fox was named the Best TV Color Commentator in Southern California by Los Angeles Daily News Columnist Tom Hoffarth (the one year he did not win the award was when there was no NHL season), and Hoffarth has also named Fox and Bob Miller the "Best Broadcasting Team" in a different award. In 2008, the Southern California Sports Broadcasters honored him with the top pre and post-game shows commentator award and in 2009, 2011 and 2012, and in 2016 he won for the best TV Analyst for the third consecutive time. In 2018 he won the award again and was nominated for his work in the TV Pre & Post/Host/Reporter category.

On February 11, 2006, the Kings held "Jim Fox Day" at STAPLES Center, and Fox was honored on the ice before a game for his 25 years of service to the organization as a player and broadcaster. During the 2013-14 season, Fox was a Legends Night series honoree by the Kings at STAPLES Center. In 2016 he was inducted into the California Sports Hall of Fame and in 2017 he was inducted into the Southern California Sports Broadcasters Hall of Fame.

From 2005-08, Fox worked for NHL Radio through the Stanley Cup Final, as well as working as a studio playoff analyst for Yahoo! Sports from 2006-09. He was on-the-air for NHL Radio again during the 2017, 2018 and 2020 playoffs. In his current role he is one of the most tenured club television analysts (he and his former Kings teammate Craig Laughlin of the Capitals have been in their roles since 1990-91; Mickey Redmond has consistently worked Red Wings broadcasts as an analyst since 1986).

Prior to becoming a King, Fox – who himself in the popular 1999 movie "Mystery, Alaska," – enjoyed a standout junior career with the Ottawa 67's of the Ontario Hockey League (OHL). As the club's captain during the 1979-80 campaign, Fox recorded at least one point in every game including preseason, regular season, and the playoffs, and he was a finalist for the Canadian Jr. Player of the Year award after earning OHL Most Valuable Player and Leading Scorer awards under head coach Brian Kilrea, a Hockey Hall of Famer who scored the first goal in Kings history.


Internationally, Fox represented Canada at the World Junior Championship in Helsinki (1979-80) and he also earned a bronze medal at the World Championship in Moscow in 1986.

Upon retirement as a player in 1990, Fox became Director of Community Relations for the Kings. During that time, he was responsible for creating the Kings Care Foundation and events such as Tip-A-King, the team's charity qolf tournament and the Kings Youth Hockey Camp.

He remains a strong force in the Kings Community Relations development and charitable efforts, serving as a Special Ambassador where he helps support and develop programs that benefit the children in our community while also sitting on the board. For 25 years, Fox co-hosted the Cystic Fibrosis Golf Classic with Dave Taylor, and in 2015 the Kings named their Community Service Award after Fox. Fox also served as Commissioner for the Los Angeles Kings High School Hockey League from 2015-17 and he hosted his "Sunset Sip" wine tasting fundraiser for several years to benefit The Guidance Center.

Fox, 64 (5/18/60), along with winemaker Mike Smith, produces single vineyard designate Pinot Noir from California under the brand name "Patiné Cellars." Patiné is French for "to have skated!"

A native of Coniston, Ontario, Jim lives in Redondo Beach with his wife Susie.



### **DARYL EVANS**

Ice-Side Analyst

In his 26th season as a club broadcaster, Daryl Evans is part of the club's broadcast

as an analyst with Play-By-Play Announcer Nick Nickson and Jim Fox, with games simulcast on Bally Sports West and the LA Kings Audio Network (ESPN 710).

A member of the Kings as a player from 1981-85, Evans scored one of the franchise's most

memorable goals in a game forever remembered as the "Miracle on Manchester." Facing

the heavily favored Edmonton Oilers in the best-of-five first round of the 1982 playoffs, the

Kings pulled off two huge upsets - one, in winning the series three games to two; and two,

winning Game 3 of the series. Down 5-0 in the third period of that game on April 10, 1982, the Kings steadily chipped away at Edmonton's lead and tied the game with five seconds left in regulation. At 2:35 of the extra period, Evans, then a rookie, sent a shot over Grant Fuhr's shoulder to seal an improbable end to an incredible game. Evans went on to lead the Kings in playoff scoring with 13 points (5-8=13) in 1982.

Originally selected by the Kings in the ninth round (178th overall) of the 1980 NHL Entry Draft, the left wing recorded 52 points (22-30=52) in 113 career NHL games with the Kings, Washington Capitals, and Toronto Maple Leafs. In 11 career playoff games, Evans registered 13 points (all 13 points came with the Kings during the 1982 playoffs).

After retiring as a player, Evans coached the UCLA Bruins hockey team in the PAC-8 conference for two seasons (1997-99). They won the PAC-8 Championship in 1998-99 and went to the National Championships in Utah in 1999, where they were eliminated. Evans was also named the PAC-8 Coach of the Year both years. He currently is the President of the LA Lions and the Commissioner of the LA Kings High School Hockey League.

During the 1998-99 season, Evans began working alongside Nickson as a back-up commentator. Prior to his full-time radio role, Evans served as the Director of Premium Seating Sales for STAPLES Center, where he was responsible for sales of luxury suites, premier seats, and the premier club. Prior to taking the position at STAPLES Center, Evans managed at Martin Cadillac in West Los Angeles from 1992-99, where he reached Master Manager status seven years in a row. Along with his role breaking down games, Evans is active daily at the Toyota Sports Performance Center in El Segundo, formerly serving as the facility's General Manager, and he has sat on the Board for the Kings Alumni Association.

From 1999-2023, Evans worked with Nickson on the Kings radio broadcasts. During that time, he also worked as a TV Analyst (pre-game, post-game, and intermissions) for Kings games on Bally Sports West; contributed to Kings Production/LAKings.com; and served as a Kings power skating instructor for several years, beginning in 2007. During the 2020-21

campaign he called various Ontario Reign games from El Segundo.

Since 2007, Evans has spearheaded a charitable giving program in which he has donated \$100 for every Kings power play goal scored (for a total of more than \$80,000) in both the regular season and playoffs. In the first three years, proceeds went to the Ronald McDonald House Charities of Southern California while the proceeds from the other 11 seasons went to the American Heart Association (he is also on the Board of Directors with that group). Starting in 2019-20 the proceeds specifically benefitted Pancreatic Cancer Action Network. Evans formerly served as President of the LA Lions Girl's Hockey Program and hosts the team's annual 5K run/walk and LA Kings Fitness Club, which meets every weekly year-round in the Sound Bay.

In 2015 the Kings introduced a new Youth Hockey Service award, which is given annually to an active Kings player, named after Evans. In 2018 he received the top Radio Color/Analyst award by the Southern California Sports Broadcasting group (he has also been a finalist for that award in previous years along with his co-hosting role on Kings Talk), and the local chapter of the American Heart Association honored Evans with their inaugural "KING OF HEARTS" award.

A native of Toronto, Daryl resides in Redondo Beach, and he has two children: DJ and Danielle.



### FRANCISCO X. RIVERA

### Radio Play-By-Play Announcer

Francisco X. Rivera serves as the Play-by-Play Announcer for Kings games in Spanish on the radio. He began his on-air role with the Kings in 2018 on KWKW 1330 AM Tu Liqa Radio.

During the 2019-20 season, he added the duties of club consultant to lead the team's Hispanic community outreach initiatives, and he called the Kings Spanish TV game on Dia de Los Muertos for FOX Sports West. He is also part of the Kings Advisory Board, which assists the team in areas such as game presentation, content development and strategic partnerships, and he works closely with the Kings Care Foundation.

Rivera serves as one of the lead Spanish voices on Apple TV's Spanish TV coverage since February 2023. Rivera called Leagues Cup action in the new MLS Season Pass platform and has participated as MC for projects within the network.

Rivera took over the role as the Clippers' Spanish play-by-play announcer with the launch of ClipperVision in 2022. He calls the action while teaming up with a vast array of celebrities including former NBA players, world renowned athletes. musicians. and actors.

Since 2016, Rivera has worked as Estrella TV's primary sports anchor and producer in most of its network and Los Angeles local coverage on KRCA-62. He was the play-by-play announcer for all LAFC matches that aired on the station from 2020-22, and hosts Chargers shows during the NFL season.

Rivera has worked at FOX Sports since 2006, starting as a baseball commentator, and in 2012 he became the youngest broadcaster to call a World Series game on Spanish television in the U.S. He crossed over to the English market in 2013, becoming the first Mexican-born broadcaster (he is a native of Mexico City) to appear on the FOX network.

After calling several fights for the UFC and WEC, he is currently the English voice of LUX Fight League, the top MMA promotion in Latin America which airs its events on UFC Fight Pass in the U.S.

Rivera's resume also includes calling events such as the Super Bowl, the NBA Finals, UEFA Champions League, and several soccer events in English including the FIFA Club World Cup and Confederations Cup as well as U-20 Men's and Women's World Cups.

In addition Rivera, who has a Bachelor's Degree in Broadcast Journalism from Long Beach State University, was recognized as "Sports Knight" by The Hollywood Reporter in their September 2012 feature "Young Latinos in Entertainment: On-Air Talent to Watch." In 2022, El Camino College honored him as part of their Distinguished Alumni in that school's 75th Anniversary celebration.

Francisco lives in Calabasas with his wife Ailed.



### **BOB MILLER**

### Team Ambassador

Hockey Hall of Famer Bob Miller retired in March 2017 after 44 years as "Voice of the Kings." He worked the first 17 years simulcast on TV and radio and the last 27 years as the exclusive television voice of the team joined by former Kings right wing Jim Fox for Kings games on FOX Sports West (now Bally Sports West). Overall Miller called 3,353 Kings games including his final two telecasts on April 8 at STAPLES Center and April 9 in Anaheim.

On November 13, 2000, Miller received the Foster Hewitt Award, as selected by the NHL Professional Broadcasters' Association. This award, which recognizes those members of the radio and television industry who have made outstanding contributions to their profession and the game during their hockey broadcasting careers, is recognized by a plaque in the Hockey Hall of Fame in Toronto. In 2018

he was honored with a statue outside the arena and a banner that hangs in the rafters at Crypto.com Arena along with the club's six retired player jerseys (Dustin Brown's jersey is being retired in February of 2023).

On October 2, 2006, Miller received a star on the famous Hollywood Boulevard Walk of Fame. On February 4, 2002, Miller was inducted into the Southern California Sports Broadcasters Hall of Fame, where he served as that organization's President for five years. Miller has also been named the top Television Play-by-Play Announcer in Southern California 10 times (including 2015), and in 2014 he earned that club's Special Achievement Award. In 2011, Miller was inducted into the California Sports Hall of Fame and in 2017 the Television Academy selected Miller as the recipient of the Governor's Award.

In 1998, to commemorate his 25 years of loyal service to the organization, Miller was honored by having the STAPLES Center press box named after him and was presented with a "lifetime contract" by the club, and in 1997, Miller was named as one of the six inaugural members of the Kings Hall of Fame during the organization's 30th Anniversary celebration. The National Sportscasters and Sportswriters Association also named him the California Sportscaster of the Year in 1997 and 2002.

In 2013, Miller's second book – Tales from the Los Angeles Kings Locker Room – was released. In 2006 he authored the book, Bob Miller's Tales from the Los Angeles Kings.

A native of Chicago, Miller received his degree at the University of Iowa where he started his broadcasting career doing Hawkeye football and basketball games. Before joining the Kings, he worked professionally in radio and TV in Milwaukee and Madison, Wisconsin, and was the voice of University of Wisconsin hockey, football and basketball. In 1992, Miller received the honor of being inducted into Wisconsin's Hockey Hall of Fame.

Along with his duties for the Kings, Miller's voice has accented numerous TV and film projects, including "Cheers," "Rollerball," "Miracle on Ice," "The Mighty Ducks" and "The Mighty Ducks 2."

Upon retirement, Miller was officially named a Kings Team Ambassador. Within a year of his retirement, Miller received the statue and banner from the Kings, and he was also honored with the L.A. Area Emmy's Governor Award from the Television Academy; the Jim Murray Memorial Foundation Lifetime Achievement Award; the Radio-TV News Association Lifetime Achievement Award; the Bill Sharman Humanitarian Award; the So. California Star of the Valley Award; the National Sports Media Association Lifetime Achievement Award; an L.A. City Council Commendation; the State of California 18th Senate District Certificate of Recognition; the California Legislative Assembly Certificate of Recognition; a County of Los Angeles Commendation; the California Legislative Assembly Certificate of Recognition; the So. California Sports Broadcasters Vin Scully Lifetime Achievement Award; and the L.A. Sports Council Lifetime Achievement Award, just the third recipient of that honor following Vin Scully and Peter Ueberroth.

A resident of Simi Valley, Bob and his wife Judy have a married daughter, Kristin, a son Kevin, and they have two grandsons, Kaden and Brennon.



Bob Miller Banner
RAISED ON JANUARY 13, 2018



# MICHAEL ALTIERI Senior Vice President, Marketing, Communications and Content

Michael Altieri is in his 30th season with the Kings where he has guided the Kings organizational narrative, communication and brand strategy, while holding numerous positions in the areas of communications, media relations, broadcasting, marketing, game entertainment, content development and production since joining the organization in 1995.

Currently serving as Senior Vice President, Marketing, Communications and Content, Altieri's current scope of responsibility with the Kings includes directing and overseeing all Kings consumable content such as Marketing, Digital, Production, Game Operations and Events, Communications and Broadcasting.

also guides the logistical functions within Team Operations and Player Services. Altier is in his fifth season in this specific role after the Kings aligned these areas to support the franchise under a unified identity and voice, while developing a communications and brand strategy for the entire organization to communicate a singular public narrative, tone and brand look.

Altieri's oversight and influence also includes areas of brand development, player and family services, Alumni Relations, and Heritage. A Board Member for the Kings Care Foundation and an original member of the NHL's Communications Advisory Board, Altieri joined the organization in 1995 as a Media Relations Assistant, which eventually led to him serving as the Kings primary media contact from 1996-07. During this time, Altieri led the Kings media relations efforts, highlighted by the team's move to STAPLES Center in 1999 and the organization's hosting of the 2002 NHL All-Star Weekend.

He was named Senior Vice President, Communications and Broadcasting prior to the start of the 2003-04 season and, while continuing to oversee the Kings Communications and Broadcasting departments, he led the Kings' efforts in the creation of an internal video and content production department which not only supported the Kings' popular on-line video platform – then-called Kings Vision – but also developed content for all Kings business entities. In addition, Altieri was actively involved in the concept and launch of LAKingsinsider.com.

Altieri was also part of the Kings leadership team that helped execute two successful Stanley Cup Finals (2012 and 2014), three Kings outdoor hockey games in 2014, 2015 and 2020, and the 2017 NHL All-Star Weekend in Los Angeles.

Prior to the Kings, Altieri, a graduate of California State University, Long Beach, served as Director of Public Relations for Forum Sports, Inc. (1993-95), where he promoted special events including professional roller hockey, indoor soccer, professional tennis, and volleyball exhibitions. He also served as a Public Relations Assistant for the Los Angeles Lakers from 1992-95.

He resides in Torrance with his wife Milli.



### **ROB KOCH**

### Senior Director, Team Operations and Hockey Communications

Rob Koch is in his eighth season with the Kings and sixth as Senior Director of Team Operations and Hockey Communications, having previously served as Director of Team Operations. In addition to managing all facets of planning and execution related to team travel and the schedule, he oversees all hockey-related communications efforts with local and national media.

Including his tenure with the Kings, Koch has an extensive background in hockey, working in various team operations and communications roles with the New York Rangers, Atlanta Thrashers and USA Hockey.

Before joining the Kings, Koch spent nearly five years as Director of Communications and Social Media with USA Hockey from 2013-17. In addition to his overall media

and public relations responsibilities, Koch served as the chief communications officer for the U.S. Women's Olympic Ice Hockey Team at the 2014 Olympic Winter Games in Sochi, Russia.

While representing Team USA with the National Team and Under-18 Team, the U.S. won seven of eight possible gold medals in International Ice Hockey Federation tournaments, and won 10 of 13 international events overall, placing second twice and third once.

Koch previously served as Senior Director of Public Relations and Team Operations with the Atlanta Thrashers. He was hired prior to the team's inaugural season in 1999-00 and worked with the Thrashers until the team was sold and relocated to Winnipeq in 2011.

Prior to his 12 years in Atlanta, Koch was Assistant Director of Public Relations with the Rangers from 1991-99. He assisted with the 1994 NHL All-Star Game and Stanley Cup Championship as well as all activities surrounding Wayne Gretzky's last game.

Koch also represented Team USA as Assistant Director of Media Relations at the 2004 World Cup of Hockey.

During his time in New York, the public relations staff earned the Dick Dillman Award for outstanding media relations. Koch is a native of Kinnelon, N.J., and earned his bachelor's degree from St. John's University.

Rob lives in Playa Vista with his wife Denege Prudhomme and their daughter Vivienne.



### **SHAWN MAY**

### Director, Hockey Communications

Shawn May, 33, is in his 13th season working in the NHL and second year with the Kings as the Director of Hockey Communications.

Prior to joining the Kings in 2024, May previously served as Manager of Hockey Communications for the Edmonton Oilers for 12 seasons. His main responsibilities include overseeing the hockey communications staff on all player media requests and he works closely with the Kings' hockey operations department to manage all key hockey announcements, as well as media requests for coaches and management.

May has worked in the professional sports communications field for 14 years. Since beginning to work for NHL member clubs, he has worked numerous NHL Drafts

and All-Star games, as well as worked closely with players and team staff on daily media requests and overseeing player community appearances.

Following the 2021 and 2023 NHL seasons, May and the Oilers communications team were named recipients of the Dick Dillman Award for the NHL's North division (2021) and Western Conference (2023), presented annually by the PWHA to honor the work of outstanding NHL public relations staffs.

In 2016, he also served as the communications lead at the Syncrude Oil Country Championship, a PGA Tour tournament on PGA Tour Canada.

Prior to beginning to work in the NHL, May served as the Communications Coordinator for the Edmonton Elks Football Team in the Canadian Football League for two seasons.

May holds a Public Relations designation from MacEwan University.



### **JUSTIN CUMMINGS**

Manager, Hockey Communications

Justin Cummings enters his third season with the Kings and and second as the Manager of Hockey Communications. In his current role, Cummings travels with the team throughout the season and is active in promoting and facilitating media inquiries with Kings players and staff. Cummings also assists in tracking team statistical and historical records, producing game materials for media use, including game notes, stat packages and the regular-season and playoff media guides.

Additionally, Cummings serves as the primary point of contact for visiting teams, broadcasters, and NHL off-ice officials at Crypto.com Arena.

Prior to joining the Kings, Cummings spent the 2021-22 season with the Pittsburgh Penguins as the Communications Graduate Assistant where he assisted the

communications department in authoring game notes, media releases, feature stores and all other supplemental game materials for internal and external media. While in Pittsburgh, Cummings served as the primary contact for the inaugural 'Rivalry Rematch' game between Team USA and Team Canada's women's hockey teams at PPG Paints Arena, handling all in-game media and broadcast requests from AT&T SportsNet, Sportsnet ONE and local media.

Prior to joining Pittsburgh, Cummings spent time with USA Hockey's National Team Development Program (NTDP) in Plymouth, Michigan (2020-21) and the Boston Bruins in the team's marketing department (2019-20).

While in college, Cummings was a communications intern with the Manchester Monarchs, the then-East Coast Hockey League (ECHL) affiliate of the LA Kings in 2017 prior to getting hired part-time within the marketing and communications department. While with Manchester, Cummings assised in the team's PR and marketing efforts

A native of Nashua, New Hampshire, Cummings earned his bachelor's degree in Communication Arts with concentrations in Advertising and Public Relations from the University of New Hampshire at Manchester, where he served as a lead sports contributor and editor for the school's newspaper, The Manchester Independent.



# **JONATHAN KUBIAK**Specialist, Hockey Communications

Jonathan Kubiak enters his fourth year with the Kings and his first full season as a Hockey Communications Specialist. In his current role, Kubiak tracks team statistical and historical records and produces written game materials for media use, including game notes, stat packages and the regular-season and playoff media guides. He also assists with media services, including credential requests, local outreach, and press box management. Kubiak also assists the department in the production of press releases and serves as a liaison for visiting teams, broadcasters, and NHL office officials at Crypto.com Arena.

He started his career with the Kings as a Hockey Development and Community Relations Representative. In this capacity, Kubiak was responsible for developing and activating the team's relationships with youth and amatteur hockey programs, I partners the unbust Southers California, In 2022, the Kings' Community Relations

civic groups, and other local partners throughout Southern California. In 2022, the Kings' Community Relations department was honored with the NHL Stanley Award for Best Social Impact and Growth Initiatives and received a second consecutive Stanley Award in 2023 for Best Ticketing Initiatives.

Kubiak earned his bachelor's degree from the University of Southern California, majoring in communication and minoring in screenwriting. While in college, Kubiak served as a press and media intern with the U.S. House of Representatives (NY-26) and was a staff writer for USC's campus paper, The Daily Trojan, and wrote several pieces for CNN. He also played goaltender for the USC Trojans Men's Ice Hockey Team in the PAC-8 Conference and has stayed on as an Assistant Coach with the program since graduating in 2021.

Born and raised in Buffalo, New York, he now lives in Los Angeles.

### 2024-25 NATIONAL HOCKEY LEAGUE DIRECTORY

NEW YORK One Manhattan West, 395 Ninth Avenue, New York, NY 10001

O: 212-789-2000 F: 212-789-2020

TORONTO 50 Bay St., 11th Floor, Toronto, ON M5J 2X8

O: 416-359-7900 F: 416-981-2779

MONTREAL 1800 McGill College Avenue, Suite 2600, Montreal, QC H3A 3J6

O: 514-841-9220

### **EXECUTIVES**

COMMUNICATIONS (@PR NHL)



GARY B. BETTMAN Commissioner



WILLIAM DALY
Deputy
Commissioner



COLIN CAMPBELL Senior Executive Vice President of Hockey Operations

### COMMUNICATIONS

@PR NHL

JON WEINSTEIN, Senior Executive Vice President/CCO O: 212-789-2024, C: 929-614-2045, joweinstein@nhl.com

**GARY MEAGHER**, Senior Executive Vice President O: 416-359-7960, C: 416-729-4700, gmeagher@nhl.com

JOHN DELLAPINA, Executive Vice President
O: 212-789-2115, C: 917-363-7988, jdellapina@nhl.com
\*Commissioner and Department of Player Safety
requests

**JENNIFER NEZIOL**, Group Vice President, Business Communications

O: 212-789-2042, C: 646-908-0679, jneziol@nhl.com \* Corporate and business communications inquiries/requests

NIRVA MILORD, Vice President, Corporate Communications

O: 212-789-2123, C: 917-715-6187, nmilord@nhl.com \* Entertainment publicity

JULIE YOUNG, Vice President

O: 416-359-7964, C: 416-605-3550, jyoung@nhl.com

GREG INGLIS, Senior Director

O: 212-789-2065, C: 347-853-2461, ginglis@nhl.com \* Editorial content/research

JENNIFER MOAD, Senior Director O: 416-359-7961, C: 416-527-2852, jmoad@nhl.com \* Hockey Operations and Officiating requests

JOSH BERNSTEIN. Director

O: 212-789-2609, C: 516-528-8365, jbpr@nhl.com \* Editorial content/research, Media.NHL.com, Records. NHL.com, game notes and Sport-Scan

JASMINE GHAFOUR, Director O: 416-359-7968, C: 647-808-4876, jghafour@nhl.com

JAKE HYMAN, Director

O: 347-380-2314, C: 332-230-2403, jhyman@nhl.com
\* Culture and community communications

**BRAD KLEIN**, Director, Corporate Communications O: 212-324-8140, C: 347-380-2993, bklein@nhl.com

DELIA BRENGEL, Coordinator, Corporate
Communications

O: 332-230-2406, C: 646-413-2021, dbrengel@nhl.com

### **STATISTICS & INFORMATION**

@PR\_NHL on X / @PR\_NHL on Instagram / NHLstats@nhl.com

RUSSELL LEVINE, Group Vice President C: 347-853-4159, rlevine@nhl.com

TREVOR BJERGSO, Director

C: 416-540-5306, tbjergso@nhl.com
\* Situation Room & Central Scouting requests

BRENDON CROSSMAN, Director C: 416-702-4645, bcrossman@nhl.com

NICK CARAFA, Senior Manager ncarafa@nhl.com

**STUART McCOMISH**, Senior Manager C: 437-772-3272, smccomish@nhl.com

# 2024-25 NATIONAL HOCKEY LEAGUE DIRECTORY

SCOTT RODGERS, Senior Manager srodgers@nhl.com

MITCH DONAIS, Manager, Graphic Designer mdonais@nhl.com

MIKE BIERGARD, Manager mbiergard@nhl.com

SARA CAMPBELL, Manager scampbell@nhl.com

MICHAEL NOVALES, Motion Designer/Video Editor mnovales@nhl.com

JOHN BURD, Manager jburd@nhl.com

NICOLE DAWE, Manager ndawe@nhl.com

#### **EVENT COMMUNICATIONS & PLAYER DEVELOPMENT**

nhleventcommunications@nhl.com

JAMEY HORAN, Executive Vice President

O: 212-789-2785, C: 646-652-9981, jhoran@nhl.com \* Deputy Commissioner requests and event/player development inquiries

CHRIS WOJCIK. Vice President

O: 212-789-2097, C: 646-285-7711, cwojcik@nhl.com \* Event inquiries

**DAVID KEON**, Senior Manager

O: 416-359-7962, C: 416-729-5665, dkeon@nhl.com \* International credentials

PAUL BRAVERMAN, Manager

O: 212-324-8161, C: 646-455-7932, pbraverman@nhl.com

**BOB CRAWFORD**, Manager

O: 212-324-8161, C: 646-455-7932, bcrawford@nhl.com \* Event credentials

JEFF DAY, Director

O: 212-789-2108, C: 914-552-1660, jday@nhl.com

SAM GILBERT, Manager

O: 416-359-7908, C: 514-594-8441, sgilbert@nhl.com EMILY CAMPBELL, Coordinator

O: 212-789-2113, C: 207-475-6008, ecampbell@nhl.com CHLOE BLEYER, Assistant

O: 212-789-2690, C: 410-258-3281, cbleyer@nhl.com

#### **NHL SOCIAL**

social@nhl.com

ANTHONY ZUCCONI, Vice President, Social Media C: 646-939-3868, azuccino@nhl.com

KEVIN BAUMER, Senior Director, Social Content & Programming

C: 646-988-2016, kbaumer@nhl.com

\* In-game social media/day-to-day social editorial, content and community management

REBECCA FRIEDMAN, Director, Social Media **Programs** 

C: 347-880-0159, rfriedman@nhl.com

\*League platforms, player marketing, team coordination and tentpole on-site coverage

ANDREW BOEHMER, Director, Social Content & Programming

C: 416-786-4320, aboehmer@nhl.com

\* Day-to-day social media editorial, content and operations

CAIT MacPHAIL, Senior Manager, In-Game Social Media C: 780-405-5702, cmacphail@nhl.com

\* In-game social media operations

NEIL TENNANT, Senior Manager, Creator Marketing & Community Engagement

C: 929-468-4870, ntennant@nhl.com \* Creator program

NICOLE CAPORASO, Manager, Social Media Programs C: 919-649-8817, ncaporaso@nhl.com

\* LSC program

**DEVIN HOOKER**, Manager, Social Media & Social Impact

C: 917-846-1495, dhooker@nhl.com

\* SGL content

# **2024-25 ON ICE OFFICIALS**

### REFEREES

#### **LINESMEN**

NAME	NUMBER	NAME	NUMBER
Beach, Cody		Alphonso, Shandor	
Blandina, Brandon		Apperson, Caleb	
Brace, Riley*		Baker, Tyson	
Brenk, Jake		Barton, Steve	
Charron, Francis		Berg, Devin	
Chmielewski, Tom		Brisebois, David	
Dunning, Mitch		Cherrey, Scott	
Dwyer, Gord		Cormier, Michel	
Furlatt, Eric		Daisy, Ryan	
Halkidis, Beaudry*		Deschamps, Jonathan	
Hamilton, Graedy*		Flemington, Kyle	
Hanson, Trevor		Fournier, Julien	
Hebert, Ghislain		Gawryletz, Brandon	
Hebert, Jean		Gawryletz, Travis	
Hiff, Stephen*		Gibbons, Ryan	
Kea, Justin		Grillo, Brandon*	
Kozari, Steve		Hughes, Tommy	
L'Ecuyer, Frederick		Hunt, Mitchell*	
Lambert, Pierre		Jackson, Ryan*	
Lee, Chris		Johnson, Justin*	
Lepkowski, Alex*		Kelly, Dan	
Luxmore, Thomas John		Knorr, Trent	
Maaskant, Liam*		Kovachik, Brad	
MacDougall, Peter		MacPherson, Matt	
MacPhee, Morgan*		Mahon, Joseph	
Markovic, Michael		Marquis, Jesse	
McCauley, Wes		McNamara, Kilian	
McIsaac, Jon		Mills, Bevan	
Nicholson, Kendrick		Murchison, Kiel	
O'Rourke, Dan		Murray, CJ	68
Pochmara, Brian		Murray, Jonny	
Rank, Garrett		Nansen, Derek	
Rehman, Kyle	10	O'Quinn, Ben	91
Rooney, Chris		Pancich, Bryan	
Samuels-Thomas, Jorda		Shewchyk, Mark	92
Sandlak, Carter	29	Smith, Andrew	51
Schlenker, Chris	3	Suchanek, Libor	60
Schrader, Brandon	34	Tobias, James	61
Skilliter, Graham	24	Toomey, Travis	90
South, Furman	13		
St-Laurent, Francois	8		
Sullivan., Michael*	47		
Sutherland, Kelly		* minor league official	
Syvret, Corey			

LA KINGS



2024-2025

# **MEDIA GUIDE**

**AEG** 



#### About AEG

Headquartered in Los Angeles, California, AEG is the world's leading sports and live entertainment company. The company operates in the following business segments: Facilities, which through its affiliation with ASM Global, owns, manages or consults with more than 300 preeminent arenas, stadiums, convention centers and performing arts venues around the world; Music through AEG Presents, which is dedicated to all aspects of live contemporary music performances, including producing and promoting global and regional concert tours, music and special events and world-renowned festivals such as the Coachella Valley Music and Arts Festival; Real Estate, which develops world-class venues, as well as major sports and entertainment districts like Crypto.com Arena, L.A. LIVE, Mercedes Platz in Berlin, Mercedes-Benz Arena in Shanghai and The O2 in London; Sports, as the world's largest operator of high-profile sporting events and sports franchises including the LA Kings, LA Galaxy and Eisbären Berlin; Ticketing through AXS, a global platform delivering ticketing solutions for venues of all sizes, sports franchises and event organizers; and Global Partnerships, which oversees worldwide sales and servicing of sponsorships including naming rights, premium seating and other strategic partnerships. Through its worldwide network of venues, portfolio of powerful sports and music brands and its integrated entertainment districts, AEG entertains more than 160 million guests annually. More information about AEG can be found at www.aegworldwide.com.

#### About L.A. LIVE

L.A. LIVE is a vibrant 4 million square foot entertainment complex located in the heart of downtown Los Angeles. It us a place that truly captures the essence of the city's lively and dynamic atmosphere. L.A. LIVE offers a wide array of entertainment options, including world-class music venues, sports arena, restaurants, and hotels. It is located adjacent to Crypto.com Arena and the Los Angeles Convention Center featuring The Novo, a 2,300 capacity live music venue, Peacock Theater, a 7,100-seat live theatre, a 54-story, 1001-room convention "headquarters" destination (featuring The Ritz-Carlton, Los Angeles and JW Marriott Los Angeles at L.A. LIVE hotels and 224 luxury condominiums – The Ritz-Carlton Residences at L.A. LIVE – all in a single tower), the 14-screen Regal Cinemas L.A. LIVE theatre, broadcast facilities for ESPN along with entertainment, residential, restaurant and office space.

Developed by Los Angeles-based AEG, L.A. LIVE, considered to be the nation's most active 'live content and event campus,' also features 260,480 square feet of conference center and ballroom facilities, a 100,000 square feet special events deck, the famous Lucky Strike Lanes and Lounge, the Conga Room, a one-of-a-kind GRAMMY Museum, saluting the history of music and the genre's best known awards show all centered around Peacock Place, a 40,000 square feet outdoor event space. L.A. LIVE showcases more events, award shows, sporting competitions, concerts and hospitality options than any other destination in the world.

If you are looking for a bite to eat, L.A. LIVE has an impressive selection of restaurants and bars offering diverse cuisines and atmospheres. From upscale dining options to casual eateries, you'll find something to suit your taste buds. To top it off, L.A. LIVE also offers luxury hotels for those looking to stay in the heart of the action. Whether you're visiting for a concert, a sporting event, or simply to explore the city, L.A. LIVE has everything you need to have a memorable experience.

# == 25 YEARS === OF ICONIC MOMENTS







For a quarter century, Crypto.com Arena has garnered an unrivaled reputation for excellence having established itself as one of the world's busiest and most successful venues in the world.

Since opening on October 17, 1999, with Bruce Springsteen and the E Street Band, millions of guests have come through the doors of the AEG-owned and operated venue to attend a schedule of prestigious concerts, sporting events, award shows, family shows and other major attractions unmatched by any arena.

**The House of Champions**: As the home of three professional sports franchises – the NBA's Los Angeles Lakers, the NHL's Los Angeles Kings, and the WNBA's Los Angeles Sparks – Crypto.com Arena has proven to be a home court advantage for the local teams with the Lakers capturing six NBA Championships along with the inaugural NBA In-Season Tournament Championship in 2023 and the Kings winning two Stanley Cup titles since 1999, while the Sparks captured back-to-back WNBA Championships in their first two Crypto.com Arena campaigns and brought home their third WNBA Championship in 2016.

Crypto.com Arena continues to distinguish itself as the host of major, high-profile events of national and international distinction including the 2004, 2011 & 2018 NBA All-Star Weekends, the 2002 & 2017 NHL All-Star Games and 2010 NHL Draft, 2002 U.S. Figure Skating Championships, the 2000 Democratic National Convention, 2009 ISU World Figure Skating Championships, 21 GRAMMY Award shows, 11 X Games competitions, 4 WTA Tour Championships, 12 Pac 12 Men's Basketball Championship tournaments and 2013 & 2018 NCAA Division I Men's Basketball Championship West Regional.

Top Tier Entertainment & Global Events: Crypto.com Arena's incredible history has been marked with performances and special events that brought international stature to Los Angeles' iconic sports & entertainment arena including concerts starring Taylor Swift, Adele, Maná, Prince, Bad Bunny, Drake U2, Garth Brooks, Beyoncé, Usher, TOMORROW X TOGETHER, Paul McCartney, Bon Jovi, Madonna, Christina Aguilera, The Rolling Stones, Dave Matthews, Rod Stewart, Eric Clapton, Janet Jackson, Jay-Z, Simon & Garfunkel, Van Halen, The Chicks, John Mayer, Shania Twain, Peter Gabriel, Ricky Martin, Tina Turner, Luis Miguel, Billy Joel, Crosby, Stills, Nash & Young, Faith Hill & Tim McGraw, Kenny Chesney, Tool, Shakira, Depeche Mode, Cher, Bette Midler, Lady Gaga, Keith Urban, Mariah Carey, Eurythmics, The Police, Bob Seger, Marco Antonio Solis, and a Millennium New Year's Eve spectacular starring the Eagles, Jackson Browne and Linda Ronstadt.

The arena has hosted over 34 nights of boxing including world championship boxing with Lennox Lewis vs. Vitali Klitschko for the World Heavyweight Championship, multiple sold-out WWE dates and UFC events, along with the first-ever Latin Grammy Awards, Disney on Ice, Walking with Dinosaurs and the Harlem Globetrotters.



Crypto.com Arena has also hosted several memorable memorials including the Michael Jackson Public Memorial Service on July 7, 2009, Nipsey Hussle's Celebration of Life on April 11, 2019, and a Celebration of Life for Kobe and Gianna Bryant on February 24, 2020. Due to COVID-19 restrictions, for the first-time in the arena's history, it was able to serve as an official LA County Vote Center on October 24 - November 3, 2020.

Brimming with Innovation: Crypto.com Arena has invested hundreds of millions of dollars to ensure that the venue remains state-of-the-art. In 2024, the arena completed its nine-figure multi-million-dollar renovation project with new amenities and offerings for every guest from premium offerings including a redesigned Yaamava' Club by San Manuel, an expanded Lexus Club and LA.'s first Tunnel Suites to the all-new City View Terrace located on the upper concourse, which boasts stunning views of L.A. LIVE and the Downtown Los Angeles skyline, as well as serves as the home of celebrity chef David Chang's new fuku spicy chicken concept.

Guests who attend events are treated to the finest entertainment experiences imaginable. The arena has free public Wi-Fi and (as part of a specially designed \$1.5 million facility-wide sound system) 675



separate speakers outside of the seating area. In 2022, Daktronics manufactured and installed new LED end wall video displays and more than 3,000 linear feet of ribbon displays. In 2024, Daktronics further enhanced the arena viewing experience by installing a new, six-display, 5,500 square-foot and 41.7-million-pixel center-hung scoreboard specially designed for the arena, which brings fans even closer to the action.

Along Crypto.com Arena's five concourses are twenty-three refreshment stands offering a variety of dining choices including Dirt Dog, Fresh Brothers Pizza, Golden Road Brew House, Ludobab, Ludo Bird, Trois Familia, Salt & Char, Tap Haus, The Spirited Mule, Wetzel's Pretzels and more.

The TEAM LA store located on the main concourse is a retail store featuring official merchandise from the teams and events that call Crypto.com Arena home with satellite locations throughout the facility and L.A. LIVE. Finally, the arena provides fifty-five public restrooms including three family restrooms, five Mamava Lactation Pods and Sensory Pods.

Perhaps the greatest emphasis throughout Crypto.com Arena's development has been the recruitment and training of its guest services and security staff. The Crypto.com Arena experience is second-to-none from the entertainment environment to the staff's commitment to making every guest's visit a memorable one. Never has an arena had the amenities, features, and commitment to quality service that Crypto.com Arena offers to guests each time the doors open for an event. Crypto.com Arena continues to set new standards for the arena industry.

**Sustainability:** As a founding member of the Green Sports Alliance in 2009, for AEG and Crypto.com Arena, sustainability is vital. In June 2024, AEG expanded its partnership with the nation's No. 1 reuse platform, r.World, to bring the reusable r.Cup program into both Crypto.com Arena and Peacock Theater fulltime following a successful pilot program that diverted 23,418 single-use cups during two Depeche Mode shows in the arena in 2023.

Crypto.com Arena was one of the first arenas in the U.S. to install LED sports lighting, solar panels, the fuel-efficient Bloom Energy Cell system and waterless urinals. Water refill stations were installed during recent renovation projects that have currently saved 57,344 single-use bottles. The arena has also had a long relationship with AtmosAir, and post-pandemic continues to offer guests, players, artists, and employees clean, safe air that also reduces HVAC-related energy consumption. In 2023, Crypto.com Arena was awarded WELL Health Safety Rating by the International WELL Building Institute (IWBI).

**Philanthropy:** Crypto.com Arena's charitable activities are a part of AEG 1Community and its AEG Community Foundation. AEG 1Community seeks to reach beyond the traditional boundaries of business to support the communities where the organization operates. AEG believes that corporate philanthropy and community engagement play a critical role in helping communities thrive and Crypto.com Arena strives to be civic leaders by working to improve the economic and social well-being of local communities where the company operates.

The AEG Community Foundation was established to build on AEG's unwavering commitment to serving children and families through grantmaking. The mission of the Foundation is to support children and families in need through grantmaking in the areas of K-12 education, the arts, health, and wellness. We at AEG believe that corporate philanthropy and community engagement play a critical role in helping communities thrive.

Crypto.com Arena and L.A. LIVE serve as the hub for community engagement and support employee volunteerism activities such as a company-wide Day of Service when, through a partnership with City Year, employees volunteer to refurbish local public schools by providing supplies, painting, cleaning and gardening services.



**Bustling Dining & Live Entertainment Campus:** Located directly across the street from Crypto.com Arena is L.A. LIVE, a one-of-a-kind sports and entertainment district in downtown Los Angeles. The four million square foot destination features Peacock Theater, The GRAMMY Museum, and The Novo, giving L.A. LIVE "more music per square foot" than any other location in the world.

The district offers a rich mix of local, regional, and national restaurants including Yard House, Katsuya, Fixins Soul Kitchen, Fleming's Prime Steakhouse & Wine Bar, Tom's Watch Bar, Smashburger, Starbucks, Savoca, Sendero, Lazy Dog Restaurant and Bar and Craft by Smoke & Fire. L.A. LIVE also features 100,000 square feet of special event and hospitality space and the famous Lucky Strike Lanes and Lounge. The development also includes a 54-story, 1,001-room convention "headquarters" hotel (combining JW Marriott and ¬The Ritz-Carlton brands and 224 luxury condominiums – The Ritz Carlton Residences at L.A. LIVE.), the 14-screen Regal L.A. LIVE, along with ESPN's West Coast broadcast headquarters. Also, home to annual award shows including the Primetime EMMYS and BET Awards, L.A. LIVE is recognized worldwide for offering an incomparable and unforgettable entertainment experience.

## CRYPTO.COM ARENA – VITAL STATISTICS

1111 South Figueroa (corner of Figueroa and Chick Hearn Court) (213) 742-7100 TDD/TTY: (213) 742-7TTY (742-7889)

Box office: (213) 742-7340 TEAM LA store: (213) 742-7852 (open daily) cryptoarena.com

#### **SOCIAL MEDIA**

- Twitter @cryptocomarena
- Facebook facebook.com/ cryptocomarena
- Instagram & Snapchat @ cryptocomarena
- TikTok @cryptocomarena

#### SEATING

- 18,910 for Los Angeles Lakers
- 18,145 for Los Angeles Kings
- 12,862 for Los Angeles Sparks
- 19,395 for Concerts
- 19,395 for Boxing
- 154 Private Suites on the Premium Levels
- · 4 Terrace Suites on the Main Concourse
- · 4 Tunnel Suites on the Event Level 16 Event Suites (available on an event-
- by-event basis) 20 Premier Lounges at Yaamava' Club
- by San Manuel 7 Premier Tables at Yaamava' Club by
- San Manuel 2,473 Premier Seats
- 2/3 of arena seating is in the lower level

#### ATTENDANCE & EVENT FACTS Hosted over 5.200 events since October

- 17, 1999
- Over 92 Million Fans have visited Crypto.com Arena

#### **FAN CONVENIENCES**

- Free Public Wi-Fi
- 5 concourses: two public, three private
- · 25 refreshment stands
- 3 refreshment marketplaces Yaamava Club - located on Premium Level A
- · Centurion Suite located on Premium Level B
- . DTLA Bar Grill & Sushi (located on the Main Concourse)
- · 55 restrooms
- LIVE 4HD Scoreboard designed exclusively for Crypto.com Arena it is a one-of-a- kind comprehensive 8-screen arena scoreboard includes what is believed to be one of the largest indoor center-hung High-Definition scoreboard video screen installation in the world
- 10 elevators
- 11 escalators
- · TEAM LA store featuring official merchandise of the Los Angeles Lakers. Kings, Sparks, special events and Crypto. com Arena.
- 840+ Toshiba flat screen televisions
- 3,300 parking spaces owned or operated by Crypto.com Arena within four blocks of the arena (less than an eight-minute walk)
- . L.A. Fryline (Patio dining located at north end of Upper Concourse)

- · Golden Road Brew House (located on the Main Concourse)
- Yaamava' Club by San Manuel (located) on Suite Level A, Exclusive to Suite Ticket and Premier Seat Holders)
- Lexus Club (located on Premium Level A, By Private Membership Only)
- The Centurion Suite by American Express (located on Suite Level B, American Express Platinum Card and Centurion Members Only)
- Hyde Lounge (located on Premium Level C, Private Club)

#### **EVENT FACILITIES**

- 15.000 square foot marshalling area
- Access for eight television production trucks
- · 12 dressing/locker rooms
- . Team-exclusive locker rooms for the Los Angeles Kings, Los Angeles Lakers, and
- Los Angeles Sparks Complete television control room including HD broadcast capabilities

#### **BUILDING DIMENSIONS**

- Over one million square feet
- 10-acre site
- 764 feet from office prow to rear of
- 502 feet from end to end of super truss
- 150 feet from event floor to highest point of roof

#### STATE-OF-THE-ART TECHNOLOGY

- Free public Wi-Fi to all guests and fans 840+ Toshiba flat screen televisions
- · LIVE 4HD Scoreboard by Panasonic with eight HD Screens and is believed to be one of the largest arena center-hung scoreboards in the world
- · Fully digital television production control room
- · \$4 million upgraded JBL Harmon sound system (Installed September 2023)
- 34 fixed broadcast camera positions
- 79 media patch panels 148,000 feet of fiber optic cable

#### servicing Crypto.com Arena **TOTAL COST**

\$407 million

#### **CONVERSIONS AND DOUBLE HEADERS**

- . Hockey to Basketball: 1 hour, 50 minutes
- Basketball to Basketball: 1 hour
- · Crypto.com Arena has completed over 250 now doubleheaders since opening in October 1999
- Total crew size is 45 people for a conversion, which includes conversion crew, event crew, maintenance and engineering · Four times in the history of Crypto.com
- Arena, teams from the same city have played on the same day: January 12, 2008 - Kings vs. Dallas and Clippers vs. Dallas September 15, 2013 - Sparks vs. Phoenix and Kings vs. Phoenix -January 2, 2016 - Kings vs. Philadelphia and Clippers vs. Philadelphia -January 21, 2018 - Lakers vs. New York
- Crypto.com Arena hosted its 200th Double Header on March 10, 2018.

and Kings vs. New York

· Crypto.com Arena hosted its 250th Double Header on April 9, 2023.

#### PRESS AREAS

- · Chick Hearn Press Room
- · Bob Miller Press Box
- · Nick Nickson Broadcast Center
- Kobe Bryant Entrance

#### **CONSTRUCTION STATS**

- · 2,500 tons of structural steel
- 19 1/2 million pounds of rebar 73,000 cubic yards of concrete
- 2,950 pre-cast concrete pieces
- 14 miles of telephone/data cable 2,865,000 square feet of drywall
- 3,800,000 feet of broadcast production
- 32,500 square yards of carpeting
- 81,000 square feet of Terrazzo tile

#### **PROJECT**

- AEG and L.A. Arena Company owner/ developer
- PCL Construction general contractor
- NBBJ Sports and Entertainment architects

#### **ARENA HIGHLIGHTS**

- Over 5,200 events since October 17, 1999 through September 1, 2023
- Over 92 million guests have entered through Crypto.com Arena's turnstiles in twenty-four seasons
- . There are currently 51 Banners & Retired Jerseys hanging up at Crypto.com Arena

#### AWARDS/HONORS

- · GBAC STAR Facility Accreditation July
- Well Health and Safety Rating -September 2023

#### **KEY DATES & ARENA** HIGHLIGHTED EVENTS

- · Staples Inc., becomes "Naming Rights Partner": December 1, 1997
- · Groundbreaking: March 26, 1998
- Ribbon Cutting Ceremony October 16, 1999
- First Public Event: October 17, 1999 -
- Bruce Springsteen and the E Street Band • First Hockey Game: October 20, 1999 -
- Los Angeles Kings vs. Boston Bruins · First Regular Season NBA Basketball Games: November 2, 1999 – Los Angeles Clippers vs. Seattle Supersonics; November 3, 1999 - Los Angeles Lakers
- vs. Vancouver Grizzlies · First Arena Football League Game: April 9, 2000 - L.A. Avengers vs. Oklahoma
- GRAMMY Awards (20 Total 20 of the GRAMMY Awards (20 total – 20 of the last 23 shows) – Feb. 23, 2000, Feb 21, 2001, Feb 27, 2002, Feb. 8, 2004, Feb. 13, 2005, Feb. 8, 2006, Feb. 13, 2005, Feb. 8, 2006, Feb. 113, 2016, February 13, 2011, February 112, 2012, February 13, 2011, February 12, 2015, February 15, 2016, February 12, 2017, February 15, 2016, February 12, 2017, February 10, 2019, February 12, 2017, February 10, 2019, February 12, 2017, 10, 2019, January 26, 2020; February 5, 2023
- Oscar de la Hoya vs. "Sugar" Shane Mosley Championship Fight - June 17,2000
- Los Angeles Lakers win NBA Championship at home - June 19, 2000
- 2000 Democratic National Convention -August 14-17, 2000 First Ever Latin Grammy Awards -
- September 1, 2000

- First Regular Season WNBA Basketball Game – June 5, 2001
- Los Angeles Sparks win WNBA Championship – September 1, 2001
- 2002 U.S. Figure Skating Championships – January 6-13, 2002
   52nd NHJ All-Star Game – February
- 52nd NHL All-Star Game February 2, 2002
- Pac-12 Basketball Tournament (11 Total)
   March 7-9, 2002, March 13-15, 2003,
   March 11-13, 2004, March 10-12, 2005,
   March 8-11, 2006, March 7-10, 2007,
   March 12-18, 2008, March 11-14, 2009,
   March 10-13, 2010, March 9-12, 2011,
   March 7-10, 2012)
- WTA Tour Championships (4 Total) Nov. 6-11, 2002, Nov. 5-10, 2003, Nov.10-15, 2004, Nov. 8-13, 2005
- Lennox Lewis vs. Vitali Klitschko, Heavyweight Championship Fight – June 21, 2003
- ESPN X Games (11 Total) August 14-17, 2003, August 5-8, 2004, August 4-7, 2005, August 3-4, 2006, August 2-3, 2007, July 31-August 1, 2008, July 30-31, 2009, July 29 - August 1, 2010, July 28-31, 2011, June 28-July 1, 2012, August 1-14, 2013
- NBA All-Star Game February 15, 2004
   Garth Brooks in Concert Five Benefit Concerts in Two Days, January 25-26, 2008 raising nearly \$9 million for fire fighter aid and assistance
- Shane Mosley vs. Antonio Margarito
   WBA Welterweight Championship January 24, 2009
- ISU World Figure Skating Championships – March 24-29, 2009
- Michael Jackson Public Memorial Service – July 7, 2009
- Los Angeles Lakers win NBA
- Championship at home June 17, 2010
   Lakers receive 2010 NBA Championship Rings October 26, 2010
- NBĀ All-Star Game February 20, 2011
   Los Angeles Kings win the Stanley Cup Final – June 11, 2012
- MTV Movie Awards September 6, 2012
   2013 NCAA Division I Men's Basketball Championship West Regional - March
- 28 & 30, 2013

   33 Couples wed on the STAPLES Center arena floor during Macklemore & Ryan Lewis performance on the 56th Annual
- GRAMMY Awards January 26, 2014
   Los Angeles Kings win the Stanley Cup Final June 13, 2014
- Final June 13, 2014

   UFC 184: Rousey vs. Zingano February 28, 2015
- 2015 NCAA Division I Men's Basketball Championship West Regional – March 26 & 28, 2015
- NHL All-Star Game January 29, 2017
- NBA All-Star Game February 18, 2018
   2018 NCAA Division I Men's Basketball
- 2018 NCAA Division I Men's Basketball Championship West Regional – March 22 & 24, 2018
- Wilder vs. Fury WBC World Championship - December 1, 2018
- Nipsey Hussle's Celebration of Life April 11, 2019
- Crypto.com Arena celebrates 20th Anniversary – October 2019
   Celebration of Life for Kobe and Gianna
- Bryant February 24, 2020

  Los Angeles Lakers Win NBA Finals (In Orlando COVID-19 Bubble) October 11, 2020

- 2020 General Election Vote Center from October 30, 2020 – November 3, 2020
- Mike Tyson vs. Roy Jones Jr. November 28, 2020. This bout was a global success, breaking digital presale fight records and drawing more than 1.6 million total pay-per-view buys, making it the seventh-best selling boxing OPPV in history
- Crypto.com Arena announced as naming rights partner of the arena - November 17, 2021 (effective naming rights change December 25, 2021)
- Crypto.com Arena begins phase one of a 3-year renovation process on May 23, 2022
- Crypto.com Arena unveils completion of phase one of renovations on October 10, 2022
- Lebron James becomes the all-time leading scorer in NBA history - February 7, 2023
- Los Angeles Lakers win the inaugural NBA Cup (T-Mobile Arena - Las Vegas, NV) - December 9, 2023
- Crypto.com Arena debuts r.World reusable cups pilot program for two nights at Depeche Mode concerts -December 15 & 17, 2023
- Los Angeles Lakers unveil inaugural NBA In-Season Tournament Championship banner - December 18, 2023
- LeBron James becomes the first player in NBA history to score 40,000 career points - March 2, 2024
- Fourth time in arena history that all three teams (Lakers, Clippers, and Kings) make the playoffs in the same season 2024 (Previous seasons include 2012, 2013, and 2023)
- Los Angeles Clippers play their final home game at Crypto.com Arena - May 1 2024

#### **CONCERT RECORDS**

- Most Performances by any artist (16) Taylor Swift
- Most Performances all-time by a Solo Headlining Artist (16) – Taylor Swift
- Most Performances all-time by a Band or Group (13) – Mana
   Most Performances all time by a Latin
- Most Performances all-time by a Latin Artist (13) - Mana
- Most Performances in one tour run by any artist (8) – Adele (August 2016)
- Most Performances in one tour/calendar year by a Latin band or artist (7) - Grupo Firme (July & August 2021)
- Justin Bieber has headlined Crypto. com Arena 13 times, followed by Justin Timberlake (10 times), Drake (9) and Adele, Britney Spears, Enrique Iglesias and Tim McGraw who have headlined 8 times, then followed by Depeche Mode, Drake, Lady Gaga, Katy Perry Madonna, Muse and U2 who have each played 7 times respectively.
- Most Concerts in a calendar year was 53 in 2013
- Highest Grossing Concert: Barbara Streisand, November 20, 2006-\$5,451,400
- Largest Concert Attendance: U2 on April 6, 2005 at 20,382

#### TEAM RELATED FACTS

 Los Angeles Lakers have won 6 NBA Championship titles at Crypto.com Arena

- Los Angeles Sparks have won 3 WNBA Championship titles at Crypto.com Arena
- Los Angeles Kings have won the Stanley Cup twice at Crypto.com Arena
- The Lakers, Clippers and Kings have all played at Crypto.com Arena on the same day three times in the arena's history
  - December 2, 2006 Kings vs. Ducks at 1:00 p.m. & Clippers vs. Lakers at 7:30 p.m.
  - ◆ February 23, 2008 Kings vs. Blackhawks at 1:00 p.m. & Clippers vs Lakers at 7:30 p.m.
  - January 14, 2017 Clippers vs. Lakers at 12:30 p.m. & Kings vs. Winnipeg at 7:00 p.m.

#### STAR PLAZA STATUUES INSTALLED

- Wayne Gretzky October 9, 2002
   Magis Johnson, Fabruary 11, 200
- Magic Johnson February 11, 2004
   Occar Do La House December 1, 2009
- Oscar De La Hoya December 1, 2008
- Chick Hearn April 20, 2011
  Jerry West February 17, 2011
- Kareem Abdul-Jabbar November 16, 2012
- Luc Robitaille March 7, 2015
- Shaquille O'Neal March 24, 2017
- Bob Miller January 13, 2018
- Elgin Baylor April 6, 2018
   Dustin Brown Fabruary 11, 202
- Dustin Brown February 11, 2023
  Kobe Bryant February 8, 2024
- Kobe Bryant Pebluary 8, 2024
   Kobe and Gigi Bryant August 2, 2024

#### RETIRED JERSEYS AND CHAMPIONSHIP BANNERS AT CRYPTO.COM ARENA

- Lakers:
  - Banners: 18 Championship banners, 1 NBA In-Season Tournament banner
  - Retired Jerseys: 14 total (12 players plus one announcer) plus a Commemorative Hall of Fame Member Banner
    - Mikan, Baylor, Chamberlain, West, Goodrich, Wilkes, Abdul-Jabbar, Johnson, Worthy, O'Neal, Bryant (2 jerseys), Hearn, Gasol
- Kings:
  - Banners: 6 total 2 Stanley Cup banners, 3 Western Conference banners, 1 Division banner
  - Retired Jerseys: 8 total (7 players plus 1 announcer)
    - Brown, Blake, Robitaille, Gretzky, Taylor, Dionne, Vachon
- Sparks:
  - Banners: 3 Championship banners
  - Retired Jerseys: 2 total
    - Leslie, Toler

# ARENA NAMING RIHGTS PARTNER

- Crypto.com
- ARENA FOUNDING PARTNERS
   American Express
- Anheuser-Busch
- Coco-Cola
- Delta Airlines
- Toshiba
- Yaamava Resort & Casino at San Manuel
- Spectrum
- Toyota
- UČLA Health
   Poldun

# **AEG** COMMUNITY FOUNDATION

At AEG, our business is interwoven with the human mind and heart. We seek to reach beyond the traditional boundaries of business to support the communities where we operate. The AEG Community Foundation was established to build on AEG's unwavering commitment to serving children and families across the United States through grantmaking. The mission of the Foundation is to support children and families in need through grantmaking in the areas of K-12 education, the arts, and health and wellness. We believe that corporate philanthropy and community engagement play a critical role in helping communities thrive.



The mission of Kings Care Foundation is to support families in Los Angeles by dedicating financial and in-kind resources to services and programs. To that end, the LA Kings Hockey Club reinvests in LA-based non-profits with the following shared goals:

- **Wellness** Support institutions and programs that ensure the mental and physical development of youth in Los Angeles.
- Sustainability Prioritize sustainable business practices in our facilities and mobilize the entire LA Kings community to act responsibly.
- **Social Advocacy** Address the challenges which threaten our local communities.
- Inclusion Foster environments that welcome individuals of all races, genders, socio-economic backgrounds and abilities.

# **Current Kings Care Foundation Commitments**



 This year, the Foundation renewed its commitment to the life-supporting work of CHLA with a new 5-year, \$1,000,000 commitment. These funds will support the Blood Donor Center,
 Division of Neurosurgery and Sickle Cell Disease Program in providing best-in-class care to youth and families in Los Angeles. Since its formation Kings Care Foundation has contributed over \$3,000,000 in financial support to the hospital.



 The LA Kings have pledged a total of \$1,600,000 to fund Ball Hockey league play in community YMCAs across Los Angeles. This play expansion partnership invites kids to learn new skills and fall in love with the game. Furthermore, this partnership advances Kings Care Foundation's goal to achieve greater play equity in hockey by eliminating financial and accessibility barriers to enter the sport.



 The LA Kings Science of Hockey exhibit at Discovery Cube Los Angeles opened in 2015 as a fun and interactive application of science and math concepts to the sport of hockey. The Foundation pledged \$2,500,000 over ten years to develop and maintain the exhibit, which provides another entry point to the sport for kids who have not yet attended or played the game.



LOS ANGELES

 The Foundation supports Ronald McDonald House Charities in a variety of ways throughout the year. This year, the Foundation completed its five-year, \$1,000,000 commitment with the Hope Reigns Foundation The Foundation also supports with holiday celebrations, ball hockey clinics and in-kind donations.



 Along with 11 other professional sports franchises in Los Angeles, Kings Care Foundation made clear its intention to develop a more equitable youth sports landscape by signing on to a comprehensive, five-year \$500,000 commitment to drive investment and impact for social justice through sport. Through this initiative, the LA Kings develop meaningful programs to pursue change in communities of color.



• The Kings Care Foundation supports ThruGUIDANCE's diversity ice skating program, 24° of Color based out of the Toyota Sports Performance Center and LA Kings Iceland at Paramount. The program aims to diversify ice skating and ice hockey in LA County by making these sports more accessible financially, ensuring diverse representation at the rink, and providing resources for participants to compete competitively, if interested. Specifically, the Foundation's monetary commitment sponsors youth players through the We Are All Kings Hockey Pathway with the goal of progressing to join an in-house hockey league team.



• The "We Are All Kings" platform signals the LA Kings commitment to creating a culture in which every individual feels welcome in the Kings family. Namesake programming will reflect two values the LA Kings holds to its core, inclusivity and equity, ensuring every player and fan is embraced within the sport of hockey locally.



A division within AEG, AEG Sports formally organizes the operations of our company's many sports properties under the leadership and strategy of one group.

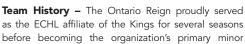
AEG is a company with many world class assets and properties. From a sports standpoint, our list of sports properties is unrivaled in the industry with both anchor teams in the United States and championship-caliber teams in Europe.

Historic clubs rich in history and expectations, and world-class events that are viewed by millions of sports fans around the world, AEG Sports officially consists of the following hockey teams: LA Kings, Ontario Reign, and Eisbaren Berlin; and the LA Galaxy soccer club.

#### **HISTORY OF AEG AND ITS HOCKEY SPORTS PROPERTIES**

#### **ONTARIO REIGN**

**AEG History** – Officially became a property of AEG in 2008 and elevated to the American Hockey League prior to the 2015-16 season. This year the team celebrates its 16th season.





league affiliate prior to the 2015-16 season. In their first AHL season, the Reign captured Pacific Division and Western Conference regular-season titles and advanced to the Western Conference Finals in the Calder Cup Playoffs. The Reign went on to qualify for the playoffs in each of the following two seasons, reaching the Pacific Division Semifinals. The Reign hosted the 2020 AHL All-Star Classic, the first time the event was ever held in California, and celebrated the 15th anniversary of professional hockey in the Inland Empire during the 2022-23 season. The Reign have ranked in the AHL's top 10 in attendance in all eight of their seasons as the Kings top developmental affiliate, in addition to holding the league's largest season-ticket holder base.

Located 40 miles east of Los Angeles, the Reign play at Toyota Arena and practice at the Toyota Sports Performance Center in El Segundo, where the team held games during the 2020-21 season. The proximity to the Kings benefits both organizations, and in addition to on-ice success, the Reign have set numerous attendance records and have earned several league-wide awards.

#### **EISBAREN BERLIN**

**AEG History** – Acquired by AEG on September 3, 1999, and a 15-time East German Hockey Champion as Dynamo Berlin.

**Team History** – A record 10-time DEL Champion (2005, 2006, 2008, 2009, 2011, 2012, 2013, 2021, 2022, 2024), Eisbaren (Polar Bears) Berlin continues to set the standard for excellence as they have also been the top team in the regular season nine times (1998, 2003, 2004, 2006, 2009, 2010, 2012,



2013, 2021). In 2008 they captured the German Cup and in 2010 they were the European Trophy winner.





## **CHAMPIONSHIPS**

Since AEG was formed, we have 27 championships amongst all of our teams:

**Kings** . . . . . . . . . . Two Stanley Cups (2012, 2014)

**Eisbaren Berlin** . . . . . . . 10 DEL Championships

(2005, 2006, 2008, 2009, 2011, 2012, 2013, 2021,

2022, 2024)

Galaxy . ..... Five MLS Cups (2002, 2005, 2011, 2012, 2014)

**Lakers** . . . . . Six NBA Championships (2000, 2001, 2002, 2009, 2010, 2020)

**Sparks** . . . . . . . . . Three NBA Championships (2001, 2002, 2016)

Manchester Monarchs . . One Calder Cup (2015)

<sup>\*</sup>Note: AEG no longer holds ownership stakes in the Lakers and Sparks.



# 2024-25 ONTARIO REIGN CLUB DIRECTORY

**Ontario Reign** 901 Via Piemonte, Suite 370 Ontario, CA, 91764 **Toyota Arena** 4000 Ontario Center Parkway Ontario, CA 91764

#### **HOCKEY OPERATIONS**

General Manager	
Assistant Coach	
	Brad Schuler
Goaltending Development Coach	Adam Brown
Video Coach	Ryan Dumoulinr
Strength & Conditioning Coach	
Head Athletic Trainer	
Assistant Athletic Trainer	Cody Marean
Head Equipment Manager	
Assistant Equipment Manager	Mackenzie Campbell
Assistant Equipment Manager	Charles-Émile Lemelin
Massage Therapist	

### FRONT OFFICE

President Vice President, Sales & Marketing. Vice President, Business Operations Director, Ticket Sales & Service Senior Manager, Game Presentation & Events Senior Manager, Communications & Content Manager, Corporate Partnerships Manager, Ticket Operations. Manager, Marketing. Inside Sales Supervisor. Senior Account Executive, Group Sales. Account Executives, Ticket Sales & Service. Taylor Applegate Account Executives, Season Tickets.	
Account Executives, Group Sales	
Account Executive, Partner Activation.  Senior Marketing Coordinator.  Senior Office & Game Presentation Coordinator  CRM Coordinator.  Video & Content Coordinator  Sales & Communication Coordinator.	Rosario Garcia Bailey Long Veridiana Andrade Shelby White

#### **TEAM INFORMATION**

2023-24 Record	42-23-3-4
	3rd Pacific Division
	4th Western Conference
Founded	February 26, 2008
Home Ice	Toyota Arena
Opened	October 25, 2008
Arena Capacity for Hockey	9,491
Team Colors	White, Black, Silver

## **GARNET "ACE" BAILEY AND MARK BAVIS TRIBUTE**



Garnet "Ace" Bailey, who was 53, was set to begin his 33rd season in the NHL as a player or scout. Bailey had enjoyed a tremendous amount of success in both capacities, with seven Stanley Cup rings as proof. Having spent seven years as the Kings' director of pro scouting, Bailey spent the previous 13 years as a scout with the Edmonton Oilers.

Bailey's ability to evaluate NHL talent helped the Oilers to five Stanley Cups in the 1980s. During Edmonton's many great playoff runs, Bailey played the key role of advance scout, supplying detailed information on upcoming opponents.

A veteran of 11 NHL seasons as a player, Bailey broke in with the Boston Bruins during the 1968-69 season and spent five years with the club. While with the Bruins, he was a member of Stanley Cup championship teams in 1969-70 and 1971-72. Bailey also spent parts of two seasons each with the Detroit Red Wings and St. Louis Blues,

and three-plus years with the Washington Capitals.

Bailey, who was originally from Lloydminster, Saskatchewan, jumped to the World Hockey Association for the 1978-79 season and joined the Edmonton Oilers, where he was a linemate of teenage phenom Wayne Gretzky.

Ace lived in the Boston suburb of Lynnfield with wife Katherine and son Todd.

The Los Angeles Kings family was deeply shaken and saddened over the loss of Garnet "Ace" Bailey and Mark Bavis, two club scouts who were aboard United Airlines Flight 175 from Boston's Logan Airport on September 11, 2001. Both men sported fantastic personalities and their love for the sport of hockey was evident in their work, and their passion for the Kings helped foster a fun and winning attitude. Both Mark and Ace are incredibly missed indeed.





Mark Bavis, who was 31, was entering his second season as an amateur scout for the Kings. A native of the Boston-area, Bavis played college hockey at Boston University. Prior to joining the Kings he worked as a coach with Chicago of the North American League and as an assistant coach with Harvard of the Eastern College Athletic Conference.

Bavis, who was drafted by the New York Rangers in the ninth round (181st overall) of the 1989 NHL Entry Draft, made his home in West Newton, Massachusetts. He was survived by his mother, Mary; his twin brother, Mike; two brothers, Pat and Johnny; and three sisters, Kelly, Mary Ellen and Kathy. To help support each of the men and their lasting legacies, please visit The Mark Bavis Leadership Foundation at markbavisleadershipfoundation.org, and for information on The Ace Bailley Children's Foundation, please visit acebailey.org and follow them @AceBaileyFdtn.

Please visit The Mark Bavis Leadership Foundation at markbavisleadershipfoundation.org. In November 2020, the Ace Bailey Children's Foundation – after 19-plus years – closed its doors. The organization remains grateful to everyone who helped improve the experience of hospitalization for kids and their families at Tufts Children's Hospital in Boston. Both Foundations helped support each of the men and their lasting legacies



# BARNBURNER 2025

# ACOMA





SOUTHERN CALIFORNIA TOYOTA DEALERS **PROUD SPONSOR SINCE 1989**